



Article Visitors' Willingness to Pay for Protected Areas: A New Conservation Donation in Aso Kuju National Park

Thomas Edward Jones ¹, Duo Xu², Takayuki Kubo¹ and Minh-Hoang Nguyen ^{3,*}

- ¹ Graduate School of Asia Pacific Studies, Ritsumeikan Asia Pacific University, Beppu 874-8577, Japan; takkubo@apu.ac.jp (T.K.)
- ² London School of Economics and Political Science, London WC2A 2AE, UK; xuduo0201@outlook.com
- ³ Centre for Interdisciplinary Social Research, Phenikaa University, Yen Nghia Ward, Ha Dong District,
 - Hanoi 100803, Vietnam Correspondence: hoang.nguyenminh@phenikaa-uni.edu.vn

Abstract: Protected areas (PAs) such as national parks face funding issues that undermine effective management. Therefore, many PAs are exploring new financial instruments, such as visitor donations, to supplement their conservation budgets. This paper investigates visitor perceptions of one such system, a new conservation donation under consideration in Aso Kuju National Park, southwest Japan, is due to be introduced. Our on-site survey at two trailheads in autumn 2022 gauged visitors' willingness to pay (WTP) the expected JPY 500 donation. The analysis used Bayesian linear regression to look for significant predictors of WTP. Findings show that female, older, and higher-income visitors were more likely to pay the donation collectively rather than voluntarily. Prior knowledge of the donation system was also a significant predictor of WTP, but more frequent climbers were significantly less likely to pay the donation collectively, regardless of prior Kuju climbing experience, possibly due to the perceived increase in use costs. Moreover, visitors willing to pay the cooperation donation collectively are also willing to pay higher prices than those willing to pay voluntarily. The elicited WTP values confirm that the implementation of a new conservation donation could help to improve the long-term sustainable financing of PAs such as Aso Kuju while raising issues over price fairness.

Keywords: willingness to pay; nature-based tourism; Aso Kuju National Park; donation; Japan

1. Introduction

In recent years, demand for nature-based tourism has increased, with a strong recovery after the initial hiatus of the COVID-19 pandemic [1,2]. There has been a reciprocal increase in the territory designated for conservation within extended "protected area" (PA) networks, but many PA destinations still suffer from "over-tourism" via negative impacts, including pollution of air and water, littering, or congestion [3]. PAs must manage such tourism pressure and seek sustainable solutions via economic or regulatory instruments that include direct fees (such as entrance tickets) or indirect charges for car parks or other facilities, including local or national taxes (e.g., value-added tax) [4]. However, Japan's PAs do not charge an entrance fee per se but are exploring new financial instruments, such as visitor donations, to supplement their conservation budgets [5]. Examples exist in mountainous PAs, such as Mt. Fuji (since 2013) or Yakushima (since 2017). Prior to the expected establishment of a new conservation donation in Aso Kuju National Park, southwest Japan, our paper investigated visitor perceptions and willingness to pay (WTP) the expected JPY 500 donation. An on-site survey at two trailheads in autumn 2022 gauged visitors' stated preferences, while the analysis used Bayesian linear regression to seek out significant predictors of WTP. Sections 2–4 of the paper provide background information regarding the related literature, the study site, and the methodology used for data analysis. The fifth section presents the results, followed by the discussion and conclusions for PA management.



Citation: Jones, T.E.; Xu, D.; Kubo, T.; Nguyen, M.-H. Visitors' Willingness to Pay for Protected Areas: A New Conservation Donation in Aso Kuju National Park. *Conservation* **2024**, *4*, 201–215. https://doi.org/10.3390/ conservation4020014

Academic Editors: Kevin Cianfaglione, Marco Masseti, Florian Kletty and Bartolomeo Schirone

Received: 6 January 2024 Revised: 31 March 2024 Accepted: 7 April 2024 Published: 10 April 2024



Copyright: © 2024 by the authors. Licensee MDPI, Basel, Switzerland. This article is an open access article distributed under the terms and conditions of the Creative Commons Attribution (CC BY) license (https:// creativecommons.org/licenses/by/ 4.0/).

2. Literature Review

2.1. Economic Valuation for the Environment

Economic valuation is the process of assigning specific monetary values to non-market assets, goods, and services that positively contribute to people's well-being. Individuals' willingness to pay (WTP) for such goods or services determines their contribution to people's well-being [6]. Economic valuation of the environment can measure individuals' WTP for resources or changes to them, and the objective is to determine the total economic value (TEV) associated with the relevant commodity. Generally, the TEV of the environment consists of use value (UV) and non-use value (NUV), wherein the distinction lies in the directness of the individual–environment interaction [7]. Use values pertain to the utilisation and appreciation of nature through both extractive and non-extractive encounters (direct use value), appreciation of ecological functions (indirect use value), and the prospective utilisation of nature in the future (option values). Conversely, non-use values encompass the contentment individuals derive from the mere existence of nature (existence value) and from the knowledge that others can derive benefits from nature (bequest value) [8].

Various methods have been developed by economists to capture the TEV of environmental resources, with direct and indirect approaches being widely utilised. According to Laurila-Pant, et al. [9], direct methods employ survey and experimental techniques to elicit preferences, often utilising questionnaires in which respondents indicate their willingness to pay to enjoy and/or conserve resources. Indirect methods use observed market-based information, such as Hedonic Price techniques, to infer preferences. Hedonic pricing is one of the commonly employed methods, along with the contingent valuation method (CVM) [10]. CVM is suitable for estimating both use- and non-use-values, capturing people's preferences for public goods by ascertaining individuals' WTP for specific improvements [11,12]. Typically, CVM involves data collection through mail surveys, questionnaires, or interviews, where interviewees are required to express their WTP for a certain non-market good or service. It has been adopted in various areas, such as studies of city greening tourism, endangered species, ecological system service, and environmental policy establishment [13]. Conversely, hedonic pricing methods focus on analysing costs and prices, primarily used to estimate the demand for goods [14] or analysis of the housing market [15], green spaces [16], and amenity values of urban ecosystems [17].

2.2. WTP for Protected Areas: The Global Context

Protected areas are expected to play a key role in curbing the significant degradation of natural resources and biodiversity. Since the establishment of the world's first national park in 1872, the terrestrial and inland waters protected area and other effective area-based conservation measures (OECMs) coverage has increased to 17.28% [18]. However, for effective management of expanding protected areas, sustainable finance is required. One of the potential financial sources for protected area management and conservation is directly from visitors. The estimated annual count of tourist visits to terrestrial protected areas stands at 8 billion, resulting in approximately USD 600 billion in direct in-country spending each year, according to Balmford, et al. [19] Additionally, Buckley, et al. [20] conducted an assessment of the economic worth of protected areas for the enhanced mental well-being of visitors, yielding a conservative global estimate of USD 6 trillion annually.

However, visitors' valuation of nature is different, so their willingness to pay for use and non-use values in protected areas is also dissimilar [21]. Willingness to pay (WTP) analysis is, therefore, widely employed in the study of protected areas such as national parks, offering insights to develop effective pricing policies and marketing strategies. For instance, Bhat and Sofi [10] gauged households' WTP for biodiversity conservation in India's Dachigam National Park. Their findings revealed respondents' WTP for park improvements, with a mean value of INR 245.57 (USD 3.32) per year. Likewise, Khan [22] investigated the visitors' WTP for visiting Margalla Hills National Park near Islamabad. The study highlighted that enhancing the park's quality could result in a 39% increase in leisure benefits. It also revealed that an INR 20 per person park entrance fee could maximise total revenue (ibid). With a focus on nature conservation, White and Lovett [23] employed a contingent valuation interview to examine visitors' WTP for an annual amount in taxes for national parks in the UK. The results indicated that a significant portion of park visitors would be willing to make additional donations for nature conservation. Furthermore, a study by Song, et al. [24] evaluated visitors' WTP entrance fees based on a dataset comprising 1215 individuals visiting China's planned Qinling National Park. The investigation showed that predictors such as gender, education level, income, and frequency of trips to natural attractions strongly influenced visitors' WTP, along with concerns about commercial exploitation [24]. These studies reflect the global scope of WTP analysis as a research domain and the importance of identifying significant predictors that

2.3. WTP in Japanese National Parks

Japan's "multi-purpose" nature parks have no entrance fee system per se, but require visitors to pay for certain in situ services, such as parking or camping etc. [25]. This de facto reliance on public funding to cover management and operation costs has been strained as maintenance issues have increased [5]. Implementing a "voluntary fee" could reduce the financial burden on government coffers and enhance environmental conservation. Mt. Fuji pioneered this approach with a donation of JPY 1000 introduced in 2013 aimed at improving climber safety and environmental conservation [26]. While the donations are primarily requested from climbers ascending above the 6th station, they are collected from anyone who wishes to contribute to Fuji's overall conservation. The funds are utilised to implement and enhance activities and services related to environmental conservation, climber safety, and the provision of information. In 2017, Shizuoka Prefecture received 54,087 donations totalling JPY 52,047,583 (USD 377,983), while Yamanashi Prefecture received 98,254 donations amounting to JPY 96,704,776 (USD 701,950) [27]. Parallel systems have been introduced at other mountainous parks, such as Yakushima, and a JPY 500 donation is under consideration at Aso Kuju National Park (personal correspondence with a park ranger).

3. A New Conservation Donation in Aso Kuju National Park

can capture the demand dynamics across diverse visitor profiles.

Japan has 34 national parks, and Aso Kuju, designated in 1934, is among the oldest of them. Located in the centre of Kyushu, Aso Kuju spans Kumamoto and Oita prefectures (Figure 1). The park covers 727 square kilometres, including Mt. Aso, one of Japan's largest—and most active—volcanoes, and the Kuju range, which includes the highest peak on the island of Kyushu. A network of hiking trails with spectacular views and natural features enables visitors to enjoy volcanic landscapes and characteristic rural scenery that was recognised by UNESCO as a World Agricultural Heritage Site in 2013 and a Global Geopark in 2014 [28].

3.1. Natural Environment of Aso Kuju National Park

The Aso caldera encompasses notable topography, such as the Mt. Nakadaka crater, the Komezuka volcanic cone, and surrounding Kusasenri-ga-hama grasslands. Meanwhile, the Kuju mountain range includes such volcanic landscapes as the meadows, moors, and wetlands of Tadewara and Bogatsuru. Mt. Tsurumi and Mt. Yufu delineate the park's northeastern limits with peaks offering panoramic vistas of the Beppu Bay and the Yufuin Basin. The park's ecology can be broadly classified into three altitudinal zones: solfataric wilderness characterises the upland areas, interspersed with grasslands and forests that dominate the foothills. The solfataric upland zone hosts biota such as Kyushu azalea (*Rhododendron kiusianum*) and Cowberry (*Vaccinium vitis-idaea*) that have adapted to cope with the effect of volcanic gases. Less harsh environments at lower altitudes encourage greater biodiversity in grassland areas where traditional land use practices such as pasturing, controlled burning, and mowing are employed to prevent forest succession. Pampas grass prevails in these moors and mountain meadows that form habitats for

rare plants and butterfly species such as *Shijimiaeoides divinus* [29]. Forests host endemic sub-species, such as the Kyushu-ezozemi cicada, while the grasslands support the Daikoku-kogane (a variety of scarab beetle) and bird species, such as Meadow Bunting (*Emberiza cioides*) and Black-Browed Reed Warbler (*Acrocephalus bistrigiceps*).



Figure 1. The map of Aso Kuju National Park [30].

3.2. Visitor Access and Activities

Located between Kumamoto and Oita prefectures in central Kyushu, Aso Kuju National Park attracted over 17 million visits in 2018 [31]. Public transport includes buses and trains, but most visitors use private or rental cars to explore the Kyushu Odan highway that traverses the park. Common nature-based tourism activities are driving or hiking through volcanic landscapes from mountain meadows and calderas to forests, waterfalls, and wetlands [32]. The abundance of volcanoes is accompanied by hot springs, which contribute to the allure of many prestigious *onsen* towns in and around the park. Visitors can also participate in seasonal festivals and cultural events, such as the controlled burn (*noyaki*), consisting of traditional rituals to burn off the stubble and prevent the succession of grassland ecosystems into the forest.

3.3. Profile of Visitors to the Kuju Mountain Range

Kuju's picturesque landscapes, volcanic peaks, grasslands, and mountain marshes attract a diverse range of visitors dominated by domestic and interregional trips. Typical tourist 'pull-factors' include sightseeing, family trips, mountain climbing, and soaking in hot springs. Kyushu is a popular destination for Japanese tourists across various age groups, ranging from teenagers to octogenarians, but domestic park visits are dominated by an older profile [32]. According to a 2019 survey, 85% of them were repeat visitors to the national park. There is also an increasing presence of foreign tourists, most of whom are visiting the park for the first time. Other differences included a prevalence of Japanese car visitors, whereas international visitors were more likely to use public transport. Significant differences in variables such as the highest level of completed educational degree could predict visitors' WTP for the new conservation donation, although "enjoying nature

with family or friends" was a common motivation for both domestic and international segments [32].

3.4. Environmental Impacts and Conservation Donation in Kuju

At Kuju, the number of overnight stays did decline during the pandemic, but the daily footfall during peak periods has increased at certain "honeypot" destinations. As visitors crowded into particular spaces during certain seasons, environmental impacts have occurred due to a growing number of day trippers. So-called 'overuse' issues include excessive pressure on specific facilities such as car parks and toilets or disruption of the ecosystem due to air and noise pollution from automobile use. In addition, the mountain meadows require considerable financial input to maintain the 'secondary nature' grassland through annual events to burn off the stubble. Like other mountainous PAs, park rangers at Kuju are exploring a new visitor donation of JPY 500 to supplement their conservation budgets. Two donation options are under consideration: social obligation (i.e., all climbers make financial contributions collectively) and optional donation (i.e., only individuals who want to pay). Thus, the study aims to examine the predictors of the donation types, providing insights that can support donation policymaking and implementation.

4. Materials and Methods

4.1. Data Collection and Sample

Our study site was the Kuju region of the national park, on Oita Prefecture's western border. Surveys were collected over four days from October-November 2022 timed to coincide with the autumn leaves' peak season when the vibrant fall foliage and clement weather conditions attract a visitation plateau. Primary data was collected through an on-site, self-administered questionnaire survey led by two professors (authors TEJ and TK), together with five trained data collectors. A pre-survey pilot test was conducted on university students and questions were back-translated from English into Japanese. Two checkpoints were subsequently set up on the most popular gateway trails around the Chojabaru Visitor Centre (approx. 1000 m ASL) and Makinoto Pass (approx. 1300 m ASL). The latter is a mountain pass and car park used by most hikers climbing up to the Kuju peaks, while Chojabaru is a tourist hub and visitor centre adjacent to the Tadewara highland marsh that attracts the most visitors to Kuju overall. By selecting these two trailheads as study sites, our 606 valid responses could claim saturation by representatively covering hiker, climber, and sightseer segments. Respondents filled in the questionnaire independently, but survey staff were present throughout to answer queries and ensure all the questions were completed. Before administering the survey, a brief explanation of the questionnaire's purpose and scope was provided to potential participants, who also had the right to refuse their responses.

4.2. Data Treatment and Analysis

Bayesian linear regression analysis was employed in the current study for several reasons. First, Bayesian inference treats all the quantities probabilistically, including the known and unknown quantities. Any unobserved data or unknown parameters can be considered unknown quantities [33]. Thus, Bayesian inference enables researchers to construct parsimonious models and focus solely on the issues of interest [34]. Second, the Bayesian analysis aided by Markov Chain Monte Carlo (MCMC) algorithms allows computing the posterior distributions of complex models, such as hierarchical and non-linear models [35,36]. In the current study, Model 2 contains noncollinearity, so the great model-fitting capability of Bayesian analysis aided by MCMC algorithms is required. Third, Bayesian analysis's estimation and visualisation of credible intervals are a good alternative for the dichotomous *p*-value approach, which is suggested to be a crucial reason behind the reproducibility crisis [37,38]. In particular, Bayesian analysis generates credible intervals in which the estimated parameters are random and bounds are fixed. The credible

intervals help demonstrate the region where the true parameter value has high probability to fall within.

We followed these four steps to perform Bayesian analysis [39]: (1) model construction, (2) model fitting, (3) model diagnoses, and (4) result interpretation. The analysis was conducted using the bayesvl R package, which offers researchers a user-friendly and intuitive protocol, the ability to visualise graphics, and cost-effectiveness [40].

In the first step, we constructed Model 1 to examine whether visitors' willingness to pay the collective cooperation donation affects the amount that they are willing to pay. The asterisk ('*') in equation is arithmetic operator meaning multiplication.

Donation Amount ~ normal(
$$\mu, \sigma$$
) (1)

$$\mu_i = \beta_0 + \beta_{CollectiveDonation} * CollectiveDonation_i$$
(2)

$$\beta \sim normal(M,S)$$
 (3)

The probability around μ is determined by the form of normal distribution, with the standard deviation σ . The donation amount that visitor *i* is willing to pay is indicated by μ_i . *CollectiveDonation*_i indicates whether visitor *i* is willing to donate collectively or voluntarily [41]. Specifically, collective donation refers to the payment as a social obligation, while voluntary donation refers to the payment as an optional donation. The model has an intercept β_0 and coefficient $\beta_{CollectiveFee}$. The probability around β is also in the form of normal distribution.

The second model was constructed to explore the factors affecting the visitors' willingness to pay the donation. To examine whether the visitors' willingness to pay varies according to their socio-demographic features, type of travel, and frequency of usage, we added variables *Sex, Age, Income, Stay*, and *ClimbFrequency* into the model. Insights obtained from these predictor variables were expected to improve management effectiveness. Then, given that a previous study at Mount Fuji showed a significantly greater willingness to pay among visitors with prior awareness about the donation system [42], we employed the *Awareness* variable in the model to check if the effect of prior awareness still holds in the case of Aso Kuju National Park. In addition to that, the familiarity with a place (which can be measured through the climbing experience of the visitors in Kuju) can affect people's perceptions [43], which might include their willingness to pay, so the variable *KujuClimbExperience* was also added to the model. However, *KujuClimbExperience* and *ClimbFrequency* might have a high correlation, which can lead to multicollinearity. Therefore, *KujuClimbExperience* was added to the model as a moderator of *ClimbFrequency* and *CollectiveDonation* to alleviate the risk of multicollinearity [44,45].

Model 2 comprises eight variables, which are displayed below:

CollectiveDonation
$$\sim normal(\mu, \sigma)$$
 (4)

 $\mu_{i} = \beta_{0} + \beta_{Awareness} * Awareness_{i} + \beta_{Sex} * Sex + \beta_{Age} * Age_{i} + \beta_{Income} * Income + \beta_{Stay} * Stay_{i} + \beta_{ClimbFrequency} \\ * ClimbFrequency_{i} + \beta_{ClimbFrequency*KujuClimbExperience} * ClimbFrequency_{i} * KujuClimbExperience_{i}$ (5)

$$\beta \sim normal(M,S)$$
 (6)

Awareness_i indicates whether visitor *i* knew of the cooperation donation system; Sex_i indicates visitor *i*'s biological sex; Age_i indicates visitor *i*'s age; $Income_i$ indicates visitor *i*'s annual income; $Stay_i$ indicates whether visitor *i* stayed overnight; $ClimbFrequency_i$ indicates visitor *i*'s climbing frequency; $KujuClimbExperience_i$ indicates visitor *i*'s climbing experience in Kuju. $\beta_{ClimbFrequency*KujuClimbExperience}$ indicates the coefficient of the non-additive effect of ClimbFrequency and KujuClimbExperience on CollectiveDonation. To avoid any multicollinearity between ClimbFrequency and KujuClimbExperience, we created the interaction variable between ClimbFrequency and KujuClimbExperience but did not add the KujuClimbExperience variable directly into the model.

As the current study is explorative, we employed uninformative priors for estimating the coefficients' posterior distributions [46]. The default prior setting of the bayesvl R package is uninformative prior, which is a normal distribution with mean at 0 and standard deviation at 10. All the variables utilised in the model construction are described in Table 1. Notably, the number of people unwilling to pay the cooperation donation was negligible (N = 9), so they were excluded from the analysis.

After constructing the models, we fitted them using the standard MCMC setups [39]. Specifically, the number of Markov chains used for fitting was four; the number of iterations of each chain was 5000; of these, the first 2000 iterations were used for warming up the simulation.

Variable	Meaning	Type of Variable	Value	
DonationAmount	The amount that the visitor is willing to donate	Numerical	NA	
CollectiveDonation	Whether the respondent is willing to donate the cooperation donation collectively or voluntarily	Binary 1 = Paying collective 0 = Paying voluntari		
Awareness	Whether the respondent knew the cooperation donation system	Binary	1 = Yes 0 = No	
Sex	The respondent's biological sex	Binary	1 = Yes 0 = No	
Age	The respondent's age	Numerical	NA	
Income	The respondent's annual income	Numerical	1 = Below JPY 2 Mil 2 = JPY 2–5.9 Mil 3 = JPY 6–7.9 Mil 4 = More than JPY 8 Mil	
Stay	Whether the respondent stayed overnight in the national park	Binary	1 = Yes 0 = No	
ClimbFrequency	The respondent's climbing frequency in a year	Numerical	1 = Less than once a year 2 = About once a year 3 = 2–5 times a year 4 = More than 6 times a year	
KujuClimbExperience	The respondent's climbing experience in Kuju	Numerical	1 = First time 2 = 2-5 times 3 = More than 6 times	

Table 1. Variable description.

Subsequently, the convergence of the Markov chains was diagnosed using the effective sample size (n_{eff}) and the Gelman–Rubin shrink factor (*Rhat*) [47,48]. The Markov chains can be deemed convergent if the n_{eff} values exceed the standard threshold of 1000 and Rhat values equal 1. In addition, the convergence was also visually validated using the trace plots. Finally, we proceeded with result interpretation when the models' Markov chain convergence was confirmed.

5. Results

5.1. Descriptive Analysis

Table 2 shows the socioeconomic characteristics of the sample (N = 606). Tourists completing the survey were 55.94% male and 40.59% female. Most of the respondents were within the age range of 40 to 69 years (62.21%). Tourists with an annual income of around JPY 2–5.9 million accounted for the highest proportion, with 41.25%. Tourists earning more than JPY 6 million comprised 26.4% of the sample, and 18.65% did not report their annual income level.

Regarding the climbing frequency, most of the respondents were frequent climbers who had been climbing at least two times a year (60.89%). The number of visitors climbing Kuju at least twice a year also accounted for 62.87% of the sample. When asked whether they had heard of the cooperation donation system introduced previously in mountain national parks to conserve the environment, more than half of the respondents reported

'no' (57.92%). However, only nine visitors declined to pay the cooperation donation when asked.

Table 2. Description of the sample.

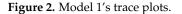
	Ν	%
	Sample	e (N = 606)
Gender		
Male	339	55.94%
Female	246	40.59%
Age		
10's	13	2.15%
20's	68	11.22%
30's	70	11.55%
40's	102	16.83%
50's	148	24.42%
60's	127	20.96%
70's	40	6.60%
80's	12	1.98%
Annual income		
Below JPY 2 million	83	13.70%
JPY 2–5.9 million	250	41.25%
JPY 6–7.9 million	80	13.20%
More than JPY 8 million	80	13.20%
Stay overnight		
Yes	199	32.84%
No	316	52.15%
Yearly climbing frequency		
Less than once a year	79	13.04%
About once a year	63	10.40%
2–5 times a year	169	27.89%
More than 6 times a year	200	33.00%
Kuju climbing experience		
First time	116	19.14%
2–5 times	217	35.81%
More than 6 times	164	27.06%
Cooperation donation		
awareness		
Yes	247	40.76%
No	351	57.92%
Willingness to pay		
Yes, paying collectively	332	54.79%
Yes, paying voluntarily	250	41.25%
No	9	1.49%

5.2. Model 1: The Association between Willingness to Pay for Collective Cooperation Donation and Cooperation Donation Amount

The estimated results of Model 1 in Table 3 show that the n_eff values are all larger than 1000, and *Rhat* values are all equal to 1, indicating Markov chain convergence. We also visualised the iterations of the simulation in the trace plots to confirm the convergence (Figure 2). Four Markov chains fluctuate around a central equilibrium after the warm-up period (after the 2000th iteration), confirming the convergence of Markov chains.

		Parameters	Mean	SD	n_eff	Rhat
		Constant CollectiveDonation	492.57	18.61	9351 10 251	1
		CollectroeDonution	11.00	9.67	10,251	1
	Co	nstant		Collectiv	/eDonation	
550-			50- 25-			chain
500 -				la de la companya de	and the first state	
450-			-25-			-2 - 3 - 4
	2000 3000	4000	5000 200	00 3000	4000	5000

Table 3. Simulated posteriors of Model 1.



The estimated results suggest that visitors thinking that cooperation donation payment should be for all climbers in principle were willing to pay more than those supporting the voluntary cooperation donation payment system ($M_{CollectiveDonation} = 11$ and $S_{CollectiveDonation} = 9.67$). The posterior distribution of *CollectiveDonation* coefficient is shown in Figure 3. The thick black line in the middle of the distribution illustrates the Highest Posterior Density Intervals (HPDI) or the most credible region of CollectiveDonation's estimated value. Although most of the line is located on the positive side of the x-axis, a small portion of it is still on the opposing side. Hence, we concluded that CollectiveDonation has a positive impact on *DonationAmount*, although the impact is only moderately reliable.

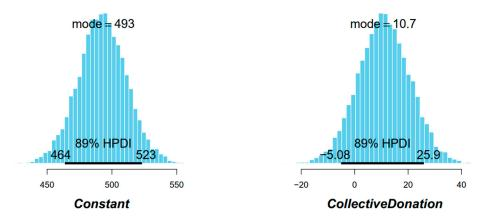


Figure 3. Model 1's posterior distributions.

5.3. Model 2: Predictors of Visitors' Willingness to Pay for the Collective Cooperation Donation

Based on the *n_eff* and *Rhat* values of Model 2 in Table 4, we can deem that all Markov chains are well-convergent. The "healthy" mixing of Markov chains in the trace plots also confirms the convergence (see Figure 4).

Table 4. Simulated posteriors of Model 2.

Parameters	Mean	SD	n_eff	Rhat
Constant	-0.88	0.53	6523	1
Awareness	0.60	0.23	12,352	1
Sex	-0.54	0.25	10,382	1
Age	0.03	0.01	8642	1
Income	0.19	0.13	9052	1
Stay	-0.01	0.23	11,382	1
ClimbFrequency	-0.17	0.17	6874	1
ClimbFrequency * KujuClimbExperience	0.01	0.05	6392	1

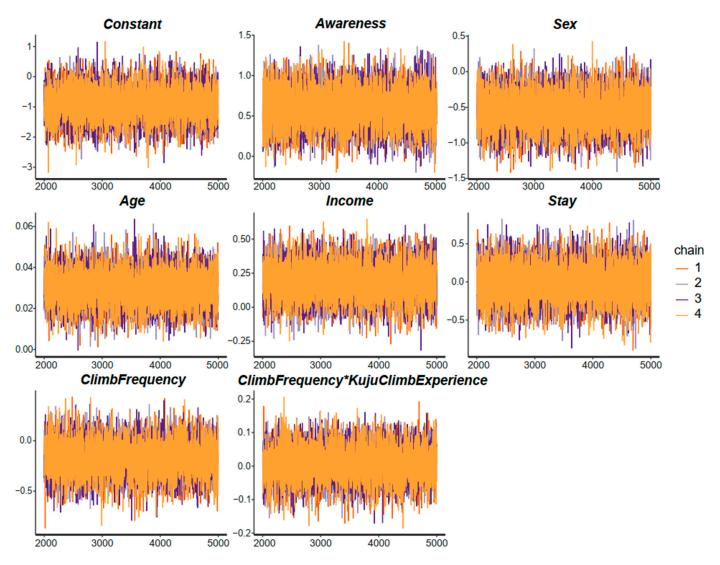


Figure 4. Model 2's trace plots.

We found that visitors with prior knowledge of the cooperation donation system displayed greater WTP than those without ($M_{Awareness} = 0.60$ and $S_{Awareness} = 0.23$). Regarding socio-demographic factors, biological sex ($M_{Sex} = -0.54$ and $S_{Sex} = 0.25$), age ($M_{Age} = 0.03$ and $S_{Age} = 0.01$), and income ($M_{Income} = 0.19$ and $S_{Income} = 0.13$) of the visitors could predict their WTP. In particular, females were more likely to pay the donation than their male counterparts, older visitors were more likely to pay, and higher-income visitors were more likely to pay the collective cooperation donation than lower-income counterparts. Travel style had no effect on WTP. Moreover, visitors who climbed more frequently were less willing to pay the collective cooperation donation ($M_{ClimbFrequency} = -0.17$ and $S_{ClimbFrequency} = 0.17$). However, the climbing experience in Kuju did not have any particular effect on the relationship between climbing frequency and willingness to pay.

All the coefficients' posterior distributions are visualised in Figure 5. As 89% of HPDI of *Awareness, Sex, Age*, and *Income* are located entirely on either the negative or positive side of the *x*-axis, it suggests that their effects on *CollectiveDonation* are highly reliable. Meanwhile, a small portion of *ClimbFrequency*'s 89% HPDI is still on the positive side, implying that its effect on *CollectiveDonation* is moderately reliable.

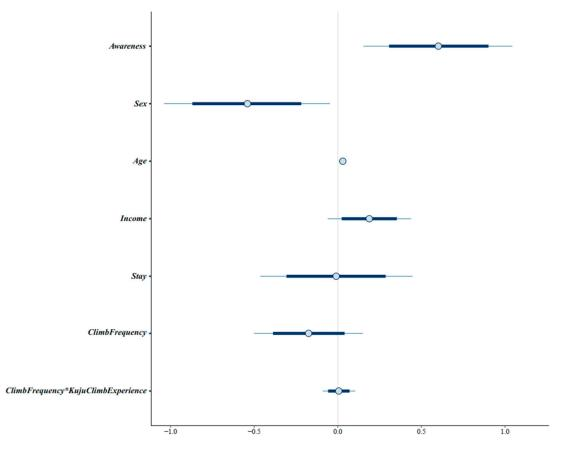


Figure 5. Model 2's posterior distributions. The dot in the middle of the distribution represents the mean value, while the thick blue part demonstrates the HPDI at 89% of the distribution.

6. Discussion

In lieu of mandatory entrance fees, donations are often collected from visitors to help finance the conservation of protected areas such as national parks, nature reserves, or wetlands. In anticipation of the expected establishment of a new conservation fund in Aso Kuju National Park, this paper investigated visitor perceptions and WTP the new donation. The results of our study suggest a relatively straightforward introduction of a JPY 500 donation as an additional revenue stream to mitigate financial shortages faced by park managers. Respondents showed little resistance to the suggested amount, with nearly all of those surveyed willing to contribute to some kind of fund and only nine respondents (1.5%) claiming they would not pay the donation.

Within the overall scope of visitor WTP, a range of socio-demographic variables could partially predict the self-stated acceptance of donations. Older, higher-income visitors appeared more likely to support the cooperation donation than their lower-income counterparts. Although a certain overlap between age and income variables could be a confounding factor, these results still contravene Diez-Gutierrez and Babri [4] finding that young and highly educated tourists were more willing to pay for an entrance fee in Norway. Above all, our results from Aso Kuju confirm the difficulty of using age as a

reliable predictor for travel expenses such as donations and entrance fees [49]. Economic benchmarks can offer higher validity, and previous studies suggest that low-income tourists are more price-sensitive [4,24,50]. In the current study at Kuju, gender was also found to be a significant predictor, with females demonstrating a higher degree of support for cooperation donation than males. This trend was in accordance with the findings from Song, Xue, Jing and Zhang [24] but is in contrast with those of Diez-Gutierrez and Babri [4].

Our results further suggest that visitors with prior knowledge of the donation were more likely to pay than new visitors who learned of the new system for the first time [42]. This echoes Reynisdottir, et al. [51] finding that respondents who had previously paid to enter alternative sites were more willing to pay a fee at a new site. Conversely, Aso Kuju visitors who were more frequent climbers in national parks manifested lower WTP, perhaps due to the perceived increased costs.

Overall, the results seem to reflect the national context since other similar donations were already introduced at Mt. Fuji, Yakushima, etc., with pilot projects akin to Kuju being trialled across other parks and protected areas [42]. Japan's Nature Park Law echoes that of Nordic countries such as Norway, where the Outdoor Recreation Act (1957) has no provision for entrance fees to protected areas [4]. For smooth implementation of the new donation, it is thus important to discuss with a range of stakeholders who need to understand the justification for the new donation policy in PAs that have traditionally been free access. In the trial phase of the program, visitors should be interviewed systematically about the amount and method of payment. The optimal amount should also be taken into consideration, along with the cost of national park maintenance.

In practice, the setup of the new donation system could entail considerable costs to establish and operate a collection system vis-a-vis extra human resources and gates or checkpoints. At Mt. Fuji, where a similar system has been in operation for over a decade, a considerable proportion of collected funds are still spent on staff wages (personal correspondence). In Kuju's case, human resource costs and undue site hardening, such as the construction of additional infrastructure, could be mitigated by the voluntary nature of the donations programme. However, price sensitivity and equity could likely become an issue due to the large area and crisscrossing access routes across the Handa Plateau.

7. Conclusions

Protected areas are pioneering new financial instruments, such as visitor donations, to supplement conservation budgets and enhance effective management. Japan's national parks do not routinely require visitors to pay an "entrance ticket" or pre-determined fee. However, certain destinations such as Yakushima and Mount Fuji have introduced a discretionary donation system to support environmental conservation and climber safety. At Fuji, the suggested amount of JPY 1000 is collected at the trailhead but can also be paid directly online or at convenience stores across Japan [42]. This paper investigated visitor perceptions of a parallel JPY 500 conservation donation system under consideration in Aso Kuju National Park, Japan. A trailhead survey in autumn 2022 gauged visitors' WTP at the expected JPY 500. Based on these findings, the collection of the new donation was largely acceptable to visitors and could help to safeguard quality nature-based tourism opportunities. The new donations could supplement existing budget allocations for park management, offering an ongoing "crowdfunded" alternative to periodic, "pop-up" campaigns that focus on particular maintenance and management flashpoints such as trails, traffic controls, or toilets [51].

Variation between domestic and international visitors' core values and WTP poses new challenges for site managers, making micro-level monitoring of consumer behaviour indispensable. This research draws on primary data collected from visitors in an intercept survey conducted in autumn 2022 to address this practical and academic gap in the literature.

8. Limitations

As a single case study site, our survey focussed on the two most popular Kuju trailheads in the autumn season. Before a donation policy is implemented at Aso Kuju, different areas, seasons, and types of attractions across the national park should be investigated to provide representative results across diverse visitor segments [32]. Moreover, the operation costs of collecting and processing the donation should also be considered as part of a holistic cost-benefit analysis to determine the price level [51].

The self-stated WTP for Aso Kuju National Park revealed personal economic valuations of the public good but could also reflect differences in predictor variables such as age or income. In reality, WTP can vary according to visitors' connectedness with the protected areas (e.g., iconic places or landscapes) and their underpinning values, goals, and worldviews about nature [52,53]. However, these aspects were beyond the scope of the current study. Thus, future studies can focus on studying how visitors' human–nature nexus can affect their WTP. Insights from this direction can support policymakers' and practitioners' efforts to build an eco-surplus culture among urban residents, potentially improving their likelihood to contribute to financing protected areas [54].

Author Contributions: Conceptualisation, T.E.J.; methodology, M.-H.N.; software, M.-H.N.; validation, T.E.J.; formal analysis, M.-H.N. and T.E.J.; investigation, T.E.J. and D.X.; resources, T.E.J. and T.K.; data curation, M.-H.N. and D.X.; writing—original draft preparation, T.E.J.; writing—review and editing, T.E.J. and M.-H.N.; visualisation, M.-H.N. and T.E.J.; supervision, T.E.J.; project administration, T.K.; funding acquisition, T.E.J. All authors have read and agreed to the published version of the manuscript.

Funding: This research was funded by the Japanese Ministry of Environment..

Data Availability Statement: Restrictions apply to the availability of these data. Data were obtained from the Japanese Ministry of Environment and are available from the authors with the permission of the Japanese Ministry of Environment.

Acknowledgments: We gratefully acknowledge technical support by Kelvianto Shenyoputro.

Conflicts of Interest: The authors declare no conflicts of interest.

References

- 1. Zhang, Y.; Yang, H.; Wang, G. Monitoring and management of high-end tourism in protected areas based on 3D sensor image collection. *Displays* **2021**, *70*, 102089. [CrossRef]
- Sharma, G.D.; Thomas, A.; Paul, J. Reviving tourism industry post-COVID-19: A resilience-based framework. *Tour. Manag. Perspect.* 2021, 37, 100786. [CrossRef] [PubMed]
- 3. Jones, T.E.; Apollo, M.; Bui, H.T. Mountainous Protected Areas & Nature-Based Tourism in Asia. In *Nature-Based Tourism in Asia's Mountainous Protected Areas*; Jones, T.E., Bui, H.T., Apollo, M., Eds.; Springer: Cham, Switzerland, 2021; pp. 3–15.
- 4. Diez-Gutierrez, M.; Babri, S. Tourists' perceptions of economic instruments as sustainable policies in protected areas: The case of Geiranger fjord in Norway. *J. Outdoor Recreat. Tour.* **2022**, *39*, 100526. [CrossRef]
- Shoji, Y.; Kim, H.; Kubo, T.; Tsuge, T.; Aikoh, T.; Kuriyama, K. Understanding preferences for pricing policies in Japan's national parks using the best–worst scaling method. J. Nat. Conserv. 2021, 60, 125954. [CrossRef]
- 6. Bateman, I. Economic Valuation with Stated Preference Techniques: A Manual; Edward Elgar Publishing: Cheltenham, UK, 2002.
- Mendelsohn, R.; Olmstead, S. The economic valuation of environmental amenities and disamenities: Methods and applications. Annu. Rev. Environ. Resour. 2009, 34, 325–347. [CrossRef]
- Turner, R.K.; Paavola, J.; Cooper, P.; Farber, S.; Jessamy, V.; Georgiou, S. Valuing nature: Lessons learned and future research directions. *Ecol. Econ.* 2003, 46, 493–510. [CrossRef]
- 9. Laurila-Pant, M.; Lehikoinen, A.; Uusitalo, L.; Venesjärvi, R. How to value biodiversity in environmental management? *Ecol. Indic.* **2015**, *55*, 1–11. [CrossRef]
- 10. Bhat, M.Y.; Sofi, A.A. Willingness to pay for biodiversity conservation in Dachigam National Park, India. J. Nat. Conserv. 2021, 62, 126022. [CrossRef]
- 11. Kanya, L.; Sanghera, S.; Lewin, A.; Fox-Rushby, J. The criterion validity of willingness to pay methods: A systematic review and meta-analysis of the evidence. *Soc. Sci. Med.* **2019**, *232*, 238–261. [CrossRef]
- 12. Mitchell, R.C.; Carson, R.T. Using Surveys to Value Public Goods: The Contingent Valuation Method; RFF Press: Washington, DC, USA, 2013.

- 13. Wang, P.-W.; Jia, J.-B. Tourists' willingness to pay for biodiversity conservation and environment protection, Dalai Lake protected area: Implications for entrance fee and sustainable management. *Ocean. Coast. Manag.* **2012**, *62*, 24–33. [CrossRef]
- 14. Tyrväinen, L. The amenity value of the urban forest: An application of the hedonic pricing method. *Landsc. Urban Plan.* **1997**, 37, 211–222. [CrossRef]
- 15. Nishi, H.; Asami, Y.; Shimizu, C. The illusion of a hedonic price function: Nonparametric interpretable segmentation for hedonic inference. *J. Hous. Econ.* **2021**, *52*, 101764. [CrossRef]
- 16. Łaszkiewicz, E.; Czembrowski, P.; Kronenberg, J. Can proximity to urban green spaces be considered a luxury? Classifying a non-tradable good with the use of hedonic pricing method. *Ecol. Econ.* **2019**, *161*, 237–247. [CrossRef]
- 17. Ratzke, L. Revealing preferences for urban biodiversity as an environmental good. Ecol. Econ. 2023, 212, 107884. [CrossRef]
- 18. Planet, P. Discover the World's Protected and Conserved Areas. Available online: https://www.protectedplanet.net/en (accessed on 23 March 2023).
- 19. Balmford, A.; Green, J.M.; Anderson, M.; Beresford, J.; Huang, C.; Naidoo, R.; Walpole, M.; Manica, A. Walk on the wild side: Estimating the global magnitude of visits to protected areas. *PLoS Biol.* **2015**, *13*, e1002074. [CrossRef] [PubMed]
- 20. Buckley, R.; Brough, P.; Hague, L.; Chauvenet, A.; Fleming, C.; Roche, E.; Sofija, E.; Harris, N. Economic value of protected areas via visitor mental health. *Nat. Commun.* **2019**, *10*, 5005. [CrossRef] [PubMed]
- Gross, M.; Pearson, J.; Arbieu, U.; Riechers, M.; Thomsen, S.; Martín-López, B. Tourists' valuation of nature in protected areas: A systematic review. *Ambio* 2023, 52, 1065–1084. [CrossRef] [PubMed]
- 22. Khan, H. Willingness to pay for Margalla Hills National Park: Evidence from the travel cost method. *Lahore J. Econ.* **2006**, *11*, 43–70. [CrossRef]
- 23. White, P.; Lovett, J. Public preferences and willingness-to-pay for nature conservation in the North York Moors National Park, UK. J. Environ. Manag. 1999, 55, 1–13. [CrossRef]
- 24. Song, L.; Xue, Y.; Jing, Y.; Zhang, J. Visitor's willingness to pay for national park entrance fees in China: Evidence from a contingent valuation method. *Int. J. Environ. Res. Public Health* **2021**, *18*, 13410. [CrossRef]
- 25. Hiwasaki, L. Toward sustainable management of national parks in Japan: Securing local community and stakeholder participation. *Environ. Manag.* **2005**, *35*, 753–764. [CrossRef] [PubMed]
- Jones, T.E.; Yamamoto, K.; Hayashi, U.; Jones, N.R. Summer climbing incidents occurring on Fujisan's north face from 1989 to 2008. Wilderness Environ. Med. 2014, 25, 378–383. [CrossRef]
- Shizuoka Prefecture. [How to Use the User Payment System]. Available online: https://www.fujisan223.com/contribution/ mission/ (accessed on 23 March 2023).
- Chakraborty, S. The Interface of Geology, Ecology, and Society: The Case of Aso Volcanic Landscape. In *Natural Heritage of Japan: Geological, Geomorphological, and Ecological Aspects*; Chakraborty, A., Mokudai, K., Cooper, M., Watanabe, M., Chakraborty, S., Eds.; Springer: Berlin/Heidelberg, Germany, 2018; pp. 117–130.
- Abe, Y.; Miura, K.; Ito, H.; Yago, M.; Koh, S.K.; Murata, K.; Yamashita, H. Origins of recently re-established and newly discovered populations of the endangered butterfly Shijimiaeoides divinus (Lepidoptera: Lycaenidae) in Oita Prefecture, Japan. *Entomol. Sci.* 2016, 19, 458–461. [CrossRef]
- Aso-Kuju National Park. National Parks of Japan. Available online: https://www.japan.travel/national-parks/parks/aso-kuju/ (accessed on 22 February 2023).
- 31. Ministry of the Environment (MoE). Aso Kuju National Park: Step up Program 2025. Ministry of the Environment, Government of Japan. Available online: https://www.env.go.jp/nature/mankitsu-project/pdf/2021/aso.pdf (accessed on 14 July 2023).
- 32. Jones, T.E.; Nguyen, M.-H. Nature-based tourism motivations and visit profiles of domestic and international segments to a Japanese National Park. *Quaest. Geogr.* 2021, 40, 77–92. [CrossRef]
- 33. Gill, J. Bayesian Methods: A Social and Behavioral Sciences Approach; CRC Press: Boca Raton, FL, USA, 2014; Volume 20.
- 34. Nguyen, M.-H.; La, V.-P.; Le, T.-T.; Vuong, Q.-H. Introduction to Bayesian Mindsponge Framework analytics: An innovative method for social and psychological research. *MethodsX* 2022, *9*, 101808. [CrossRef] [PubMed]
- 35. Dunson, D.B. Commentary: Practical advantages of Bayesian analysis of epidemiologic data. *Am. J. Epidemiol.* 2001, 153, 1222–1226. [CrossRef] [PubMed]
- 36. Lunn, D.; Jackson, C.; Best, N.; Thomas, A.; Spiegelhalter, D. *The BUGS Book: A Practical Introduction to Bayesian Analysis*; Chapman & Hall/CRC: Boca Raton, FL, USA, 2012.
- Wagenmakers, E.-J.; Marsman, M.; Jamil, T.; Ly, A.; Verhagen, J.; Love, J.; Selker, R.; Gronau, Q.F.; Šmíra, M.; Epskamp, S. Bayesian inference for psychology. Part I: Theoretical advantages and practical ramifications. *Psychon. Bull. Rev.* 2018, 25, 35–57. [CrossRef] [PubMed]
- Halsey, L.G.; Curran-Everett, D.; Vowler, S.L.; Drummond, G.B. The fickle P value generates irreproducible results. *Nat. Methods* 2015, 12, 179–185. [CrossRef] [PubMed]
- 39. Vuong, Q.-H.; Nguyen, M.-H.; La, V.-P. *The Mindsponge and BMF Analytics for Innovative Thinking in Social Sciences and Humanities*; Walter de Gruyter GmbH: Berlin, Germany, 2022.
- 40. La, V.-P.; Vuong, Q.-H. bayesvl: Visually Learning the Graphical Structure of Bayesian Networks and Performing MCMC with 'Stan', Version 0.8.5; The Comprehensive R Archive Network (CRAN): 2019. Available online: https://cran.r-project.org/web/packages/bayesvl/index.html (accessed on 6 April 2024).

- 41. Stithou, M.; Scarpa, R. Collective versus voluntary payment in contingent valuation for the conservation of marine biodiversity: An exploratory study from Zakynthos, Greece. *Ocean. Coast. Manag.* **2012**, *56*, 1–9. [CrossRef]
- 42. Jones, T.E.; Yamamoto, K.; Kobayashi, A. Investigating Climbers' Awareness and Willingness to Pay a Donation A Comparative Survey of Domestic and International Climber Segments at Mount Fuji. *J. Environ. Inf. Sci.* **2016**, *44*, 131–136. [CrossRef]
- 43. Vuong, Q.-H. Mindsponge Theory; Walter de Gruyter GmbH: Berlin, Germany, 2023.
- McClelland, G.H.; Irwin, J.R.; Disatnik, D.; Sivan, L. Multicollinearity is a red herring in the search for moderator variables: A guide to interpreting moderated multiple regression models and a critique of Iacobucci, Schneider, Popovich, and Bakamitsos (2016). *Behav. Res. Methods* 2017, *49*, 394–402. [CrossRef] [PubMed]
- 45. Disatnik, D.; Sivan, L. The multicollinearity illusion in moderated regression analysis. Mark. Lett. 2016, 27, 403–408. [CrossRef]
- 46. Diaconis, P.; Ylvisaker, D. Quantifying prior opinion. In *Bayesian Statistics*; Bernardo, J.M., DeGroot, M.H., Lindley, D.V., Smith, A.F.M., Eds.; North Holland Press: Amsterdam, The Netherlands, 1985; Volume 2, pp. 133–156.
- 47. McElreath, R. *Statistical Rethinking: A Bayesian Course with Examples in R and Stan;* Chapman and Hall/CRC Press: Boca Raton, FL, USA; London, UK; New York, NY, USA, 2018.
- 48. Brooks, S.P.; Gelman, A. General methods for monitoring convergence of iterative simulations. *J. Comput. Graph. Stat.* **1998**, *7*, 434–455.
- 49. Mayer, M.; Vogt, L. Economic effects of tourism and its influencing factors. Z. Tour. 2016, 8, 169–198. [CrossRef]
- 50. More, T.; Stevens, T. Do user fees exclude low-income people from resource-based recreation? J. Leis. Res. 2000, 32, 341–357. [CrossRef]
- Reynisdottir, M.; Song, H.; Agrusa, J. Willingness to pay entrance fees to natural attractions: An Icelandic case study. *Tour. Manag.* 2008, 29, 1076–1083. [CrossRef]
- 52. Abson, D.J.; Fischer, J.; Leventon, J.; Newig, J.; Schomerus, T.; Vilsmaier, U.; Von Wehrden, H.; Abernethy, P.; Ives, C.D.; Jager, N.W. Leverage points for sustainability transformation. *Ambio* **2017**, *46*, 30–39. [CrossRef] [PubMed]
- 53. Vuong, Q.-H.; Nguyen, M.-H. Kingfisher: Contemplating the connection between nature and humans through science, art, literature, and lived experiences. *Pac. Conserv. Biol.* **2023**, *30*, PC23044. [CrossRef]
- 54. Nguyen, M.-H.; Jones, T.E. Building eco-surplus culture among urban residents as a novel strategy to improve finance for conservation in protected areas. *Humanit. Soc. Sci. Commun.* 2022, *9*, 426. [CrossRef]

Disclaimer/Publisher's Note: The statements, opinions and data contained in all publications are solely those of the individual author(s) and contributor(s) and not of MDPI and/or the editor(s). MDPI and/or the editor(s) disclaim responsibility for any injury to people or property resulting from any ideas, methods, instructions or products referred to in the content.