

Article

# Concurrent Phenomena at the Reaction Path of the $S_N 2$ Reaction $CH_3Cl + F^-$ . Information Planes and Statistical Complexity Analysis

Moyocoyani Molina-Espíritu <sup>1</sup>, Rodolfo O. Esquivel <sup>1,2,\*</sup>, Juan Carlos Angulo <sup>2,3</sup> and Jesús S. Dehesa <sup>2,3</sup>

- Departamento de Química, Universidad Autónoma Metropolitana-Iztapalapa, México D.F. 09340, Mexico; E-Mail: gamoles@gmail.com
- <sup>2</sup> Instituto Carlos I de Física Teórica y Computacional, Universidad de Granada, Granada 18071, Spain; E-Mails: angulo@ugr.es (J.C.A.); dehesa@ugr.es (J.S.D.)
- Departamento de Física Atómica, Molecular y Nuclear, Universidad de Granada, Granada 18071, Spain
- \* Author to whom correspondence should be addressed; E-Mail: esquivel@xanum.uam.mx; Tel.: +52-555-804-4967; Fax: +52-555-804-4666.

Received: 7 June 2013; in revised form: 22 August 2013 / Accepted: 27 August 2013 /

Published: 26 September 2013

**Abstract**: An information-theoretical complexity analysis of the  $S_N2$  exchange reaction for  $CH_3Cl + F^-$  is performed in both position and momentum spaces by means of the following composite functionals of the one-particle density: D-L and I-J planes and Fisher-Shannon's (FS) and López-Ruiz-Mancini-Calbet (LMC) shape complexities. It was found that all the chemical concepts traditionally assigned to elementary reactions such as the breaking/forming regions (B-B/F), the charge transfer/reorganization and the charge repulsion can be unraveled from the phenomenological analysis performed in this study through aspects of localizability, uniformity and disorder associated with the information-theoretical functionals. In contrast, no energy-based functionals can reveal the above mentioned chemical concepts. In addition, it is found that the TS critical point for this reaction does not show any chemical meaning (other than the barrier height) as compared with the concurrent processes revealed by the information-theoretical analysis. Instead, it is apparent from this study that a maximum delocalized state could be identified in the transition region which is associated to the charge transfer process as a new concurrent phenomenon associated with the charge transfer region (CT) for the ion-complex is identified.

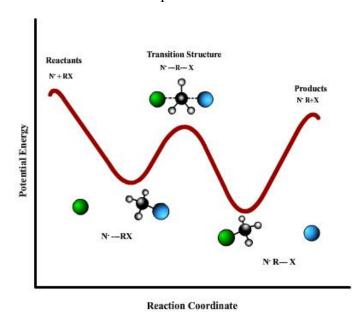
Finally it is discussed why most of the chemical features of interest (e.g., CT, B-B/F) are only revealed when some information-theoretic properties are taken into account, such as localizability, uniformity and disorder.

**Keywords:** information theory; statistical complexity; chemical reactions

### 1. Introduction

Bimolecular nucleophilic substitution ( $S_N2$ ) reactions at carbon centers continue to be among the most studied chemical reactions. Early research was only restricted to solution phase chemistry, but with the advent of modern experimental techniques [1,2] gas-phase chemistry has gained much interest for  $S_N2$  reactions. It was discovered that these reactions generally exhibit a double-well potential with a central barrier, as depicted in Figure 1 for the reaction of N and  $R_X$ , where N stands for the nucleophile and N for the nucleofuge. The double-well feature for N reactions has been the subject of a great deal of research on the theoretical side by use of powerful computers coupled with modern techniques of molecular electronic structure. Recently gas-phase N reactions have been widely investigated by kinetic experiments [3–5], ab initio quantum and semiclassical dynamical methods and trajectory simulations [6,7], statistical mechanical studies [8,9], *ab-initio* and density functional structural analyses [10–14]. The importance of N studies in the chemical literature has made these reactions to constitute a paradigm for quantitative understandings of ion molecule reactions in general [15].

**Figure 1.** The general shape of the potential energy for a  $S_N2$  reaction. Reactants and products, at the beginning and the end of the chemical path, are connected by the TS and two minima which indicates the ionic complexes.



Studying the energetics of chemical reactions has been a prime goal for theoretical chemistry over the last decades [16]. For instance, a variety of calculations of potential energy surfaces have been performed at various levels of sophistication [17]. Within these efforts, particular interest has been

focused on extracting chemically meaningful information about the stationary points of the potential energy surface (PES). Despite the fact that minima, maxima, and saddle points are useful mathematical features of the energy surface to keep tracking chemical reaction-paths [18], it has been difficult to attribute too much chemical or physical meaning to these critical points [19,20].

In connection to the above, transition-state theory has achieved widespread acceptance as a tool for the interpretation of chemical reaction rates and has led to much insight into chemical and physical processes [21]. The fundamental assumptions involved in transition state (TS) theory are that molecules must traverse saddle points (transition states) of the potential energy surface. Hence, the TS is the focus of the entire theory. The pursuit for understanding the transition state (TS) represents a challenge of physical organic chemistry. Many efforts to achieve the latter have produced chemically useful descriptions of the TS, such as the one provided by Hammond and Leffler [22,23]. Whereas the reaction rate and the reaction barrier are chemical concepts, which have been rigorously defined and experimentally studied since the origin of the TS theory [24,25] the comprehension of the TS structure remains to be a challenge for physical organic chemists. Therefore, understanding the TS is a fundamental goal of chemical reactivity theories, which implies the knowledge of the chemical events that take place in its vicinity to better understand the reaction.

On the other hand femtochemistry [26,27] has yielded one of the most promising techniques, the anion photodetachment spectra [28], through which the direct observation of TS has been possible. The femto-time scale is perhaps the ultimate frontier as far as chemistry is concerned, experiments at this level being ultimately limited by the fundamental laws of quantum mechanics through the Heisenberg principle. To explain the experimental results of the femtotechniques, it will be necessary to complement the existing chemical reactivity theories with electronic density descriptors of the events taking place in the vicinity of the transition-state region, where the chemical bonds are actually being formed or destroyed.

In connection with the above, there are a number of studies in the literature, which have used a variety of descriptors to study either the TS or to follow the course of the chemical reaction path. For instance, Shi and Boyd [29] performed a systematic analysis of model S<sub>N</sub>2 reactions to study the TS charge distribution in connection with the Hammond-Leffler postulate. Bader and MacDougall [30] developed a theory of reactivity based on the Laplacian of the charge density so as to align the local charge concentrations with regions of charge depletion of the reactants, and hence mixing in the lowest energy excited state of the combined system to produce a relaxed charge distribution corresponding to the transition state density. By studying the time evolution of a bimolecular exchange reaction Balakrishnan et al showed that information-theoretic entropies in dual or phase space rose to a maximum in a dynamical study [31]. In an attempt to build a density-based theory of chemical reactivity, Knoerr and Eberhart [32] reported correlations between features of the quantum-mechanically determined charge density and the energy-based measures of Shaik and collaborators to describe the charge transfer, stability, and charge localization accompanying an S<sub>N</sub>2 reaction [33]. Moreover, Tachibana [34] was able to visualize the formation of a chemical bond of selected model reactions by using the kinetic energy density to identify the intrinsic shape of the reactants, the TS and the reaction products along the course of the IRC, hence realizing Coulson's conjecture [35] in that the physical meaning of the probability density might be related with the energy density. The reaction force of a system's potential energy along the reaction coordinate has been used to characterize changes in the structural and/or

electronic properties in chemical reactions [36–39]. The Kullback–Leibler information deficiency has been evaluated along molecular internal rotational or vibrational coordinates and along the intrinsic reaction coordinate for several S<sub>N</sub>2 reactions [40]. In past years, there has been an increasing interest to analyze the electronic structure of atoms and molecules by applying information theory (IT) [41–64]. In recent studies, we have shown that information-theoretic measures are capable of providing simple pictorial chemical descriptions of atoms and molecules. For instance, information theoretical analyses have shown to be useful for the phenomenological description of the course of elementary chemical reactions. This is achieved through the *localized/delocalized* behavior of the electron densities in position and momentum spaces by revealing important chemical regions that are not present in the energy profile, such as the ones in which bond forming and bond breaking occur and also where bond cleavage energy regions (BCER) appear. Furthermore, the synchronous reaction mechanism of a S<sub>N</sub>2 type chemical reaction and the non-synchronous behavior of the simplest hydrogen abstraction reaction were predicted by use of Shannon entropies analysis. Recent reviews of information-theoretical analysis of elementary chemical reactins and their concurrent phenomena have been published recently [65,66].

Moreover, the application of complexity concepts in physical sciences has acquired increasing interest over the last years. The definition of complexity is not unique, its quantitative characterization has been an important subject of research and it has received considerable attention [67]. The usefulness of each definition depends on the type of system or process under study, the level of the description, and the scale of the interactions among either elementary particles, atoms, molecules, biological systems, etc. Fundamental concepts such as uncertainty or randomness are frequently employed in the definitions of complexity, although some other concepts like clustering, order, localization or organization might be also important for characterizing the complexity of systems or processes. It is not clear how the aforementioned concepts might intervene in the definitions so as to quantitatively assess the complexity of the system. However, recent proposals have formulated this quantity as a product of two factors, taking into account order/disequilibrium and delocalization/uncertainty. This is the case of the definition of López-Mancini-Calbet (LMC) shape complexity [68–72] that, like others, satisfies the boundary conditions by reaching its minimal value in the extreme ordered and disordered limits. The LMC measure is constructed as the product of two important information-theoretic quantities (see below): the so-called disequilibrium D (also known as self-similarity [73] or information energy [74]), which quantifies the departure of the probability density from uniformity [71,72] (equiprobability) and the Shannon entropy S, which is a general measure of delocalization/uncertainty of the probability density [68], and quantifies the departure of the probability density from localizability. Both global quantities are closely related to the measure of spread of a probability distribution. The Fisher-Shannon product FS has been employed as a measure of atomic correlation [51] and also defined as a statistical complexity measure [75,76]. The product of the power entropy J-explicitly defined in terms of the Shannon entropy- (see below) and the Fisher information measure, I, combine both the global character (considering the distribution as a whole) and the local one (in terms of the gradient of the distribution), to preserve the general complexity properties. As compared to the LMC complexity, aside of the explicit dependence on the Shannon entropy which serves to measure the uncertainty (localizability) of the distribution, the Fisher-Shannon complexity replaces the disequilibrium global factor D by the Fisher local one to quantify the departure of the probability density from disorder [77,78] of a given system through the gradient of the distribution.

In the present study we have undertaken an information-complexity analysis of the  $S_N2$  exchange reaction for  $CH_3Cl + F^-$  by use of two-component planes as well as the LMC and FS complexity products. The goals of the study are three-fold: (i) to interpret the information features of the double-well potential with a central barrier exhibited by these kind of reactions ( $S_N2$  exchange reaction); (ii) to analyze the charge transfer process that is developed along the IRC of the  $CH_3Cl + F^-$  exchange reaction; (iii) to characterize the concurrent phenomena occurring at the vicinity of the TS. Our interest will be focused on the recognition of patterns of uncertainty/localizability, disorder/narrowness and disequilibrium/uniformity through the statistical complexity analysis.

The organization of the paper is as follows: in Section 2 we defined the complexity measures along with their information-theoretic components. In Section 3 we calculate the information components as well as the Fisher-Shannon and LMC complexities. These information functionals of the one-particle density are computed in position (r) and momentum (p) spaces. Besides, the Fisher-Shannon (*I-J*) and the disequilibrium-Shannon (*D-L*) planes are studied. In Section 4, some conclusions are given.

# 2. Information-Theoretical Measures and Complexities

In the independent-particle approximation, the total density distribution in a molecule is a sum of contribution from the electrons in each of the occupied orbitals. This is the case in both r-space and p-space, position and momentum respectively. In momentum space, the total electron density,  $\gamma(\mathbf{p})$ , is obtained through the molecular momentals (momentum-space orbitals)  $\varphi_i(\mathbf{p})$ , and similarly for the position-space density,  $\rho(\mathbf{r})$ , through the molecular position-space orbitals  $\phi_i(\mathbf{r})$  (Atomic units (a.u.) are used throughout). The momentals can be obtained by three-dimensional Fourier transformation of the corresponding orbitals (and conversely):

$$\varphi_i(\mathbf{p}) = (2\pi)^{-3/2} \int d\mathbf{r} \exp(-i\mathbf{p} \cdot \mathbf{r}) \phi_i(\mathbf{r})$$
 (1)

Standard procedures for the Fourier transformation of position space orbitals generated by *ab-initio* methods have been described [77]. The orbitals employed in *ab-initio* methods are linear combinations of atomic basis functions and since analytic expressions are known for the Fourier transforms of such basis functions [78], the transformation of the total molecular electronic wave function from position to momentum space is computationally straightforward [79].

As we mentioned in the introduction, the *LMC*-shape complexity is defined through the product of two relevant information-theoretic measures. So that, for a given probability density in position space,  $\rho(\mathbf{r})$ , the C(*LMC*) complexity is given by [67,69–74,80–82]:

$$C_r(LMC) = D_r e^{S_r} = D_r L_r \tag{2}$$

where  $D_r$  is the disequilibrium [73,74]:

$$D_r = \int \rho^2(\mathbf{r}) d\mathbf{r} \tag{3}$$

and S is the Shannon entropy [68]:

$$S_r = -\int \rho(\mathbf{r}) \ln \rho(\mathbf{r}) d^3 \mathbf{r}$$
 (4)

from which the exponential entropy  $L_r = e^{S_r}$  is defined. Similar expressions for the LMC complexity measure in the conjugated momentum space might be defined for a distribution  $\gamma(\vec{p})$ :

$$C_p(LMC) = D_p e^{Sp} = D_p L_p \tag{5}$$

It is important to mention that the *LMC* complexity of a system must comply with the following lower bound [83]:

$$C(LMC) \ge 1$$
 (6)

The FS complexity in position space,  $C_r(FS)$ , is defined in terms of the product of the Fisher information [84,85]:

$$I_{r} = \int \rho(\mathbf{r}) \left| \vec{\nabla} \ln \rho(\mathbf{r}) \right|^{2} d^{3} \mathbf{r}$$
 (7)

and the power entropy [36,37] in position space,  $J_r$ :

$$J_r = \frac{1}{2\pi e} e^{\frac{2}{3}S_r},\tag{8}$$

which depends on the Shannon entropy defined above. So that, the FS complexity in position space is given by:

$$C_r(FS) = I_r \cdot J_r \tag{9}$$

and similarly:

$$C_p(FS) = I_p \cdot J_p \tag{10}$$

in momentum space.

Let us remark that the factors in the power Shannon entropy J are chosen to preserve the invariance under scaling transformations, as well as the rigorous relationship [86]:

$$C(FS) \ge n \tag{11}$$

with n being the space dimensionality, thus providing a universal lower bound to FS complexity. The definition in Equation (8) corresponds to the particular case n = 3, the exponent containing a factor 2/n for arbitrary dimensionality. It is worthwhile noting that the aforementioned inequalities remain valid for distributions normalized to unity, which is the choice that it is employed throughout this work for the 3-dimensional molecular case.

### 3. Entropy and Complexity Measures

In order to associate the aforementioned information-theoretical measures along the course of the reaction path, we have also employed some selected physical descriptors: the atomic charges obtained from the molecular electrostatic potential (MEP) and the atomic electric potentials associated with the basins of the MEP (see below). Both properties are of physical interest to analyze the frame of coulombic interactions, *i.e.*, a higher/lower electric potential (being negative) means a lower/higher capacity to acquire negative electron charge. Interestingly, situations of stronger inter-atomic

electrostatic interactions or bonding occur when the difference between the atomic electric potentials of two or more species, either atoms or molecular fragments, become equalized [65].

The MEP represents the molecular potential energy of a proton at a particular location near a molecule [87], say at nucleus A. Then, the electrostatic potential,  $V_A$ , is defined as:

$$V_{A} = \left(\frac{\partial E^{molecule}}{\partial Z_{A}}\right)_{N,Z_{B\neq A}} = \sum_{B\neq A} \frac{Z_{B}}{\left|R_{B} - R_{A}\right|} - \int \frac{\rho(\vec{r})d\vec{r}}{\left|\vec{r} - R_{A}\right|'}$$
(12)

where  $\rho(\vec{r})$  is the molecular electronic distribution and  $Z_A$  is the nuclear charge on atom A, located at RA. Generally speaking, negative electrostatic potential corresponds to the attraction of the proton by the concentrated electron density in the molecules from lone pairs, pi-bonds, *etc*. Positive electrostatic potential corresponds to repulsion of the proton by the atomic nuclei in regions where low electron density exists and the nuclear charge is incompletely shielded. The most popular methods for extracting charges from molecular wavefunctions are based on fitting of the atomic charges to the MEP computed with ab initio methods. The charge fitting procedure consists of minimizing the root-mean squared deviation between the Coulombic potential generated by the atomic charges and the MEP. These non-bonded atomic electric potentials ( $\epsilon_i$ ) along with the fitted atomic charges ( $q_i$ ) will be employed throughout the study by use of the CHELPG method [88].

The electronic structure calculations performed in the present study were carried out with the Gaussian 09 suite of programs [89]. Calculations for the IRC were performed at the RHF level of theory with at least 64 points evenly distributed along the reaction path. A high level of theory and a well-balanced basis set (diffuse and polarized orbitals) were then chosen to determine all of the properties for the chemical structures corresponding position to the IRC. Thus, the CISD method was employed in addition to the 6-311++G(2d,3p) basis set, unless otherwise stated. All information theoretical quantities are determined in position space except for the FS and the LMC-shape complexities which were calculated in both spaces, for all the 64 chemical structures along the IRC of the reaction by use of a suite of programs developed in our laboratory along with 3D numerical integration routines [90,91], and the DGRID software package [79].

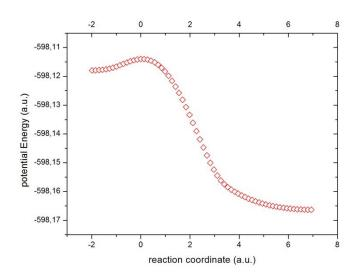
In recent research we have studied chemical reactivity under the information-theoretic perspective [65,66]. It is worth noting that information theory has proved to be useful for the phenomenological description of concurrent processes in elementary chemical reactions; *i.e.*, the bond breaking/forming region (*B-B/F*), bond cleavage energy region (BCER), transition state (TS) among others, are revealed under information-theoretic measures. It is worth mentioning that the energy profile of elementary reactions does not describe all chemically significant features of the course of these reactions. The latter is perhaps the essential argument which justifies the entire analysis on the information-theoretical side, taking into account the apparent success that this approach has achieved for the chemical description of reactivity phenomena [65,66]. The energy profile for a typical S<sub>N</sub>2 substitution reaction is depicted in Figure 1.

The reaction can be represented as:

$$CH_3Cl + F^- \rightarrow CH_3F + Cl^-$$

In Figure 2 the potential energy surface in mass-weighted coordinates for the internal reaction path (IRC) is depicted. We can observe from Figure 2 the transition from reactants (higher energy state) to

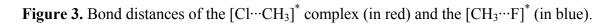
products (lower energy state), passing across the TS which represents an energy barrier and this is perhaps the only important feature which is accurately described by the energy profile. However, there are chemical processes that remain unraveled from the energetic profile. So it happens that these chemical processes are associated with important concurrent phenomena which are phenomenologically described with information-theoretic measures which we are about to employ for the analysis.

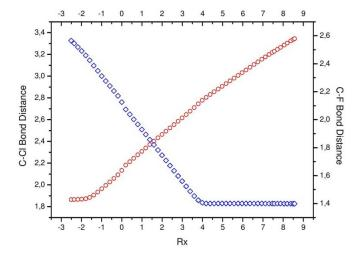


**Figure 2.** The potential energy (a.u.) through the reaction coordinate (a.u.).

## 3.1. Phenomenological Behavior

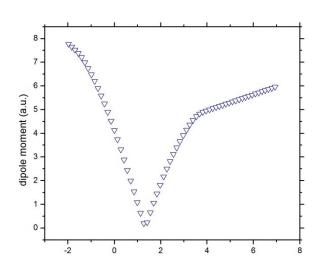
The chemical course of the reaction can be understood physically trough the phenomenological description of some selected physicochemical properties and geometrical parameters. For instance, the bond distances (in a.u.) for the  $[Cl \cdots CH_3-F]^-$  and the  $[\cdots CH_3-Cl]^-$  complexes are determined along the IRC and shown in Figure 3. The total dipole moment for the molecular complex is sketched in Figure 4. The atomic charges for the atomic species of F- and Cl- along with the methyl complex are drawn in Figure 5. The electric atomic potentials of the methyl complex and the atomic species are outlined in Figure 6.





The most evident signaling of the concurrent processes happening in the chemical reaction comes from the bond distances (Figure 3), which show two important moments: at  $R_x \sim -1$  where the  $[Cl\cdots CH_3-F]^-$  bond starts breaking (bond cleavage region, BCR), and at  $R_x \sim -4$  where the  $[F\cdots CH_3-Cl]^-$  starts forming (bond forming region, BFR). The above structural sign

aling concurs with somewhat more intricate processes, which are concurrent in the sense of being interpreted through different physical properties which describe common phenomena.



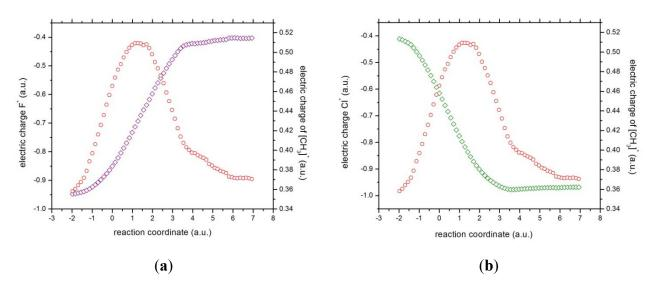
reaction coordinate (a.u.)

**Figure 4.** The total dipole moment of the reactive complex [Cl···CH<sub>3</sub>···F]<sup>-</sup>.

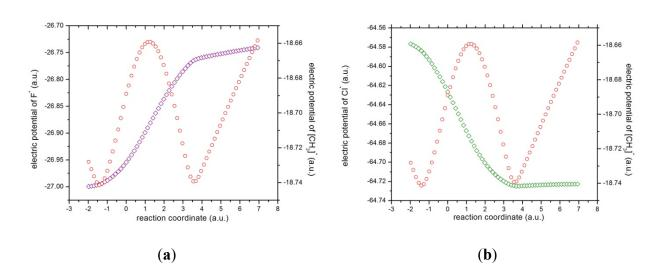
Concurrent processes: we can witness a charge transfer process from fluorine to chloride through the methyl ionic-complex just right from the beginning of the reaction, from  $R_x \sim -1$  to +3, because of the larger electronegativity of fluorine as compared to chlorine. This might be observed from Figure 5, where the atomic and molecular charges are depicted. The general feature is that as the fluorine transfers charge to the chlorine atom, the methyl complex acts as a buffer, i.e., as atomic fluorine approaches the molecular complex from  $R_x \sim -1$  to +1 (becoming more positive), the methyl group donates charge to the chlorine atom up to a point where its electrophilic power becomes maximal at  $Rx \sim +1$ . Note that at this point the total dipole moment of the whole system becomes null (see Figure 4), i.e., the density of the reactive complex  $\mathbb{C}1 \cdots \mathbb{C}H \cdots$  is completely delocalized through the whole complex system (see above). This charge exchange between fluorine and chlorine continues from  $R_x \sim +1$  to +3 (see Figure 5) and the buffer acts in the opposite way, i.e., the methyl group gains charge from the fluorine atom up to a point where the atomic and molecular species repel each other at the onset of  $R_x \sim 4.0$ . The latter might be verified through the electric potentials between the complex [H<sub>3</sub>···F]\* and the chlorine atom, which have been depicted in Figures 6, from which it is verified that the electric potentials for both species tend to increase, i.e., the molecular complex  $[CH_3 \cdots F]^*$  and the atomic chlorine repel each other. It is interesting to note from the atomic potentials (see Figure 6) that when the reaction initiates, the fluorine atom and the methyl group tend to increase their potentials whereas the chlorine atom acts in the opposite manner up to  $R_x \sim +1$ , revealing the attractive forces driving the reaction complex up to  $R_x \sim +4$  where the opposite is observed, i.e., the electric potentials among the species head in the same direction and hence the repulsive forces act upon as we explain above.

According to the phenomenological behavior the reaction can be described as follows: (i) from the reactants region up to  $R_x \sim -1$  the fluorine atom transfers charge to the molecular complex while the methylic group acts as a buffer and the bond cleavage with chlorine occurs, then (ii) from  $R_x \sim -1$  to the transition state no concurrent phenomena can be associated with it, (iii) from the last point up to  $R_x \sim +1$ , charge transferring continues until the molecule stabilizes electrostatically reaching a null dipole moment, (iv) then from  $R_x \sim +3$  to +4 the process inverts and the buffer accepts charge from fluorine up to the bond forming between these two species occurs, and (v) from  $R_x \sim +4$  up to the end of the reaction, the whole process gets inverted (the electric potentials of the products increase) and repulsive forces between the  $[CH_3\cdots F]^*$  and  $Cl^-$  occur.

**Figure 5.** The charges of (a) fluorine (in magenta) and the methyl complex (in red), and (b) chlorine (in green) and the methyl complex (in red).



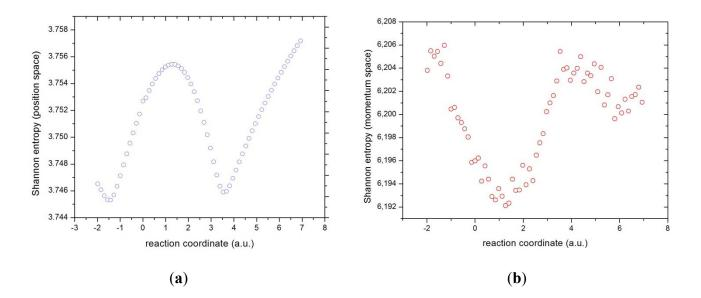
**Figure 6.** The electric atomic potentials of (a) fluorine (in magenta) and the methyl complex (in red), and (b) chlorine (in green).



# 3.2. Shannon Entropy in Conjugated Spaces

The values for the Shannon entropies in position and momentum spaces along the IRC of the reaction are depicted in Figure 7a,b, respectively.

**Figure 7.** Shannon entropies in (a) position and (b) momentum spaces for the IRC of the reaction.



It has been discussed above that the Shannon entropy is capable of measuring the deviation from localizability to describe new reactivity features on the path of chemical reactions that are not present from the energy profile [65,66]. First, we proceed to analyze the electronic densities in either space along the IRC of the chemical reaction in terms of features of localizability/delocalizability and then we associate these features to the phenomenological description of the reaction (see above). Consequently, from Figure 7a the general aspects described by the Shannon entropy in position space could be summarized as follows: as the reaction initiates, in a region delimitated by  $R_x \sim -1$ , a highly localized electronic density for the molecular complex in position space is observed (represented through the electron distributions along the IRC) which signals, according to our analysis of previous subsection, the BCR among chlorine and the methyl group (see Figure 4). Then as the reaction progresses a highly delocalized density is observed at  $R_x \sim +1$ , where the total dipole moment of the molecule is null (see Figure 5), signaling a non-polarized density. This occurs where the methyl group reaches its minimal charge and its maximum capacity to acquire it (electric potential is maximal). There again, towards the end of the reaction at  $R_x \sim +4$ , a highly localized electronic density in position space is observed which indicates the BFR among the fluorine and the methyl group. Aside of these concurrent processes, it is worthy to mention that at  $R_x = 0$ , the Shannon entropy is capable of detecting the TS in the form of a slight inflection point despite of the fact that none of the concurrent processes analyzed here seem to be associated with it. Here again, becomes appropriate to quote Shaik in the context of the discussion presented in the introduction section: "notwithstanding that critical points of the energy surface are useful mathematical features for analyzing the reaction-path, their chemical and physical meaning remains uncertain" [21]. Apparently, for the test reaction analyzed in

this work the TS represents a single point at the IRC with little chemical significance, other than the height of the energy barrier of course.

The analysis of the Shannon entropy in momentum space proceeds in analogous way as the position space one, with significant differences though. As discussed earlier, momentum densities are obtained through momentals calculated by means of Fourier transformation of the position space orbitals (see Equation (1), as such  $\gamma(\mathbf{p})$   $\gamma(\mathbf{p})$  is heavily affected by the outer regions of  $\rho(\mathbf{r})$ , and hence is highly sensitive to even small geometry changes on the chemical structures at the IRC. Another difference of the momentum density with respect to its position counterpart is that the former represents the kinetic energy content of the distributions and hence the information content is explained in different physical terms: a lower Shannon entropy in this space represents a more localized momentum density, which in turn reflects a sharper region in the distribution of electron velocities corresponding with a lower kinetic energy region. In contrast, a higher Shannon entropy in momentum space describes a more delocalized momentum density, reflecting a broader region of electron velocities and hence a higher kinetic energy.

As a consequence of the above position space densities should include diffuse functions in the orbital base representation to adequately describe the momentals. On the other hand the numerical integrations necessary to compute the information measures (S, I, or D) may require very tight error thresholds; usually, for the position space properties a threshold of 10<sup>-5</sup> is sufficient to produce very smooth functions like the ones shown in Figure 7a (or the ones for I and D shown below). However, in order to obtain similar quality functions, for instance the Shannon entropy in momentum space shown in Figure 7b, we had to recur to very demanding integrations with numerical errors of the order of 10–10, and still some numerical noise remains especially in the Shannon entropy. Even though, clear trends are observed from Figure 7b, i.e., a decreasing behavior of the Shannon entropy at the beginning of the reaction up to  $R_x \sim +1$ , indicating that the reactants (represented through the electron distributions along the IRC) initiate the reaction with a higher kinetic energy which diminishes as the reaction progresses until the molecular complex holds a null dipole moment (a delocalized momentum density which turns to become localized). This is in agreement with discussion above in that the impulse of the reaction is originated from the electrostatic attractive interaction between the reactants in the first stage which causes the transferring of charge from fluorine and the buffer (methylic group) to the chlorine atom, ending at  $R_x \sim +1$  where the whole molecule stabilizes by charge equalization to nullify the total dipole moment. This is witnessed by the methylic group through a maximal deficiency of charge (Figure 5) and maximal electric potential (Figure 6), as discussed above. In the second stage, the opposite behavior occurs, the flow of charge goes from the fluorine to the methylic group and chlorine. This again is witnessed by the methylic group which exerts the inverse phenomenon so as to acquire maximal accumulation of charge and electric potential at  $R_x \sim +4$ , where the bond between the fluorine and the methyl group is formed. Once more, the agreement with the behavior of the momentum space Shannon entropy is observed by the increase of the kinetic energy in this region, from  $R_x \sim +1$  to +4, which is employed for bond forming. Finally, in the last stage the whole process gets reversed, i.e., repulsive electrostatic interactions arise once the products of the reaction are formed because of the increasing electric potentials. This is revealed by the Shannon entropy which reflects the stabilization of the whole system through the lowering of the total energy indicating the end of the chemical process.

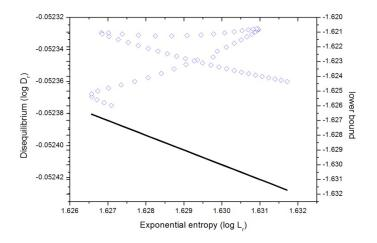
## 3.3. Information Planes

In the search of any joint features of *uniformity-localizability (D-L)*, and disorder-localizability (I-J) for the chemical course of the reaction we have found useful to plot the contribution D and L to the total LMC complexity, and similarly with I and J to the FS complexity. Note that all information products that we are studying are good candidates to form complexity measures, i.e., to preserve the desirable properties of invariance under scaling, translation and replication.

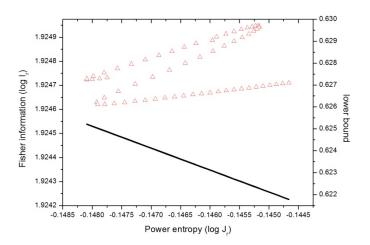
We have depicted in Figure 8 the D-L plane in position space. At this point it is worth mentioning that there is a rigorous lower bound to the associated C(LMC) complexity, given by Equation (6), which is  $C(LMC) = D \cdot L \ge 1$  for both spaces. From Figure 8 we may observe that the D-L plane is clearly separated into two regions, according to the  $D \cdot L \ge 1$  inequality (valid for position, momentum as well as product spaces), and the region below the line (equality) corresponds with the forbidden region. Parallel lines to this bound represent isocomplexity regions, showing that an increase (decrease) in *uncertainty*, L, along them is compensated by a proportional decrease (increase) of disequilibrium, and higher deviations from this frontier are associated with greater LMC complexities.

From Figure 8 we may note the following: from the R (reactants region) to the bond-breaking (B-B) region for chlorine, at  $R_x \sim -1$ , as well as the region from the bond forming (B-F), at  $R_x \sim +4$ , to the P (products), the behavior is isocomplex to the C(LMC) bound, whereas for the rest of the IRC it behaves in a more complex manner. The general observations are that at the first region (see previous section) the plane shows a minimum *uncertainty* (highly localized structure at B-B) at the expense of loosing *uniformity*, then in the next stage where the charge transfer from fluorine to chlorine occurs, uniformity is gained at the expense of the reactants density becoming more delocalized up to the total dipole moment of the molecular complex becomes null at  $R_x \sim +1$ . From this point the opposite occurs, the molecular complex gets *localized* whereas it slightly augments *uniformity* up to the B-F region where the fluorine gets attached at  $R_x \sim +4$ . Finally, in the last stage, where the products repel each other, the molecular complex gets more *delocalized* at the expense of becoming more *uniform*.

**Figure 8.** Disequilibrium-Shannon plane *(D-L)* in position space (in blue) for the IRC of the  $S_N2$  reaction in double logarithmic scale, *i.e.*, according to Equations (2) and (6),  $\log D_r \ge -\log L_r + \log 1$ , where equality stands for the lower bound. This case is also depicted in the figure (black line).



**Figure 9.** Fisher-Shannon plane (*I-J*) in position space (in red) for the IRC of the  $S_N2$  reaction in double logarithmic scale, *i.e.*, according to Equations (9) and (11),  $\log I_r \ge -\log J_r + \log n$ , where equality stands for the lower bound. This case is also depicted in the figure (black line).

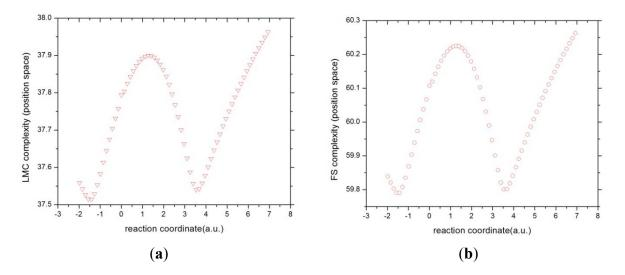


## 3.4. Complexity Measures

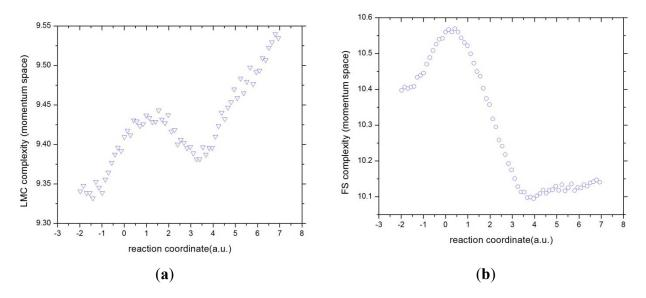
In the search of joint patterns of *uniformity-localizability* through C(LMC) and *disorder-localizability* through C(FS) we have depicted in Figures 10 and 11 the values for these complexity measures in position and momentum spaces, respectively. The general observation from Figure 10 is that both complexity measures behave similarly in position space. It may be observed that the R region hold minimum complexity at the B-B region and as the reaction evolves by the charge exchange between the atomic species, both complexities augment; this happens up to the maximally delocalized state is reached (see above), its chemical implications will be discussed elsewhere. Then, as the exchange of charge continues, the complexities decrease up to the B-F region holds the minimum complexity value

at the IRC. Finally, at the final stage where the product species repel each other, both complexities increase. It is worth noting that both reaction moments, B-B and B-F, when the bonds are made and destroy, hold the same complexity behavior. Also interesting is noting that across the study, we could not relate the TS to any specific concurrent process with chemical sense. However, it seems that both complexities are capable of detecting the TS in the manner of a slight inflection point at  $R_x = 0$ .

**Figure 10.** The complexities in position space (a) C(LMC) and (b) C(FS) for the IRC of the  $S_N2$  reaction.



**Figure 11.** The complexities in momentum space (a) C(LMC) and (b) C(FS) for the IRC of the  $S_N2$  reaction.



In momentum space the C(LMC) and the C(FS) measures look different as those in position space. Although it is apparent that both of them are capable of detecting the aforementioned concurrent phenomena, the last stage is featured by an increment of complexity in their uniformity/delocalization aspects whereas the C(FS) is characterized by lowering of their order/uncertainty aspects. Note also that both moments, B-B and B-F, do not possess the same features for any of the complexities in momentum space. Let us remind the reader that momentum space is characterized by the electronic

velocity distribution and hence by the electron kinetic energy. So that, apparently, the concurrent processes of the reaction happen at different energy stages.

### 4. Conclusions

In this work we have investigated the  $S_N2$  exchange reaction of  $CH_3Cl + F^-$  by use of information-theoretic functionals S, I and D in conjugated spaces. Besides, information planes I-J, D-L and complexity measures C(LMC) and C(FS) were investigated.

It has been the purpose of the present study to show that all of the theoretical-information measures analyzed here are of chemical interest by recovering the simplest concepts employed in the physicochemical organic chemistry language through processes such as bond forming/breaking, charge transfer/reorganization, and charge repulsion. Note that whereas these chemical concepts have been employed in the chemical literature for centuries, there is no direct connection nor simple description when other energy based physical descriptors are employed. In contrast, information theory concepts such as uncertainty measures, information planes and complexities allow to revealing any of the chemical concepts associated with this reaction. This is achieved by the different aspects of uncertainty/uniformity, order/delocalization that have been discussed at the light of the concurrent phenomena of the reaction: B-B, B-F, charge-exchange, maximum delocalization state, and repulsion. On the other hand, according to the phenomenological analysis we have concluded that the TS (critical point) for the S<sub>N</sub>2 reaction studied here, does not hold any chemical significance other than the energetic barrier which is useful for kinetic purposes. Indeed, none of the concurrent chemical phenomena indicated by the physical properties (atomic charges, electric potentials, geometric parameters, dipole moment) and the theoretical-information measures [S, I, D, L-D, F-J, C(FS), C(LMC)] seem be associated with the TS indicated by the first order saddle of maximum energy. However, point with the TS remains as a quest for physical organic chemistry and our results corroborates this statement. The majority of our information-theoretic measures did not find any chemically significant process linked to the TS. Further, we have characterized a new state in the transition region that seems to possess important chemical information, which corresponds to a maximum delocalized state. This observation indicates that further investigations are necessary in order to improve our knowledge about the transient zone and the chemical phenomena occurring in that region, and also the existence of a maximum delocalized state.

# Acknowledgments

We wish to thank José María Pérez-Jordá and Miroslav Kohout for kindly providing with their numerical codes. Rodolfo O. Esquivel wishes to thank Juan Carlos Angulo and Jesús Sánchez-Dehesa for their kind hospitality during his 2012–2014 sabbatical stay at Universidad de Granada, Spain. Rodolfo O. Esquivel thanks to CEI Granada and the Ministerio de Educación y de la Consejería de Economía, Innovación y Ciencia of Spain for a 2012 grant. Moyocoyani Molina-Espíritu wishes to thank CONACyT for a Ph.D. fellowship. We acknowledge financial support through Mexican grants from CONACyT, PIFI, PROMEP-SEP and Spanish grants FIS2011-24540, FQM-7276 and FQM-4643. Juan Carlos Angulo and Rodolfo O. Esquivel belong to the Andalusian research group FQM-020 and Jesús S. Dehesa to FQM-0207. Allocation of supercomputing time from Laboratorio de

Supercómputo y Visualización (U.A.M.), Sección de Supercomputación at CSIRC (U. de G.) and from Proteus (Instituto "Carlos I") is gratefully acknowledged.

### **Conflicts of Interest**

The authors declare no conflict of interest.

## References

- 1. Tanaka, K.; Mackay, G.I.; Payzant, J.D.; Bohme, D.K. Gas-phase reactions of anions with halogenated methanes at  $297 \pm 2$  K. *Can. J. Chem.* **1976**, *54*, 1643–1659.
- 2. Asubiojo, O.I.; Brauman, J.I. Gas phase nucleophilic displacement reactions of negative ions with carbonyl compounds. *J. Am. Chem. Soc.* **1979**, *101*, 3715–3724.
- 3. Pross, A.; Shaik, S.S. Structure-reactivity coefficients. Do they measure transition state structure? *Nouv. J. Chim.* **1989**, *13*, 427–434.
- 4. Takeuchi, K.I.; Takasuka, M.; Shiba, E.; Kinoshita, T.; Okazaki, T.; Abboud, J.L.; Notario, M.R.; Castaño, O. Experimental and theoretical evaluation of energetics for nucleophilic solvent participation in the solvolysis of tertiary alkyl chlorides on the basis of gas phase bridgehead carbocation stabilities. *J. Am. Chem. Soc.* **2000**, *122*, 7351–7357.
- 5. Davico, G.E.; Bierbaum, V.M. Reactivity and secondary kinetic isotope effects in the S<sub>N</sub>2 reaction mechanism: Dioxygen radical anion and related nucleophiles. *J. Am. Chem. Soc.* **2000**, 122, 1740–1748.
- 6. Tachikawa, H. Direct ab initio dynamics study on a gas phase microsolvated S<sub>N</sub>2 Reaction of F-(H<sub>2</sub>O) with CH<sub>3</sub>Cl. *J. Phys. Chem. A* **2000**, *104*, 497–503.
- 7. Okuno, Y. Theoretical examination of solvent reorganization and nonequilibrium solvation effects in microhydrated reactions. *J. Am. Chem. Soc.* **2000**, *122*, 2925–2933.
- 8. Hoz, S.; Basch, H.; Wolk, J.L.; Hoz, T.; Rozental, E. Intrinsic barriers in identity SN2 reactions and the periodic table. *J. Am. Chem. Soc.* **1999**, *121*, 7724–7725.
- 9. Tonner, D.S.; McMahon, T.B. Non-statistical effects in the gas phase SN2 reaction. *J. Am. Chem. Soc.* **2000**, *122*, 8783–8784.
- 10. Shi, Z.; Boyd, R.J. Transition-state electronic structures in SN2 reactions. *J. Am. Chem. Soc.* **1989**, *111*, 1575–1579.
- 11. Bickelhaupt, F.M.; Baerends, E.J.; Nibbering, N.M.; Ziegler, T. Theoretical investigation on base-induced 1, 2-eliminations in the model system fluoride ion+ fluoroethane. The role of the base as a catalyst. *J. Am. Chem. Soc.* **1993**, *115*, 9160–9173.
- 12. Glukhovtsev, M.N.; Pross, B.A.; Radom, L. Gas-phase identity SN2 reactions of halide anions with methyl halides: a high-level computational study. *J. Am. Chem. Soc.* **1995**, *117*, 2024–2032.
- 13. Glukhovtsev, M.N.; Pross, A.; Radom, L. Gas-phase non-identity SN2 reactions of halide anions with methyl halides: A high-level computational study. *J. Am. Chem. Soc.* **1996**, *118*, 6273–6284.
- 14. Parthiban, S.; de Oliveira, G.; Martin, J.M. Benchmark ab initio energy profiles for the gas-phase S<sub>N</sub>2 reactions Y<sup>+</sup>+ CH3X→ CH3Y+ X<sup>-</sup>(X, Y= F, Cl, Br). Validation of hybrid DFT methods. *J. Phys. Chem. A* **2001**, *105*, 895–904.

15. Gonzales, J.M.; Cox, R.S.; Brown, S.T.; Allen, W.D.; Schaefer, H.F. Assessment of density functional theory for model SN<sub>2</sub> reactions: CH3X+ F (X= F, Cl, CN, OH, SH, NH2, PH2). *J. Phys. Chem. A* **2001**, *105*, 11327–11346.

- 16. Hoffmann, R.; Shaik, S.; Hiberty, P.C. A conversation on VB vs MO theory: A never-ending rivalry? *Acc. Chem. Res.* **2003**, *36*, 750–756.
- 17. Schlegel, H.B. Optimization of Equilibrium Geometries and Transition Structures. In *Advances in Chemical Physics: Ab Initio Methods in Quantum Chemistry Part I*; Volume 67; Lawley, K.P., Ed.; Wiley: Hoboken, NJ, USA, 2007.
- 18. Fukui, K. The path of chemical reactions-the IRC approach. Accounts Chem. Res. 1981, 14, 363–368.
- 19. Laidler, K.J.; King, M.C. Development of transition-state theory. *J. Phys. Chem.* **1983**, 87, 2657–2664.
- 20. Truhlar, D.G.; Hase, W.L.; Hynes, J.T. Current status of transition-state theory. *J. Phys. Chem.* **1983**, *87*, 2664–2682.
- 21. Shaik, S.; Ioffe, A.; Reddy, A.C.; Pross, A. Is the avoided crossing state a good approximation for the transition state of a chemical reaction? An analysis of Menschutkin and ionic SN<sub>2</sub> reactions. *J. Am. Chem. Soc.* **1994**, *116*, 262–273.
- 22. Hammond, G.S. A correlation of reaction rates. J. Am. Chem. Soc. 1955, 77, 334–338.
- 23. Leffler, J.E. Parameters for the description of transition states. *Science* **1953**, *117*, 340–341.
- 24. Eyring, H. The Activated Complex in Chemical Reactions. J. Chem. Phys. 1935, 3, 107–114.
- 25. Wigner, E. The transition state method. Trans. Faraday Soc. 1938, 34, 29–41.
- 26. Zewail, A. Laser femtochemistry. Science 1988, 242, 1645–1653.
- 27. Zewail, A.H. Femtochemistry: Atomic-scale dynamics of the chemical bond. *J. Phys. Chem. A* **2000**, *104*, 5660–5694.
- 28. Bradforth, S.E.; Arnold, D.W.; Neumark, D.M.; Manolopoulos, D.E. Experimental and theoretical studies of the F + H<sup>2</sup> transition state region via photoelectron spectroscopy of FH<sup>-</sup><sub>2</sub>. *J. Chem. Phys.* **1993**, *99*, 6345–6359.
- 29. Shi, Z.; Boyd, R.J. Charge development at the transition state: a second-order Moeller-Plesset perturbation study of gas-phase SN<sub>2</sub> reactions. *J. Am. Chem. Soc.* **1991**, *113*, 1072–1076.
- 30. Bader, R.F.; MacDougall, P.J. Toward a theory of chemical reactivity based on the charge density. *J. Am. Chem. Soc.* **1985**, *107*, 6788–6795.
- 31. Balakrishnan, N.; Sathyamurthy, N. Maximization of entropy during a chemical reaction. *Chem. Phys. Lett.* **1989**, *164*, 267–269.
- 32. Knoerr, E.H.; Eberhart, M.E. Toward a density-based representation of reactivity: SN<sub>2</sub> reaction. J. Phys. Chem. A **2001**, 105, 880–884.
- 33. Shaik, S.S.; Schlegel, H.B.; Wolfe, S. *Theoretical Aspects of Physical Organic Chemistry: The SN2 Mechanism*; Wiley: New York, NY, USA, 1992.
- 34. Tachibana, A. Electronic energy density in chemical reaction systems. *J. Chem. Phys.* **2001**, *115*, 3497–3518.
- 35. Coulson, C.A. Valence, 2nd ed.; Oxford University Press: Oxford, UK, 1961.
- 36. Toro-Labbé, A.; *Gutiérrez-Ol*iva, S.; Murray, J.S.; Politzer, P. The reaction force and the transition region of a reaction. *J. Mol. Model.* **2009**, *15*, 707–710.

37. Toro-Labbé, A.; Gutiérrez-Oliva, S.; Murray, J.S.; Pol*itzer*, *P. A new perspective* on chemical and physical processes: The reaction force. *Mol. Phys.* **2007**, *105*, 2619–2625.

- 38. Murray, J.S.; Toro-Labbé, A.; Clark, T.; Politzer, P. Analysis of diatomic bond dissociation and formation in terms of the reaction force and the position-dependent reaction force constant. *J. Mol. Model.* **2009**, *15*, 701–706.
- 39. Jaque, P.; Toro-Labbé, A.; Geerlings, P.; Proft, F.D. Theoretical study of the regioselectivity of [2+2] photocycloaddition reactions of acrolein with olefins. *J. Phys. Chem. A* **2008**, *113*, 332–344.
- 40. Borgoo, A.; Jaque, P.; Toro-Labbé, A.; van Alsenoy, C.; Geerlings, P. Analyzing Kullback–Leibler information profiles: An indication of their chemical relevance. *Phys. Chem.* **2009**, *11*, 476–482.
- 41. Gadre, S.R. Information entropy and Thomas-Fermi theory. Phys. Rev. A 1984, 30, 620–621.
- 42. Gadre, S.R.; Bendale, R.D.; Gejji, S.P. Analysis of atomic electron momentum densities: Use of information entropies in coordinate and momentum space. *Chem. Phys. Lett.* **1985**, *117*, 138–142.
- 43. Gadre, S.R.; Bendale, R.D. Information entropies in quantum chemistry. *Curr. Sci.* **1985**, *54*, 970–977.
- 44. Gadre, S.R.; Sears, S.B.; Chakravorty, S.J.; Bendale, R.D. Some novel characteristics of atomic information entropies. *Phys. Rev. A* **1985**, *32*, 2602–2606.
- 45. Koga, T.; Morita, M. Maximum-entropy inference and momentum density approach@fa@f. *J. Chem. Phys.* **1983**, *79*, 1933–1938.
- 46. Ghosh, S.K.; Berkowitz, M.; Parr, R.G. Transcription of ground-state density-functional theory into a local thermodynamics. *Proc. Natl. Acad. Sci. USA* **1984**, *81*, 8028–8031.
- 47. Angulo, J.C.; Dehesa, J.S. Tight rigorous bounds to atomic information entropies. *J. Chem. Phys.* **1992**, *97*, 6485–6495.
- 48. Massen, S.E.; Panos, C.P. Universal property of the information entropy in atoms, nuclei and atomic clusters. *Phys. Lett. A* **1998**, *246*, 530–533.
- 49. Nalewajski, R.F.; Parr, R.G. Information theory thermodynamics of molecules and their Hirshfeld fragments. *J. Phys. Chem. A* **2001**, *105*, 7391–7400.
- 50. Nagy, A. Fisher information in density functional theory. J. Chem. Phys. 2003, 119, 9401–9405.
- 51. Romera, E.; Dehesa, J.S. The Fisher–Shannon information plane, an electron correlation tool. *J. Chem. Phys.* **2004**, *120*, 8906–8917.
- 52. Karafiloglou, P.; Panos, C. Order of Coulomb and Fermi pairs: Application in a  $\pi$ -system. *Chem. Phys. Lett.* **2004**, *389*, 400–404.
- 53. Sen, K.D. Characteristic features of Shannon information entropy of confined atoms. *J. Chem. Phys.* **2005**, *123*, 074110.
- 54. Parr, R.G.; Ayers, P.W.; Nalewajski, R.F. What is an atom in a molecule? *J. Phys. Chem. A* **2005**, *109*, 3957–3959.
- 55. González-Férez, R.; Dehesa, J.S. Characterization of atomic avoided crossings by means of Fisher's information. *Eur. Phys. J. D* **2005**, *32*, 39–43.
- 56. Guevara, N.L.; Sagar, R.P.; Esquivel, R.O. Local correlation measures in atomic systems. *J. Chem. Phys.* **2005**, *122*, 084101.
- 57. Shi, Q.; Kais, S. Discontinuity of Shannon information entropy for two-electron atoms. *Chem. Phys.* **2005**, *309*, 127–131.

58. Chatzisavvas, K.C.; Moustakidis, C.C.; Panos, C.P. Information entropy, information distances, and complexity in atoms. *J. Chem. Phys.* **2005**, *123*, 174111.

- 59. Sen, K.D.; Katriel, J. Information entropies for eigendensities of homogeneous potentials. *J. Chem. Phys.* **2006**, *125*, 074117.
- 60. Nagy, A. Fisher information in a two-electron entangled artificial atom. *Chem. Phys. Lett.* **2006**, 425, 154–156.
- 61. Ayers, P.W. Density bifunctional theory using the mass density and the charge density. *Theor. Chem. Acc.* **2006**, *115*, 253–256.
- 62. Martyushev, L.M.; Seleznev, V.D. Maximum entropy production principle in physics, chemistry and biology. *Phys. Rep.* **2006**, *426*, 1–45.
- 63. Liu, S. On the relationship between densities of Shannon entropy and Fisher information for atoms and molecules. *J. Chem. Phys.* **2007**, *126*, 191107.
- 64. Geerlings, P.; Borgoo, A. Information carriers and (reading them through) information theory in quantum chemistry. *Phys. Chem. Chem. Phys.* **2011**, *13*, 911–922.
- 65. Esquivel, R.O.; Molina-Espíritu, M.; Dehesa, J.S.; Angulo, J.C.; Antolín, J. Concurrent phenomena at the transition region of selected elementary chemical reactions: An information-theoretical complexity analysis. *Int. J. Quant. Chem.* **2012**, *112*, 3578–3586.
- 66. Esquivel, R.O.; Angulo, J.C.; Dehesa, J.S.; Antolín, J.; López-Rosa, S.; Flores-Gallegos, N.; Molina-Espíritu, M.; Iuga, C. Recent Advances Toward the Nascent Science of Quantum Information Chemistry. In *Information Theory: New Research*; Deloumeaux, P., Gorzalk, J.D., Eds.; Nova Science Publishers: New York, NY, USA, 2012; Chapter 8, pp. 297–334.
- 67. Feldman, D.P.; Crutchfield, J.P. Measures of statistical complexity: Why? *Phys. Lett. A* **1998**, 238, 244–252.
- 68. Shannon, C.E.; Weaver, W. *The Mathematical Theory of Communication*; University of Illinois Press: Urbana, IL, USA, 1949.
- 69. Lamberti, P.W.; Martin, M.T.; Plastino, A.; Rosso, O.A. Intensive entropic non-triviality measure. *Phys. A* **2004**, *334*, 119–131.
- 70. Anteneodo, C.; Plastino, A.R. Some features of the López-Ruiz-Mancini-Calbet (LMC) statistical measure of complexity. *Phys. Lett. A* **1996**, *223*, 348–354.
- 71. Catalán, R.G.; Garay, J.; López-Ruiz, R. Features of the extension of a statistical measure of complexity to continuous systems. *Phys. Rev. E* **2002**, *66*, 011102.
- 72. Martin, M.T.; Plastino, A.; Rosso, O.A. Statistical complexity and disequilibrium. *Phys. Lett. A* **2003**, *311*, 126–132.
- 73. Carbó, R.; Leyda, L.; Arnau, M. How similar is a molecule to another? An electron density measure of similarity between two molecular structures. *Int. J. Quant. Chem.* **1980**, *17*, 1185–1189.
- 74. Onicescu, O. Energie informationnelle. CR Acad. Sci. Paris A 1966, 263, 841–842.
- 75. Angulo, J.C.; Antolín, J.; Sen, K.D. Fisher–Shannon plane and statistical complexity of atoms. *Phys. Lett. A* **2008**, *372*, 670–674.
- 76. Sen, K.D.; Antolín, J.; Angulo, J.C. Fisher-Shannon analysis of ionization processes and isoelectronic series. *Phys. Rev. A* **2007**, *76*, 032502.
- 77. Rawlings, D.C.; Davidson, E.R. Molecular electron density distributions in position and momentum space. *J. Phys. Chem.* **1985**, *89*, 969–974.

78. Kaijser, P.; Smith, V.H., Jr. Evaluation of momentum distributions and compton Profiles for atomic and molecular systems. *Adv. Quantum Chem.* **1977**, *10*, 37–76.

- 79. Kohout, M. Program Dgrid, version 4.6; Springer: Berlin, Germany, 2013.
- 80. Solomonoff, R.J. *Algorithmic Probability: Theory and Applications, Information Theory and Statistical Learning*; Emmert-Streib, F., Dehmer, M., Eds.; Springer: New York, NY, USA, 2009.
- 81. Arora, S.; Boaz, B. *Computational Complexity: A Modern Approach*; Cambridge University Press: Cambridge, UK, 2009.
- 82. Angulo, J.C.; Antolin, J.; Esquivel, R.O. Atomic and Molecular Complexities: Their Physical and Chemical Interpretations. In *Monograph Statistical Complexity: Applications in Electronic Structure*; Sen, K.D., Ed.; Springer: Dordrecht, The Netherlands, 2010.
- 83. López-Rosa, S.; Angulo, J.C.; Antolín, J. Rigorous properties and uncertainty-like relationships on product-complexity measures: Application to atomic systems. *Phys. A* **2009**, *388*, 2081–2091.
- 84. Fisher, R.A. Theory of statistical estimation. *Math. Proc. Cambridge Philos. Soc.* **1925**, *22*, 700–725.
- 85. Frieden, B.R. *Science from Fisher Information: A Unification*; Cambridge University Press: Cambridge, UK, 2004.
- 86. Dembo, A.; Cover, T.M.; Thomas, J.A. Information theoretic inequalities. *IEEE Trans. Inf. Theory* **1991**, *37*, 1501–1518.
- 87. Politzer, P., Truhlar, D.G., Eds. Chemical Applications of Atomic and Molecular Electrostatic Potentials: Reactivity, Structure, Scattering, and Energetics of Organic, Inorganic, and Biological Systems; Springer: Berlin Germany, 1981.
- 88. Breneman, C.M.; Wiberg, K.B. Determining atom-centered monopoles from molecular electrostatic potentials. The need for high sampling density in formamide conformational analysis. *J. Comput. Chem.* **1990**, *11*, 361–373.
- 89. Frisch, M.J.; Trucks, G.W.; Schlegel, H.B.; Scuseria, G.E.; Robb, M.A.; Cheeseman, J.R.; Montgomery, J.A., Jr.; Vreven, T.; Kudin, K.N.; Burant, J.C.; *et al. Gaussian 03, Revision D.01*; Gaussian, Inc.: Wallingford, CT, USA, 2004.
- 90. Pérez-Jordá, J.; San-Fabián, E. A simple, efficient and more reliable scheme for automatic numerical integration. *Comput. Phys. Commun.* **1993**, 77, 46–56.
- 91. Pérez-Jordá, J.M.; Becke, A.D.; San-Fabián, E. Automatic numerical integration techniques for polyatomic molecules. *J. Chem. Phys.* **1994**, *100*, 6520–6534.
- © 2013 by the authors; licensee MDPI, Basel, Switzerland. This article is an open access article distributed under the terms and conditions of the Creative Commons Attribution license (http://creativecommons.org/licenses/by/3.0/).