

Article

Studies with β -Oxoalkanonitriles: Simple Novel Synthesis of 3-[2,6-Diaryl-4- pyridyl]-3-oxopropanenitriles

Sayed M. Riyadh ^{1,2}, Hamad M. Al-Matar ^{2,*} and Mohamed H. Elnagdi ²

- ¹ Department of Chemistry, Faculty of Science, Cairo University, Giza-12613- Egypt. E-mail: riyadh1993@hotmail.com (S-M. R.)
- ² Department of Chemistry, Faculty of Science, Kuwait University, Safat 13060 Kuwait, P.O. Box 5969. E-mail: shelmy1941@yahoo.com (M-H. E.)
- * Author to whom correspondence should be addressed; E-mail: almatarc60@hotmail.com.

Received: 5 September 2008; in revised form; 27 September 2008 / Accepted: 5 November 2008 / Published: 15 December 2008

Abstract: Heteroaromatization of ethyl 2-cyano-4-oxo-2-(2-oxo-2-arylethyl)-4-arylbutanoates **3a,b** with ammonium acetate gave ethyl 2,6-diarylisonicotinates **4a,b**. Treatment of the latter with acetonitrile afforded novel β -oxoalkanonitriles **6a,b**. Reactions of **6a,b** with phenyl hydrazine and hydroxylamine gave the corresponding pyridyl aminopyrazoles **8a,b** and pyridyl aminoisoxazoles **10a,b**, respectively.

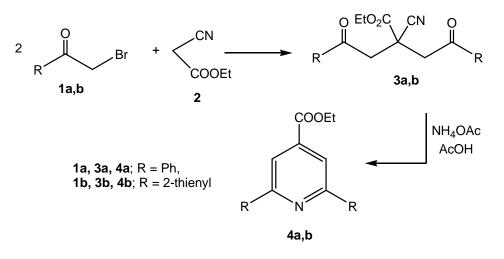
Keywords: β -Oxoalkanonitriles; 3-Pyrazolylamine; 3-Isoxazolylamine; Phenacyl bromide; Ethyl cyanoacetate.

Introduction

 β -Oxoalkanonitriles are versatile reagents and their chemistry has received in the past [1] and continues to receive considerable attention [2-9]. In conjunction with our interest in utilizing oxoalkanonitriles to prepare azolylazines [10-13] a route to 3-(4-pyridyl)-3-oxopropanenitrile was needed. 4-Pyridyl derivatives possess many pharmacological activities [14], and they can also be used as *N*-donor ligands in complexation with metal ions with superior cytotoxicity towards bacteria [15].

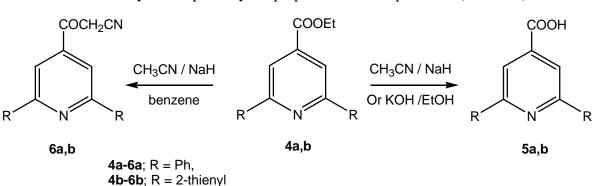
Results and Discussion

 β -Oxoalkanonitriles are generally prepared *via*: i) acylation of active nitriles in the presence of suitable basic catalysts [16-18]; ii) reacting α -haloketones with cyanide ion [19], and iii) hydrolysis of β -enaminonitriles [7]. We decided to develop our synthesis *via* reaction of acetonitrile with ethyl 2,6-diarylisonicotinate. Although the parent ethyl 2,6-diphenylisonicotinate (**3a**) is a known compound, [20] the 2,6-diarylsubsubstituted derivatives have not, to our knowledge, been previously reported. Consequently, a method for their synthesis was developed. Reaction of phenacyl bromide (**1a**) with ethyl cyanoacetate (**2**) afforded the dialkylated derivative **3a** [21]. Similarly, **3b** was obtained by reacting **1b** with ethyl cyanoacetate. Refluxing **3a,b** in acetic acid in the presence of ammonium acetate afforded the target pyridines **4a,b** (Scheme 1).



Scheme 1. Synthetic pathway for preparation of compounds 4a,b.

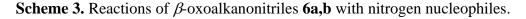
Attempts to condense acetonitrile in an aqueous protic solvent with pyridines **4a,b** under different conditions afforded only the carboxylic acid derivatives **5a,b** [22]. However, the target β -oxo-alkanonitriles **6a,b** were obtained by reacting **4a,b** with acetonitrile in dry benzene in the presence of sodium hydride (Scheme 2).

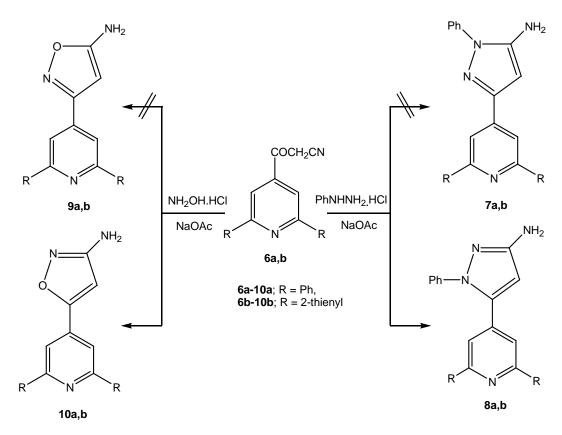


Scheme 2. Synthetic pathway for preparation of compounds 5a,b and 6a,b.

As would be expected, β -oxoalkanonitriles **6a,b** reacted with phenyl hydrazine hydrochloride to yield the corresponding 5-aminopyrazoles **7a,b** or 3-aminopyrazoles **8a,b**. Despite literature reports

[23,24], the δ value for the pyrazole ring H-4 for both isomers vary over the range between 5.3-6.1 ppm. To substantiate the regioselectivity of the reaction products, NOE difference experiments were performed, which showed that irradiation of the amino protons at $\delta 4.45$ ppm did not enhance the aryl protons at δ 7.5 ppm and vice versa, irradiation of the o-aryl protons at δ 7.5 ppm did not enhance the amino protons. These results allowed us to conclude that the amino and aryl protons are not proximal (Scheme 3); that is, the compounds have the structures **8a.b**. Moreover, the reaction of β -oxoalkanonitriles 6a,b with hydroxylamine hydrochloride in the presence of sodium acetate could yield 5aminoisoxazoles 9a,b or the isomeric 3-aminoisoxazole structures 10a,b. ¹H-NMR revealed a singlet signal at $\delta = 7.00$ ppm correlated to the isoxazole ring H-4. It was reported that the H-4 of 3-aminoisoxazole appears at lower field ($\delta \sim 6.1$ ppm) than that of 5-aminoisoxazole ($\delta \sim 5.5$ ppm) [25, 26]. Moreover, ¹⁵N, 1H-heteronuclear multiple bond correlation (HMBC) of the product indicated that amino proton at δ 5.85 ppm has a cross peak at δ 350 ppm (³J coupling). These results indicated that structures 10a,b are the most probable for the reaction products (cf. Scheme 3). The reaction of 2substituted-3-oxoalkanonitriles with hydroxylamine hydrochloride in presence of sodium acetate has been reported by Elnagdi et al. [27] to yield amidoximes that cyclised into 3-aminoisoxazoles. On the other hand formation of 5-aminoisoxazoles from the reaction of isonicotinylacetonitriles with hydroxylamine hydrochloride was reported in the patent literature [28, 29], although there is no mention of added base in those cases.





Conclusions

A novel route for the synthesis of β -oxoalkanonitriles has been developed. The products from this synthesis were further reacted with nitrogen nucleophiles to give azoles. The features of the present method include the ready availability of the starting materials, mild reaction conditions, and the simplicity of the workup.

Experimental

General

Melting points were recorded on a Gallenkamp apparatus and are uncorrected. Infrared spectra (KBr) were determined on a Perkin-Elmer 2000 FT-IR system. ¹H-NMR spectra were recorded on a Bruker DPX 600 MHz superconducting spectrometer using DMSO-d₆ as solvent and TMS as internal standard. Mass spectra were measured on MS 30 and MS 9 (AEI) spectrometers, operating at EI 70 ev. Elemental analyses were measured by means of LECO CHNS-932 Elemental Analyzer.

Synthesis of ethyl 2-cyano-4-oxo-2-(2-oxo-2-arylethyl)-4-arylbutanoates 3a,b

To a stirred solution of α -haloketone (20 mmol) in ethanol (50 mL) containing ethyl cyanoacetate (10 mmol) was added potassium hydroxide solution (10 mmol, 0.56 g, dissolved in 20 mL H₂O). The mixture was stirred for 30 minutes and acidified. The solid precipitate was collected by filtration and recrystallized from hexane/EtOAc (3:1).

Ethyl 2-cyano-4-oxo-2-(2-oxo-2-phenylethyl)-4-phenylbutanoate (**3a**): Yield: 2.79 g (80%); mp 140 °C (lit. [21] mp 141 °C); IR υ = 2250, (CN), 1722 (CO, ester), 1689 (CO, benzoyl) cm⁻¹; ¹H-NMR δ = 1.22 (t, 3H, CH₃), 3.95 (d, 2H, CH₂), 4.03 (d, 2H, CH₂), 4.19 (q, 2H, CH₂), 7.56-8.01 (m, 10H, Ar-H) ppm; MS, *m/z* (%) 349 (M⁺, 20), 276 (30), 244 (50), 105 (100), 77 (80); Anal. Calcd. for C₂₁H₁₉NO₄: C, 72.19; H, 5.48; N, 4.01. Found: C, 72.44; H, 5.24; N, 4.05.

Ethyl 2-cyano-4-oxo-2-[(2-oxo-2-(2-thienyl)ethyl]-4-(2-thienyl)butanoate (**3b**): Yield: 2.7 g (75%); mp 102 °C; IR υ = 2251, (CN), 1730 (CO, ester), 1668 (CO, thienoyl) cm⁻¹; ¹H-NMR δ = 1.21 (t, 3H, CH₃), 3.84 (d, 2H, CH₂), 3.96 (d, 2H, CH₂), 4.17 (q, 2H, CH₂), 7.28-8.10 (m, 6H, Ar-H) ppm; MS, *m/z* (%) 361 (M⁺, 55), 288 (70), 250 (60), 126 (80), 111 (100), 83 (30); Anal. Calcd. for C₁₇H₁₅NO₄S₂: C, 56.49; H, 4.18; N, 3.88; S, 17.74. Found: C, 56.40; H, 4.11; N, 3.95; S, 18.01.

Synthesis of ethyl 2,6-diarylisonicotinates 4a,b

A mixture of ethyl 2-cyano-4-oxo-2-(2-oxo-2-arylethyl)-4-arylbutanoate (10 mmol) and ammonium acetate (15 mmol) in glacial acetic acid (20 mL) was refluxed for 8 hours and poured into water. The solid precipitate was collected by filtration and purified by long column chromatography [eluent: hexane/EtOAc (3:1)].

514

Ethyl 2,6-diphenylisonicotinate (**4a**): Yield: 1.82 g (60%); mp 98 °C (lit. [20] mp 99 °C); IR $\upsilon = 1716$ (CO, ester), 1561 (C=N), 1250 (C-O) cm⁻¹; ¹H-NMR $\delta = 1.39$ (t, 3H, CH₃), 4.44 (q, 2H, CH₂), 7.52-8.27 (m, 12H, Ar-H) ppm; MS, *m/z* (%) 303 (M⁺, 90), 231 (100), 127 (50), 77 (20); Anal. Calcd. for C₂₀H₁₇NO₂: C, 79.19; H, 5.65; N, 4.62. Found: C, 78.96; H, 5.90; N, 4.66.

Ethyl 2,6-di(2-thienyl)isonicotinate (**4b**): Yield: 1.89 g (60%); mp 113 °C; IR $\upsilon = 1714$ (CO, ester), 1565 (C=N), 1250 (C-O) cm⁻¹; ¹H-NMR $\delta = 1.39$ (t, 3H, CH₃), 4.42 (q, 2H, CH₂), 7.20-8.10 (m, 8H, Ar-H) ppm; MS, *m/z* (%) 315 (M⁺, 100), 243 (20), 133 (25), 89 (15); Anal. Calcd. for C₁₆H₁₃NO₂S₂: C, 60.93; H, 4.15; N, 4.44; S, 20.33. Found: C, 60.63; H, 4.45; N, 4.74; S, 20.58.

Synthesis of 2,6-diarylisonicotinic acids 5a,b

A solution of ethyl 2,6-diarylisonicotinate (10 mmol) in ethanol (20 mL) was treated with potassium hydroxide solution (15 mmol in 10 mL water) and refluxed for 4 hours. The reaction mixture was poured into ice/HCl. The solid precipitate was collected by filtration and recrystallized from ethanol.

2,6-Diphenylisonicotinic acid (**5a**): Yield: 1.92 g (70%); mp 265 °C (lit. [22] mp 263 °C); IR υ = 3500-2600 (br, OH acid), 1698 (CO, acid), 1555 (C=N), 1279 (C-O) cm⁻¹; ¹H-NMR δ = 7.49-8.26 (m, 12H, Ar-H), 13.98 (COOH) ppm; MS, *m/z* (%) 275 (M⁺, 100), 231 (40), 127 (10), 77 (10); Anal. Calcd. for C₁₈H₁₃NO₂: C, 78.53; H, 4.76; N, 5.09. Found: C, 78.38; H, 4.68; N, 5.01.

2,6-Di(2-thienyl)isonicotinic acid (**5b**): Yield: 1.72 g (60%); mp 251 °C; IR υ = 3500-2500 (br, OH acid), 1700 (CO, acid), 1561 (C=N), 1271 (C-O) cm⁻¹; ¹H-NMR δ = 7.31-8.21 (m, 8H, Ar-H), 13.86 (COOH) ppm; MS, *m/z* (%) 287 (M⁺, 100), 242 (40), 83 (10); Anal. Calcd. for C₁₄H₉NO₂S₂: C, 58.52; H, 3.16; N, 4.87; S, 22.32. Found: C, 58.33; H, 3.11; N, 4.64; S, 22.51.

Synthesis of β -oxoalkanonitriles **6a,b**

A mixture of ethyl 2,6-diarylisonicotinate (1 mmol), dry acetonitrile (2 mmol), and sodium hydride (20 mmol) in dry benzene (20 mL) was refluxed for 4 hours and poured into water, extracted by ethyl acetate. The solvent was evaporated under vacuum and the residue was purified by long column chromatography [eluent: hexane/EtOAc (3:1)].

3-(2,6-Diphenyl-4-pyridyl)-3-oxopropanenitrile (**6a**): Yield: 0.149 g (50%); mp 180 °C; IR $\upsilon = 2217$ (CN), 1710 (CO), 1594 (C=N) cm⁻¹; ¹H-NMR $\delta = 4.98$ (s, 2H, CH₂), 7.36-8.30 (m, 12H, Ar-H) ppm; MS, *m/z* (%) 298 (M⁺, 100), 270 (15), 127 (65), 77 (70); Anal. Calcd. for C₂₀H₁₄N₂O: C, 80.52; H, 4.73; N, 9.39. Found: C, 80.38; H, 4.61; N, 9.08.

3-[2,6-Di(2-thienyl)-4-pyridyl]-3-oxopropanenitrile (**6b**): This compound was obtained in 0.155 g (50%), mp 192 °C; IR (KBr) $\upsilon = 2214$ (CN), 1703 (CO), 1592 (C=N) cm⁻¹; ¹H NMR (DMSO-d₆) $\delta = 4.41$ (s, 2H, CH₂), 7.02-8.10 (m, 8H, Ar-H) ppm; MS, *m/z* (%) 310 (M⁺, 100), 282 (35), 139 (20), 83

(15). *Anal.* Calcd. for C₁₆H₁₀N₂OS₂: C, 61.91; H, 3.25; N, 9.03; S, 20.66. Found: C, 61.86; H, 3.14; N, 9.11; S, 20.51.

Reactions of β -oxoalkanonitriles with nitrogen nucleophiles

A mixture of β -oxoalkanonitriles (1 mmol) in dioxane (20 mL) in presence of anhydrous sodium acetate (2 mmol) and hydroxylamine hydrochloride or phenylhydrazine hydrochloride (1 mmol) was refluxed for 4 hours. After pouring into water, the solid precipitate was collected by filtration and recrystallized from hexane/ethyl acetate mixture (3:1).

5-(2,6-Diphenyl-4-pyridyl)-1-phenyl-1H-3-pyrazolylamine (**8a**): Yield: 0.194 g (50%); mp 210 °C; IR $\upsilon = 3424$, 3280 (NH₂), 1602 (C=N) cm⁻¹; ¹H-NMR $\delta = 4.45$ (s, 2H, NH₂), 6.93 (s, 1H, pyrazole-H), 7.34-8.30 (m, 17H, Ar-H) ppm; ¹³C-NMR $\delta = 97.3$, 117.8, 118.1, 126.3, 127.1, 127.9, 128.3, 129.1, 130.2, 138.6, 139.3, 144.3, 153.7, 161.5 (Ar-Cs); MS, *m/z* (%) 388 (M⁺, 100), 284 (5), 230 (10), 77 (15); Anal. Calcd. for C₂₆H₂₀N₄: C, 80.39; H, 5.19; N, 14.42. Found: C, 80.17; H, 5.49; N, 14.51.

5-[2,6-Di(2-thienyl)-4-pyridyl)-1-phenyl-1H-3-pyrazolylamine (**8b**): Yield: 0.20 g (50%); mp 235 °C; IR υ = 3410, 3271 (NH₂), 1601 (C=N) cm⁻¹; ¹H-NMR δ = 4.43 (s, 2H, NH₂), 6.93 (s, 1H, pyrazole-H), 7.20-8.30 (m, 13H, Ar-H) ppm; ¹³C-NMR δ = 96.8, 117.1, 118.4, 125.7, 126.3, 126.9, 127.1, 128.3, 129.4, 130.2, 134.1, 144.5, 152.7, 161.1 (Ar-Cs); MS, *m/z* (%) 400 (M⁺, 40), 296 (100), 241 (40), 77 (15); Anal. Calcd. for C₂₂H₁₆N₄S₂: C, 65.97; H, 4.03; N, 13.99; S, 16.01. Found: C, 66.13; H, 4.15; N, 13.81; S, 15.91.

5-(2,6-Diphenyl-4-pyridyl)-3-isoxazolylamine (**10a**): Yield: 0.188 g (60%); mp 179 °C; IR υ = 3349, 3297 (NH₂), 1640 (C=N) cm⁻¹; ¹H-NMR δ = 5.85 (s, 2H, NH₂), 7.00 (s, 1H, isoxazole-H), 7.48-8.29 (m, 12H, Ar-H) ppm; ¹³C-NMR δ = 98.3, 124.2, 126.1, 127.3, 128.4, 136.5, 142.6, 148.3, 162.8, 167.2 (Ar-Cs); MS, *m*/*z* (%) 314 (M⁺+1, 35), 313 (M⁺, 30), 275 (100), 127 (25), 77 (15); Anal. Calcd. for C₂₀H₁₅N₃O: C, 76.66; H, 4.82; N, 13.41. Found: C, 76.82; H, 5.05; N, 13.68.

5-[2,6-Di(2-thienyl)-4-pyridyl]-3-isoxazolylamine (**10b**): Yield: 0.195 g (60%); mp 192 °C; IR υ = 3342, 3291 (NH₂), 1645 (C=N) cm⁻¹; ¹H-NMR δ = 5.85 (s, 2H, NH₂), 7.21 (s, 1H, isoxazole-H), 7.22-8.10 (m, 8H, Ar-H) ppm; ¹³C-NMR δ = 98.8, 125.4, 126.8, 127.5, 128.4, 138.5, 142.2, 149.1, 163.8, 168.1 (Ar-Cs); MS, *m*/*z* (%) 325 (M⁺, 100), 287 (35), 133 (25), 83 (15); Anal. Calcd. for C₁₆H₁₁N₃OS₂: C, 59.06; H, 3.41; N, 12.91; S, 19.71. Found: C, 59.13; H, 3.34; N, 12.81; S, 19.51.

Acknowledgements

Support for this work was received from the University of Kuwait through Research Grant SC04/06 and the use of the facilities of Analab/SAF through research grants GC01/01 and GS03/01 is gratefully acknowledged. The authors also express their gratitude and appreciation to the referees of this manuscript for their guidance and advice.

References and Notes

- 1. Elnagdi, M. H.; Elmoghayar, M. R. H.; Elgemeie, G. E. H. The Chemistry of 3-oxoalkanenitriles. *Synthesis* **1984**, 1-26.
- 2. Abdel-Khalik, M. M.; Agamya, S. M.; Elnagdi, M. H. Studies with 2-arylhydrazono-3oxopropanals: A novel route to 4-aroyl-2-aryl-1,2,3-triazoles, 3-substituted 4-arylazopyrazoles, 2substituted glyoxalonitrile and 3-oxoalkanonitriles. *Z. Naturforsch.* **2000**, *55B*, 1211-1215.
- 3. Al-Saleh, B.; El-Apasery, M. A.; Elnagdi, M. H. Studies with 3-substituted 2-arylhydrazono-3oxoaldehydes: new routes for synthesis of 2-arylhydrazono-3-oxonitriles, 4-unsubstituted 3,5diacylpyrazoles and 4-arylazophenols. *J. Chem. Res.* **2004**, 578-580.
- El-Dusouqui, O. M. E.; Abdelkhalik, M. M.; Al-Awadi, N. A.; Dib, H. H.; George, B. J.; Elnagdi, M. H. Chemistry of 2-arylhydrazonals: utility of substituted 2-arylhydrazono-3-oxoalkanals as precursors for 3-oxoalkanonitriles, 3-aminoisoxazole and 1,2,3- and 1,2,4-triazoles. *J. Chem. Res.* 2006, 295-302.
- 5. Hammond, R. J.; Poston, B. W.; Ghiviriga, I.; Feske, B. D. Biocatalytic synthesis towards both antipodes of 3-hydroxy-3-phenylpropanitrile a precursor to fluoxetine, atomoxetine and nisoxetine. *Tetrahedron Lett.* **2007**, *48*, 1217-1219.
- 6. Aurelio, L.; Figler, H.; Flynn, B. L.; Linden, J.; Scammells, P. J. 5-Substituted 2-aminothiophenes as A₁ adenosine receptor allosteric enhancers. *Bioorg. Med. Chem.* **2008**, *16*, 1319-1327.
- Al-Awadi, N. A.; Abdelkhalik, M. M.; Abdelhamid, I. A.; Elnagdi, M. H. Pyrolytic methods in organic synthesis: Novel routes for the synthesis of 3-oxoalkanenitriles, 2-acyl anilines, and 2aroyl anilines. *Synlett.* 2007, 2979-2982.
- 8. Fleming, F. F.; Zhang, Z. Cyclic nitriles: tactical advantages in synthesis. *Tetrahedron* **2005**, *61*, 747-789.
- Burgaz, E. V.; Yilmaz, M.; Pekel, A. T.; Oktemer, A. Oxidative cyclization of 3oxopropanenitriles with α,β-unsaturated amides by manganese(III) acetate. Regio- and stereoselective synthesis of 4-cyano-2,3-dihydrofuran-3-carboxamides. *Tetrahedron* 2007, 63, 7229-7239.
- Al-Mousawi, S. M.; Moustafa, M. Sh. 2-Arylhydrazononitriles as building blocks in heterocyclic synthesis: A novel route to 2-substituted-1,2,3-triazoles and 1,2,3-triazolo[4,5-b]pyridines. *Beilstein J. Org. Chem.* 2007, *3*, No pp. given.
- Aziz, S. I.; Anwar, H. F.; Fleita, D. H.; Elnagdi, M. H. Studies with 2-arylhydrazononitriles: A novel simple, efficient route to 5-acyl-2-substituted-1,2,3-triazol-4-amine. *J. Heterocycl. Chem.* 2007, 44, 725-729.
- 12. Anwar, H. F.; Fleita, D. H.; Kolshorn, H.; Meier, H.; Elnagdi, M. H. 2*H*-Pyrazol-3-ylamines as precursors for the synthesis of polyfunctionally substituted pyrazolo[1,5-*a*]pyrimidines. *ARKIVOC* **2006**, (*xv*), 133-141.
- 13. Kolosov, M. A.; Orlov, V. D.; Kolos, N. N.; Shishkin, O. V.; Zubatyuk, R. I. Reactions of cyanochalcones with phenylhydrazine. *ARKIVOC* **2007**, (*xvi*), 187-194.
- Whitlock, G. A.; Fish, P. V.; Fray, M. J.; Stobie, A.; Wakenhut, F. Pyridyl-phenyl ether monoamine reuptake inhibitors: Impact of lipophilicity on dual SNRI pharmacology and offtarget promiscuity. *Bioorg. Med. Chem. Lett.* 2008, 18, 2896-2899.

- 15. Bakalova, A.; Varbanov, H.; Buyukliev, R.; Momekov, G.; Ferdinandov, D.; Konstantinov, S.; IvanovKuthan, D. Synthesis, characterization and biological activity of Pt(II) and Pt(IV) complexes with 5-methyl-5(4-pyridyl)-2,4-imidazolidenedione. *Eur. J. Med. Chem.* **2008**, *43*, 958-965.
- 16. Palecek, J.; Valihrach, J. 1,4-Dihydropyridine derivatives. *Collect. Czech. Chem. Commun.* **1981**, 46, 748-58.
- Gao, Y.; Wang, H.; Xu, M.; Lian, H.; Pan, Y.; Shi, Y. Addition of acetonitrile anions to unsaturated systems under Ultrasonically dispersed potassium system. *Org. Prep. Proceed. Int.* 2001, 33, 351-356.
- 18. Ji, Y.; Trenkle, W. C.; Vowles, J. V. A High-yielding preparation of β -ketonitriles. *Org. Lett.* **2006**, *8*, 1161-1163.
- Herschhorn, A.; Lerman, L.; Weitman, M.; Gleenberg, I. O.; Nudelman, A.; Hizi, A. *De Novo* Parallel design, synthesis and evaluation of inhibitors against the reverse Transcriptase of Human Immunodeficiency Virus Type-1 and drug-resistant variants. *J. Med. Chem.* 2007, *50*, 2370-2384.
- Padmavathi, V.; Balaiah, A.; Reddy, B. J. M.; Padmaja, A. 1,5-Diaryl-3,3-disubstituted-1,5pentanedione - a synthon for 2,4,6-trisubstituted heterocycles. *Heterocycl. Commun.* 2003, *9*, 599-604.
- 21. Padmavathi, V.; Balaiah, A.; Reddy, D. B. 2,6-Diaryl-4,4-disubstituted-4H-thiopyran: Source for spiro heterocycles. *J. Heterocycl. Chem.* **2002**, *39*, 649-653.
- 22. Bonadies, F.; Savagnone, F.; Scarpati, M. L. Synthesis of 2,6-disubstituted isonicotinic acids. *Gazz. Chim. Ital.* **1978**, *108*, 87-89.
- 23. Peruncheralathan, S; Yadav, A. K.; Ila, H.; Junjappa, H. Highly regioselective synthesis of 1-aryl-3 (or 5)-alkyl/aryl-5 (or 3)-(N-cycloamino)pyrazoles. *J. Org. Chem.* **2005**, *70*, 9644-9647.
- 24. Bagley, M. C.; Davis, T.; Dix, M. C.; Widdowson C. S.; Kipling, D. Microwave-assisted synthesis of *N*-pyrazole ureas and the p38α inhibitor BIRB 796 for study into accelerated cell ageing. *Org. Biomol. Chem.* **2006**, *4*, 4158-4164.
- 25. Nenajdenko, V. G.; Golubinskii, I. V.; Lenkova, O. N.; Shastin, A. V.; Balenkova, E. S. The study of reactions of α -chlorocinnamonitriles with hydroxylamine. *Russ. Chem. Bull.* **2005**, *54*, 1728-1732.
- Bourbeau, M. P.; Rider, J. T. A convenient synthesis of 4-alkyl-5-aminoisoxazoles. Org. Lett. 2006, 8, 3679-3680.
- Elnagdi, M. H.; Elmoghayar, M. R. H.; Hafez, E. A.; Alnima, H. H. Reaction of 2-arylhydrazono-3-oxonitriles with hydroxylamine. Synthesis of 3-amino-4-arylazoisoxazoles. *J. Org. Chem.* 1975, 40, 2604.
- 28. Ciba Ltd. 5-Acetamido-3-(4-pyridyl)isoxazole. Fr. Pat. Appl. 4,041, **1966**; [Chem. Abstr. **1968**, 69, 59223c].
- 29. Shmidt, P.; Eichenberger, K.; Wilhelm, M. 3-(Pyridyl)-5-acylaminoisoxazoles. U.S. Pat. 3,277,105; [Chem. Abstr. 1968, 69, 59224d].

Sample Availability: Not available.

© 2008 by the authors; licensee Molecular Diversity Preservation International, Basel, Switzerland. This article is an open-access article distributed under the terms and conditions of the Creative Commons Attribution license (http://creativecommons.org/licenses/by/3.0/).