

ISSN 1420-3049 www.mdpi.com/journal/molecules

Article

Synthesis of New Azo Compounds Based on *N*-(4-Hydroxypheneyl)maleimide and *N*-(4-Methylpheneyl)maleimide

Issam Ahmed Mohammed * and Asniza Mustapha

School of Industrial Technology, Universiti Sains Malaysia, 11800 Penang, Malaysia

* Author to whom correspondence should be addressed; E-Mail: issam@usm.my; Tel.: +604-6533888; Fax: +604-6573678.

Received: 1 October 2010; in revised form: 14 October 2010 / Accepted: 18 October 2010 / Published: 25 October 2010

Abstract: Maleic anhydride was reacted with *p*-aminophenol and *p*-toluidine in the presence of di-phosphorus pentoxide (P_2O_5) as a catalyst to produce two compounds: *N*-(4-hydroxy-phenyl)maleimide (**I**) and *N*-(4-methylphenyl)maleimide (**II**). The new azo compounds **I**(**a**-**c**) and **II**(**a**-**c**) were prepared by the reaction of **I** and **II** with three different aromatic amines, namely aniline, *p*-aminophenol and *p*-toluidine. The structures of these compounds were confirmed by CHN, FT-IR, ¹H-NMR, ¹³C-NMR, mass spectrum and UV/Vis spectroscopy.

Keywords: synthesis; azo compounds; aromatic amines; N-(4-hydroxylpheneyl)maleimide

1. Introduction

Small molecules and macromolecules containing imide groups exhibit great electrical properties, good solubility in polar media, resistance to hydrolysis and high thermal stability [1-8]. Due to their excellent properties many efforts have been made to produce different compounds containing imide groups consisting of two carbonyl groups bound to nitrogen. The most common unsubstituted cyclic imides were prepared by heating dicarboxylic acids or their anhydrides with reactants including ammonia, urea, formamide lithium nitride or primary amines [9-12], but the reaction needs to be carried out at high temperatures for efficient ring closure. Recently, attempts at preparing imide compounds either by the

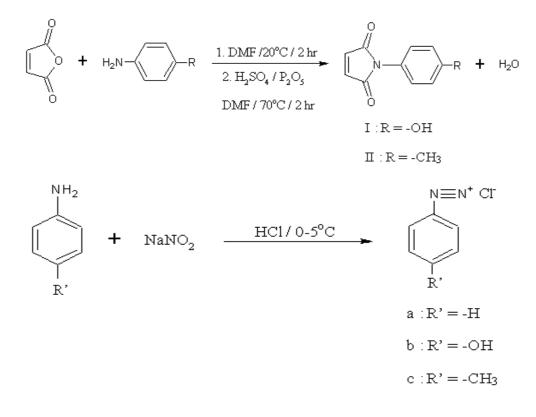
conventional technique or via the microwave irradiation using various catalysts such as Lewis acids, hexamethyldisilazane, carbonyldiimidazole, 4-*N*,*N*-dimethylaminopyridine, ammonium chloride, hydroxylamine hydrochloride and sodium acetate to minimize the temperature and time of the reaction have been published [13-18]. In this study, the conventional technique was used to synthesize two imides by the reaction of maleic anhydride with *p*-aminophenol and *p*-toluidine, respectively, in the presence of diphosphorus pentoxide (P₂O₅) as a catalyst, which decreased the temperature needed for ring closure from 150–300 °C to 20–70 °C.

2. Results and Discussion

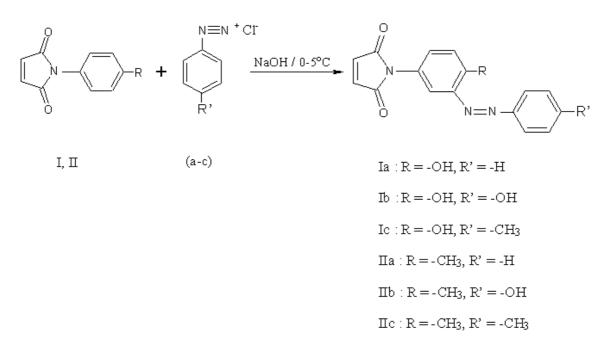
2.1. Synthesis and characterization

The preparation of compounds **I**, **II**, **I**(**a**-**c**) and **II**(**a**-**c**) is shown in Scheme 1. The structure of these compounds was confirmed by elemental analysis (CHN), FT-IR, ¹H-NMR, ¹³C-NMR, mass spectrum and UV/Vis spectroscopy.

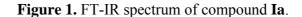
Scheme 1. Synthesis of N-(4-hydroxypheneyl)maleimide (I), N-(4-methylpheneyl)maleimide (II), I(a-c) and II(a-c).

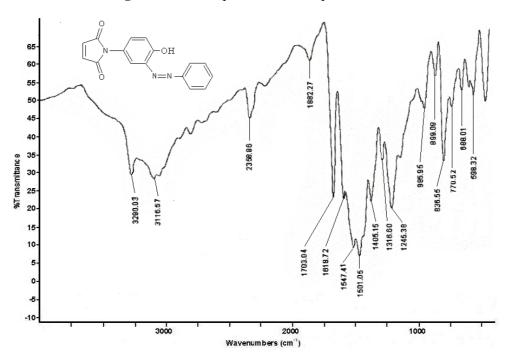


Scheme 1. Cont.



The FT-IR spectra of compounds **I** and **II** showed the presence of C=O absorbances at 1,702 cm⁻¹, alkene group (HC=CH) ones at 3,119 cm⁻¹ and the presence of aromatic rings indicated by bands at 1,589, 1,600 and 1,512 cm⁻¹. In addition a hydroxyl group at 3,481 cm⁻¹ and a methyl group at 1,316 cm⁻¹ were seen for compounds **I** and **II**, respectively.



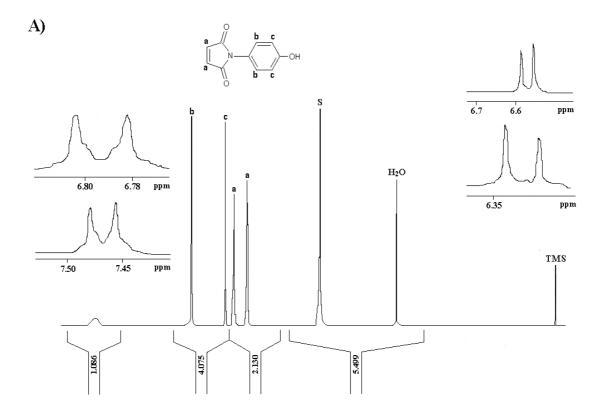


All these peaks clearly proved that compounds **I** and **II** were produced. The FT-IR data for compounds **I**(**a-c**) and **II**(**a-c**) showed the same characteristic bands of the coupling agents **I** and **II**, namely imide, methyl, hydroxyl group, alkene, and *p*-substituted band while the presence of the azo (N=N) group band in 1,630–1,575 cm⁻¹ range confirmed the success of the synthesis. Besides, the *o*-substituted benzene ring absorbtion at 750–775 cm⁻¹ proved that the azo group was attached to the *ortho* position of the benzene rings. The FT-IR spectrum of compound **Ia** as a typical example is shown in Figure **1**.

The ¹H-NMR and ¹³C-NMR for azo compounds **I** and **Ia** have been chosen as typical examples and the corresponding spectra are shown in Figures **2** and **3**, respectively. In the ¹H-NMR spectrum, the protons of the alkene group (HC=CH) and the protons of aromatic ring appeared at 6.62–6.52 ppm and 6.75–7.39 ppm, respectively. The new peak appeared at 6.93 ppm was assigned to the *ortho* position and that proved the reaction between compound **I** and aniline has occurred. The broad peak at 9.45–9.75 ppm was assigned to the free O-H proton.

In the ¹³C-NMR spectrum, the following signals are the characteristic of the structure; 167.43 ppm (C=O), 155.44 ppm (C-O, aromatic), 134.87 ppm (HC=CH, alkene) and 122.56, 115.42 ppm (C=C, aromatic).

Figure 2. ¹H-NMR spectra of (A) compound I and (B) compound Ia in CD₃OD.



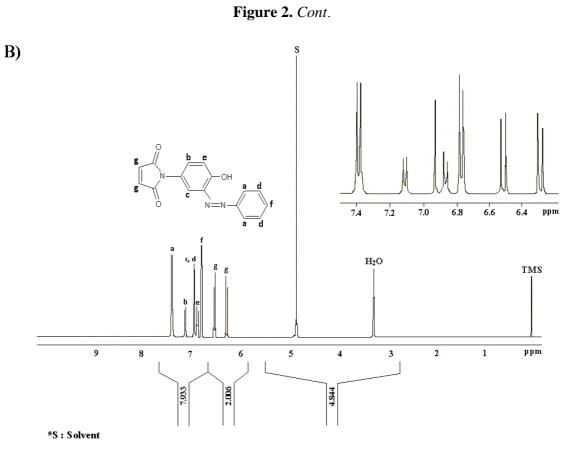
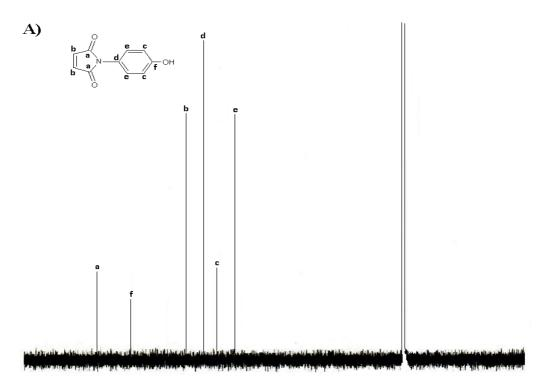
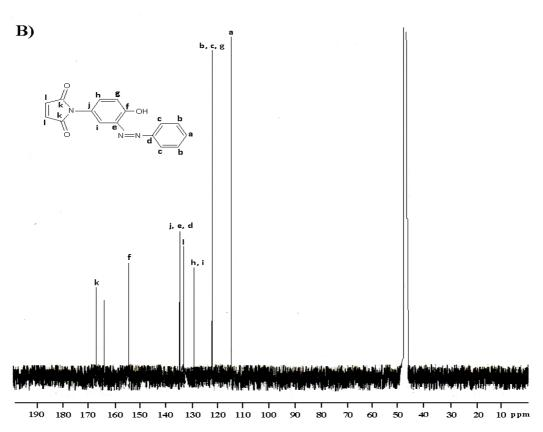
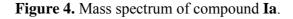


Figure 3. ¹³C-NMR spectra of (A) compound I and (B) compound Ia in CD₃OD.





The addition of other aromatic carbons proved that the pure azo compound Ia has been successfully prepared. The mass spectrum (70 eV) of Ia (Figure 4) shows the presence of molecular ion peak as the base peak at m/z 279 (100). The major fragmentation of molecular ion occurs through the loss of phenyldiazonium at m/z 189 (58.0). On further fragmentation it gives peaks at m/z 172 (42.56), 161 (32.5), 133 (12.05), 132 (12.0), 116 (27.0), 107 (11.05), 105 (8.7), 94 (10.59), 93 (17.82), 90 (18.0), 77 (31.04).



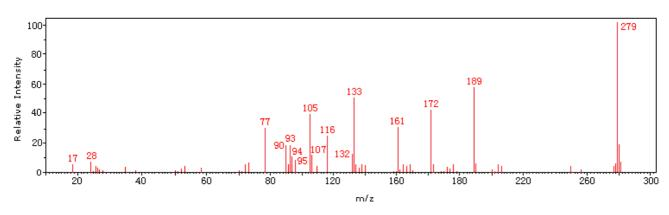


Figure 3. Cont.

In the UV/Visible spectra, the azo group (N=N) usually gives an absorption in the 350–370 nm range [19]. We expected compounds I(a-c) would exhibited higher λ_{max} than compounds II(a-c) due to the presence of an auxochrome group such as hydroxyl group in the compounds [20]. However, the results showed the opposite, whereby they gave a lower absorption wavelength, which is in the range of 320–330 nm. This might be attributed to the tautomerism due to the polar or proton donor solvents, which can stabilize the carbonyl group by dipolar association or hydrogen bonding and thus decrease the magnitude of the enolization. As the result, the keto group will give a shorter wavelength [21]. The appearance of a new peak at 164 cm⁻¹ in the ¹³C-NMR spectrum (Figure 3) suggests that this phenomenon could have indeed occurred. The UV/Vis data for the azo compounds I(a-c) and II(a-c) are given in the Experimental section.

3. Experimental

3.1. Materials

Maleic anhydride (R&M Chemicals, UK), *p*-aminophenol (Sigma-Aldrich, UK), aniline (Fisher Chemicals, UK), *p*-toluidine (Fluka, Germany), sulfuric acid 98% (Mallinckrodt, Mexico), hydrochloric acid 37% (Fisher Chemicals, UK), sodium hydroxide (R&M Chemicals, UK), *N*,*N*-dimethylformamide (Systerm®, Malaysia), diphosphorus pentoxide (Scharlau Chemie, Spain), sodium nitrite (Ajax Chemicals, Australia), 2-propanol (R&M Chemicals, UK) and glacial acetic acid (Fisher Chemicals, UK). All the chemicals were used as received without further purification except for aniline, was distilled before use.

3.2. Instrumentation

FT-IR spectra were measured at room temperature using a Perkin-Elmer 2000 FT-IR equipped with a high-purity dried potassium bromide (KBr) beam splitter. The ¹H-NMR and ¹³C-NMR spectra were obtained using a Bruker 400 MHz NMR spectrophotometer with tetramethylsilane (TMS) as the internal reference. CHN microanalyses were performed using Perkin Elmer 2400 Series II Combustion Analyzer. The MS were recorded on a Perkin Elmer Clarus 500 Gas Chromatography-Mass Spectrometry system (GC-MS). UV/Vis Spectroscopy were determined using a Shimadzu UV-1601 PC instrument. The entire sample was weighed and dissolved in methanol.

3.3. Synthesis of N-(4-hydroxyphenyl)maleimide (I)

P-aminophenol (16.37 g, 0.15 mol) and maleic anhydride (14.71 g, 0.15 mol) were dissolved separately in DMF (50 mL) to yield solutions A and B, respectively. Solution B was added dropwise into solution A to give solution C. Solution C was stirred for 2 hours at 20 °C in a water bath. P_2O_5 (12 g) was dissolved in H_2SO_4 (10 mL) and DMF (70 mL). This mixture was added dropwise into solution C and was stirred for 2 hours at 70 °C. The mixture was kept chilled in the ice bath and poured into cold water. A precipitate formed that was filtered, washed with distilled water and finally recrystallized from 2-propanol and dried

7505

in a vacuum oven at 65 °C for 24 hours. Yield was 84%; m.p. 182–184 °C; color: yellow; FT-IR (KBr disc): 3,481 cm⁻¹ (O-H), 3,108 cm⁻¹ (HC=HC), 1,705 cm⁻¹ (C=O), 1,601 cm⁻¹ (aromatic ring) and 828 cm⁻¹ (HC=CH of maleimide); ¹H-NMR (CD₃OD): 6.78–7.48 (aromatic), 6.90–7.15 (<u>HC=CH</u> of maleimide), 6.31–6.58 (<u>HC=CH</u>) ppm; ¹³C-NMR (CD₃OD): 170.79 (<u>C</u>=O), 157.44, 134.37 (H<u>C=CH</u> of maleimide), 128.23, 112.00 (<u>C=C</u>, aromatic) ppm.

3.4. Synthesis of N-(4-methylphenyl)maleimide (II)

Compound **II** was prepared by following the procedure of the preparation of **I** except that *p*-toluidine was substituted for *p*-aminophenol. Yield was 50% with a melting point of 148–150 °C; color: yellow; FT-IR (KBr disc): 3,088 cm⁻¹ (HC=CH), 1,708 cm⁻¹ (C=O), 1,632 cm⁻¹ (aromatic ring), 1,316 cm⁻¹ (CH₃) and 823 cm⁻¹ (*p*-substituted Ar); ¹H-NMR (CD₃OD): 7.17–7.57 (aromatic), 6.98–7.21 (<u>HC=CH</u> of maleimide), 6.32–6.55 (<u>HC=CH</u>), 2.35 (CH₃) ppm; ¹³C-NMR (CD₃OD): 164.99 (<u>C</u>=O), 134.48 (H<u>C=CH</u> of maleimide), 128.11, 126.36, 125.81, 120.71 (<u>C=C</u>, aromatic), 19.96 (CH₃) ppm.

3.5. General procedure for preparation of the heterocyclic azo compounds I(a-c) and II(a-c)

Solution A was prepared by mixing pure aniline (**a**, 0.93 g, 0.01 mol) with concentrated HCl (3 mL) and water (3 mL) and cooling at 5 °C in an ice bath. NaNO₂ (0.69 g, 0.01 mol) was dissolved in water (10 mL) at 5 °C to obtain solution B. Then solution A was added dropwise to solution B at 5 °C with stirring. The mixture was then slowly added into the solution of compound **I** (1.89 g, 0.01 mol), which was dissolved in 10% NaOH (20 mL) at 5 °C. The mixture was keep chilled in the ice bath and stirred continuously for 10 min. The precipitate formed was filtered and recrystallized from glacial acetic acid, and washed with methanol and finally dried in a vacuum oven at 65 °C for 24 hours. The procedure was repeated by substituted **I** with **II**, where was substituted by *p*-aminophenol (**b**) and *p*-toluidine (**c**).

Phenylazo-3-N-(4-hydroxyphenyl)maleimide (**Ia**). Color: pale yellow; yield: 85%; melting point: 199–200 °C; FT-IR (KBr disc): 3,290 cm⁻¹ (O-H), 3,116 cm⁻¹ (HC=CH), 1,703 cm⁻¹ (C=O), 1,618 cm⁻¹ (aromatic ring), 1,547 cm⁻¹ (N=N), 836 cm⁻¹ and 770 cm⁻¹; ¹H-NMR (CD₃OD): 7.20–7.43 (aromatic), 6.93–7.25 (<u>HC=CH</u> of maleimide), 6.26–6.52 (<u>HC=CH</u>) ppm; ¹³C-NMR (CD₃OD): 167.43 (<u>C</u>=O), 165.01 (<u>C</u>=O), 155.44, 134.87 (H<u>C</u>=<u>C</u>H of malemide), 122.56, 115.42 (<u>C</u>=<u>C</u>, aromatic) ppm; elemental analysis: found: C, 62.76; H, 7.65; N, 13.86, (C₁₆H₂₃N₃O₃), calc.: C, 62.92; H, 7.60; N, 13.77; UV/Vis λ_{max} (nm): 327.00 (N=N); 302.50 (C=O); 230.00 (Ar-CN); 208.50 (Ar-OH).

4-Hydroxyphenylazo-3-N-(4-hydroxyphenyl)maleimide (**Ib**). Color: yellow; yield: 81%; melting point: 210–212 °C; FT-IR (KBr disc): 3,302 cm⁻¹ (O-H), 3,166 cm⁻¹ (HC=CH), 1,701 cm⁻¹ (C=O), 1,618 cm⁻¹ (aromatic ring) and 1,580 cm⁻¹ (N=N), 835 cm⁻¹ and 716 cm⁻¹; ¹H-NMR (CD₃OD): 7.17–7.57 (aromatic), 6.96–7.21 (<u>HC=CH</u> of maleimide), 6.30–6.51 (<u>HC=CH</u>) ppm; ¹³C-NMR (CD₃OD): 170.95 (<u>C</u>=O), 155.71, 155.36, 134.77 (H<u>C=C</u>H of maleimide), 129.93, 122.84, 112.00 (<u>C=C</u>, aromatic) ppm; elemental analysis: found: C, 60.12; H, 6.98; N, 13.10, (C₁₆H₂₃N₃O₄), calc.: C, 60.01; H, 6.93; N, 13.17; UV/Vis λ_{max} (nm): 326.50 (N=N); 302.50 (C=O); 230.50 (Ar-CN); 210.00 (Ar-OH).

4-Methylphenylazo-3-N-(4-hydroxyphenyl)maleimide (**Ic**). Color: yellow; yield: 80%; melting point: 203–204 °C; FT-IR (KBr disc): 3,302 cm⁻¹ (O-H), 3,202 cm⁻¹ (HC=CH), 1,703 cm⁻¹ (C=O), 1,618 cm⁻¹ (aromatic ring), 1,511 cm⁻¹ (N=N), 835 cm⁻¹ and 719 cm⁻¹; ¹H-NMR (CD₃OD): 7.17–7.52 (aromatic), 6.90–7.20 (<u>HC=CH</u> of maleimide), 6.29–6.53 (<u>HC=CH</u>), 2.35 (CH₃) ppm; ¹³C-NMR (CD₃OD): 170.11 (<u>C</u>=O), 155.20, 134.48 (H<u>C=C</u>H of maleimide), 133.66, 129.74, 127.00, 125.00, 122.76, 112.00 (<u>C=C</u>, aromatic), 20.01 (CH₃) ppm; elemental analysis: found: C, 64.09; H, 7.84; N, 13.18, (C₁₇H₂₅N₃O₃), calc.: C, 63.91; H, 7.89; N, 13.16; UV/Vis λ_{max} (nm): 330.00 (N=N); 302.50 (C=O); 231.50 (Ar-CN); 210.00 (Ar-CH₃).

Phenylazo-3-N-(4-methylphenyl)maleimide (**Ha**). Color: yellow; yield: 82%; melting point: 185–186 °C; FT-IR (KBr disc): 3,092 cm⁻¹ (HC=CH), 1,703 cm⁻¹ (C=O), 1,630 cm⁻¹ (aromatic ring), 1,540 cm⁻¹ (N=N), 758 cm⁻¹ and 1,314 cm⁻¹ (CH₃); ¹H-NMR (CD₃OD): 7.17–7.53 (aromatic), 6.96–7.19 (<u>HC=CH</u> of maleimide), 6.32–6.59 (<u>HC=CH</u>), 2.35 (CH₃) ppm; ¹³C-NMR (CD₃OD): 164.99 (<u>C</u>=O), 134.75 (H<u>C</u>=<u>C</u>H of maleimide), 135.29, 133.55, 129.43, 128.11, 126.36, 125.81, 120.71 (<u>C</u>=<u>C</u>, aromatic), 19.96 (CH₃) ppm; elemental analysis: found: C, 67.46; H, 8.14; N, 13.91, (C₁₇H₂₅N₃O₂), calc.: C, 67.28; H, 8.31; N, 13.86; UV/Vis λ_{max} (nm): 340.50 (N=N); 225.50 (Ar-CN); 205.50 (phenyl).

4-Hydroxyphenylazo-3-N-(4-methylphenyl)maleimide (**IIb**). Color: yellow; yield: 83%; melting point: 190–191 °C; FT-IR (KBr disc): 3,210 cm⁻¹ (O-H), 3,093 cm⁻¹ (HC=CH), 1,703 cm⁻¹ (C=O), 1,630 cm⁻¹ (aromatic ring), 1,541 cm⁻¹ (N=N), 758 cm⁻¹ and 1,312 cm⁻¹ (CH₃); ¹H-NMR (CD₃OD): 7.19–7.57 (aromatic), 6.95–7.20 (<u>HC=CH</u> of maleimide), 6.32–6.48 (<u>HC=CH</u>), 2.35 and 2.40 (CH₃) ppm; ¹³C-NMR (CD₃OD): 167.12 (<u>C</u>=O), 155.68, 143.19, 136.46, 136.01, 134.78 (H<u>C=C</u>H of maleimide), 129.11, 128.26, 127.43, 112.01 (<u>C=C</u>, aromatic), 19.93 (CH₃) ppm; elemental analysis: found: C, 63.83; H, 7.89; N, 13.12, (C₁₇H₂₅N₃O₃), calc.: C, 63.91; H, 7.89; N, 13.16; UV/Vis λ_{max} (nm): 366.50 (N=N); 225.50 (Ar-CN); 207.00 (Ar-OH).

4-Methylphenylazo-3-N-(4-methylphenyl)maleimide (**IIc**). Color: pale yellow; yield: 85%; melting point: 186–187 °C; FT-IR (KBr disc): 3,091 cm⁻¹ (HC=CH), 1,703 cm⁻¹ (C=O), 1,630 cm⁻¹ (aromatic ring), 1,540 cm⁻¹ (N=N), 778 cm⁻¹ and 1,315 cm⁻¹ (CH₃); ¹H-NMR (CD₃OD): 7.20–7.59 (aromatic), 6.90–7.19 (<u>HC=CH</u> of maleimide), 6.32–6.55 (<u>HC=CH</u>), 2.39 (CH₃) ppm; ¹³C-NMR (CD₃OD): 165.36 (<u>C</u>=O), 144.33, 134.80 (H<u>C=C</u>H of maleimide), 128.08, 127.11, 126.47, 112.33 (<u>C=C</u>, aromatic), 20.10, 20.03, 19.96 (CH₃) ppm; elemental analysis: found: C, 68.01; H, 8.72; N, 13.19, (C₁₈H₂₇N₃O₂); calc.: C, 68.14; H, 8.58; N, 13.24; UV/Vis λ_{max} (nm): 352.00 (N=N); 225.50 (Ar-CN); 206.00 (Ar-CH₃).

4. Conclusions

Six new azo compounds based on N-(4-hydroxyphenyl)maleimide and N-(4-methylphenyl)maleimide have been successfully synthesized and characterized. The use of P_2O_5 as catalyst has minimized the reaction temperature from 150–300 °C to 20–70 °C as well as giving high yields.

Acknowledgements

The authors would like to thank Universiti Sains Malaysia for the RU Grant 1001/PTEKIND/811017 and the Fellowship Scheme.

References

- 1. Bojarski, A.J.; Mokrosz, M.J.; Duszynska, B.; Bugno, R. New imide 5-HT1A receptor ligands modification of terminal fragment geometry. *Molecules* **2004**, *9*, 170-177.
- 2. Alaa, A.M.; Aziz, A. Novel and versatile methodology for synthesis of cyclic imides and evaluation of their cytotoxic, DNA binding, apoptotic inducing activities and molecular modeling study. *Eur. J. Med. Chem.* **2007**, *42*, 614-626.
- 3. Langmuir, M.E.; Yang, J.R.; Moussa, A.M.; Laura, R.; Lecompte, K.A. New naphthopyranone based fluorescent thiol probes. *Tetrahedron Lett.* **1995**, *36*, 3989-3992.
- 4. Ohkubo, M.; Nishimura, T.; Jona, H.; Honma, T.; Morishima, H. Practical synthesis of Indolopyrrolocarbazoles. *Tetrahedron Lett.* **1996**, *52*, 8099-8112.
- 5. Hamper, B.C.; Dukesherer, D.R.; South, M.S. Solid-phase synthesis of proline analogs via a three component 1,3-dipolar cycloaddition. *Tetrahedron Lett.* **1996**, *37*, 3671-3674.
- 6. Iijima, T.; Suzuki, N.; Fukuda, W.; Tomoi, M.J. Toughening of aromatic diamine-cured epoxy resins by modification with n-phenylmaleimide-styrene-p-hydroxystyrene terpolymers. *Eur. Polym. J.* **1995**, *31*, 775-783.
- 7. Bharel, R.; Choudhary, V.; Varma, I.K. Thermal and mechanical properties of copolymers of methyl methacrylate with N-phenyl maleimide. *J. Appl. Polym. Sci.* **1993**, *49*, 31-38.
- 8. Walter, W.W.; Michael, H.A. Polyimides. In *Ullmann's Encyclopedia of Industrial Chemistry*; Wiley-VCH: Weinheim, Germany, **2002**.
- 9. Handley, G.J.; Nelson, E.R.; Somers, T.C. Compounds derived from β-substituted glutaric acids: glutarimides, glutaramic acids, 1,5-pentanediols. *Aust. J. Chem.* **1960**, *13*, 127-144.
- Polonaski, T.; Milewska, M.J.; Gdaniec, M. Synthesis, structure and chiroptical spectra of the bicyclic α-diketones, imides and dithioimides related to santenone. *Tetrahedron: Asymmetry* 2000, *11*, 3113-3122.
- 11. Gordon, A.J.; Ehrenkaufer, R.L.E. Chemistry of imides. II. Cyclic imides and some unusual products from some diacid chlorides and lithium nitride. *J. Org. Chem.* **1971**, *36*, 44-45.
- 12. Wu, C.S.; Liu, Y.L.; Hsu, K.Y. Maleimide-epoxy resins: Preparation, thermal properties, and flame retardance. *Polymer* **2003**, *44*, 565-573.
- 13. Reddy, P.Y.; Kondo, S.; Toru, T.; Ueno, Y. Lewis acid and hexamethyldisilazane-promoted efficient synthesis of *N*-Alkyl- and *N*-Arylimide derivatives. *J. Org. Chem.* **1997**, *62*, 2652-2654.
- 14. Muller, G.W.; Konnecke, W.E.; Smith, A.M.; Khetani, V.D. A concise two-step synthesis of thalidomide. *Org. Process Res. Dev.* **1999**, *3*, 139-140.
- 15. Bon, E.; Reau, R.; Bertand, G.; Bigg, D.C.H. Aluminum trichloride-promoted aminolysis of cyclic imides and oxazolidinones. *Tetrahedron Lett.* **1996**, *37*, 1217-1220.

- Benjamin, E.; Hijji, Y. The synthesis of unsubstituted cyclic imides using hydroxylamine under microwave irradiation. *Molecules* 2008, 13, 157-169.
- 17. Jaskowska. J.; Kowalski, P. *N*-alkylation of imides using phase transfer catalysts under solvent-free conditions. *J. Heterocyclic Chem.* **2008**, *45*, 1371-1375.
- 18. Kavitha, K.; Vangala, R.R.; Khagga, M.; Sarbani, P. Lewis acid free high speed synthesis of nimesulide-based novel n-substituted cyclic imides. *J. Braz. Chem. Soc.* **2010**, *21*, 1060-1064.
- 19. Allcock, H.R.; Sarah D.; Karen M.K. Poly(organophosphazenes) with chromophores as substituent groups. *Macromolecules* **1978**, *11*, 357-359.
- 20. Bruice, P.Y. *Organic Chemistry*, 4th ed.; Pearson Education International: Upper Saddle River, NJ, USA, 2004.
- 21. Rao, C.N.R. *Ultra-Violet and Visible Spectroscopy: Chemical Applications*, 2nd ed.; Butterworths: London, UK, 1967.

Sample Availability: Contact the authors.

© 2010 by the authors; licensee MDPI, Basel, Switzerland. This article is an open access article distributed under the terms and conditions of the Creative Commons Attribution license (http://creativecommons.org/licenses/by/3.0/).