OPEN ACCESS **MOLECULES** ISSN 1420-3049 www.mdpi.com/journal/molecules

Article

# Synthesis of a New Series of *N*,*N*'-Dimethyltetrahydrosalen (H<sub>2</sub> [H<sub>2</sub>Me]salen) Ligands by the Reductive Ring-Opening of 3,3'-Ethylene-bis(3,4-dihydro-6-substituted-2*H*-1,3-benzoxazines)

Augusto Rivera \*, Jicli José Rojas, Jairo Salazar-Barrios, Mauricio Maldonado and Jaime Ríos-Motta

Departamento de Química, Universidad Nacional de Colombia, Bogotá, Colombia, A.A. 14490, Colombia

\* Author to whom correspondence should be addressed; E-Mail: ariverau@unal.edu.co; Tel.: +571-3165000; Fax: +571-3165220.

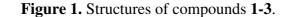
Received: 26 April 2010; in revised form: 7 May 2010 / Accepted: 11 May 2010 / Published: 7 June 2010

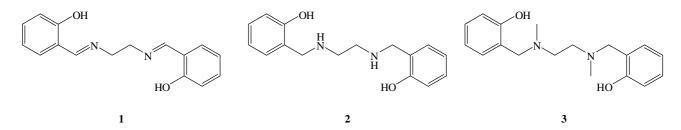
**Abstract:** A new series of N,N'-bis(2'-hydroxy-5'-substituted-benzyl)-N,N'dimethylethane-1,2-diamines (N,N'-dimethyltetrahydrosalen) ligands were prepared in good yield by reduction of the respective 3,3'-ethylene-bis(3,4-dihydro-6-substituted-2H-1,3-benzoxazine) precursors with sodium borohydride. The ligands were characterized by IR, NMR, and elemental analysis, which showed the compounds to be consistent with the proposed structures. Ring-opening reactions of bis-1,3-benzoxazines in the presence of sodium borohydride to produce N,N'-dimethylated tetrahydrosalens (H<sub>2</sub> [H<sub>2</sub>Me]salen) have not been reported in the literature.

Keywords: tetrahydrosalen; salan; bis-benzoxazines; tetradentate ligand

## 1. Introduction

The salen-type class of ligands (H<sub>2</sub> salen; N,N'-disalicylidene-1,2-diaminoethane; **1**, Figure 1) has had an extensive and continuing history in transition metal chemistry. Hydrogenation of the imine bond of salen compounds produces a new tetradentate ligand, which is known generally as salan (H2[H4]salen; tetrahydrosalen; N,N'-bis(2-hydroxybenzyl)-1,2-diaminoethane; **2**, Figure 1) [1]. While the salen ligands feature two sites capable of covalent bonding with an electropositive element, the H<sub>4</sub> salan ligands contain four such sites, and are therefore ideally suited to bind multiple metals [2].



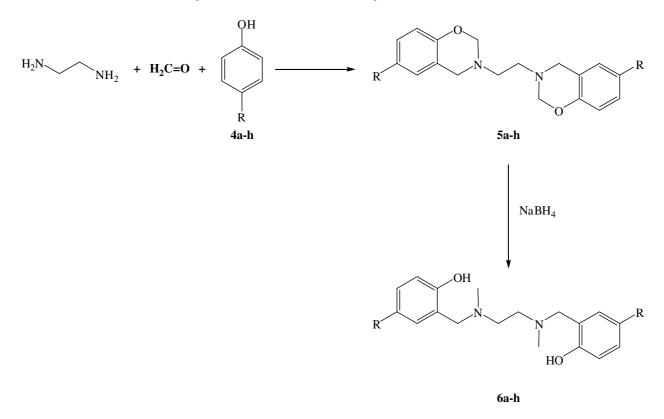


Tetrahydrosalen-type ligands are intimately involved with a number of metal coordination complexes, which include those elements located in groups 12, 13 and 14 [3]. Some of them have been mostly studied in polymerization catalysis in the past ten years [4-6]. Interest in these tetradentate ligands, whose properties may be manipulated by changing the bridging unit between the two nitrogen atoms, the substituents on the amine group, or the substitution patterns on the phenols, has stimulated research efforts in developing synthetic procedures to obtain a variety of these compounds [7-15]. Tetrahydrosalen, N,N'-dimethylated tetrahydrosalen 3 and its derivatives have rarely been studied, and the most common approach for the preparation of this class of compounds has involved the isolation of the salan intermediate followed by additional substitution steps on the salan products [16,17], or condensation of salans with formaldehyde/acetic acid followed by in situ sodium borohydride reduction to give the N-methylated salans [18]. Other procedures employ the reductive amination of N,N'-dimethylethylene diamine with NaBH<sub>3</sub>(CN) [19,20]. Recently, Tshuva et al. [14] reported a single-step synthetic procedure enabling the preparation in high yield of a variety of salan compounds, including N,N-disubstituted salans, by a Mannich condensation of substituted phenols, formaldehyde and N,N'-substituted-diamines. In a series of earlier works, we reported on the successful synthesis of 3,3'-ethylene-bis(3,4-dihydro-6-substituted-2H-1,3-benzoxazines) (BISBOAs) thru the condensation of *p*-substituted phenols, formaldehyde and ethylenediamine [21-23]. Herein, we report on the usefulness of these compounds for the expedient synthesis of a new series of N,N'-dimethylated tetrahydrosalens.

Based on a comparison of the basicity of tetrahydrosalen and salen, where the basicity decreases, we expected that the methyl functionality in tetrahydrosalens would provide the best template for metal binding. On the other hand, it is well known that tetrahydrosalen associated with metal centers displays *cis*-octahedral coordination geometry, which can form two possible diastereomers (cis *fac-mer* and cis *fac-fac*) [24]. Each of these can exist as a pair of chiral-at-metal enantiomers [8].

#### 2. Results and Discussion

The overall procedure for the preparation of N,N'-bis(2'-hydroxy-5'-substituted-benzyl)-N,N'-dimethylethane-1,2-diamines **6a-h** is depicted in Scheme 1. The 3,3'-ethylene-bis(3,4-dihydro-6-substituted-2*H*-1,3-benzoxazines) **5a-h** used were prepared according to a previously reported procedure [21-23] that involves a one-pot condensation–cyclization reaction of the appropriate phenol **4a-h** with an excess of 37% aqueous formaldehyde and ethylenediamine in a mixture of dioxane and water.

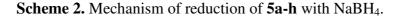


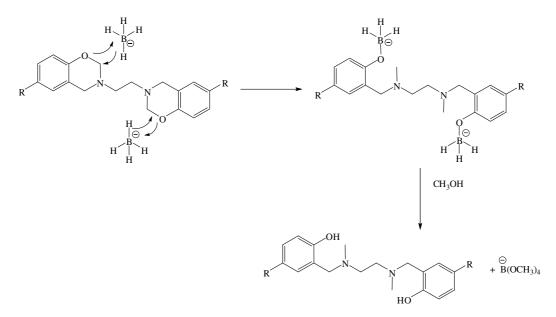
Scheme 1. Synthesis of the *N*,*N*<sup>'</sup>-dimethylsalan from the BISBOAs.

Based on previous results reported for the reduction of naphtho-1,3-oxazines [25] and benzo-1,3-oxazines we anticipated that the reaction between compounds **5a-h** and sodium borohydride would yield tetrahydrosalens **6a-h** [26]. Additionally, the efficacy of sodium borohydride as a reducing agent should give the expected tetrahydrosalen products. In fact, the reduction with sodium borohydride of the appropriate BISBOAs (**5a-h**) to the respective N,N'-dimethylated tetrahydrosalens occurs readily and with good yields, ranging from 36% to 70% (Table 1). The structures of all the synthesized molecules were confirmed by elemental analysis and spectral (FT-IR, <sup>1</sup>H-NMR, <sup>13</sup>C-NMR) data. The FT-IR spectra of compounds **6a-h** lack the characteristic absorption peaks of the O-CH<sub>2</sub>-N methylene group of the benzoxazine ring structure at 1,226 cm<sup>-1</sup> (asymmetric stretching of C-O-C) and 1,035 cm<sup>-1</sup> (symmetric stretching of C-O-C). The spectra did show, however, the presence of a OH group with absorptions near 3,400 cm<sup>-1</sup>. In the <sup>1</sup>H-NMR, characteristic peaks of the 1,3-oxazine ring were not observed at ca. 5.0 ppm, but a new two-methyl singlet (6H) appeared with a chemical shift range of 2.21–2.30 ppm. This indicates that the double reduction of **5a-h** with NaBH<sub>4</sub> proceeds by the chemoselective cleavage of the O-CH<sub>2</sub> bond of the N,O-acetal moiety of BISBOAs. This chemoselectivity may be related to the preference of the boron atom toward alkoxy complex formation, which is more favorable to a subsequent hydrolysis reaction than the aminoborane obtained by reductive cleavage of the CH<sub>2</sub>-N bond. A reduction mechanism in two steps is proposed in Scheme 2.

Entry	Compound	R	Product	Yield (%)
1	5a	F	6a	38
2	5b	Cl	6b	61
3	5c	Br	6c	40
4	5d	Ι	6d	59
5	5e	COOMe	6e	36
6	5f	COOEt	<b>6f</b>	66
7	5g	COOPr	6g	70
8	5h	COOBu	6h	68

Table 1. Substrate scope of reduction of BISBOAs.





#### 3. Experimental

## 3.1. General

The 3,3'-ethylene-bis(3,4-dihydro-6-substituted-2*H*-1,3-benzoxazines) **5a-h** used were prepared according to the literature procedure [21-23]. Chemicals were used without further purification, and infrared spectra were recorded on a Perkin–Elmer FT-IR Paragon spectrometer with a KBr disk. <sup>1</sup>H- and <sup>13</sup>C-NMR spectra were measured on a Bruker Advance 400 MHz spectrometer in CDCl<sub>3</sub> operating at 400 MHz and 100 MHz, respectively. Elemental analyses (C, H, N) were determined in a Carlo-Erba model 1106 analyzer. Melting points (uncorrected) were determined on an Electrothermal 9100 melting point apparatus.

#### 3.2. General procedure for synthesis of BISBOAs

To a stirred and cooled solution of formaldehyde 37% (2.8 mL, 37.4 mmol) in dioxane (40 mL) is added slowly dropwise ethylenediamine (0.65 mL, 9.36 mmol). After stirring for 15 min at 5 °C a solution of respectively 4-substituted-phenol (18.7 mmol) in dioxane (17 mL) is added dropwise with

stirring. The mixture is gently refluxed for 4–24 h. After cooling to room temperature, the solvent is removed *in vacuo* and the crude product is recrystallized from methanol.

3,3'-ethylene-bis(3,4-dihydro-6-chloro-2H-1,3-benzoxazine) (**5b**). m.p. 170.2 °C (literature [22]: 170–173 °C). <sup>1</sup>H-NMR δ (ppm): 3.02 (s, 4H, NCH<sub>2</sub>CH<sub>2</sub>N), 3.99 (s, 4H, Ar-CH<sub>2</sub>-N), 4.87 (s, 4H, O-CH<sub>2</sub>-N), 6.75 (d, 2H, J = 8.66 Hz, Ar-H), 6.94 (d, 2H, J = 2.4 Hz, Ar-H), 7.10 (dd, 2H, J = 8.66 Hz, J = 2.4 Hz, Ar-H). <sup>13</sup>C-NMR δ (ppm): 49.6, 50.3, 82.8, 117.9, 121.4, 125.3, 127.2, 127.8, 152.7. The spectral data were consistent with literature values [22].

3,3'-ethylene-bis(3,4-dihydro-6-bromo-2H-1,3-benzoxazine) (**5c**). m.p. 177.2 °C (literature [23]: 178–179 °C). <sup>1</sup>H-NMR  $\delta$  (ppm): 2.91 (s, 4H, NCH<sub>2</sub>CH<sub>2</sub>N), 3.98 (s, 4H, Ar-CH<sub>2</sub>-N), 4.85 (s, 4H, O-CH<sub>2</sub>-N), 6.65 (d, 2H, *J* = 8.66 Hz, Ar-H), 7.06 (d, 2H, *J* = 2.4 Hz, Ar-H), 7.19 (dd, 2H, *J* = 8.66 Hz, *J* = 2,4 Hz, Ar-H). <sup>13</sup>C-NMR  $\delta$  (ppm): 49.4, 51.2, 82.1, 110.6, 117.7, 121.0, 129.9, 131.4, 153.6. The spectral data were consistent with literature values [23].

*Dimethyl* 3,3'-(*ethane-1,2-diyl*)*bis*(3,4-*dihydro-2H-benzo[e]*[1,3]*oxazine-6-carboxylate*) (**5e**). m.p. 152.2 °C (literature [22]: 151–154 °C). <sup>1</sup>H-NMR δ (ppm): 2.96 (s, 4H, NCH<sub>2</sub>CH<sub>2</sub>N), 3.89 (s, 6H, CH<sub>3</sub>-O), 4.06 (s, 4H, Ar-CH<sub>2</sub>-N), 4.97 (s, 4H, O-CH<sub>2</sub>-N), 6.77 (d, 2H, J = 8.4 Hz, Ar-H), 7.69 (d, 2H, J = 2.0 Hz, Ar-H), 7.83 (dd, 2H, J = 8.4 Hz, J = 2.0 Hz, Ar-H). <sup>13</sup>C-NMR δ (ppm): 49.6, 50.2, 51.8, 83.3, 116.4, 119.4, 122.8, 129.6, 129.7, 158.2, 162.2. The spectral data were consistent with literature values [22].

*Diethyl* 3,3'-(*ethane-1,2-diyl*)*bis*(3,4-*dihydro-2H-benzo[e]*[1,3]*oxazine-6-carboxylate*) (**5f**). m.p. 142.5 °C. <sup>1</sup>H-NMR δ (ppm): 1.38 (t, J = 8.00 Hz, 6H, **CH**<sub>3</sub>-CH<sub>2</sub>-O), 2.95 (s, 4H, NCH<sub>2</sub>CH<sub>2</sub>N), 4.07 (s, 4H, Ar-CH<sub>2</sub>-N), 4.24 (q, J = 8.00 Hz, 4H, CH<sub>3</sub>-**CH**<sub>2</sub>-O), 4.97 (s, 4H, O-CH<sub>2</sub>-N), 6.78 (d, 2H, J = 8.4 Hz, Ar-H), 7.69 (d, 2H, J = 2.0 Hz, Ar-H), 7.81 (dd, 2H, J = 8.4 Hz, J = 2.0 Hz, Ar-H). <sup>13</sup>C-NMR δ (ppm): 13.6, 49.6, 50.3, 51.8, 83.3, 116.4, 119.4, 122.8, 129.6, 129.7, 158.2, 162.2.

Dipropyl 3,3'-(ethane-1,2-diyl)bis(3,4-dihydro-2H-benzo[e][1,3]oxazine-6-carboxylate) (**5g**). m.p. 127.2–127.9 °C. <sup>1</sup>H-NMR δ (ppm): 1.02 (t, J = 7.5 Hz, 6H, **CH**<sub>3</sub>-CH<sub>2</sub>-O), 1.79 (m, J = 7.5 Hz, 4H, CH<sub>3</sub>-CH<sub>2</sub>-CH<sub>2</sub>-O), 2.95 (s, 4H, NCH<sub>2</sub>CH<sub>2</sub>N), 4.07 (s, 4H, Ar-CH<sub>2</sub>-N), 4.22 (t, J = 7.6 Hz, 4H, CH<sub>3</sub>-CH<sub>2</sub>-CH<sub>2</sub>-O), 4.95 (s, 4H, O-CH<sub>2</sub>-N), 6.78 (d, 2H, J = 8.4 Hz, Ar-H), 7.69 (d, 2H, J = 2.0 Hz, Ar-H), 7.81 (dd, 2H, J = 8.4 Hz, J = 2.0 Hz, Ar-H). <sup>13</sup>C-NMR δ (ppm): 10.5, 22.2, 49.6, 50.3, 53.8, 83.3, 116.4, 119.4, 122.8, 129.6, 129.7, 158.2, 162.2.

*Dibutyl* 3,3'-(*ethane-1*,2-*diyl*)*bis*(3,4-*dihydro-2H-benzo[e]*[1,3]*oxazine-6-carboxylate*) (**5h**). m.p. 89.2 °C. <sup>1</sup>H-NMR δ (ppm): 0.95 (t, J = 7.40 Hz, 6H, **CH**<sub>3</sub>-CH<sub>2</sub>-CH<sub>2</sub>-CH<sub>2</sub>-O), 1.49 (m, 4H, CH<sub>3</sub>-**CH**<sub>2</sub>-CH<sub>2</sub>-O), 1.72 (q, J = 6.63 Hz, 4H, CH<sub>3</sub>-CH<sub>2</sub>-**CH**<sub>2</sub>-CH<sub>2</sub>-O), 2.93 (s, 4H, NCH<sub>2</sub>CH<sub>2</sub>N), 4.07 (s, 4H, Ar-CH<sub>2</sub>-N), 4.32 (t, J = 6.61 Hz, 4H, CH<sub>3</sub>-CH<sub>2</sub>-CH<sub>2</sub>-CH<sub>2</sub>-O), 4.95 (s, 4H, O-CH<sub>2</sub>-N), 6.78 (d, 2H, J = 8.3 Hz, Ar-H), 7.68 (d, 2H, J = 2.0 Hz, Ar-H), 7.80 (dd, 2H, J = 8.3 Hz, J = 2.0 Hz, Ar-H). <sup>13</sup>C-NMR δ (ppm): 13.8, 19.3, 30.9, 49.7, 50.3, 51.8, 83.4, 116.4, 119.5, 122.8, 129.6, 129.7, 158.2, 162.2.

#### 3.3. General procedure for reduction of BISBOAs

Sodium borohydride (3.0 mmol, 0.11 g) was added to a solution of the appropriate benzoxazine (1 mmol) in ethanol (15 mL), and the mixture was stirred magnetically for 30 min at room temperature. The progress of the reaction was monitored by thin-layer chromatography (TLC). After completion of the reaction, the mixture was poured into ice-cold water, neutralized with ammonium chloride (12 mL), and extracted with CHCl<sub>3</sub> (3 × 10 cm<sup>3</sup>). The combined extracts were dried over anhydrous Na<sub>2</sub>SO<sub>4</sub> and evaporated. The solid obtained was purified by recrystallization from ethanol to the desired products **6a-h**.

*N,N'-bis*(2-*hydroxy-5-fluorobenzyl*)-*N,N'-dimethylethane-1,2-diamine* (**6a**). White solid, yield 38%, m.p. 110–112 °C. IR: 3432 cm<sup>-1</sup> (O-H), 2849 cm<sup>-1</sup> (N-CH<sub>3</sub> str.) <sup>1</sup>H-NMR  $\delta$  (ppm): 2.28 (s, 6H, *H<sub>3</sub>C-N*), 2.65 (s, 4H, *NCH*<sub>2</sub>*CH*<sub>2</sub>*N*), 3.65 (s, 4H, *Ar-CH*<sub>2</sub>-*N*), 6.65 (dd, 2H, *J* = 2.0 Hz, *J* = 24.4 Hz, Ar-H), 6.76 (dd, 2H, *J* = 8.7 Hz, *J* = 4.7 Hz, Ar-H), 6.86 (dd, 2H, *J* = 8.4 Hz, *J* = 2.4 Hz, *J* = 16.8 Hz). <sup>13</sup>C-NMR  $\delta$  (ppm): 41.7, 53.9, 61.4, 114.9, 115.2, 116.9, 122.4, 153.6, 156.0. Elem. anal. calcd. for C<sub>18</sub>H<sub>22</sub>F<sub>2</sub>N<sub>2</sub>O<sub>2</sub>: C 70.58%, H 6.59%, N 8.33%; found C 70.39%, H 6.54%, N 8.39%.

*N,N'-bis*(2-*hydroxy-5-chlorobenzyl*)-*N,N'-dimethylethane-1,2-diamine* (**6b**). White solid, yield 61%, m.p. 172–174 °C. IR: 3434 cm<sup>-1</sup> (O-H), 2849 cm<sup>-1</sup> (N-CH<sub>3</sub> str.). <sup>1</sup>H-NMR [400 MHz,  $\delta$  (ppm), CDCl<sub>3</sub>]: 2.21 (s, 6H, H<sub>3</sub>C-N), 2.58 (s, 4H, NCH<sub>2</sub>CH<sub>2</sub>N), 3.59 (s, 4H, Ar-CH<sub>2</sub>-N), 6.70 (d, 2H, *J* = 8.8 Hz, Ar-H), 6.87 (d, 2H, *J* = 2.4 Hz, Ar-H), 7.05 (dd, 2H, *J* = 8.8 Hz, *J* = 2.4 Hz, Ar-H). <sup>13</sup>C-NMR [100 MHz,  $\delta$  (ppm), CDCl<sub>3</sub>]: 40.6, 52.8, 60.2, 116.5, 121.9, 122.6, 127.1, 127.7, 155.3. Elem. anal. calcd. for C<sub>18</sub>H<sub>22</sub>Cl<sub>2</sub>N<sub>2</sub>O<sub>2</sub>: C 58.54%, H 6.00%, N 7.59%; found C 58.29%, H 5.84%, N 7.63%.

*N,N'-bis*(2-*hydroxy-5-bromobenzyl*)-*N,N'-dimethylethane-1,2-diamine* (**6c**). White solid, yield 40%, m.p. 181–183 °C. IR: 3432 cm<sup>-1</sup> (O-H), 2850 cm<sup>-1</sup> (N-CH<sub>3</sub> str.). <sup>1</sup>H-NMR  $\delta$  (ppm): 2.23 (s, 6H, H<sub>3</sub>C-N), 2.65 (s, 4H, NCH<sub>2</sub>CH<sub>2</sub>N), 3.58 (s, 4H, Ar-CH<sub>2</sub>-N), 6.73 (d, 2H, *J* = 8.8 Hz, Ar-H), 7.08 (d, 2H, *J* = 2.4 Hz, Ar-H), 7.05 (dd, 2H, *J* = 8.8 Hz, *J* = 2,4 Hz, Ar-H). <sup>13</sup>C-NMR (ppm): 41.5, 53.7, 61.1, 110.7, 117.9, 123.3, 130.9, 131.6, 156.8. Elem. anal. calcd. for C<sub>18</sub>H<sub>22</sub>Br<sub>2</sub>N<sub>2</sub>O<sub>2</sub>: C 47.18%, H 4.84%, N 6.11%; found C 47.19%, H 4.54%, N 6.08%.

*N*,*N*<sup>-</sup>*bis*(2-*hydroxy-5-iodobenzyl*)-*N*,*N*<sup>-</sup>*dimethylethane-1,2-diamine* (**6d**). White solid, yield 59%, m.p. 170–171 °C. IR: 3431 cm<sup>-1</sup> (O-H), 2849 cm<sup>-1</sup> (N-CH<sub>3</sub> str.). <sup>1</sup>H-NMR δ (ppm): 2.27 (s, 6H, H<sub>3</sub>C-N), 2.64 (s, 4H, NCH<sub>2</sub>CH<sub>2</sub>N), 3.64 (s, 4H, Ar-CH<sub>2</sub>-N), 6.62 (d, 2H, J = 8.4 Hz, Ar-H), 7.12 (d, 2H, J = 2.0 Hz, Ar-H), 7.36 (dd, 2H, J = 8.4 Hz, J = 2.0 Hz, Ar-H). <sup>13</sup>C-NMR δ (ppm): 41.5, 53.7, 60.9, 80.4, 118.5, 124.0, 136.8, 137.6, 157.6. Elem. anal. calcd. for C<sub>18</sub>H<sub>22</sub>I<sub>2</sub>N<sub>2</sub>O<sub>2</sub>: C 39.15%, H 4.02%, N 5.07%; found C 38.96%, H 3.99%, N 5.03%.

*N,N'-bis*(2-hydroxy-5-methoxycarbonylbenzyl)-*N,N'-dimethylethane-1,2-diamine* (**6e**). White solid, yield 36%, m.p. 157–159 °C. IR: 3433 cm<sup>-1</sup> (O-H), 2848 cm<sup>-1</sup> (N-CH<sub>3</sub> str.), 1704 cm<sup>-1</sup> (C=O). <sup>1</sup>H-NMR  $\delta$  (ppm): 2.29 (s, 6H, CH<sub>3</sub>-N), 2.68 (s, 4H, NCH<sub>2</sub>CH<sub>2</sub>N), 3.75 (s, 4H, Ar-CH<sub>2</sub>-N), 3.87 (s, 6H, CH<sub>3</sub>-O), 6.85 (d, *J* = 8.50 Hz, 2H, Ar-H), 7.70 (d, *J* = 1.48 Hz, 2H, Ar-H), 7.88 (dd, *J* = 8.47 Hz, *J*= 1.94 Hz,

2H, Ar-H). <sup>13</sup>C-NMR  $\delta$  (ppm): 41.6, 51.8, 53.8, 61.4, 116.2, 121.0, 121.2, 130.5, 131.1, 162.4, 166.9. Elem. anal. calcd. for C<sub>22</sub>H<sub>28</sub>N<sub>2</sub>O<sub>6</sub>: C 63.45%, H 6.78%, N 6.73%; found C 63.37%, H 6.54%, N 6.63%.

*N,N'-bis*(2-hydroxy-5-ethoxycarbonylbenzyl)-*N,N'-dimethylethane-1,2-diamine* (**6f**). White solid, yield 66%, m.p. 114 °C. IR: 3449 cm<sup>-1</sup> (O-H), 2849 cm<sup>-1</sup> (N-CH<sub>3</sub> str.), 1703 cm<sup>-1</sup> (C=O). <sup>1</sup>H-NMR  $\delta$  (ppm): 1.39 (t, *J* = 8.00 Hz, 6H, **CH**<sub>3</sub>-CH<sub>2</sub>-O), 2.31 (s, 6H, CH<sub>3</sub>-N), 2.70 (s, 4H, NCH<sub>2</sub>CH<sub>2</sub>N), 3.77 (s, 4H, Ar-CH<sub>2</sub>-N), 4.34 (q, *J* = 8.00 Hz, 4H, CH<sub>3</sub>-**CH**<sub>2</sub>-O), 6.87 (d, *J* = 8.00 Hz, 2H, Ar-H), 7.72 (d, *J* = 2.00 Hz, 2H, Ar-H), 7.91 (dd, *J* = 8.00 Hz, *J* = 2.00 Hz, 2H, Ar-H). <sup>13</sup>C-NMR  $\delta$  (ppm): 13.6, 41.6, 53.8, 60.6, 61.5, 116.1, 121.1, 121.4, 130.4, 131.0, 162.2, 166.4. Elem. anal. calcd. for C<sub>24</sub>H<sub>32</sub>N<sub>2</sub>O<sub>6</sub>: C 64.85%, H 7.26%, N 6.30%; found C 64.72%, H 7.15%, N 6.08%.

*N,N'-bis*(2-hydroxy-5-propoxycarbonylbenzyl)-*N,N'-dimethylethane-1,2-diamine* (**6g**). White solid, yield 70%, m.p. 123–125 °C. IR: 3450 cm<sup>-1</sup> (O-H), 2844 cm<sup>-1</sup> (N-CH<sub>3</sub> str.), 1700 cm<sup>-1</sup> (C=O). <sup>1</sup>H-NMR  $\delta$  (ppm): 1.02 (t, *J* = 7.42 Hz, 6H, **CH**<sub>3</sub>-CH<sub>2</sub>-CH<sub>2</sub>-O), 1.77 (m, *J* = 7.5 Hz, 4H, CH<sub>3</sub>-**CH**<sub>2</sub>-CH<sub>2</sub>-O), 2.29 (s, 6H, CH<sub>3</sub>-N), 2.69 (s, 4H, NCH<sub>2</sub>CH<sub>2</sub>N), 3.76 (s, 4H, Ar-CH<sub>2</sub>-N), 4.23 (t, *J* = 6.66 Hz, 4H, CH<sub>3</sub>-CH<sub>2</sub>-**CH**<sub>2</sub>O), 6.85 (d, *J* = 8.50 Hz, 2H, Ar-H), 7.71 (d, *J* = 1.48 Hz, 2H, Ar-H), 7.90 (dd, *J* = 8.49 Hz, *J* = 2.02 Hz, 2H, Ar-H). <sup>13</sup>C-NMR  $\delta$  (ppm): 10.5, 22.2, 41.6, 53.8, 61.5, 66.2, 116.1, 121.0, 121.5, 130.4, 131.1, 162.3, 166.5. Elem. anal. calcd. for C<sub>26</sub>H<sub>36</sub>N<sub>2</sub>O<sub>6</sub>: C 66.08%, H 7.68%, N 5.93%; found C 65.89%, H 7.54%, N 5.78%.

*N,N'-bis*(2-hydroxy-5-butoxycarbonylbenzyl)-*N,N'-dimethylethane-1,2-diamine* (**6h**). White solid, yield 68%, m.p. 117–119 °C. IR: 3449 cm<sup>-1</sup> (O-H), 2850 cm<sup>-1</sup> (N-CH<sub>3</sub> str.), 1704 cm<sup>-1</sup> (C=O). <sup>1</sup>H-NMR  $\delta$  (ppm): 0.97 (t, *J* = 7.38 Hz, 6H, **CH**<sub>3</sub>-CH<sub>2</sub>-CH<sub>2</sub>-CH<sub>2</sub>-O), 1.47 (m, 4H, CH<sub>3</sub>-**CH**<sub>2</sub>-CH<sub>2</sub>-CH<sub>2</sub>-O), 1.73 (q, *J* = 6.73 Hz, 4H, CH<sub>3</sub>-CH<sub>2</sub>-**CH**<sub>2</sub>-CH<sub>2</sub>-O), 2.30 (s, 6H, CH<sub>3</sub>-N), 2.68 (s, 4H, NCH<sub>2</sub>CH<sub>2</sub>N), 3.76 (s, 4H, Ar-CH<sub>2</sub>-N), 4.28 (t, *J* = 6.61 Hz, 4H, CH<sub>3</sub>-CH<sub>2</sub>-CH<sub>2</sub>-CH<sub>2</sub>-O), 6.85 (d, *J* = 8.50 Hz, 2H, Ar-H), 7.70 (d, *J* = 1.48 Hz, 2H, Ar-H), 7.89 (dd, *J* = 8.49, *J* = 2.02 Hz, 2H, Ar-H). <sup>13</sup>C-NMR  $\delta$  (ppm): 13.8, 19.3, 30.9, 41.6, 53.8, 61.5, 64.5, 116.1, 121.1, 121.5, 130.4, 131.1, 162.3, 166.5. Elem. anal. calcd. for C<sub>28</sub>H<sub>40</sub>N<sub>2</sub>O<sub>6</sub>: C 67.18%, H 8.05%, N 5.60%; found C 67.02%, H 7.94%, N 5.43%.

## 4. Conclusions

In summary, we have found a novel synthetic approach for the synthesis of tetrahydrosalens. The features of the present method include the ready availability of the starting materials, the mild reaction conditions, and the simplicity of the workup. Because the substitution pattern on the phenols may be varied, this simple methodology should be useful for the preparation of a variety of N,N'-dimethylated-tetrahydrosalens. Furthermore, the simplicity of the operations involved represents a good prerequisite for large scale applications.

## Acknowledgements

We acknowledge the Dirección de Investigaciones Sede Bogotá (DIB) of Universidad Nacional de Colombia for its financial support of this work.

## **References and Notes**

- 1. Atwood, D.A.; Remington, M.P.; Rutherford, D. Use of the salan ligands to form bimetallic Aluminum Complexes. *Organometallics* **1996**, *15*, 4763–4769.
- 2. Wei, P.; Atwood; D.A. Syntheses and structures of products resulting from oxygen insertion and hydrolysis of salan-Al compounds. *Polyhedron* **1999**, *18*, 641–646.
- 3. Atwood, D.A. Salan complexes of the group 12, 13 and 14 elements. *Coord. Chem. Rev.* **1997**, *165*, 267–296.
- 4. Tshuva, E.Y.; Goldberg, I.; Kol, M. Isospecific living polymerization of 1-hexene by a readily available nonmetallocene C<sub>2</sub>-symmetrical Zirconium catalyst. J. Am. Chem. Soc. **2000**, 122, 10706–10707.
- 5. Hormnirun, P.; Marshall, E.L.; Gibson, V.C.; White, A.J.P.; Williams, D.J. Remarkable stereocontrol in the polymerization of racemic lactide using aluminum initiators supported by tetradentate aminophenoxide ligands. *J. Am. Chem. Soc.* **2004**, *126*, 2688–2689.
- Busico, V.; Cipullo, R.; Friederichs, N.; Ronca, S.; Talarico, G.; Togrou, M.; Wang, B. Block copolymers of highly isotactic polypropylene via controlled Ziegler–Natta polymerization. *Macromolecules* 2004, 37, 8201–8203.
- Xiong, Y.; Wang, F.; Huang, X.; Wen, Y.; Feng. X. A new copper(I)-tetrahydrosalen-catalyzed asymmetric Henry reaction and its extension to the synthesis of (S)-norphenylephrine. *Chem. Eur. J.* 2007, *13*, 829–833.
- 8. MacMillan, S.N.; Jung, C.F.; Shalumova, T.; Tanski, J.M. Chiral-at-metal tetrahydrosalen complexes of resolved titanium(IV) sec-butoxides: Ligand wrapping and multiple asymmetric catalytic induction. *Inorg. Chim. Acta* **2009**, *362*, 3134–3146.
- Huang, J.; Yu, J.F.; Wu, G.M.; Sun, W.L.; Shen Z.Q. *In situ* generated, tetrahydrosalen stabilized yttrium borohydride complex: Efficient initiator for the ring-opening polymerization of εcaprolactone. *Chin. Chem. Lett.* 2009, 20, 1357–1360.
- Matsumoto, K.; Sawada, Y.; Katsuki, T. Asymmetric epoxidation of olefins catalyzed by Ti(salan) complexes using aqueous hydrogen peroxide as the oxidant. *Pure Appl. Chem.* 2008, *80*, 1071–1077.
- 11. Mitra, A.; Harvey, M.J.; Proffitt, M.K.; DePue L.J.; Parkin, S.; Atwood, A.D. Binuclear salan borate compounds with three-coordinate boron atoms. *J. Organomet. Chem.* **2006**, *691*, 523–528.
- 12. Soto-Garrido, G.; Salas-Reyes, V. Salen and tetrahydrosalen nickel(II) and copper(II) complexes. *Transit. Metal Chem.* **2000**, *25*, 192–195.
- 13. Rivera, A.; Quevedo, R.; Navarro, M.A.; Maldonado, M. Efficient tetrahydrosalen synthesis from Mannich type bases. *Synth. Commun.* **2004**, *34*, 2479–2485.
- 14. Tshuva, E.Y.; Gendeziuk N.; Kol, M. Single-step synthesis of salans and substituted salans by Mannich condensation. *Tetrahedron Lett.* **2001**, *42*, 6405–6407.
- 15. Cohen, A.; Yeori, A.; Kopilov, J.; Goldberg, I.; Kol, M. Construction of C<sub>1</sub>-symmetric Zirconium complexes by the design of new salan ligands. Coordination chemistry and preliminary polymerisation catalysis studies. *Chem. Commun.* **2008**, 2149–2151.

- 16. Klement, R.; Stock, F.; Elias, H.; Paulus, H.; Pelikán, P.; Valko, M.; Mazúr. M. Copper(II) complexes with derivatives of salen and tetrahydrosalen: A spectroscopic, electrochemical and structural study. *Polyhedron* **1999**, *18*, 3617–3628.
- 17. Elias, H.; Stock, F.; Röhr, C.A. Dioxomolybdenum(VI) Complex with a new enantiomerically pure tetrahydrosalen ligand. *Acta Cryst.* **1997**, *C53*, 862–864.
- 18. Balsells, J.; Carroll, P.J.; Walsh, P.J. Achiral tetrahydrosalen ligands for the synthesis of  $C_2$ symmetric Titanium complexes: A structure and diastereoselectivity study. *Inorg. Chem.* **2001**, 40, 5568–5574.
- Hinshaw, C.J.; Peng, G.; Singh, R.; Spence, J.T.; Enemark, J.H.; Bruck, M.; Kristofzski, J.; Merbs, S.L.; Ortega, R.B.; Wexler, P.A. Molybdenum (VI)-dioxo complexes with linear and tripodal tetradentate ligands: models for the molybdenum(VI/V) centers of the molybdenum hydroxylases and related enzymes. 1. Syntheses and structures. *Inorg. Chem.* 1989, 28, 4483–4491.
- 20. Wong, Y.-L.; Yan, Y.; Chan, E.S.H.; Yang, Q.; Mak, T.C.W.; Ng, D.K.P. *Cis*-Dioxo-tungsten(VI) and -molybdenum(VI) complexes with *N2O2* tetradentate ligands: synthesis, structure, electrochemistry and oxo-transfer properties. *J. Chem. Soc.*, *Dalton Trans*. 1 **1998**, 3057–3064.
- 21. Rivera, A.; Aguilar, Z.; Clavijo, D.; Joseph-Nathan, P. Synthesis and characterization of two new 6-halosubstituted bis benzoxazines. *Anal. Quim.* **1989**, *85*, 9–10.
- Rivera, A.; Gallo, G.I.; Gayón, M.E.; Joseph-Nathan, P. 1,3-bis-(2'-hydroxybenzil)imidazolidines as novel precursors of 3,3'-ethylene-bis)-3,4-dihydro-2*H*-1,3-benzoxazine. *Synth. Commun.* 1994, 24, 2081–2089.
- Rivera, A.; Sánchez, A.; Ospina, E.; Joseph-Nathan, P. Síntesis de nuevas bis-benzoxazinas del tipo 3,3'-etilen-bis-(3,4-dihidro-6-R-2H-1,3-benzoxazina), elucidación de sus estructuras y comparación de sus espectros de RMN-1H con espectros teóricamente calculados (parte II). *Rev. Colomb. Quim.* 1985, 14, 77–80.
- García-Zarracino, R.; Ramos-Quiñones, J.; Höpfl, H. Preparation and structural characterization of six new diorganotin(IV) complexes of the R<sup>2</sup>Sn(SaleanH<sup>2</sup>) and R<sup>2</sup>Sn(SaleanH<sup>2</sup>) type (R = Me, n-Bu, Ph). *J. Organomet. Chem.* 2002, 664, 188–200.
- 25. Cardellicchio, C.; Ciccarella, G.; Naso, F.; Perna, F.; Tortorella, P. Use of readily available chiral compounds related to the Betti base in the enantioselective addition of ethylzinc to aryl aldehydes. *Tetrahedron* **1999**, *55*, 14685–14692.
- 26. Cimarelli, C.; Palmieri, G.; Volpini; E. Ready N-alkylation of enantiopure aminophenols: Synthesis of aminotertiary aminophenols. *Tetrahedron* **2001**, *57*, 6089–6096.

Sample Availability: Samples of the compounds **5a-f** and **6a-f** are available from the authors.

© 2010 by the authors; licensee MDPI, Basel, Switzerland. This article is an Open Access article distributed under the terms and conditions of the Creative Commons Attribution license (http://creativecommons.org/licenses/by/3.0/).