

Article

# **One-Pot Synthesis of Novel 2,3-Dihydro-1***H***-indazoles**

# Gary W. Breton \* and Antonio J. Lepore

Department of Chemistry, Berry College, PO Box 495016, Mount Berry, GA 30101, USA

\* Author to whom correspondence should be addressed; E-Mail: gbreton@berry.edu; Tel.: +1-706-290-2661; Fax: +1-706-238-7855.

*Received:* 8 October 2011; in revised form: 8 November 2011 / Accepted: 10 November 2011 / Published: 16 November 2011

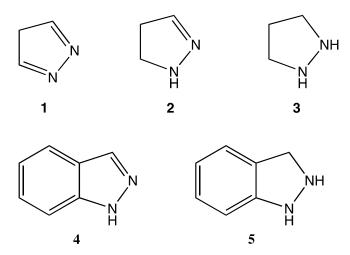
**Abstract:** A copper(I)-mediated one-pot synthesis of 2,3-dihydro-1*H*-indazole heterocycles has been developed. This synthetic route provides the desired indazoles in moderate to good yields (55%-72%) which are substantially better than those achievable with an alternative two-step reaction sequence. The reaction is tolerant of functionality on the aromatic ring.

Keywords: 2,3-dihydro-1*H*-indazole; synthesis; heterocycle; indazoles; copper coupling

# 1. Introduction

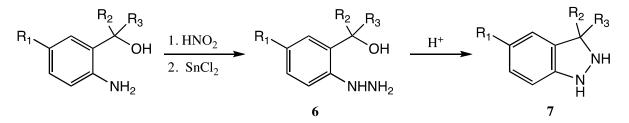
Heterocycles are important structural units found in a wide range of biologically active compounds [1]. There have been many calls for the synthesis of novel heterocyclic systems to be used as building blocks for the next generation of pharmaceuticals [1-4]. One subclass of particularly active heterocycles are those bearing 1,2-dinitrogen substitution. For example, substituted derivatives of the pyrazole (1 in Figure 1), pyrazoline (2), and pyrazolidine (3) ring systems are of pharmaceutical interest for their demonstrated antibacterial, antidepressant, and/or anti-inflammatory activities (among others) [4-6]. Additionally, the fused aromatic 1H-indazole (4) is well recognized for its antihypertensive and anticancer properties [7]. Surprisingly, however, the 2,3-dihydro-1H-indazole moiety (5 in Figure 1) remains virtually unknown and untested, despite its obvious structural similarities to both the pyrazolidine (3) and 1H-indazole (4) ring systems.

Figure 1. Structures of select 1,2-dinitrogen heterocycles.



We are aware of only a handful of studies that have addressed the synthesis of derivatives of indazoles **5** [8-13]. Zenchoff reported on their synthesis via acid-catalyzed  $S_N$ 1-type ring closure of substituted 2-hydroxymethyl phenylhydrazines **6** to form indazoles **7** (Scheme 1) [8]. Overall yields of approximately 30% were reported for the combined two-step method.

**Scheme 1.** Synthesis of substituted derivatives of 2,3-dihydro-1*H*-indazoles 7 via acid-catalyzed ring-closure.



Additionally, there have been a few studies in which formation of derivatives of indazole **5** have been observed as a result of trapping experiments on reactive intermediates [9-11]. However, other than Zenchoff's limited work, we are unaware of the development of any general routes for the synthesis of this class of heterocycles.

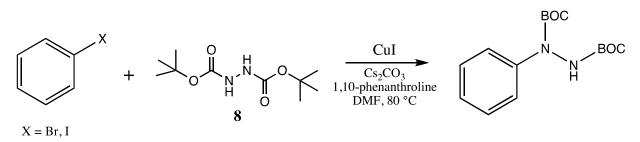
In addition to being interesting compounds in their own right, 2,3-dihydro-1*H*-indazoles **5** have also served as synthetic intermediates for their more thoroughly-studied counterparts, the 1*H*-indazoles **4** [8]. Thus, development of synthetic routes towards the synthesis of indazoles **5** similarly creates novel routes for the synthesis of indazoles **4**.

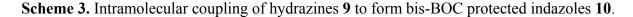
The sparse number of investigations into the synthesis of this class of heterocycles is, therefore, quite surprising given that 2,3-dihydro-1*H*-indazoles have such strong potential for biological activity and as convenient synthetic intermediates. Detailed investigations of their properties, however, demand robust synthetic methods for their preparation. Herein, we describe our initial investigations towards the synthesis of this understudied class of heterocyclic compounds.

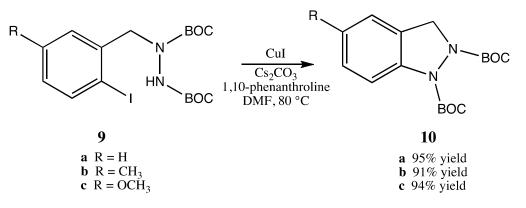
#### 2. Results and Discussion

Ullman-type copper(I)-mediated coupling of bis-BOC protected hydrazine **8** to aryl and vinyl halides in DMF using CuI, 1,10-phenanthroline and  $Cs_2CO_3$  is a well-established synthetic procedure (see Scheme 2) [14,15]. We initially envisioned the synthesis of bis-BOC protected 2,3-dihydro-1*H*-indazoles **10** via intramolecular coupling of the free N-H bond of hydrazines **9** at the iodo-substituted carbon atom to form the five-membered indazole nucleus (Scheme 3). Indeed, this proved to be an excellent method for the synthesis of substituted indazoles, providing high yields of **10** (Scheme 3).

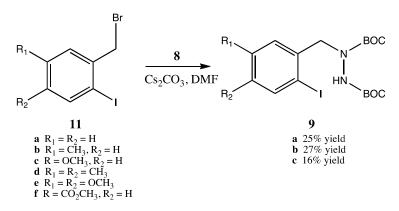
Scheme 2. Ullman-type coupling of hydrazine 8 to halogenated aromatics.







Unfortunately, however, synthesis of the required trisubstituted hydrazine starting materials **9** proved to be problematic (Scheme 4). Although we utilized reaction conditions optimized by Rasmussen for selective monoalkylation of **8** [16], only poor yields of monoalkylated product were obtained (*i.e.*, compounds **10a–c** were obtained in 25%, 27% and 16% yields, respectively). Surprisingly, bisalkylation of hydrazine **8** was the preferred reaction route. We attempted to increase the yield of monoalkylated product by increasing the amount of starting **8** relative to starting benzyl bromides **11**, but this led to difficulties in separation of the product from excess **8**. Additionally, other than **11a**, which was commercially available, the required substituted *ortho*-iodobenzyl bromides (compounds **11b–f**) needed to be synthesized from the corresponding benzylic alcohols via a two step process of iodination of the aromatic ring (silver CF<sub>3</sub>CO<sub>2</sub>Ag/I<sub>2</sub>) followed by bromination at the benzylic alcohol position (PBr<sub>3</sub>). Thus, although the intramolecular coupling reactions afforded high yields (Scheme 3), the effective yields from the synthetically expensive ortho-iodobenzyl bromides were unsatisfactorily low.



Scheme 4. Synthesis of monoalkylated bis-BOC protected hydrazines 9.

To bypass the problem of dialkylation, we considered the possibility of developing a one-pot procedure in which copper-mediated coupling of the initially formed monoalkylated hydrazines 9 to form indazoles 10 might be able to compete with the complicating dialkylation process. A mixture of 8 and *ortho*-iodobenzyl bromide 11a was added slowly, via syringe pump (over a period of 7 h), to a pre-heated stirring mixture of CuI, 1,10-phenanthroline and Cs<sub>2</sub>CO<sub>3</sub>. After 24 h, we were gratified to note that the only major product detected by TLC analysis of the crude reaction mixture was the desired indazole 10a. Reaction workup, followed by column chromatography afforded 10a in 60% yield, a substantial increase from the effective 22% yield obtained via the two-step process (*i.e.*,  $11a \rightarrow 9a \rightarrow 10a$ ) starting from the *ortho*-iodobenzyl bromide 11a. In addition, this procedure avoided the need for purification of the intermediate hydrazine 9a. Similarly, indazoles 9b and 9c were formed in 60% yields utilizing the one-pot procedure rather than the effective 25% and 15% yields, respectively, from the corresponding two-step procedures.

Given the success of this one-pot procedure, we subjected a number of substituted ortho-iodobenzyl bromides to the same reaction conditions. The yields were consistent at ~60% (Table 1), and the products were obtained in pure form following column chromatography. The reaction was tolerant of electron-donating (*i.e.*, OCH<sub>3</sub>) and electron-withdrawing (*i.e.*, CO<sub>2</sub>CH<sub>3</sub>) groups.

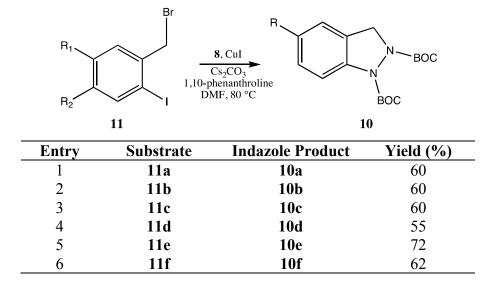


 Table 1. One-pot synthesis of substituted bis-BOC protected indazoles 10 starting from

 ortho-iodo benzylbromides 11.

# 3. Experimental

## 3.1. General

All chemicals and solvents were used as received (Aldrich, St Louis, MO, USA) Anhydrous DMF was kept under nitrogen and sealed with a septum. Column chromatography was performed using 230–400 mesh silica gel 60. NMR spectra were recorded on a Varian 60 MHz instrument in CDCl<sub>3</sub> as solvent, unless otherwise indicated, and referenced relative to TMS (0.0 PPM). Combustion analysis was performed by Micro Analysis Inc. (Wilmington, DE, USA). Other than unsubstituted 2-iodobenzyl bromide **11a**, which was commercially available (Aldrich), benzyl bromides **11b–f** were synthesized via standard aromatic iodination (I<sub>2</sub>, CF<sub>3</sub>CO<sub>2</sub>Ag) followed by bromination of the benzylic alcohol (PBr<sub>3</sub>) following procedures described in the literature [17].

# 3.2. Synthesis of Alkylated Monoalkylated Hydrazines 9a-c

Representative Procedure: Preparation of 1,2-di-tert-Butyl 1-(2-iodobenzyl)-1,2-hydrazinedicarboxylate (**9a**) To a solution of di-tert-butyl hydrazodiformate (**8**, 0.71 g, 3.06 mmol) in anhydrous DMF (15 mL) was added Cs<sub>2</sub>CO<sub>3</sub> (2 g, 2 equiv.) followed immediately by 2-iodobenzyl bromide (**11a**, 1 g, 3.37 mmol, 1.1 equiv.). The mixture was stirred for 2 h, after which time TLC indicated consumption of the bromide. The mixture was diluted with H<sub>2</sub>O (25 mL) and washed with EtOAc (3 × 25 mL). The combined EtOAc layers were backwashed with brine (3 × 25 mL), dried and concentrated. Column chromatography (SiO<sub>2</sub>, 4:1 hexanes/EtOAc as eluent) afforded 0.32 g (23% yield) of **9a** as a white solid. <sup>1</sup>H-NMR  $\delta$  7.82 (d, *J* = 7.4 Hz, 1H), 7.34–6.79 (m, 3H), 6.45 (br s, NH, 1H), 4.71 (s, 2H), 1.48 (s, 9H), 1.45 (s, 9H). <sup>13</sup>C-NMR  $\delta$  155.3, 155.0, 139.5, 139.3, 129.7, 129.1, 128.3, 99.0, 81.5, 81.1, 58.1, 28.2. Anal. Calcd. for C<sub>17</sub>H<sub>25</sub>N<sub>2</sub>O<sub>4</sub>I: C, 45.53; H, 5.62; N, 6.25; H. Found: C, 45.61; H, 5.56; N, 6.12.

*1,2-Di-tert-butyl 1-(2-iodo-5-methylbenzyl)-1,2-hydrazinedicarboxylate* (**9b**). Compound **9b** (0.46 g, 27% yield) was isolated as a white solid following the representative procedure described above starting with 2-iodo-5-methylbenzyl bromide (**11b**, 1.1 g, 3.37 mmol). <sup>1</sup>H-NMR  $\delta$  7.64 (d, *J* = 8.0 Hz, 1H), 7.10 (d, *J* = 1.7 Hz, 1H), 6.74 (dd, *J* = 8.0, 1.7 Hz, 1H), 6.67 (br s, NH, 1H), 4.67 (s, 2H), 2.27 (s, 3H), 1.48 (s, 9H), 1.44 (s, 9H). <sup>13</sup>C-NMR  $\delta$  155.1, 154.7, 138.9, 138.6, 137.8, 130.2, 129.9, 94.7, 81.1, 80.6, 57.4, 27.9, 20.7. Anal. Calcd. for C<sub>18</sub>H<sub>27</sub>N<sub>2</sub>O<sub>4</sub>I: C, 46.74; H, 5.89; N, 6.06; H. Found: C, 46.61; H, 5.84; N, 5.96.

*1,2-Di-tert-butyl 1-(2-iodo-5-methoxybenzyl)-1,2-hydrazinedicarboxylate* (**9c**). Compound **9c** (0.24 g, 16% yield) was isolated as a thick colorless liquid following the representative procedure described above starting with 2-iodo-5-methoxybenzyl bromide (11c, 1.1 g, 3.42 mmol). <sup>1</sup>H-NMR δ 7.67 (d, J = 8.7 Hz, 1H), 6.93 (d, J = 3.0 Hz, 1H), 6.55 (dd, J = 8.7, 3.0 Hz, 1H), 6.45 (br s, NH, 1H), 4.66 (s, 2H), 3.76 (s, 3H), 1.48 (s, 9H), 1.45 (s, 9H). <sup>13</sup>C-NMR δ 160.1, 155.3, 154.9, 140.3, 140.0, 115.6, 115.1, 87.1, 81.6, 81.2, 58.0, 55.3, 28.2. Anal. Calcd. for C<sub>18</sub>H<sub>27</sub>N<sub>2</sub>O<sub>5</sub>I: C, 45.18; H, 5.86; N, 5.69; H. Found: C, 43.81; H, 5.51; N, 5.55.

# 3.3. Synthesis of 1,2-Di-tert-butyl 1H-indazole-1,2-(3H)-dicarboxylates **10a–c** via Intramolecular Cyclization

Representative Procedure: Preparation of 1,2-di-tert-Butyl 5-methyl-1H-indazole-1,2-(3H)-dicarboxylate (10b). A mixture of 9b (0.31 g, 6.7 mmol), CuI (0.13 g, 1 equiv.), 1,10-phenanthroline (0.12 g, 1 equiv.) and Cs<sub>2</sub>CO<sub>3</sub> (0.33 g, 1.5 equiv.) in anhydrous DMF (5 mL) was stirred under an atmosphere of N<sub>2</sub> at 80 °C for 24 h. The solution was cooled, and filtered through a short column of Celite which was rinsed thoroughly with EtOAc (100 mL). The resulting mixture was filtered to remove an insoluble precipitate, concentrated to a thick brown oil, and subjected to column chromatography (SiO<sub>2</sub> using 4:1 hexanes/EtOAc as eluent) to afford 10b (0.20 g, 91% yield) as a thick colorless oil. <sup>1</sup>H-NMR  $\delta$  7.42 (d, *J* = 8.8 Hz, 1H), 7.10–6.99 (m, 2H), 5.18–4.45 (m, 2H), 2.32 (s, 3H), 1.56 (s, 9H), 1.50 (s, 9H). <sup>13</sup>C-NMR  $\delta$  156.4, 153.0, 138.0, 134.0, 128.3, 122.6, 115.9, 82.2, 81.9, 51.5, 28.2, 20.9. The glassy nature of this product prevented us from obtaining a satisfactory C,H,N analysis. Evidence of purity is provided by the NMR spectra given in the Supplementary Material.

*1,2-Di-tert-butyl 1H-indazole-1,2-(3H)-dicarboxylate* (**10a**). Compound **10a** (0.21 g, 95% yield) was isolated as a white solid following the representative procedure starting with **9a** (0.31 g, 0.68 mmol). <sup>1</sup>H-NMR δ 7.64–7.07 (m, 4H), 5.22–4.51 (m, 2H), 1.57 (s, 9H), 1.51 (s, 9H). <sup>13</sup>C-NMR δ 156.4, 152.8, 140.2, 128.2, 127.8, 124.2, 122.0, 116.1, 82.4, 82.0, 51.6, 28.2. Anal. Calcd. for  $C_{17}H_{24}N_2O_4$ : C, 63.72; H, 7.55; N, 8.75; H. Found: C, 63.81; H, 7.56; N, 8.56.

*1,2-Di-tert-butyl 5-methoxy-1H-indazole-1,2-(3H)-dicarboxylate* (**10c**). Compound **10c** (0.11 g, 94% yield) was isolated as a white solid following the representative procedure starting with **9c** (0.16 g, 0.34 mmol). <sup>1</sup>H-NMR  $\delta$  7.51–7.35 (m, 1H), 6.88–6.73 (m, 2H), 5.15–4.46 (m, 2H), 3.78 (s, 3H), 1.56 (s, 9H), 1.51 (s, 9H). <sup>13</sup>C-NMR  $\delta$  157.1, 156.3, 153.2, 133.8, 129.6, 116.9, 113.0, 108.0, 82.1, 81.8, 55.6, 51.6, 28.2. Anal. Calcd. for C<sub>18</sub>H<sub>26</sub>N<sub>2</sub>O<sub>5</sub>: C, 61.68; H, 7.48; N, 8.00; H. Found: C, 61.70; H, 7.47; N, 7.87.

# 3.4. Synthesis of 1,2-Di-tert-butyl 1H-indazole-1,2-(3H)-dicarboxylates 10a-f via the One-Pot Procedure

Representative Procedure: Preparation of 1,2-di-tert-Butyl 5-methoxy-1H-indazole-1,2-(3H)-dicarboxylate (10c). To a stirring mixture of CuI (0.58 g, 1 equiv.), 1,10-phenanthroline (0.55 g, 1 equiv.) and  $Cs_2CO_3$  (2 g, 2 equiv.) in anhydrous DMF (10 mL) under N<sub>2</sub> preheated to 80 °C a solution of 2-iodo-5-methoxybenzyl bromide 11c (1 g, 3.06 mmol) and di-*tert*-butyl hydrazodiformate (8, 1.06 g, 1.5 equiv.) in anhydrous DMF (7 mL) was added via syringe pump at a rate of 1 mL/h. The entire reaction (including injection time) was allowed to proceed for 24 h, after which time it was cooled and filtered through a short column of Celite which was rinsed thoroughly with EtOAc (150 mL). The resulting EtOAc mixture was filtered to remove an insoluble precipitate, concentrated to a thick brown oil, and subjected to column chromatography (SiO<sub>2</sub> using 4:1 hexanes/EtOAc as eluent) to afford 0.64 g (60% yield) of 10c as a white crystalline solid. *1,2-Di-tert-butyl 1H-indazole-1,2-(3H)-dicarboxylate* (**10a**). Compound **10a** (0.97 g, 60% yield) was isolated as a white solid following the representative procedure starting with 2-iodobenzyl bromide (**11a**, 1.50 g, 5.05 mmol).

*1,2-Di-tert-butyl 5-methyl-1H-indazole-1,2-(3H)-dicarboxylate* (10b). Compound 10b (0.65 g, 60% yield) was isolated as a thick colorless liquid following the representative procedure starting with 2-iodo-5-methylbenzyl bromide (11b, 1.0 g, 3.22 mmol).

*1,2-Di-tert-butyl* 5,6-*dimethyl-1H-indazole-1,2-(3H)-dicarboxylate* (**10d**). Compound **10d** (0.59 g, 55% yield) was isolated as a thick colorless liquid following the representative procedure starting with 2-iodo-4,5-dimethylbenzyl bromide (11d, 1.0 g, 3.10 mmol). <sup>1</sup>H-NMR  $\delta$  7.36 (s, 1H), 6.96 (s, 1H), 5.16–4.43 (m, 2H), 2.27 (s, 3H), 2.23 (s, 3H), 1.57 (s, 9H), 1.50 (s, 9H). <sup>13</sup>C-NMR  $\delta$  156.5, 153.1, 138.4, 136.0, 132.4, 125.6, 122.9, 117.2, 82.0, 81.7, 51.5, 28.2, 20.1, 19.4. The glassy nature of this product prevented us from obtaining a satisfactory C,H,N analysis. Evidence of purity is provided by the NMR spectra given in the Supplementary Material.

*1,2-Di-tert-butyl* 5,6-dimethoxy-1H-indazole-1,2-(3H)-dicarboxylate (**10e**). Compound **10e** (0.85 g, 72% yield) was isolated as a thick colorless liquid following the representative procedure starting with 2-iodo-4,5-dimethoxybenzyl bromide (**11e**, 1.1 g, 3.01 mmol). <sup>1</sup>H-NMR  $\delta$  7.36, 7.21 (s, 1H), 6.75 (s, 1H), 5.15-4.47 (m, 2H), 3.90 (s, 3H), 3.85 (s, 3H), 1.57 (s, 9H), 1.51 (s, 9H). <sup>13</sup>C-NMR  $\delta$  156.5, 153.2, 149.0, 146.7, 134.0, 119.0, 105.9, 101.4, 82.1, 81.8, 56.5, 56.1, 51.8, 28.2. The glassy nature of this product prevented us from obtaining a satisfactory C,H,N analysis. Evidence of purity is provided by the NMR spectra given in the Supplementary Material.

*1,2-Di-tert-butyl 5-carbomethoxy-1H-indazole-1,2-(3H)-dicarboxylate* (**10f**). Compound **10f** (0.43 g, 62% yield) was isolated as a thick colorless liquid following the representative procedure starting with 2-iodo-5-carbomethoxybenzyl bromide (**11f**, 0.65 g, 1.83 mmol). <sup>1</sup>H-NMR  $\delta$  8.08-7.89 (m, 2H), 7.55 (d, *J* = 8.3Hz, 1H), 5.02–4.75 (m, 2H), 3.90 (s, 3H), 1.58 (s, 9H), 1.51 (s, 9H). <sup>13</sup>C-NMR  $\delta$  166.3, 156.3, 151.9, 143.8, 130.3, 128.4, 126.1, 123.7, 115.2, 83.0, 82.4, 52.0, 51.5, 28.1. Anal. Calcd. for C<sub>19</sub>H<sub>26</sub>N<sub>2</sub>O<sub>6</sub>: C, 60.29; H, 6.93; N, 7.41; H. Found: C, 60.35; H, 6.96; N, 7.15.

# 4. Conclusions

In summary, a convenient synthesis of substituted 2,3-dihydro-1*H*-indazoles has been developed. This one-pot procedure provides indazoles at considerably higher yields than the corresponding twostep process. This constitutes one of the first general synthetic methods for this class of heterocyclic compounds.

# **Supplementary Materials**

Supplementary Materials can be accessed on: http://www.mdpi.com/1420-3049/16/11/9553/s1.

### Acknowledgements

We thank Berry College for providing generous support of this research through the Faculty Development Grant program.

## **References and Notes**

- 1. Quin, L.D.; Tyrell, J. Fundamentals of Heterocyclic Chemistry; Wiley: New York, NY, USA, 2010.
- 2. Pitt, W.R.; Parry, D.M.; Perry, B.G.; Groom, C.R. Heteroaromatic rings of the future. J. Med. Chem. 2009, 52, 2952-2963.
- 3. Dudnik, A.S.; Chernyak, N.; Gevorgyan, V. Copper-, silver-, and gold-catalyzed migratory cycloisomerizations leading to heterocyclic five-membered rings *Aldrichim. Acta* **2010**, *43*, 37-46 and references therein.
- 4. de los Santos, J.M.; Lopez, Y.; Aparicio, D.; Palacios, F. A convenient synthesis of substituted pyrazolidines and azaproline derivatives through highly regio- and diastereoselective reduction of 2-pyrazolines. *J. Org. Chem.* **2008**, *73*, 550-557 and references therein.
- 5. Kerr, M.A.; Lebold, T.P. Stereodivergent synthesis of fused bicyclopyrazolidines: Access to pyrazolines and pyrrolidines. *Org. Lett.* **2009**, *11*, 4354-4357 and references therein.
- 6. Li, J.-T.; Zhang, X.-H.; Lin, Z.-P. An improved synthesis of 1,3,5-triaryl-2-pyrazolines in acetic acid aqueous solution under ultrasound irradiation. *Bielstein J. Org. Chem.* **2007**, *3*, 13.
- 7. Thangadurai, A.; Minu, M.; Wakode, S.; Agrawal, S.; Naraimhan, B. Indazole: A medicinally important heterocyclic moiety. *Med. Chem. Res.* **2011**, doi:10.1007/s00044-011-9631-3.
- 8. Zenchoff, G.S.; Walser, A.; Fryer, R.I. The synthesis of indazoles via 2,3-dihydroindazoles. *J. Heterocycl. Chem.* **1976**, *13*, 33-39.
- 9. Schmidt, A.; Snovydovych, B.; Hemmen, S. *N*-Heterocyclic carbene induced cycloaddition reactions of indazoles with acetylenes to form a new ring system. *Eur. J. Org. Chem.* **2008**, 4313-4319.
- Schmidt, A.; Habeck, T.; Snovydovych, B.; Eisfeld, W. Addition reactions and redox esterifications of carbonyl compounds by *N*-heterocyclic carbenes of indazoles. *Org. Lett.* 2007, *9*, 3515-3518.
- 11. Halton, B.; Russell, S.G.G. Studies in the cycloproparene series: Cycloaddition reactions with 1,3-diphenylisobenzofuran. *Aust. J. Chem.* **1990**, *43*, 2099-2105.
- 12. Uff, B.C.; Ho, Y.-P.; Brown, D.S.; Fisher, I.; Popp, F.D.; Kant, J. Reissert compound formation with fused five-membered ring heterocycles. J. Chem. Res. (Synopses) **1989**, 346-347.
- 13. Uff, B.C.; Ho, Y-P.; Popp, F.D. Benzologous reissert compound formation from 2-methylindazole. *Syn. Commun.* **1989**, *19*, 1239-1245.
- 14. Kim, K.-Y.; Shin, J.-T.; Lee, K.-S.; Cho, C.-G. Cu(I) mediated one-pot synthesis of azobenzenes from bis-Boc aryl hydrazines and aryl halides. *Tetrahedron Lett.* **2004**, *45*, 117-120.
- 15. Rivero, M.R.; Buchwald, S.L. Copper-catalyzed vinylation of hydrazides. A regioselective entry to highly substituted pyrroles. *Org. Lett.* **2007**, *9*, 973-976.
- Rasmussen, L.K. Facile Synthesis of mono-, di-, and trisubstituted alpha-unbranched hydrazines. J. Org. Chem. 2006, 71, 3627-3629.

17. Ruiz, J.; Ardeo, A.; Ignacio, R.; Sotomayor, N.; Lete, E. An efficient entry to pyrrolo[1,2-b] isoquinolines and related systems through Parham cyclisation. *Tetrahedron* **2005**, *61*, 3311-3324.

Sample Availability: Samples of the compounds **10a–f** are available from the authors.

 $\bigcirc$  2011 by the authors; licensee MDPI, Basel, Switzerland. This article is an open access article distributed under the terms and conditions of the Creative Commons Attribution license (http://creativecommons.org/licenses/by/3.0/).