OPEN ACCESS **MOLECULES** ISSN 1420-3049 www.mdpi.com/journal/molecules

Review

Chemistry of Fullerene Epoxides: Synthesis, Structure, and Nucleophilic Substitution-Addition Reactivity

Yusuke Tajima^{1,2,*}, Kazumasa Takeshi², Yasuo Shigemitsu³ and Youhei Numata⁴

- ¹ Organic Optoelectronics Laboratory, RIKEN, 2-1 Hirosawa, Wako, Saitama 351-0198, Japan
- ² Graduate School of Science and Engineering, Saitama University, 255 Shimoohkubo, Saitama 338-8570, Japan
- ³ FLOX Corporation, 2-3-13 Minami, Wako, Saitama 351-0104, Japan
- ⁴ Photovoltaic Materials Unit, National Institute for Materials Science, 1-2-1 Sengen, Tsukuba, Ibaraki 305-0047, Japan
- * Author to whom correspondence should be addressed; E-Mail: tajima@riken.jp; Tel.: +81-48-467-5499; Fax: +81-48-467-5689.

Received: 28 March 2012; in revised form: 14 May 2012 / Accepted: 16 May 2012 / Published: 25 May 2012

Abstract: Fullerene epoxides, C60On, having epoxide groups directly attached to the fullerene cage, constitute an interesting class of fullerene derivatives. In particular, the chemical transformations of fullerene epoxides are expected to play an important role in the development of functionalized fullerenes. This is because such transformations can readily afford a variety of mono- or polyfunctionalized fullerene derivatives while conserving the epoxy ring arrangement on the fullerene surface, as seen in representative regioisomeric fullerene polyepoxides. The first part of this review addresses the synthesis and structural characterization of fullerene epoxides. The formation of fullerene epoxides through different oxidation reactions is then explored. Adequate characterization of the isolated fullerene epoxides was achieved by concerted use of NMR and LC-MS techniques. The second part of this review addresses the substitution of fullerene epoxides in the presence of a Lewis acid catalyst. Most major substitution products have been isolated as pure compounds and their structures established through spectroscopic methods. The correlation between the structure of the substitution product and the oxygenation pattern of the starting materials allows elucidation of the mechanistic features of this transformation. This approach promises to lead to rigorous regioselective production of various fullerene derivatives for a wide range of applications.

Keywords: fullerene; epoxidation; regioselectivity; nucleophilic substitution; Lewis acid

1. Introduction

Since the first detection of fullerene epoxides via mass spectrometry in a fullerene mixture generated by the arc discharge of graphite in 1991, many studies on fullerene oxides have been performed for the purpose of developing new materials. The epoxidation of fullerene can proceed readily in the presence of oxidants such as ozone [1], organic peroxide [2], dimethyldioxirane [3], methyltrioxorhenium-hydrogen peroxide [4], and cytochrome P450 [5]. Under several circumstances, in different oxidations fullerene C_{60} has been shown to give higher oxides ($C_{60}O_n$, $n \ge 2$) that possess only a few regioisomers. For instance, although there are indeed eight possible regioisomers of $C_{60}O_2$ and 43 isomers of $C_{60}O_3$ given the multiple reaction sites available on the C_{60} cage [6], the actual products of most oxidations are only two isomers of $C_{60}O_2$ and three isomers of $C_{60}O_3$. However, few $C_{60}O_n$ isomers have been isolated and identified thus far, and experimental data on the regioselective epoxidation of C_{60} are also scarce.

Meanwhile, the structures of $C_{60}O_n$ isomers were first studied theoretically on the basis of the thermodynamic stability of ground state molecules and on the dynamic behavior of the molecules via the transition states. Those results regarding the structures of $C_{60}O$ and the predominant isomers of $C_{60}O_2$ can explain these experimental observations. Manoharan showed computationally that multiple epoxidations of C_{60} preferentially proceeds at the adjacent rather than distant double bonds of the existing epoxide group, and predicted that multiple epoxidations should occur on one benzenoid ring of C_{60} to form the $C_{60}O_3$ isomer with C_{3v} symmetry. Feng *et al.* studied three isomers of $C_{60}O_3$ by using the semiempirical quantum mechanical INDO method, and predicted that the three types of $C_{60}O_3$ isomers with C_{3v} , C_s and C_2 symmetries, respectively, should be very stable, and reported their calculated electronic spectra [7]. Curry *et al.* predicted that the three lowest-energy isomers (C_{3v} , C_s and C_2) of $C_{60}O_3$ should exist in equilibrium at room temperature by using a modified and extended Hűckel method [8].

Previously, we found three types of $C_{60}O_3$ isomers in a reaction solution of C_{60} with *m*-CPBA by means of a chromatographic technique involving the use of two different columns [9]. Electronic spectroscopy and mass-spectroscopy examinations of these isomers were mostly consistent with the calculated results by Feng *et al.* However, the precise structures of these isomers could not be confirmed by ¹³C-NMR and X-ray studies, which are unavailable due to the low solubility and poor crystallinity. We carried out measurements of FT-IR and ¹³C-NMR spectra precisely after the isolation and further purification of two types of $C_{60}O_2$ isomers and three types of $C_{60}O_3$ isomers. Simultaneously, we demonstrated experimentally the regioselectivity of the epoxidation of C_{60} by means of the identification of products from each oxidation of the isolated isomers.

Fullerene epoxides exhibit interesting properties applicable to new materials development. However, the chemical transformations of fullerene epoxides have been studied sparingly, despite the general recognition that they could serve as convenient starting materials for the synthesis of functionalized fullerene derivatives [10]. We first succeeded in converting fullerene epoxide stoichiometrically into a 1,3-dioxolane derivative [11]. Reaction of $C_{60}O$ with benzaldehyde in the presence of a Lewis acid led to the formation of a 1,3-dioxolane derivative of C_{60} in high yield. This implies the possibility of other nucleophilic substitutions of the epoxy rings on a fullerene cage. The chemical transformation of fullerene epoxide is expected to play an important role in the development of functionalized fullerene, because such transformations can readily afford a variety of mono- or polyfunctionalized fullerene derivatives, such as regioisomeric fullerene polyepoxides, while conserving the epoxy ring arrangement on the fullerene surface. The recent development of large-scale production techniques for fullerene derivatives by means of efficient chemical transformation of regioisomerically pure fullerene polyepoxides. Then, we also achieved the efficient formation of fullerene derivatives from $C_{60}O$ with aromatic nucleophilic compounds by Lewis acid-assisted nucleophilic substitution of the epoxy ring. The direct substitution of epoxide oxygen atoms on the fullerene epoxide advantageous synthetic methodology we report here—provides highly regioselective access to a variety of fullerene adducts.

2. Epoxidation of Fullerene C₆₀ and Their Regioisomeric Structure

The epoxidation of C_{60} generally affords the higher fullerene epoxides ($C_{60}O_n$, $n \ge 2$), which have only a few types of regioisomers. For instance, the epoxidation of C_{60} with *m*-chloroperoxybenzoic acid (*m*-CPBA) forms a few $C_{60}O_2$ regioisomers (see Figure 1 for positional notation of $C_{60}O$) that can be separated into two fractions by high-performance liquid chromatography (HPLC) (peaks *A* or *B* in Figure 2), although from the standpoint of the multiple reacting sites available on a C_{60} cage there are eight possible regioisomers of $C_{60}O_2$ [6]. A major $C_{60}O_2$ fraction is known to be composed of only one isomer with both oxygen atoms positioned over 6:6 ring junctions on a common six-membered ring of the carbon cage, namely the *cis-1* adduct [5]. Meanwhile, a minor fraction of $C_{60}O_2$ has been considered to contain more than one isomer [13]. These isomers could not be separated by any HPLC column and their precise structures have hardly been ascertained by ¹³C-NMR or X-ray studies because of the low yield and the non-crystalline nature of the products.

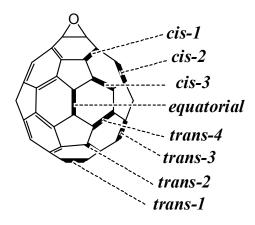
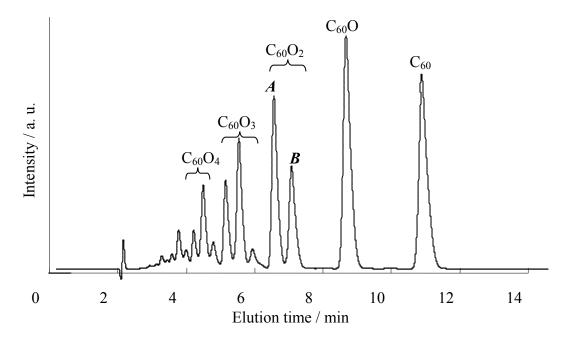


Figure 1. Positional notation of the fullerene epoxide, $C_{60}O$.

Figure 2. HPLC reversible-phase chromatograms (Develosil C30 RPFULLERENE, 34:66 acetonitrile/toluene, 335 nm detection) for reaction mixtures resulting from the *m*-CPBA of C_{60} (in toluene, 80 °C, 30 min).



The splitting pattern of each fraction in HPLC varies with both the position of the epoxy group on the C_{60} cage and its structural symmetry. A detailed comparison of these patterns is informative in relation to the structure of existing $C_{60}O_2$ isomers. In order to explain the isomeric structure of the preferentially formed $C_{60}O_2$, we also performed calculation of the static reaction index of oxygen addition sites on the C_{60} cage, and compared the experimental observations with the calculated results [14].

In the past, the structure of $C_{60}O_n$ isomers was studied on the basis of the thermodynamic stability of ground state molecules and the dynamic behavior of the molecules via the transition states. The results of these studies can explain the experimental observations regarding the structures of $C_{60}O$ and the predominant isomer of $C_{60}O_2$. Manoharan demonstrated computationally that the multiple epoxidations of C_{60} preferentially proceeds at the adjacent rather than distant double bonds of the existing epoxide group [15]. By using a modified extended Hűckel method, Curry *et al.* also correctly predicted for $C_{60}O_2$ that the *cis-1* adduct has exceptionally low energy compared to the next stable isomers [8]. Feng *et al.* studied the possible structure of $C_{60}O_2$ isomers by using the semiempirical quantum mechanical INDO method, and showed that three types of $C_{60}O_2$ with the regioisomeric structures of *cis-1*, *cis-2*, and *trans-4* adduct, respectively, should be very stable [7]. A more detailed theoretical elucidation of the regioselective epoxidation on fullerene, however, is required to provide information concerning the possible structures of other experimentally obtained $C_{60}O_2$ isomers.

The reactivity for regioselective epoxidation on fullerene is assumed to be predicted by calculating the static reaction index for addition sites. On the basis of theoretical studies on the epoxidation of alkenes with peroxide [16,17], we hypothesized that the reaction index should fall between fullerene and *m*-CPBA. The electrophilicity of peroxide was attributed to its relatively weak O-O bond, which can provide an empty σ^* orbital that can mix with the nucleophilic π -bond of fullerene. The electrophilic oxygen tends to attack the bonds with a high electron density. In the same manner, the

epoxidation of fullerene by the electrophilic oxygen of *m*-CPBA is likely to occur on electron rich double bonds. Thus the electron density of a bond is expected to give a good index of a probable reaction site. A similar calculation has been reported for the first oxygen addition sites on fullerenes [18].

Since the epoxidation of fullerene is a step-wise reaction, the yield for $C_{60}O_n$ ($n \ge 2$) can be calculated by considering the yield of the parent isomer $C_{60}O_{n-1}$. The electron density of a bond has been determined by semiempirical molecular orbital calculations (PM3). The yield of the *j*-th isomer of $C_{60}O_n$, $Y_{(n,j)}$, can then be determined by the summation of the product of the yield of *i*- $C_{60}O_{n-1}$, $Y_{(n-1,i)}$, and the branching probability from *i*- $C_{60}O_{n-1}$ to *j*- $C_{60}O_n$, $p_{(i,j)}$ as follows:

$$Y_{(n,j)} = \sum_{i=1}^{m} Y_{(n-1,i)} p_{(i,j)}$$
(1)

where *m* denotes the number of the parent isomer. If the branching probability increases linearly with the difference in electron density, $p_{(i,j)}$ is defined by utilizing the difference between the electron density of the bond of the addition site and the minimum electron density of the bond that undergoes epoxidation as follows:

$$p_{(i,j)} = \frac{N_j(\rho_j - c)}{\sum_{k=1}^{l} N_k(\rho_k - c)}$$
(2)

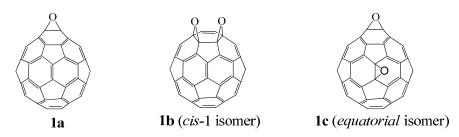
where ρ_j and N_j denotes the electron density of the bond of the addition site *j*, and the number of the symmetrically equivalent bond of *j*, respectively. The constant *c* is the minimum electron density that undergoes epoxidation. The variables *l* denotes the number of equivalent bonds of the possible addition sites.

Table 1 shows the calculated yield for the $C_{60}O_2$ isomers, and the candidates for the dominant isomers based on the calculated yield. The *cis-1* adduct overwhelmingly dominated the other isomers. The next dominant isomer of $C_{60}O_2$ was predicted to be the *equatorial* adduct. The structure of the predominant isomer, the *cis-1* adduct (**1b** in Figure 3), agreed with the structure actually confirmed by X-ray analysis [2], whereas the next dominant isomer is differed from a previous suggestion [1] that the $C_{60}O_2$ isomers in fraction **B** are probably the *cis-2* or *trans-4* adducts. From both our experiment and calculations, at a minimum, we expect that the main product in fraction **B** is not the *trans-1* but rather the *equatorial* adduct of $C_{60}O_2$ (**1c** in Figure 3).

Table 1. Calculated percentage yield and point group of constitutional isomers of diepoxidized fullerene $C_{60}O_2$.

Structure	Symmetry	Yield / %
cis-1	$C_{ m s}$	88
equatorial	$C_{ m s}$	12
trans-4	$C_{ m s}$	<0
trans-2	C_2	<0
trans-1	D_{2h}	<0

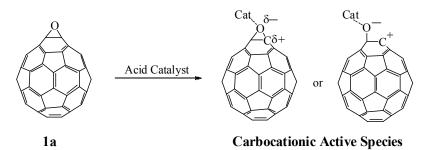
Figure 3. Fullerene mono-epoxide and regioisomeric di-epoxides isolated by means of preparative HPLC from a mixture of $C_{60}(O)_n$.



3. Lewis Acid-Assisted Reaction of Fullerene Epoxides with Nucleophiles

Epoxides are well-known to undergo heterolytic C-O bond cleavage in the presence of an acid catalyst to generate active carbocationic species for further reactions with nucleophiles. These active species react with various types of nucleophile such as carbonyl compounds, alcohols, and amines to afford 1,3-dioxolanes, 1,2-hydroxyethers, and 1,2-aminoalcohols, respectively. We have studied the reaction of fullerene epoxide 1a with various nucleophiles in the presence of a Lewis acid. Reaction with a carbonyl compound led to the formation of a 1,3-dioxolane derivative in high yield; interestingly, reaction with a phenol or aniline derivative afforded an O- or N-heterocycle-fused fullerene derivative. These reactions are considered to proceed via a nucleophilic reaction on the carbocationic active species generated on the carbon atom of fullerene epoxide 1a (Scheme 1). The formation of the heterocycle-fused fullerene derivative can be accounted for by the ring closure reaction induced by intramolecular dehydration of the initially formed 1,2-substituted product. In contrast, a Lewis acid-assisted nucleophilic reaction of C₆₀O with an aromatic nucleophile such as toluene gave a 1,4-bisadduct. Application of these reactions to a regioisomeric fullerene polyepoxide would provide a convenient synthetic route to a variety of polyfunctionalized fullerene derivatives with a regioisometrically pure structure. These chemical transformations of fullerene epoxides are expected to play an important role in the development of functionalized fullerene cages. In this section, we review our recent progress in the work on the acid-assisted reaction of fullerene epoxides with various types of nucleophile.

Scheme 1. Generation of active carbocationic species from 1a in the presence of an acid catalyst.

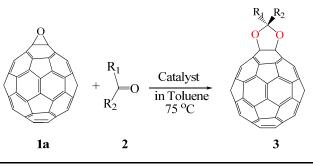


3.1. Acetalization of Fullerene Epoxides

Several methods have been reported for the preparation of fullerene-fused 1,3-dioxolane derivatives, such as the reactions of C_{60} fullerene with dioxiranes [3], acyl hypohalogenites [19], and

diacyl peroxides [20], or the reaction of C_{60} fullerene with a sodium alkoxide in the presence of air [21]. However, all of these reactions afforded fullerene-fused 1,3-dioxolane derivatives in only low to moderate yields, (*i.e.*, <50%). As described in the previous section, we recently developed a preparative HPLC isolation method for some regioisomeric fullerene epoxides (Figure 3) [7]. Isolation of these epoxides prompted us to employ them as a starting material for efficient synthesis of fullerene-fused 1,3-dioxolane derivatives. We have found that the acetalization reactions of fullerene epoxide **1a** with various carbonyl compounds occur in the presence of a Lewis acid catalyst, an ionexchange resin such as Amberlite, and a clay mineral such as montmorillonite to afford the corresponding 1,3-dioxolane derivatives in very high yields (Table 2) [9,22].

Table 2. Acetalization of fullerene epoxide **1a** with carbonyl compound in the presence of an acid catalyst.



1	$R_1=H, R_2=$			
		H ₃ co $ C - N$ SBF_6^{Θ} 4a (0.29)	60 min	92
2	R ₁ =H, R ₂ =	H ₃ CO- $H_{CH_3}^{NC}$ SBF ₆ ^{Θ} 4b (0.28)	90 min	91
3	$R_1=H, R_2=$ <i>n</i> -BuO	4a (0.29)	60 min	95
4	$R_1 = H_2 R_2 = n C_6 H_{13} O$	4b (0.28)	4.5 h	88
5	$R_1=H, R_2=$	BF ₃ ·Et ₂ O (one drop)	60 min	89
6	$R_1 = H, R_2 = H_3 CO$	Amberlyst 15 [®] (268 mg/0.02 mmol)	3 h	96
7	$R_1=H, R_2=$	Montmorillonite (250 mg/0.02 mmol)	4 h reflux	60
8	$R_1 = CH_3, R_2 = $	4a (0.27)	30 min	45
9	R ₁ =CH ₃ , R ₂ =C ₂ H ₅	4a (0.27)	30 min	44
10	Cyclohexanone	Amberlyst 15 [®] (250 mg/0.02 mmol)	65 °C, 5 h in benzene	60
11	γ-Butyrolactone	BF_3 ·Et ₂ O (one drop)	3 h in benzene	75

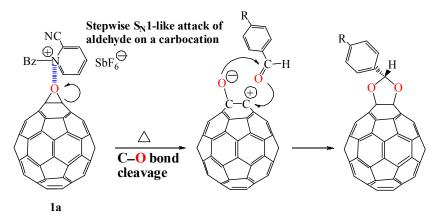
^a Isolated yield.

The reaction of a toluene solution of fullerene epoxide 1a with excess amounts (200 equiv.) of a benzaldehyde derivative at 75 °C in the presence of a Lewis acid catalyst led to the formation of 1,3-dioxolane 3 in very high yield. Table 2 also shows that a similar acetalization of 1a with other

ketone compounds such as acetophenone, methyl ethyl ketone or cyclohexanone took place to give the corresponding 1,3-dioxolanes in moderate yields. Furthermore, a similar reaction of **1a** with γ -butyrolactone in benzene afforded an ortho-ester type 1,3-dioxolane derivative in high yield, although in toluene, it resulted in the formation of a 1,4-addition product of toluene to **1a**. This fact suggests that the nucleophilicity of a carbonyl group of an ester compound is not as strong as that of an aldehyde or a ketone, such that toluene instead acts preferentially as a nucleophile to the carbocationic species to yield a 1,4-addition product (1,4-bis(p-tolyl)-1,4-dihydro[60]fullerene). The Lewis acid catalyzed 1,4-addition reaction of aromatic nucleophiles to **1a** will be discussed in Section 3.2. Recently Gan and Zhang *et al.* reported that a Lewis acid such as BF₃·Et₂O catalyzes the acetalization reaction of the fullerene epoxide bearing *t*-butylperoxo groups to yield the corresponding 1,3-dioxolane derivatives in moderate yields [23].

An epoxy ring is known to undergo a Lewis acid catalyzed acetalization to afford 1,3-dioxolane [24–26]. Generally the acetalization is assumed to follow a concerted S_N2-like mechanism involving backside attack of a carbonyl oxygen on an epoxide carbon followed by rotation of the C-C bond of the epoxide and then the second C–O bond formation to produce a 1,3-dioxolane [26]. However, such a backside attack on a fullerene epoxide is not expected to occur owing to occupation of the entire side opposite the epoxy ring by the fullerene cage. According to this view, an acetalization of a fullerene epoxide is not expected to occur unless an alternative mechanism is involved in a front side attack of a carbonyl compound on the epoxy ring of the fullerene epoxide. The acetalization reaction of fullerene epoxide 1a with benzaldehyde at 75 °C for 1 d did not proceed at all in the absence of a Lewis acid and resulted in the complete recovery of 1a. This result suggests that the Lewis acid catalyzes the acetalization reaction to proceed by a stepwise S_N1-like mechanism (Scheme 2). A Lewis acid induces a catalytic C–O bond cleavage of the epoxy ring to generate a carbocation on the carbon atom of the fullerene moiety. This is followed by nucleophilic attack of a carbonyl compound on the carbocation. An energetically unfavorable S_N1-like attack of a carbonyl compound on the carbocation from the fullerene surface would be forced to occur with the requirement of relatively high activation energy for the C–O bond cleavage of the epoxy ring.

Scheme 2. Stepwise S_N1-like acetalization of fullerene epoxide 1a with benzaldehyde derivative.



The activation energy for the reaction of **1a** with benzaldehyde was determined to be 112.7 kJ·mol⁻¹ from the Arrhenius plots of ln k *vs.* 1/T, where k is the pseudo-first order rate constant and T is the reaction temperature. Based on the activation energy determined, the rate constant at room temperature

(293 K) can be calculated to be $9.5 \times 10^{-7} \text{ s}^{-1}$, which is more than 10^3 times smaller than that at 75 °C (k = $1.43 \times 10^{-3} \text{ s}^{-1}$). Therefore, that the Lewis acid catalyzed acetalization of **1a** with benzaldehyde did not occur at room temperature is unsurprising, although a similar acetalization of oxiranes such as but-2-ene epoxide or styrene oxide readily proceeds at room temperature and even at 0 °C to yield 1,3-dioxolanes according to an energetically favorable S_N2-like mechanism [24–26].

The application of the above acetalization reaction to the regioisomerically pure fullerene di-epoxide **1b** (*cis*-isomer) or **1c** (*equatorial* isomer) would lead to chemical transformation of the two epoxy rings while conserving their arrangement on the fullerene cage. Under reaction conditions similar to those for mono-epoxide **1a**, the fullerene di-epoxides **1b** and **1c** were also subjected to acetalization with benzaldehyde derivatives to give bis-1,3-dioxolanes **5a** and **5b**, respectively in high yields (Table 3) [9,21]. The visible absorption spectra of **5a** and **5b** show the bands characteristic to those of the di-epoxides **1b** and **1c**, respectively, that is, **5a** showed a sharp band at 423 nm, which is the characteristic band for the *cis*-isomer **1b** [11,15]. This fact suggests that during the acetalization reaction, no migration of the carbocation on the fullerene moiety occurs and that the acetalization reaction of the fullerene di-epoxide proceeds while the rearrangement of the two epoxy rings on the fullerene cage is conserved.

Table 3. Acetalization of fullerene epoxide **1b** or **1c** with benzaldehyde derivatives **2** in the presence of pyridinium salt **4a** or **4b** shown in Table 2.

 R_3

	$C_{60}O_2 + H_{R_3}$ 1b (cis-1) 1c (equatorial) 2	$\begin{array}{c} 4a \text{ or } 4b \\ \hline \text{Toluene} \\ 75 ^{\circ}\text{C}, 3 \text{ h} \end{array} \xrightarrow{H} \\ \hline 5a (cis-\text{isomer}) \\ \hline 5b (eisting a bound of the second $	H O O H H H H H H H H
Epoxide	2	Catalyst (equiv.)	Yield of 5 / %
1b	R ₃ = H	H ₃ CO $ C - N$ SBF_6° 4b (0.28)	5a ($R_3 = H$), 92
1b	$R_3 = n$ -BuO	H ₂ co $-C - N$ SBF ₆ ^{Θ} 4a (0.29)	5a (R ₃ = <i>n</i> -BuO), 91
1c	$R_3 = H$	4b (0.28 equiv.)	5b ($R_3 = H$), 76
1c	$R_3 = n$ -BuO	4a (0.27 equiv.)	5b ($R_3 = n$ -BuO), 73
1c	$\mathbf{R}_3 = n \cdot \mathbf{C}_3 \mathbf{H}_7$	4a (0.27 equiv.)	5b ($R_3 = n - C_3 H_7$), 82

The ¹H-NMR spectrum of **5a** ($R_3 = n$ -BuO) showed the two unequivalent acetal methine protons of equal intensity. In addition, it showed two sets of four phenyl protons and nine *n*-butoxy protons, also of equal intensity. Thus, the ¹H-NMR spectrum of **5a** clearly demonstrates that the two phenyl groups are unsymmetrically disposed with respect to the fullerene moiety. The ¹³C-NMR spectrum of **5a**

showed 51 signals for the fullerene sp^2 carbons, indicating a lack of symmetry of the fullerene cage. Based on the above NMR analysis, *bis*-1,3-dioxolane **5a** is confirmed to have the structure of the stereoisomer depicted in Table 3. However, the configuration of the two phenyl groups in **5b** remains undetermined because no definitive information suggesting their configuration could be obtained from the ¹H-NMR spectra of **5b**. We assume that **5b** is likely to be a mixture of two stereoisomers.

The fullerene di-epoxide **1b** (*cis*-isomer) or **1c** (*equatorial* isomer) also reacts with a ketone compound such as cyclohexanone in the presence of a Lewis acid catalyst or Amberlyst $15^{\text{®}}$ to yield the corresponding *bis*-1,3-dioxolane derivative in moderate yields (50–70%) [27]. These acetalization reactions are presumed to proceed with conservation of their arrangement on the fullerene cage.

The present work has clearly shown that the epoxy moiety of fullerene epoxides can be readily converted to 1,3-dioxolane derivatives in high yield by treatment with a carbonyl compound in the presence of a Lewis acid, ion-exchange resin or clay mineral. The acetalization reaction proceeds by a stepwise S_N 1-like mechanism which involves the nucleophilic attack of a carbonyl moiety at the carbocationic active species generated on the carbon atom of fullerene epoxides. Furthermore, the efficient bis-acetalization of a regioisomerically pure fullerene di-epoxide occurs under conservation of the arrangement of the two epoxy moieties to yield bis-1,3-dioxolane derivatives in high yield. These results could lead to development of a new methodology for facile synthesis of a variety of regioisomeric polyfunctionalized fullerene derivatives by means of efficient chemical transformation of a specific regioisomeric fullerene polyepoxide. In order to elucidate the reactivity of the carbocationic active species generated from fullerene epoxides, the next part of this section is oriented toward studies on the reaction of fullerene epoxides with nucleophiles other than carbonyl compounds.

3.2. Nucleophilic Substitution of Fullerene Epoxide with Aromatic Compounds

The reaction of a toluene solution of fullerene epoxide 1a in the presence of 5 equiv. of boron trifluoride etherate (BF₃·OEt₂) at r.t. for 60 min led to the formation of 1,4-bis(*p*-tolyl)-1,4-dihydro [60] fullerene (7a) in 80.8% yield together with a very small amount of pristine fullerene C_{60} based on HPLC analysis [28]. Compound 7a was purified by flash column chromatography on a silica gel with n-hexane as an eluent. A detailed spectral characterization of 7a revealed that two p-tolyl moieties were introduced to the C₆₀ core in a 1,4-addition pattern. The FT-IR spectrum was in good agreement with that in an earlier report [29,30]. The characteristic vibrations for the 1,4-adduct were found at 1,430, 1,187, 573, and 527 cm⁻¹, and the C-H vibrations for toluene showed strong vibrations at 2,963 and 810 cm⁻¹. The atmospheric pressure photochemical ionization (APPI) mass spectrum showed a molecular ion peak at m/z 902 (*i.e.*, 166 units more than 1a), corresponding to a 1:2 adduct of C₆₀ and toluene-H. In the ¹H-NMR spectrum, in addition to two doublets at 7.94 (2H), 7.93 (2H), 7.28 (2H), and 7.27 (2H) ppm for eight phenyl protons, one singlet methyl proton was observed at 2.46 (6H) ppm. The ¹³C-NMR showed the characteristic absorption of aromatic carbons in the *p*-tolyl group at 138.25 (2C), 136.91 (2C), 129.52 (4C), and 126.94 (4C) ppm, and two guaternary carbons of the C_{60} moiety were observed at 60.86(2C) ppm. The UV-VIS spectrum showed a characteristic absorption band around 450 nm. The 1,4-bisadduct structure for 7a was evidently confirmed by comparing these spectra with FT-IR, ¹H-NMR and ¹³C-NMR spectra for similar compounds [29,30].

 \sim

Reactions of 1 with other aromatic compounds were carried out under the same conditions as described above, the results of which are listed in Table 4. In anisole, *o*-xylene and *m*-xylene the reaction produced the corresponding 1,4-bisadducts (**7b**, **7c** and **7d**) in 45–95% yields, whereas neither the 1,2-(**6e**) nor 1,4-bisadduct (**7e**) was produced in *p*-xylene.

	ArH BF ₃ O	$\begin{array}{c} \bullet \\ \bullet $	Ar Ar
	1a	6	7
	Aromatic Compound ^a	Isolated Yield of 6 / % ^b	Isolated Yield of 7 / % ^c
a	toluene	0	80.8
b	anisole	0	95.8
c	o-xylene	0	76.5
d	<i>m</i> -xylene	Trace	45.3 ^d
e	<i>p</i> -xylene	0	0
f	1,3,5-trimethylbenzene	35.3	Trace
g	chlorobenzene	0	0
h	benzene	0	0

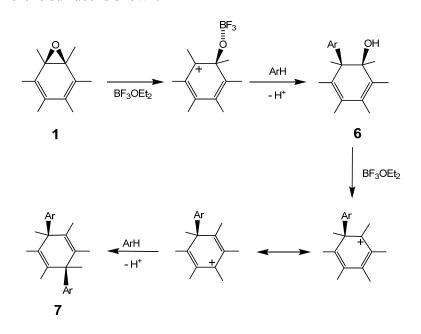
Table 4. Substitution of 1 with aromatic compounds.

^{*a*} All reactions were performed according to the procedure described in the text; ^{*b,c*} All reactions were continued until complete disappearance of the starting material 1; ^{*d*} Overall yield of the structural isomeric mixture of 1,4-adducts.

Although the purification of 1,4-bisadducts 7a, 7b, and 7c was easily carried out with the HPLC apparatus, 3d was not well separated owing to the formation of structural isomers. In the case of 1,3,5-trimethylbenzene, the corresponding 1-(substituted phenyl)-2-hydroxyl-1,2-dihydro[60]fullerene (6f) was dominantly formed instead of the 1,4-bisadduct, as identified by UV-VIS, APPI mass, ¹H- and ¹³C-NMR spectra. Usually the sp³ carbons of the C_{60} cage were observed to shift downfield *ca*. 10 ppm for 1,2-adducts relative to the 1,4-adducts. The two peaks at 86.9 and 72.0 ppm for the two sp³ carbons of the fullerene core in 6f indicate a typical structure of 1,2-adduct. This suggests that the formation of 1,4-bisadduct from 1a proceeds stepwise via 1,2-adduct 6 as an intermediate. In fact, the formation of 6d can be observed as a transient intermediate in the course of the reaction in *m*-xylene. With respect to the UV-VIS spectrum beyond wavelengths of 300 nm, 6d is identical to 6f. The substitution reaction scarcely proceeded in benzene and chlorobenzene, even above 75 °C, and pristine C₆₀ was observed instead of 1,4-adducts. The formation of pristine C₆₀ without epoxy group was observed. Thus, it appears that the progress of the reaction depends considerably on the nucleophilicity of the aromatic compound. In the absence of BF₃·OEt₂, no reaction was observed in any solvent. From this general behavior, we may conclude that the first substitution of 1a to obtain 6 occurs via a carbocationic intermediate generated with the assistance of the Lewis acid, followed by a nucleophilic attack of an aromatic compound on the cation. In the transformation of $\mathbf{6}$ into 7, a reasonable assumption is that the

substitution of the hydroxyl group proceeded by an S_N1 - or S_N2 -type mechanism with allylic rearrangement (Scheme 3).

Scheme 3. Proposed mechanism for the substitution of $C_{60}O$ with aromatic compounds. Part of the fullerene surface is shown.



Generally, the Lewis acid-assisted substitution of the epoxy group is assumed to follow a concerted S_N2 -like mechanism involving a backside attack of a nucleophilic reagent on an epoxide carbon atom [26]. However, such an attack is rather unrealistic, because the fullerene cage occupies the entire side opposite the epoxy ring. The first substitution of the epoxy ring on a fullerene, therefore, would occur with an energetically unfavorable S_N1 -like attack of a nucleophilic reagent on the carbocation generated by the C–O bond cleavage of the epoxy ring. On the other hand, the second substitution for **6** might occur by an S_N2 '-type mechanism, in which the nucleophilic attack on the residual hydroxyl group occurs first, followed by the elimination of -OH on the side with an allylic rearrangement [31]. The fact that no reaction proceeded in the absence of the Lewis acid catalyst suggests that the second substitution occurs by an S_N1 - or S_N2 -type mechanism with allylic rearrangement, where **7** is formed via a carbocationic intermediate with an allylic resonance [32–36], generated with the assistance of BF₃·OEt₂. In no case was the formation of 1,2-bis(substituted phenyl)adduct observed, presumably because of the steric hindrance between the two substituents.

3.3. Formation of Indolino [2',3':1,2] [60] fullerene Derivatives from $C_{60}O$ and Aniline Derivatives

As shown in section 3.1, the reactions of $C_{60}O_x$ with nucleophiles in the presence of acidic compounds have uncovered a means to achieve the regioselective functionalization of various fullerene derivatives. In extending this procedure, we found that a reaction of $C_{60}O$ with aniline derivatives in the presence of acidic compounds afforded the indoline-fused fullerene derivatives: indolino[2',3':1,2]-1,2-dihydro[60]fullerene (Figure 4), in moderate to excellent isolated yields (ca. 60–80%) [37]. To the best of our knowledge, only a few cases have thus far been reported on the preparation of indolino[60]fullerene analogues [38–42]. This method enabled access to a wide variety of indolino[60]fullerene derivatives because numerous anilines are commercially available.

Figure 4. Molecular structure of indolino[2',3':1,2]-1,2-dihydro[60]fullerene derivatives 8.



First, we examined the catalytic activities of different types of acidic compound for this reaction by using 4-dodecylaniline as a model compound. The examined acidic compounds were BiCl₃, BF₃·OEt₂, Montmorillonite K10, Sepiolite, TsOH, and Amberlyst $15^{\text{(B)}}$. The Brønsted acids TsOH and Amberlyst $15^{\text{(B)}}$ did not exhibit catalytic activities for the reactions, and all of the C₆₀O was converted to pristine C₆₀. Although the Lewis acid compound; BiCl₃ gave products with moderate production yields (-50%), BF₃·OEt₂ did not give products and only the pristine C₆₀ was obtained. The clay compounds, Montmorillonite K10 and Sepiolite exhibited excellent catalytic activities toward the cyclization reactions (Table 5).

Catalyst	Туре	Time	Yield of 8a / % ^a
Montmorillonite K10	clay mineral	6 h	56.7
Sepiolite	clay mineral	6 h	63.8
BiCl ₃	Lewis acid	2 h	50.3
BF ₃ ·OEt ₂	Lewis acid	2 h	0 (C ₆₀ was given)
<i>p</i> -TsOH	Brønsted acid	over 5 days	0 (C ₆₀ was given)
Amberlyst 15 [®]	Brønsted acid	over 5 days	trace (C_{60} was given)

Table 5. Catalytic activities of acidic compounds on formation of 5-dodecylindolino[60]fullerene.

^a Isolated yields, estimated from HPLC areas. Reaction condition: $C_{60}O$ 100 mg, 0.136 mmol; 4-dodecylaniline 355 mg, 1.357 mmol; Catalyst ×2,000 wt%, chlorobenzene 100 mL, 100 °C.

The lack of catalytic activity of the Brønsted acid may be attributed to a neutralization process between the Brønsted acid and anilines. For BiCl₃, the Lewis acidity may be slightly strong; thus, the epoxy oxygen may have been removed from the C_{60} core more quickly than with the nucleophilic addition of anilines. In contrast, BF₃·OEt₂ forms a Lewis acid-base complex with aniline. The capped aniline may have lost its nucleophilicity, and thus completely prevented the reaction from proceeding. Cray minerals presumably have moderate Lewis acidity relative to BF₃, and may thus be appropriate for the reaction.

Subsequently, in order to examine the versatility of this reaction, we carried out the reactions with a wide variety of anilines. The examined anilines and results are summarized in Table 6. Each aniline examined gave the corresponding indolino[60]fullerene derivative in good yield except for the reaction with *N*-Me-*p*-toluidine (Entry **8f**). For **8f**, the steric hindrance of the methyl group on the nitrogen atom might inhibit nucleophilic addition to the carbon atom of the fullerene core.

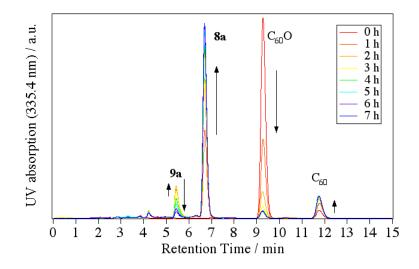
Entry	Aromatic Amine	5-	<i>N</i> -	Yield / % ^a
8a	4-Dodecylaniline	<i>n</i> -C ₁₂ H ₂₅	Н	77.7
8b	4- <i>n</i> -Butylaniline	<i>n</i> -C ₄ H ₉	Н	64.1
8c	<i>p</i> -Toluidine	Me	Н	84.0
8d	4-Fluoroaniline	F	Н	75.7
8 e	Aniline	Н	Н	78.9
8 f	<i>N</i> -Me- <i>p</i> -toluidine	Me	Me	29.3

Table 6. Isolated yields of indolino[60]fullerene derivatives.

^a Isolated yield, estimated from HPLC areas. Reaction conditions: C₆₀O 100 mg, 0.136 mmol; aromatic amines 1.357 mmol; Sepiolite 2.0 g; chlorobenzene 100 mL, 100 °C.

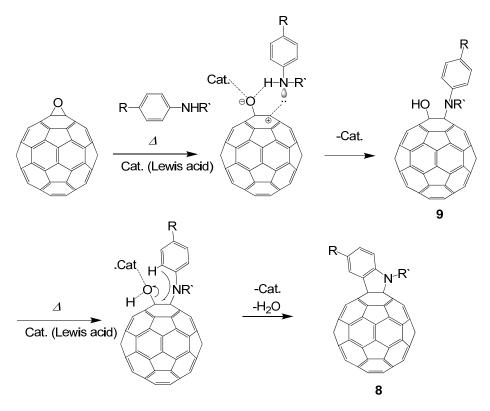
Next, we attempted to reveal the reaction mechanism of the formation of indolino[60]fullerene from $C_{60}O$ and anilines. By tracing the reaction with an HPLC-MS system, we revealed that the cyclization reaction proceeded via 1,2-anilinoalcohol fullerene derivative. The time course of the HPLC chart and the change in the relative peak area for each compound are shown in Figure 5.

Figure 5. Time course of the HPLC chart for the reaction of $C_{60}O$ with 4-dodecylaniline.



At the start time, peaks corresponding to $C_{60}O$ at 9.3 min and slightly impure C_{60} at 11.8 min appeared. At first, a new peak (9a) appeared at 5.4 min in the LC chart, and then, a peak corresponding to 8a at 6.8 min increased as the peak area of 9a decreased. Finally, the peaks of the starting $C_{60}O$ and 9a were completely consumed and the peak 8a and a small peak corresponding to pristine C_{60} as a decomposed compound at 11.8 min were observed. Therefore, we surmised that 9a was an intermediate of the indolino[60]fullerene derivative. To confirm our assumption, isolated 9a with the catalyst under similar reaction conditions, whereupon the reaction gave 8a.

In order to assign each peak, we isolated and characterized compound **9a** by means of IR, APPI-MS, and NMR spectra. In the IR spectrum, an absorption corresponding to O–H stretching was observed at $3,793 \text{ cm}^{-1}$. The MS spectrum of **9a** showed a peak at m/z = 998. The MS of the peak corresponds to the summation of C₆₀O (mw = 736) and dodecylaniline (mw = 262). As a result of ¹H-NMR, we observed in the range of 0.87–2.60 ppm, two doublet peaks of aryl protons corresponding to four aniline protons at 7.19 and 7.61 ppm, and one singlet peak of NH at 5.93 ppm. Taking these results into consideration, we assigned **9a** to a 1-anilino-2-hydroxy[60]fullerene derivative (Scheme 4).



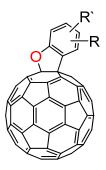
Scheme 4. Plausible reaction mechanism of indolino[60]fullerene derivative formation from $C_{60}O$ and anilines.

Based on the experimental results, we proposed a plausible mechanism for the formation of indolino[60]fullerene (8) via 1,2-anilinohydroxy fullerene (9) (Scheme 4). At first, the epoxy ring is opened by adding a Lewis acid to the oxygen of the epoxide. Then, nucleophilic addition of anilines to the carbon atom underlying the epoxy oxygen forms a 1,2-anilinohydroxy fullerene derivatives. Consequently, the Lewis acid again adds to the oxygen atom of the hydroxyl group, and a C–C bond forms between the carbon of C_{60} and the *ortho*-position of the anilino group to give the indoline-fused fullerene derivative.

3.4. Formation of Benzo[b]furano[2',3':1,2][60]fullerene Derivatives from $C_{60}O$ and Phenols

A similar nucleophilic addition to the fullerene core and the consequent cascade cyclization reaction with phenols via a 1-hydroxy-2-phenolic fullerene derivative as an intermediate was also observed. This reaction gave benzo[*b*]furano[2',3':1,2][60]fullerene derivatives in good yields as well (Figure 6) [43].

Figure 6. Molecular structure of benzo[b]furano[2',3':1,2][60]fullerene derivatives.



Unlike in the case of anilines, $BF_3 \cdot OEt_2$ exhibited superior catalytic activity for the reaction of $C_{60}O$ with phenols. The reaction of $C_{60}O$ with phenol derivatives in the presence of $BF_3 \cdot OEt_2$ was complete within 30 min for nearly all examined phenols. The different catalytic activities of the Lewis acids may be attributed to the Lewis acidity of a catalyst, the Lewis basicity of a nucleophile, or both. For the reaction with anilines, a complexation between BF_3 and the amine occurs preferentially over the addition of BF_3 to the epoxy oxygen. Therefore, either BF_3 or the aniline is completely consumed, and the reaction cannot proceed at all. On the other hand, for benzo[b]furano[60]fullerenes, the Lewis basicity of nearly all phenols is weaker than that of anilines. BF_3 thus effectively catalyzes the reaction of epoxy ring opening, nucleophilic addition, and cyclization.

The production yields of the benzo[b]furano[60]fullerene derivatives were subjected to the electrondonating and withdrawing properties of the substituent of the phenols. The isolated yields are summarized in Table 7.

Entry	Phenols	Yield / % ^{<i>a</i>}
10b	4-n-octylphenol	91.5
10c	4- <i>n</i> -butylphenol	88.8
10d	4-methylphenol	91.5
10e	4-methoxyphenol	72.9
10g	4-fluorophenol	30.8
10h	phenol	41.1
10i	3,5-di-methoxyphenol	82.2
101	4-nitrophenol	0

Table 7. Isolated yields of benzo[b]furano[60]fullerene derivatives.

^{*a*} Isolated yields, estimated from HPLC areas. Reaction conditions: $C_{60}O$ 100 mg, 0.136 mmol; phenols 1.357 mmol; BF₃·OEt₂ 37 µL 0.136 mmol; chlorobenzene 100 mL, 70 °C.

Unlike the case of anilines, the yields of benzo[b]furano[60]fullerene derivatives were strongly influenced by the type of substituent of the phenols. Figure 7 shows a plot of the isolated yields for benzo[b]furano[60]fullerene derivatives as a function of the Hammett constant for the 2-position of the precursor 4-substituted phenols [44]. Negative Hammett constants correspond to electron-withdrawing (EW) property, and positive ones correspond to the electron-donating (ED) property. The stronger ED property of the substituent increases the nucleophilicity of the oxygen atom of phenols and the carbon atoms of *ortho*-position. Therefore, ED functional groups improve the production yields of nucleophilic addition and cascade cyclization reactions. Conversely, 4-nitorophenol could not produce the benzo[b]furano[60]fullerene owing to the strong electron-withdrawing property of the nitro group. The low yield with pristine phenol (entry **10h**) is presumably due to the competitive formation of the 1,4-bisadduct (Section 3.2), because the *para*-position of the phenol is not substitued.

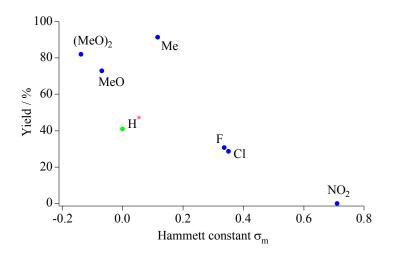


Figure 7. A plot of Hammett constant vs. production yields forbenzo[b]furano[60]fullerene derivatives.

4. Conclusions

In summary, this review presents an overview of our works on the nature and chemical transformation of fullerene epoxides. The structures of the formed fullerene epoxides, $C_{60}O_n$, were characterized on the basis of their LC-MS and ¹³C-NMR spectral analyses. The number of carbon peaks and structural symmetry correlations enable the different oxygen addition sites on the fullerene framework to be distinguished. The obtained results show highly regioselective exohedral oxygenation of fullerene with oxidizing agents such as *m*-CPBA and ozone.

A variety of fullerene derivatives are easily prepared from fullerene epoxides, in which the epoxy groups on the fullerene framework are efficiently activated to undergo chemical transformations in the presence of a Lewis acid. We have found several Lewis acid-assisted reactions of fullerene epoxide with various types of nucleophiles. In all of the examined nucleophilic substitution reactions on fullerene epoxides, carbon-oxygen bond cleavage of the epoxy ring occurs with a front side attack of a nucleophile. Moreover, the substitution reaction of the fullerene di-epoxide proceeds while the rearrangement of the two epoxy rings on the fullerene cage is conserved. Fullerene epoxides are 0.39"materials in many industrial fields.

Acknowledgments

The author is deeply grateful to Kazuo Takeuchi (Senior Research Priority Planning Member of RIKEN's Research Priority Committee) for his kind and continuous help, as well as to Takumi Hara, Takeshi Honma, Shizuka Seo, Yumiko Yamada, Jun-ichi Kawashima and Mikio Hoshino of RIKEN Nano-integration Materials Research Unit for their experimental contributions and helpful discussions. This work was financially supported by NEDO (Grant for Practical Application of University R&D Results under the Matching Fund Method).

References and Notes

- 1. Beck, R.D.; Stoermer, C.; Schultz, C.; Michel, R.; Weis, P.; Brauchle, G.; Kappes, M.M. Enhanced coalescence upon laser desorption of fullerene oxides. *J. Chem. Phys.* **1994**, *101*, 3243–3250.
- Balch, A.L.; Costa, D.A.; Lee, J.W.; Noll, B.C.; Olmstead, M.M. Directing effects in a fullerene epoxide addition. formation and structural characterization of (eta.2-C₆₀O)Ir(CO)Cl(P(C₆H₅)₃)₂. *Inorg. Chem.* 1994, *33*, 2071–2072.
- Elemes, Y.; Silverman, S.K.; Sheu, C.; Kao, M.; Foote, C.S.; Alvare, M.M.; Whetten, R.L. Reaction of C₆₀ with dimethyldioxirane formation of an epoxide and a 1,3-dioxolane derivative. *Angew. Chem. Int. Ed. Engl.* 1992, *31*, 351–353.
- Ogrin, D.; Barron, A.R. Highly oxygenated fullerenes by catalytic epoxidation of c₆₀ and single walled carbon nanotubes with methyltrioxorhenium-hydrogen peroxide. *J. Mole. Catal. A Chem.* 2006, 244, 267–270.
- Hamano, T.; Mashino, T.; Hirobe, M. Oxidation of [60]fullerene by cytochrome p450 chemical models. J. Chem. Soc. Chem. Commun. 1995, 1537–1538.
- Balch, A.L.; Costa, D.A.; Bruce, C.; Noll, B.C.; Olmstead, M.M. Oxidation of buckminsterfullerene with *m*-chloroperoxybenzoic acid. Characterization of a cs isomer of the diepoxide C₆₀O₂. *J. Am. Chem. Soc.* **1995**, *117*, 8926–8932.
- 7. Feng, J.; Ren, A.; Tian, W.; Ge, M.; Li, Z.; Sun, C.; Zheng, X.; Zerner, M.C. Theoretical studies on the structure and electronic spectra of some isomeric fullerene derivatives $C_{60}O_n$ (n = 2, 3). *Int. J. Quantum Chem.* **2000**, *76*, 23–43.
- 8. Curry, N.P.; Doust, B.; Jelski, D.A. Computational study of the combinatorial addition of oxygen to buckminsterfullerene *J. Clust. Sci.* **2000**, *12*, 385–390.
- Tajima, Y.; Takeuchi, K. Discovery of C₆₀O₃ isomer having C_{3v} symmetry. J. Org. Chem. 2002, 67, 1696–1698.
- 10. Barrow, M.P.; Tower, N.J.; Taylor, R.; Drewello, T. Matrix-assisted laser-induced gas-phase aggregation of C₆₀ oxides, *Chem. Phys. Lett.* **1998**, *293*, 302–308.
- 11. Shigemitsu, Y.; Kaneko, M.; Tajima, Y.; Takeuchi, K. Efficient acetalization of epoxy rings on a fullerene cage. *Chem. Lett.* **2004**, *33*, 1604.
- 12. The large-scale supply of fullerene epoxides was materialized by Frontier Carbon Corporation in Japan since 2007.
- Fusco, C.; Seraglia, R.; Curci, R.; Lucchini, V. Oxyfunctionalization of non-natural targets by dioxiranes. 3. Efficient oxidation of buckminsterfullerene C₆₀ with methyl-(trifluoromethyl)dioxirane. J. Org. Chem. 1999, 64, 8363–8368.
- 14. Tajima, Y.; Osawa, S.; Takeuchi, K. Polyoxidized fullerene. RIKEN Rev. 1998, 17, 53-54.
- 15. Manoharan, M. Predicting efficient C₆₀ epoxidation and viable multiple oxide formation by theoretical study. *J. Org. Chem.* **2000**, *65*, 1093–1098.
- Bach, R.D.; Wolber, G.J. Mechanism of oxygen transfer from oxaziridine to ethylene: The consequences of homo-homo interactions on frontier orbital narrowing. J. Am. Chem. Soc. 1984, 106, 1410–1415.

- 17. Bach, R.D.; Owensby, A.L.; Gonzalez, C.; Schlegel, B.W.; McDouall, J.J. Transition structure for the epoxidation of alkenes with peroxy acids. *J. Am. Chem. Soc.* **1991**, *113*, 2338–2339.
- Taylor, R. C₆₀, C₇₀, C₇₆, C₇₈ and C₈₄: Numbering, π-bond order calculations and addition pattern considerations. *J. Chem. Soc. Perkin Trans.* **1993**, *2*, 813–824.
- 19. Troshin, P.A.; Peregudov, A.S.; Lyubovskaya, R.N. Reaction of [60]fullerene with CF₃COOHal affords an unusual 1,3-dioxolano-[60]fullerene. *Tetrahedron Lett.* **2006**, *47*, 2969–2972.
- 20. Yoshida, M.; Morinaga, Y.; Iyoda, M.; Kikuchi, K.; Ikemoto, I.; Achiba, Y. Reaction of C_{60} with diacyl peroxides containing perfluoroalkyl groups. The first example of electron transfer reaction via C_{60}^{+} in solution. *Tetrahedron Lett.* **1993**, *34*, 7629–7632.
- Wang, G.W.; Shu, L.H.; Wu, S.H.; Wu, H.M.; Lao, X.L. Reaction of sodium alkoxides with [60]fullerene: Formation of a 1,3-dixolane derivative and involvement of O₂ in a nucleophilic addition reaction of C₆₀. J. Chem. Soc. Chem. Commun. **1995**, 1071–1072.
- 22. Shigemitsu, Y.; Tajima, Y. Method for Manufacturing Fullerene Derivatives. U.S. Patent 7,671,219 B2, 2 March 2010.
- Yang, X.B.; Huang, S.H.; Jia, Z.S.; Xiao, Z.; Jiang, Z.P.; Zhang, Q.Y.; Gan, L.B.; Zheng, B.; Yuan, G.; Zhang, S.W. Reactivity of fullerene epoxide: Preparation of fullerene-fused thiirane, tetrahydrothiazolidin-2-one, and 1,3-dioxolane. *J. Org. Chem.* 2008, 73, 2513–2526.
- 24. Meskens, F.A.J. Methods for the preparation of acetals from alcohols or oxiranes and carbonyl compounds. *Synthesis* **1981**, *1981*, 501–522.
- Lee, S.B.; Tanaka, T.; Endo, T. N-Benzyl pyridinium salts as new useful catalysts for transformation of epoxides to cyclic acetals, orthoesters, and orthocarbonates. *Chem. Lett.* 1990, 19, 2019–2022.
- Blackett, B.N.; Coxon, J.M.; Hartshorn, M.P.; Lewis, A.J.; Little, G.R.; Wright, G.J. The mechanism of 1,3-dioxolane formation from the bf₃-catalysed reaction of epoxides with carbonyl compounds. *Tetrahedron* 1970, *26*, 1311–1313.
- 27. Tajima, Y. RIKEN, Saitama, Japan, 2005, Unpublished data.
- 28. Tajima, Y.; Hara, T.; Honma, T.; Matsumoto, S.; Takeuchi, K. Lewis acid-assisted nucleophilic substitution of fullerene epoxide. *Org. Lett.* **2006**, *8*, 3203–3206.
- 29. Chen, Z.X.; Wang, G.W. One-pot sequential synthesis of acetoxylated [60]fullerene derivatives. *J. Org. Chem.* **2005**, *70*, 2380–2383.
- Kadish, K.M.; Gao, X.; Caemelbecke, E.V.; Suenobu, T.; Fukuzumi, S. Effect of addition pattern on the electrochemical and spectroscopic properties of neutral and reduced 1,2- and 1,4-(C₆H₅CH₂)₂C₆₀ isomers. *J. Phys. Chem. A* 2000, *104*, 3878–3883.
- 31. Bordwell, F.G. Are nucleophilic bimolecular concerted reactions involving four or more bonds a myth? *Acc. Chem. Res.* **1970**, *3*, 281–290.
- 32. Reed, C.A.; Kim, K.C.; Bolskar, R.D.; Mueller, L.J. Taming superacids: Stabilization of the fullerene cations HC₆₀⁺ and C₆₀⁺. *Science* **2000**, *289*, 101–104.
- Mueller, L.J.; Elliott, D.W.; Kim, K.C.; Reed, C.A.; Boyd, P.D.W. Establishing through-bond connectivity in solids with NMR: STRUCTURE and dynamics in HC₆₀⁺. J. Am. Chem. Soc. 2002, 124, 9360–9361.
- Kitagawa, T.; Sakamoto, H.; Takeuchi, K. Electrophilic addition of polychloroalkanes to C₆₀: Direct observation of alkylfullerenyl cation intermediates. *J. Am. Chem. Soc.* **1999**, *121*, 4298–4299.

- Kitagawa, T.; Lee, Y.; Hanamura, M.; Sakamoto, H.; Konno, H.; Takeuchi, K.; Komatsu, K. Nucleophilic substitution of alkylchlorodihydro[60]fullerenes: Thermodynamic stabilities of alkylated C₆₀ cation intermediates. *Chem. Commun.* 2002, 3062–3063.
- Numata, Y.; Kawashima, J.; Hara, T.; Tajima, Y. One-pot synthesis of indolino[2',3':1,2][60]fullerenes from fullerene epoxide: Lewis acid-assisted nucleophilic addition followed by intramolecular cyclization. *Chem. Lett.* 2008, *37*, 1018–1019.
- 38. Chen, C.P.; Luo, C.; Ting, C.; Chuang S.C. Organic photovoltaics incorporating fulleroisoquinolinones as n-type materials. *Chem. Commun.* **2011**, *47*, 1845–1847.
- Andersson, C.-H.; Berggren, G.; Ott, S.; Grennberg, H. Synthesis and IR spectroelectrochemical studies of a [60]fulleropyrrolidine-(tricarbonyl)chromium complex: Probing C₆₀ redox states by IR spectroscopy. *Eur. J. Inorg. Chem.* 2011, 1744–1749.
- 40. Zhu, B.; Wang, G.W. Synthesis of [60]fulleroindolines: Palladium-catalyzed heteroannulations of [60]fullerene with *o*-iodoanilines. *J. Org. Chem.* **2009**, *74*, 4426–4428.
- 41. Zhu, B.; Wang, G.W. Palladium-catalyzed heteroannulation of fullerene with anilides via C–H bond activation. *Org. Lett.* **2009**, *11*, 4334–4337.
- 42. Nambo, M.; Segawa, Y.; Itami, K. Aziridinofullerene: A versatile platform for functionalized fullerenes. J. Am. Chem. Soc. 2011, 133, 2402–2405.
- 43. Numata, Y.; Kawashima, J.; Tajima, Y. Substituent effect on reduction potentials of heterocyclic-fused fullerene derivatives. *ECS Trans.* **2009**, *16*, 33–43.
- 44. Hammett, L.P. The effect of structure upon the reactions of organic compounds. benzene derivatives. J. Am. Chem. Soc. 1937, 59, 96–103.

 \bigcirc 2012 by the authors; licensee MDPI, Basel, Switzerland. This article is an open access article distributed under the terms and conditions of the Creative Commons Attribution license (http://creativecommons.org/licenses/by/3.0/).