Supplementary Materials

Figure 1-1. ¹H-NMR of compound **1**.

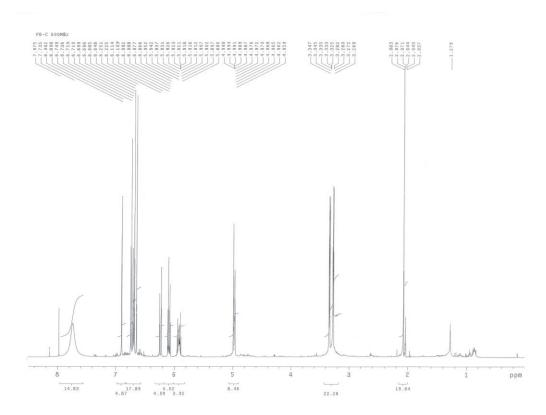
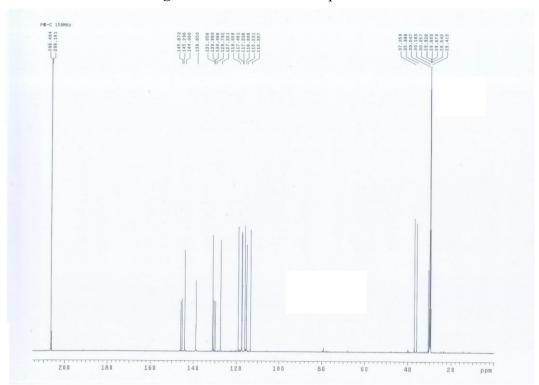


Figure 1-2. ¹³C-NMR of compound 1.



Molecules **2013**, *18*

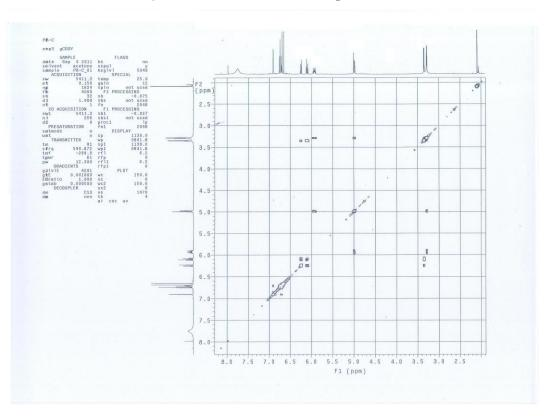


Figure 1-3. ¹H-¹H COSY of compound 1.

Figure 1-4. HMBC of compound 1.




Figure 1-5. EIMS of compound 1.

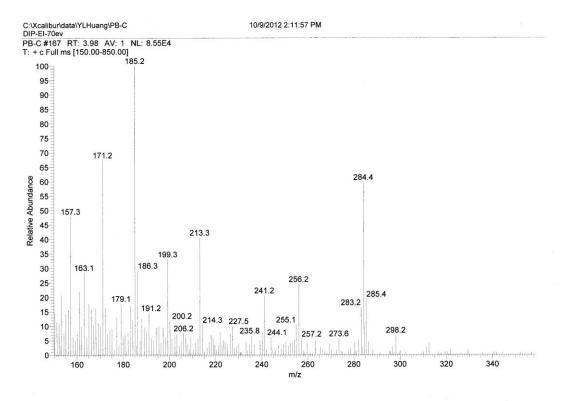


Figure 1-6. HRMS data of compound 1.

Molecules **2013**, *18*

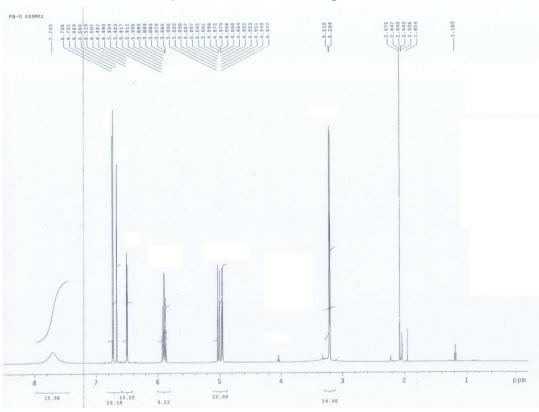
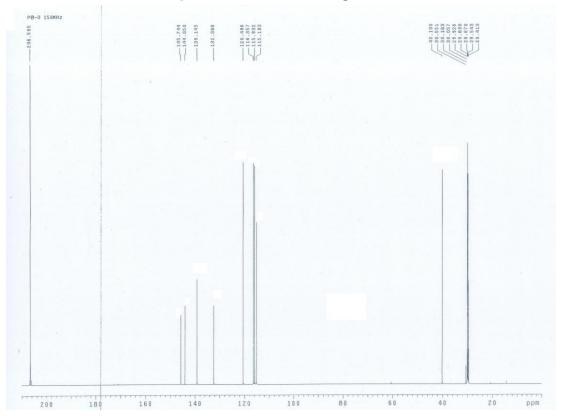


Figure 2-1. 'H-NMR of compound 2.

Figure 2-2. ¹³C-NMR of compound 2.



Molecules 2013, 18 S5

Figure 2-3. EIMS of compound 2.

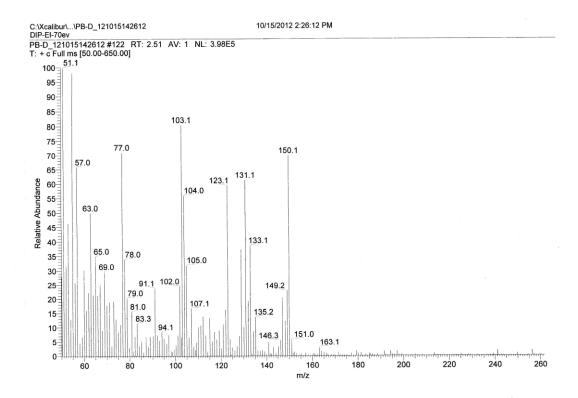


Figure 3-1. H-NMR of compound 3.

