Mechanoresponsive material of AIE-active 1,4-dihydropyrrolo[3,2-b]pyrrole luminophores bearing tetraphenylethylene group with rewritable data storage

Yuqing Ma, Yuyang Zhang, Lin Kong, Jiaxiang Yang*

^aCollege of Chemistry & Chemical Engineering, Anhui University, Anhui Province

**College of Chemistry & Chemical Engineering, Anhui University, Anhui Province

**College of Chemistry & Chemical Engineering, Anhui University, Anhui Province

Key Laboratory of chemistry for Inorganic/Organic Hybrid Functional Materials,

Hefei 230601, P. R. China.

*Corresponding authors. Tel: +86-0551-63861279; E-mail address: jxyang@ahu.edu.cn

SUPPLEMENTARY DATA

Contents

- 1. Figure S1. ¹H NMR spectrum of APPCN
- **2.** Figure S2. MALDI-TOF spectrum of **APPCN**
- 3. Figure S3. ¹H NMR spectrum of **APPTPECN**
- **4.** Figure S4. ¹³C NMR spectrum of **APPTPECN**
- **5.** Figure S5. MALDI-TOF spectrum of **APPTPECN**
- **6.** Figure S6. DLS plot of **APPTPECN**
- **7.** Figure S7. Fluorescence decay curves for solid-state of **APPTPECN** before and after grinding

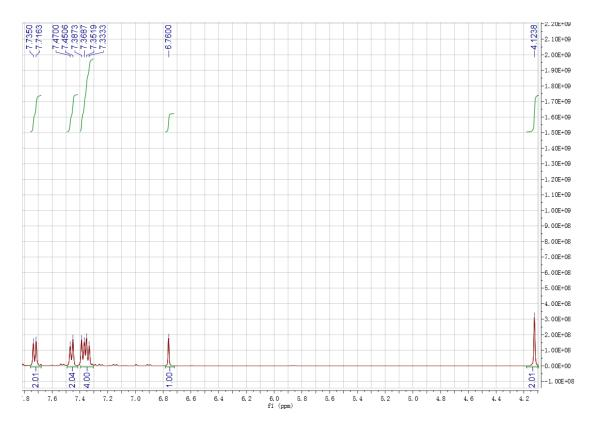


Figure S1. ¹H NMR spectrum of APPCN

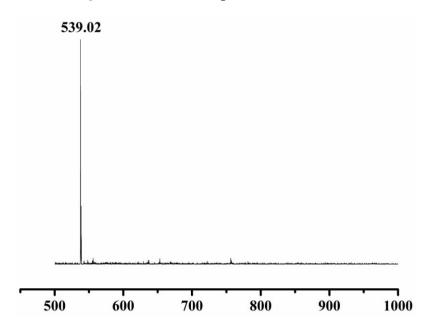


Figure S2. MALDI-TOF spectrum of APPCN

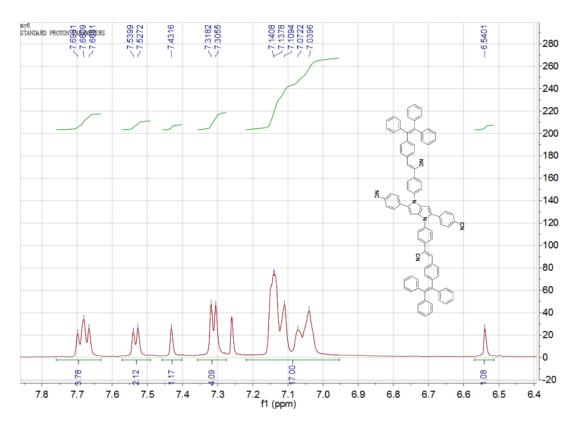


Figure S3. ¹H NMR spectrum of APPTPECN

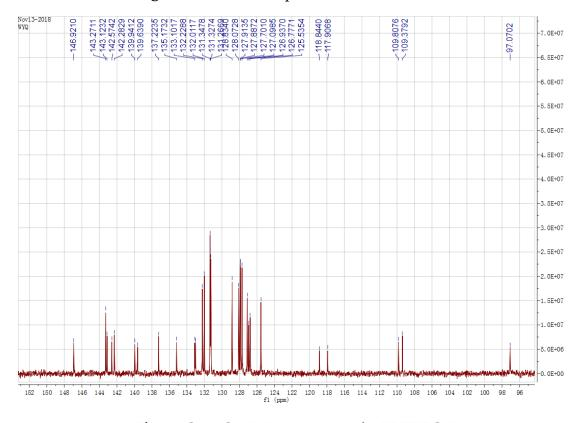


Figure S4. ¹³C NMR spectrum of APPTPECN

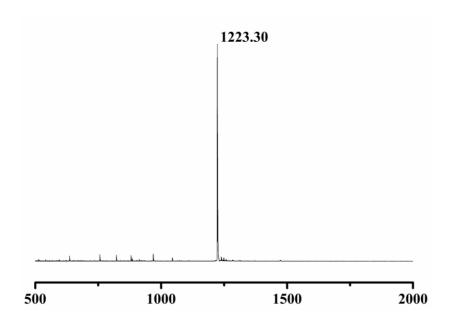


Figure S5. MALDI-TOF spectrum of APPTPECN

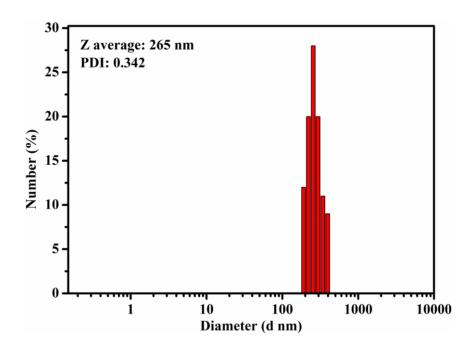


Figure S6. DLS plot of APPTPECN

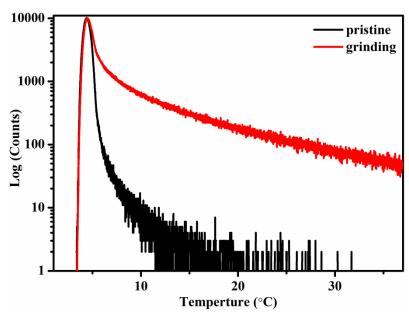


Figure S7. Fluorescence decay curves for solid-state of **APPTPECN** before and after grinding