OPEN ACCESS International Journal of Molecular Sciences ISSN 1422-0067 www.mdpi.com/journal/ijms

Article

# **Comparison of Ultrasonic and CO<sub>2</sub> Laser Pretreatment Methods on Enzyme Digestibility of Corn Stover**

Shuang-Qi Tian<sup>1,2</sup>, Zhen-Yu Wang<sup>1,3,\*</sup>, Zi-Luan Fan<sup>1</sup> and Li-Li Zuo<sup>1</sup>

- <sup>1</sup> School of Food Science and Engineering, Harbin Institute of Technology, Harbin 150090, China;
   E-Mails: tianshuangqi2002@163.com (S.-Q.T.); fzl\_1122@163.com (Z.-L.F.);
   zuolili213@163.com (L.-L.Z.)
- <sup>2</sup> College of Food science and Technology, Henan University of Technology, Zhengzhou 450001, China
- <sup>3</sup> School of Forestry, Northeast Forestry University, Harbin 150040, China
- \* Author to whom correspondence should be addressed; E-Mail: wangzy219001@163.com; Tel.: +86-451-8628-2909; Fax: +86-451-8628-2909.

Received: 8 February 2012; in revised form: 12 March 2012 / Accepted: 22 March 2012 / Published: 29 March 2012

**Abstract:** To decrease the cost of bioethanol production, biomass recalcitrance needs to be overcome so that the conversion of biomass to bioethanol becomes more efficient.  $CO_2$  laser irradiation can disrupt the lignocellulosic physical structure and reduce the average size of fiber. Analyses with Fourier transform infrared spectroscopy, specific surface area, and the microstructure of corn stover were used to elucidate the enhancement mechanism of the pretreatment process by  $CO_2$  laser irradiation. The present work demonstrated that the  $CO_2$  laser had potential to enhance the bioconversion efficiency of lignocellulosic waste to renewable bioethanol. The saccharification rate of the  $CO_2$  laser pretreatment was significantly higher than ultrasonic pretreatment, and reached 27.75% which was 1.34-fold of that of ultrasonic pretreatment. The results showed the impact of  $CO_2$  laser pretreatment on corn stover to be more effective than ultrasonic pretreatment.

Keywords: pretreatment; CO2 laser; ultrasonic; corn stover; FT-IR

# 1. Introduction

The new bio-refinery industries benefit the nation's energy security, economic progress, and environmental protection in many different ways [1,2]. However, current data suggests that only

bioethanol offers large scale reductions in greenhouse gas emissions compared with non-renewable fossil fuels. As a promising alternative fuel today, bioethanol is mostly obtained from sugar or starchy materials that are tolerably expensive. However, lignocellulosic biomass may be utilized to produce bioethanol, which is a promising alternative energy source for non-renewable crude oil [3]. Corn stover is one of the greatest potential annual crop-based bioethanol feedstocks, because it is made up of three components, lignin, cellulose, and hemicellulose. Of these both cellulose and hemicellulose can be hydrolyzed to fermentable monomeric sugars, which can then be converted to bioethanol using pentose and hexose fermenting substance [4]. The so called cellulosic bioethanol production has been underway for many years [5]. However, this necessitates a pretreatment process to break up the highly ordered structure of the lignocellulosic biomass and to remove the lignin materials so as to expose the hemicellulose and cellulose parts to the related enzymatic action [6]. The effect of physical pretreatment falls short of expectations, and chemical pretreatment produces environmental pollution and requires corrosion-resistant, high quality reactors. Bioethanol from non-grain biomass has been a dream encumbered by technological and economic factors [7].

Pretreatment processes, which can disrupt cellulose crystallinity and increase the porosity of the biomass, have been shown to be effective in enhancing the hydrolysis process of corn stover. Several studies have been exploited, such as ultrasonic, microwave, AFEX, ARP, alkaline pretreatment, dilute sulfuric acid, and liquid hot water [8]. The effectiveness of a physical method is insufficient for an optimum performance, whereas chemical pretreatment methods are still encountering many problems such as cost-effectiveness, high-power usage, environmental contamination etc. [9]. Little research work has been performed on the pretreatment of lignocellulose with lasers, and ultrasonic pretreatment is the most conventional pretreatment method. In this study, we compared the effect of ultrasonic and  $CO_2$  laser pretreatment methods on the enzyme digestibility of corn stover.

 $CO_2$  lasers are the highest-power continuous wave lasers that are currently available [10]. As a novel method, the pretreatment on corn stover with a  $CO_2$  laser was developed, and the difference between ultrasonic and  $CO_2$  laser pretreatment on the enzyme digestibility of corn stover analyzed.

## 2. Results and Discussion

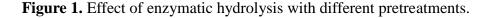
# 2.1. Compositional Analysis of Raw Corn Stover Sample

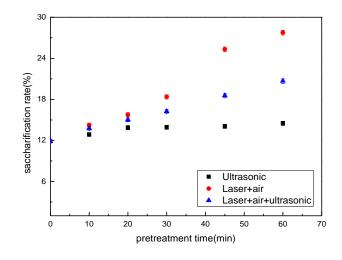
Analyses according to the modified Van Soest analytical procedures were performed to the composition (%, w/w, dry weight basis) in raw corn stover materials [11]. The results showed that the raw sample contained  $36.7 \pm 1.13\%$  cellulose,  $35.5 \pm 1.51\%$  hemicellulose,  $5.3 \pm 0.47\%$  lignin,  $1.9 \pm 0.11\%$  ash, and  $4.1 \pm 0.13\%$  moisture. The presence of 72.2% holocellulose makes stover a potential and renewable biomass source for bioethanol production [12].

#### 2.2. Enzymatic Hydrolysis

Corn stover biomass represents a readily available recyclable feedstock which can be used in the production of bioethanol and a variety of chemicals. Lignocellulosic biomass cannot be hydrolyzed by cellulase at a high rate of recovery without a rational pretreatment procedure because the lignin in the

biomass is a barrier to cellulase action. A report indicated that pretreatment of corn stover enhanced the saccharification efficiency of lignocellulosic biomass [13]. As shown in Figure 1, the results also show that, compared with that of non-pretreatment (without being subject to pretreatment), all kinds of pretreatments, including LAM, UP, and LAUP, increase the enzymatic conversion rate. Error bars indicated one standard deviation (three replicate experiments). As for the non-pretreated corn stover, the saccharification efficiency only reached a level of 11.89%. The saccharification efficiency of pretreated stover was increased in a nonlinear fashion with increasing time. LAM showed that the saccharification efficiency was significantly higher than UP and LAUP pretreatments, and reached 27.75% after 48 h hydrolysis. These results suggested that the efficiency of LAM was higher than the other two pretreatments, and was the most favorable for cellulase enzymatic hydrolysis. LAM and UP had the most different pretreatment methods and mechanisms, therefore LAM and UP were determined with regard to sugar generation and FTIR analysis.





# 2.3. Effect of Pretreatment on Sugar Content Hydrolysate

HPLC analytic results showed that glucose, xylose and cellobiose were the major components in the final enzymatic hydrolysates for all pretreated samples (Table 1). However, non-pretreated corn stover was an exception, the cellobiose was almost not detectable in the hydrolysates. In the LAM hydrolysate, the concentrations of xylose, glucose and cellobiose were 15.03, 131.20 and 4.67 mg/g corn stover, respectively, while there were 20.61, 101.13 and 7.07 mg/g corn stover in the UP hydrolysate, respectively, and in non-pretreatment hydrolysate, xylose and glucose concentrations were 5.33, 15.00 mg/g corn stover, and a little cellobiose. In the LAM hydrolysate, only a small amount of xylose was detected, and the ratio of xylose to glucose in the liquid was about 1:9. However, the concentration of xylose in the UP hydrolysate achieved a high concentration of 20.61 mg/g corn stover, and the ratio was about 1:2.5. The cellobiose was almost undetected in the non-pretreatment hydrolysate, but lots of impurities emerged in the hydrolysate. The results showed that LAM pretreatment could remove lignin and part of hemicellulose, and hence, improve the hydrolysis of cellulose significantly. Therefore, the effectiveness of LAM pretreated corn stover is remarkably better than UP pretreated corn stover.

Sample	Xylose (mg/g biomass)	Glucose (mg/g biomass)	Cellobiose (mg/g biomass)
CO <sub>2</sub> laser pretreated hydrolysate	15.03	131.20	4.67
Ultrasonic pretreated hydrolysate	20.61	101.13	7.07
Non-pretreatment hydrolysate	5.33	15.00	trace amount

**Table 1.** Major reducing sugar component contents in different pretreatment hydrolyzates.

# 2.4. Analysis of the FT-IR Spectroscopy

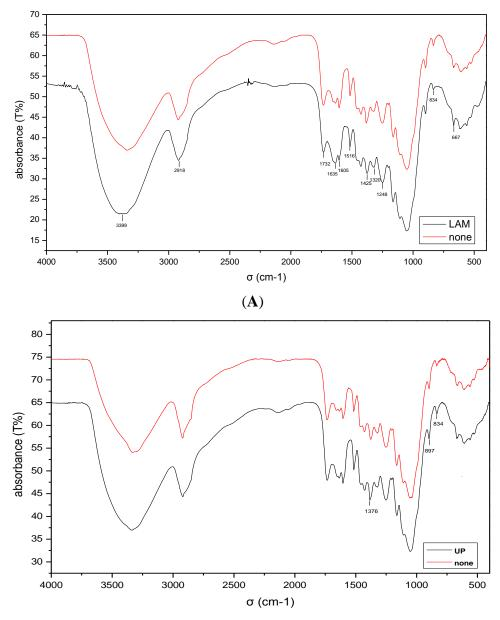
Analysis with FT-IR spectroscopy was used to elucidate the enhancement mechanism of the hydrolysis process. FT-IR was calibrated and considered as a valid means of analyzing the properties of chemical bonds in the biomass after the pretreatment process (Table 2) [14]. The FTIR spectra of non-pretreated, LAM and UP pretreated samples depicted that there were many differences present in the master region (1735–650 cm<sup>-1</sup>) which correspond to lignin infrared fingerprints. As shown in Figure 2A, compared to the non-pretreated samples, the LAM pretreated substrate showed a reduction in the bands at 1732 and 1248 cm<sup>-1</sup>, which is indication of C=O stretching and hemicellulose-lignin linkage due to carbohydrate linked with lignin, respectively. At 2918  $\text{cm}^{-1}$ , the -CH<sub>2</sub>- and -CH<sub>3</sub> asymmetric and symmetric scissoring deformations can be observed. The aromatic skeletal vibrations are assigned at 1605 and 1422  $\text{cm}^{-1}$ . The FT-IR spectra showed that some degradation and solubilization of carbohydrate and lignin occurred in pretreated corn stover samples. However, an increase in the intensity of peaks at 1635, 1320, 1516, and 667 cm<sup>-1</sup> (aromatic ring stretch) in the pretreated corn stover compared to the non-pretreated sample was noticed in the spectra [15]. The intensity of these peaks was stronger in the pretreated corn stover compared with non-pretreated corn stover indicating an increase in surface lignin after LAM pretreatment. The increase in the surface lignin concentration in pretreated corn stover compared to non-pretreated materials was attributed to release of lignin on the lignocellulose surface. While aromatic C-H out of bending exhibits at 837 cm<sup>-1</sup>, the results also showed release of the lignin in the lignocellulose biomass. However, in the UP pretreated corn stover, only a little bonds change was found (Figure 2B).

Wave Number(σ/cm <sup>-1</sup> )	Intensity of Absorption Band	Absorption Peak Assignment
3338	steep	OH stretching in alcohol and phenol
		C-H symmetrical and asymmetrical stretching in
2921	moderate	$-CH_3$ and $-CH_2-$
		Organic acid COO- asymmetrical stretch
1650–1630	semi-steep	Lignin and aromatic ring conjugated C=O stretch
1509–1515	moderate	Lignin and other aromatic ring skeletal stretch
		-CH <sub>2</sub> - scissoring deformation in carbonhydrates
		and fatty compounds
		C–H deformations (asym. in –CH <sub>3</sub> and –CH <sub>2</sub> –) in
1462	infirm	lignin and carbonhydrates
		Aromatic skeletal vibrations combined with C-H
1421	steep	in-plane deformations

Table 2. Com.			
		C–H vibration in cellulose and C <sub>1</sub> –O vibration in	
1325	moderate	syringyl derivatives	
1265	moderate	Aromatic skeletal vibrations, guaiacyl, C=O stretch	
1160	faint	C–O–C vibration in cellulose and hemicellulose	
1117–1124	infirm	C–H aromatic ring, syringyl	
		C-O stretch in cellulose and hemicellulose	
1049	moderate	Si–O stretch in amorphous SiO <sub>2</sub>	
898	faint	C-H deformation in cellulose and saccharide	
666	faint	Single-plane vibration of substituted aromatics	

 Table 2. Cont.

Figure 2. FT-IR Spectra of the different pretreatment of corn stover. (A) LAM pretreated corn stover sample compared with non-pretreated; (B) UP pretreated corn stover sample compared with non-pretreated).




**(B)** 

#### 2.5. Effect of Pretreatments on Morphology

The morphology of the non-pretreated and pretreated corn stover with different methods was investigated by scanning electron microscopy (SEM) [16]. SEM images showed that lignocellulose in the non-pretreated corn stover had an intact surface structure (Figure 3A), while LAM pretreatment disrupted the lignocellulosic structure mainly by breaking up corn stover lignin. As a result, the structure of major microfibrous cellulose was retained (Figure 3B) and some lignin or lignin-carbohydrate complexes were condensed on the surface of the biomass. At the same time, the contiguous, smooth surface of non-pretreated corn stover was perforated by the LAM pretreatment processes. These polyporous structures increased the cellulase-accessible surface area which increased the cellulase digestibility of the pretreated corn stover, and by feeling the material with the hand, the results showed that LAM biomass was much softer than the non-pretreated corn stover. Therefore, it positively increases the external surface region and the porosity of the biomaterials. However, the effect of the LAM pretreatment processes was very different from the UP pretreatment processes. As shown in Figure 3C, the destruction and fragmentation degree of corn stover in the LAM pretreatment processes was more significant than with the UP pretreated corn stover samples.

**Figure 3.** Scanning electron microscope samples of corn stover surface features: (**A**) non-pretreatment 200×; (**B**) LAM pretreatment 200×; (**C**) UP pretreatment 200×.

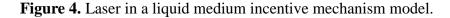


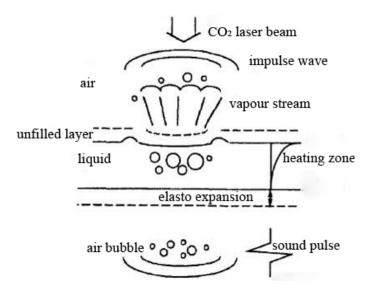


**(C)** 

#### 2.6. Mechanisms of LAM Pretreatment

It has been reported that CO<sub>2</sub> laser pretreatment could improve the enzymatic hydrolysis of corn stover for production of fermentable monomeric sugars [17]. However, researchers have had limited knowledge about CO<sub>2</sub> laser and its effects. We speculated that the mechanisms of CO<sub>2</sub> laser pretreatment might include three major contributions (Figure 4): (1) when the laser pulse energy density becomes smaller, liquid, caused by the nonlinear heating temperature gradient, induces thermal expansion and thermoelastic stress that emanates from the endothermic area and spreads the sound waves; (2) when the laser pulse energy density becomes greater, the temperature of the liquid is heated above the boiling point which leads to vaporization, evaporation and boiling of liquid caused by the expansion of steam burst; (3) when using higher laser energy density irradiates on the surface of a liquid, the surface or the depth of the liquid will produce laser plasma. After which, the plasma continues to absorb the laser energy, and ultimately leads to "an explosion" that results in optical breakdown of water, thus generating shock waves in the water [18,19]. It has been reported that microwave irradiation is one of the effective methods that has been explored for pretreatment of lignocellulosic materials [20-23] because of its high and selective energy transfer efficiency. Other researchers have used ultrasonic at higher energy levels to degrade lignocellulose which resulted in a reduction in viscosity [24,25].





#### **3. Experimental Section**

## 3.1. Materials and Equipment

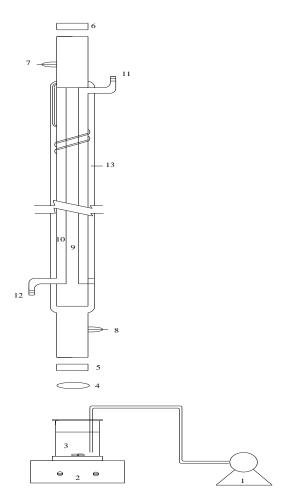
Corn stover was grown in a rural region near Harbin city, China, and harvested in the fall of 2010. The biomass was dried in air, chopped into short pieces with lengths ranging from 1 to 2 mm by a chipper mill (Tianjin Taisite Instrument Co., Ltd., Tianjin, China). Afterwards, the treated corn stover chips were kept in a refrigerator (4  $^{\circ}$ C) before using. Crude cellulase powder was purchased from Gansu Hualing Biological Technology Co., Ltd. Cellulase activity was determined by filter paper

activity (FPA), and the activity was 74.88 FPU/g cellulase loading [26]. The apparatus used for the pretreatment reactions was a CO<sub>2</sub> laser equipment designed by HIT, which is made up of two parts, CO<sub>2</sub> laser tubes (0–300 W) and some other accessories, such as air pump, magnetic stirring apparatus, and reaction center (Figure 5) [17]. The CO<sub>2</sub> laser tube was purchased from Nanjing Latron Laser Technology Co., Ltd.

## 3.2. Composition of Corn Stover Biomass

The untreated corn stover was dried in an oven at 60  $\,^{\circ}$ C to constant weight, and the composition of corn stover analyzed. Cellulose, hemicellulose, lignin, ash, and moisture were analyzed following the modified Van Soest forage analytical procedures.

**Figure 5.** Mode chart of  $CO_2$  laser pretreatment of corn stover. 1: air pump; 2: magnetic stirrer; 3:bioreactor; 4: laser optical lens; 5: output reflector; 6: input reflector; 7: electrode (+); 8: electrode (-); 9: discharge tube; 10: condensing tube; 11: water outlet; 12: water inlet; 13: air container.



## 3.3. Pretreatment of Corn Stover Samples

The pretreatment of corn stover was performed by three different methods: (1)  $CO_2$  laser at 150 W which was carried out with air pretreated corn stover for 0–60 min attended by magnetic stirring

(LAM); (2) The frequency at 150 W of ultrasonic pretreatment (UP) was used for 0–60 min on corn stover; (3) LAM was combined with ultrasonic pretreatment (LAUP) at 150 W for 0–60 min. The condition of pretreatment hydrolysis was carried out at 5.0% (w/v) solid content for time periods (10, 20, 30, 45 and 60 min). After the pretreatment, the bioreactor was immediately cooled down in a water bath to maintain room temperature. The pretreated products were filtered and washed with distilled water. After pretreatment, the samples were hydrolyzed by crude cellulase powder.

#### 3.4. Enzymatic Hydrolysis of Pretreated Corn Stover

The pretreated corn stover was hydrolyzed for 48 h at 45  $\,^{\circ}$ C and pH 5.5 and S/L ratio of 2% (w/v) in a shaking bath (160 rpm). Enzyme concentrations of 179.7 FPU/L were applied to all the samples, including non-pretreated, LAM, UP and LAUP. For all the samples, the sample solution was taken out, and centrifuged at 12,000 g and 4  $\,^{\circ}$ C for 6 min. The obtained supernatant was kept at 80  $\,^{\circ}$ C for 10 min and then used for total reducing sugars assay with the DNS method. The formula below was used to calculate the enzymatic hydrolysis of corn stover saccharification efficiency [27]. Standard deviation (based on three replicates) found in different corn stover samples (without and with pretreatment).

$$\eta = \frac{R_s \times 0.9}{(\omega c + \omega hc) \times m} \times 100\% \tag{1}$$

where  $\eta$  is the saccharification rate (%); *m* is the hydrolytic sample content, mg;  $R_s$  is the total reducing sugars (mg/mL);  $\omega c$  is the mass fraction of cellulose and  $\omega hc$  is the mass fraction of hemicellulose in the corn stover samples, respectively.

#### 3.5. Hydrolysate Analysis

The monomeric sugars after enzymatic hydrolysis were measured using a HPLC (Agilent Technologies Co., Ltd., CA, USA) with a Shodex sugar column SP0810 at 35  $^{\circ}$ C with acetonitrile: water (3:1) at 1 mL/min as the mobile phase. The HPLC system was equipped with a refractive index detector which quantified the monomeric sugars.

## 3.6. Spectral Analysis of Pretreated Samples

The pretreated samples were extruded uniformly against the diamond surface with a spring-loaded anvil, and FT-IR spectra were acquired by averaging 16 scans from 4000 to 400 cm<sup>-1</sup> at resolution 1 cm<sup>-1</sup>. ATR corrections were applied by Spectrum One software supplied with the device.

## 3.7. Surface Morphology Observation by SEM

The samples for SEM analysis were taken from corn stover with different pretreatments, as stated previously. The samples were sputter-coated with Au-Pd prior to imaging with Scanning Electron Microscope (JEOL 100 CX II-ASID 4D, Tokyo, Japan) using an accelerating voltage of 10 kV. The SEM was equipped with an energy-dispersive X-ray (EDX) analyzer, which offered useful high definition images.

#### 3.8. Statistical Analysis

All data were estimated in triplicate, and the data were expressed as average values. All saccharification efficiency data were standardized by expressing the pretreated corn stover formation and reducing sugar for the samples as the pretreatment effect of the biomass and reducing sugar relative to the control without pretreatment. Statistical calculations were carried out using the statistical analysis software Origin (version 8.5; OriginLab: Northampton, MA, USA, 2011).

# 4. Conclusions

It is believed that  $CO_2$  laser pretreatment, unlike chemical or thermal decomposition, is a non-random process with irradiation taking place specifically at the centre of the corn stover aqueous solution system and with larger molecules degrading the fastest [28,29]. The study showed that the  $CO_2$  laser pretreatment could improve the release of the cellulose in the pretreated biomass and the efficiency of lignocellulose breakdown. Currently, the cost-performance and running costs of  $CO_2$ laser pretreatment are expensive, because large amounts of electricity are required. However, Takashi Yabe has found that solar power could transform lasers, which thus favors laser pretreatment [30]. The influence on the sugar content hydrolysate of LAM pretreatment on corn stover is more significant than UP. The LAM laser pretreatment is a novel process to treat corn stover, and has great potential for pretreatment of lignocellulosic materials in the bioethanol industry.

### Acknowledgments

The authors thank Lan-Wei Zhang and Ying Ma from the School of Food Science and Engineering, Harbin Institute of Technology, for helpful suggestions and assistance.

## References

- 1. Sassner, P.; Galbe, M.; Zacchi, G. Techno-economic evaluation of bioethanol production from three different lignocellulosic materials. *Biomass Bioenergy* **2008**, *32*, 422–430.
- 2. Sun, Y.; Cheng, J.Y. Hydrolysis of lignocellulosic materials for ethanol production: A review. *Bioresour. Technol.* **2002**, *83*, 1–11.
- 3. Kumar, P.; Barrett, D.M.; Delwiche, M.D.; Stroeve, P. Methods for pretreatment of lignocellulosic biomass for efficient hydrolysis and biofuel production. *Ind. Eng. Chem. Res.* **2009**, *48*, 3713–3729.
- 4. Xu, J.; Thomsen, M.H.; Thomsen, A.B. Pretreatment on corn stover with low concentration of formic acid. *J. Microbiol. Biotechnol.* **2009**, *19*, 845–850.
- 5. Talebnia, F.; Karakashev, D.; Angelidaki, I. Production of bioethanol from wheat straw: An overview on pretreatment, hydrolysis and fermentation. *Bioresour. Technol.* **2010**, *101*, 4744–4753.
- 6. Bommarius, A.S.; Katona, A.; Cheben, S.E.; Patel, A.S.; Ragauskas, A.J.; Knudson, K.; Pu, Y.Q. Cellulase kinetics as a function of cellulose pretreatment. *Metab. Eng.* **2008**, *10*, 370–381.
- Ghazali, A.; Wan Rosli, W.D.; Law, K.N. Pre-treatment of oil palm biomass for alkaline peroxide pulping. *Cellul. Chem. Technol.* 2009, 43, 329–336.
- 8. Mosier, N.; Wyman, C.; Dale, B.; Elander, R.; Lee, Y.Y.; Holtzapple, M. Features of promising technologies for pretreatment of lignocellulosic biomass. *Bioresour. Technol.* **2005**, *96*, 673–686.

- 9. Searchinger, T.; Heimlich, R.; Houghton, R.A.; Dong, F.; Elobeid, A.; Fabiosa, J. Use of US croplands for biofuels increases greenhouse gases through emissions from land use change. *Science* **2008**, *319*, 1238–1244.
- 10. Nath, A.K.; Reghu, T.; Paul, C.P.; Ittoop, M.O.; Bhargava, P. High-power transverse flow CW CO<sub>2</sub> laser for material processing applications. *Opt. Laser Technol.* **2005**, *37*, 329–335.
- 11. Van Soest, P.J.; Robertson, J.B.; Lewis, B.A. Methods for dietary fiber, neutral detergent fiber and non-starch polysaccharides in relation to animal nutrition. *J. Dairy Sci.* **1991**, *74*, 3583–3597.
- 12. David, P.; Marcia, P. Corn and Cellulosic Ethanol Cause Major Problems. *Energies* 2008, *1*, 35–37.
- Wyman, C.E.; Dale, B.E.; Elander, R.T.; Holtzapple, M.; Ladisch, M.R.; Lee, Y.Y., Mitchinson, C.; Saddler, J.N. Comparative sugar recovery and fermentation data following pretreatment of poplar wood by leading technologies. *Biotechnol. Prog.* 2009, 25, 333–339.
- 14. Zheng, M.; Li, X.; Li, L.; Yang, X.; He, Y. Enhancing anaerobic biogasification of corn stover through wet state NaOH pretreatment. *Bioresour. Technol.* **2009**, *100*, 5140–5145.
- 15. Smidt, E.; Meissl, K. The applicability of Fourier transform infrared (FT-IR) spectroscopy in waste management. *Waste Manag.* **2007**, *27*, 268–276.
- 16. Yu, C.T.; Chen, W.H.; Men, L.C.; Hwang, W.S. Microscopic structure features changes of rice straw treated by boiled acid solution. *Ind. Crops Prod.* **2009**, *29*, 308–315.
- 17. Tian, S.; Wang, Z.; Zuo, L.; Fan, Z. Optimization of CO<sub>2</sub> laser-based pretreatment of corn stover using response surface methodology. *Bioresour. Technol.* **2011**, *102*, 10493–10497.
- 18. Monobe, H.; Awazu, K.; Shimizu, Y. Alignment control of columnar liquid crystals with wavelength tunable CO<sub>2</sub> laser irradiation. *Thin Solid Films* **2008**, *516*, 2677–2681.
- 19. Soni, R.K.; Mandloie, V.K.; Pote, M.B.; Nath, A.K. Spinning cone water film power meter for high-power CO<sub>2</sub> lasers. *Opt. Laser Technol.* **2007**, *39*, 196–201.
- Baba, Y.; Tanabe, T.; Shirai, N.; Watanabe, T.; Honda, Y.; Watanabe, T. Pretreatment of Japanese cedar wood by white rot fungi and ethanolysis for bioethanol production. *Biomass Bioenergy* 2011, *35*, 320–324.
- 21. Gong, G.; Liu, D.; Huang, Y. Microwave-assisted organic acid pretreatment for enzymatic hydrolysis of rice straw. *Biosys. Eng.* **2010**, *107*, 67–73.
- 22. Liu, J.; Takada, R.; Karita, S.; Watanabe, T.; Honda, Y.; Watanabe, T. Microwave-assisted pretreatment of recalcitrant softwood in aqueous glycerol. *Bioresour. Technol.* **2010**, *101*, 9355–9360.
- 23. Verma, P.; Watanabe, T.; Honda, Y.; Watanabe, T. Microwave-assisted pretreatment of woody biomass with ammonium molybdate activated by H<sub>2</sub>O<sub>2</sub>. *Bioresour. Technol.* **2011**, *102*, 3941–3945.
- 24. Taghizadeh, M.T.; Mehrdad, A. Calculation of the rate constant for the ultrasonic degradation of aqueous solutions of polyvinyl alcohol by viscometry. *Ultrason. Sonochem.* **2003**, *10*, 309–313.
- 25. Zhu, J.Y.; Pan, X.; Zalesny, R.S., Jr. Pretreatment of woody biomass for biofuel production: Energy efficiency, technologies, and recalcitrance. *Appl. Microbiol. Biotechnol.* **2010**, *87*, 847–857.
- 26. Adney, B.; Nrel, J.B. *Measurement of Cellulase Activities*; LAP-006 NREL Analytical Procedure; National Renewable Energy Laboratory: Golden, CO, USA, 1996.
- Qi, B.; Chen, X.; Shen, F.; Su, Y.; Wan, Y. Optimization of enzymatic hydrolysis of wheat straw pretreated by alkaline peroxide using response surface methodology. *Ind. Eng. Chem. Res.* 2009, 48, 7346–7353.

- Hao, L.; Lawrence, J.; Phua, Y.F.; Chian, K.S.; Lim, G.C.; Zheng, H.Y. Enhanced human osteoblast cell adhesion and proliferation on 316 LS stainless steel by means of CO<sub>2</sub> laser surface treatment. *J. Biomed. Mater. Res. B* 2005, *73*, 148–156.
- Utley, D.S.; Koch, R.J.; Egbert, B.M. Histologic analysis of the thermal effect on epidermal and dermal structures following treatment with the superpulsed CO<sub>2</sub> laser and the Erbium:YAG laser: An *in vivo* study. *Laser Surg. Med.* 1999, 24, 93–102.
- Ohkubo, T.; Yabe, T.; Yoshida, K.; Uchida, S.; Funatsu, T.; Bagheri, B.; Oishi, T.; Daito, K.; Ishioka, M.; Nakayama, Y.; *et al.* Solar-pumped 80 W laser irradiated by a Fresnel lens. *Opt. Lett.* 2009, *34*, 175–177.

© 2012 by the authors; licensee MDPI, Basel, Switzerland. This article is an open access article distributed under the terms and conditions of the Creative Commons Attribution license (http://creativecommons.org/licenses/by/3.0/).