



Article

The Thermodynamic and Kinetic Properties of 2-Hydroxypyridine/2-Pyridone Tautomerization: A Theoretical and Computational Revisit

Safiyah A. Hejazi ¹, Osman I. Osman ^{1,2}, Abdulrahman O. Alyoubi ¹, Saadullah G. Aziz ¹ and Rifaat H. Hilal ^{1,3,*}

- Chemistry Department, Faculty of Science, King Abdulaziz University, P.O. Box 80203, Jeddah 21589, Saudi Arabia; shegazi@hotmail.com (S.A.H.); oabdelkarim@kau.edu.sa (O.I.O.); aalyoubi@kau.edu.sa (A.O.A.); saziz@kau.edu.sa (S.G.A.)
- ² Chemistry Department, Faculty of Science, University of Khartoum, P.O. Box 321, Khartoum 11111, Sudan
- Chemistry Department, Faculty of Science, Cairo University, Cairo 11258, Egypt
- * Correspondence: rhilal@kau.edu.sa; Tel.: +966-509-370-780

Academic Editor: Mihai V. Putz

Received: 26 August 2016; Accepted: 31 October 2016; Published: 14 November 2016

Abstract: The gas-phase thermal tautomerization reaction between 2-hydroxypyridine (2-HPY) and 2-pyridone (2-PY) was investigated by applying 6-311++G** and aug-cc-pvdz basis sets incorporated into some density functional theory (DFT) and coupled cluster with singles and doubles (CCSD) methods. The geometrical structures, dipole moments, HOMO-LUMO energy gaps, total hyperpolarizability, kinetics and thermodynamics functions were monitored against the effects of the corrections imposed on these functionals. The small experimental energy difference between the two tautomers of 3.23 kJ/mol; was a real test of the accuracy of the applied levels of theory. M062X and CCSD methods predicted the preference of 2-HPY over 2-PY by 5-9 kJ/mol; while B3LYP functional favoured 2-PY by 1–3 kJ/mol. The CAM-B3LYP and ωB97XD functionals yielded mixed results depending on the basis set used. The source of preference of 2-HPY is the minimal steric hindrance and electrostatic repulsion that subdued the huge hyperconjugation in 2-PY. A 1,3-proton shift intramolecular gas-phase tautomerization yielded a high average activation of 137.152 kJ/mol; while the intermolecular mixed dimer interconversion gave an average barrier height of 30.844 kJ/mol. These findings are boosted by a natural bond orbital (NBO) technique. The low total hyperpolarizabilities of both tautomers mark out their poor nonlinear optical (NLO) behaviour. The enhancement of the total hyperpolarizability of 2-HPY over that of 2-PY is interpreted by the bond length alternation.

Keywords: 2-hydroxypyridine; 2-pyridone; tautomerization; NBO; NLO

1. Introduction

2-Hydroxypyridine (2-HPY) is an aromatic heterocyclic compound. It represents an important class of compounds, which have π - and n-electrons systems. It tautomerizes to form 2-pyridone (2-PY) by a proton transfer between the nitrogen and oxygen atoms [1]. The tautomerism between 2-hydroxypyridine and 2-pyridone has been confirmed by X-ray [2], IR [3–5], UV [6], and microwave spectroscopy [7], together with some theoretical studies [8–10]. 2-Pyridones play important roles in bioactive systems and in current medicinal chemistry. They exhibit different pharmacological activities such as antipyretic, anti-inflammatory, analgesic, antimicrobial, b-adrenolytic, and antihypertensive activities. In addition, 2-pyridones are important intermediates in preparing different kinds of heterocyclic compounds, and they are flexible synthetic intermediates for the synthesis of alkaloids, drugs, and herbicides.

The neutral 2-hydroxypyridine/2-pyridone tautomerism was widely studied [11,12]. The gas-phase internal energy difference between the two tautomers is ca. 3 kJ/mol in favor of the enol form [7]. In water, Aue et al. [13] reported an equilibrium constant of 900 and internal energy of 12 kJ/mol in favour of 2-PY. In cyclohexane, both tautomers coexist in comparable amounts [14]. 2-pyridone is predominantly favoured in the solid state [2,15,16] and polar solvents [17,18].

Different calculation methods were used to explore the tautomeric equilibrium of 2-hydroxypyridine/2-pyridone systems in the gas-phase [5]. AM1 [9] and MNDO [19] methods give results in quantitative agreement with the experimentally determined relative stability of gas-phase tautomers. MP2/6-31G** level of theory gave free energy changes for 2-PY in the gas-phase, cyclohexane and acetonitrile of -0.64, 0.33 and 9.28 kJ/mol in excellent agreement with experimental values [20]. Parchment et al. [21] obtained an energy difference of 2.9 kJ/mol between the two gas-phase tautomers using a large basis set (TZV2P) and electron correlation at the QCISD(T) level. Scanlan et al. [22] overestimated (10 kJ/mol) the relative stability of 2-hydroxypyridine (2-HPY) and 2-PY using ab initio calculations in a 3–21 G basis set. However, Hall et al. [23] using density functional theory (DFT) methods with gradient corrections predicted 2-PY being more stable than 2-HPY in disagreement with experimental [7] and some theoretical studies [9,19,20,22].

Numerous efforts devoted to studying the mechanism of the tautomeric equilibrium between 2-HPY and 2-PY. A semi-empirical (CNDO/2) calculation predicted a barrier height of 296 kJ/mol for the single molecular 1,3-proton tautomerization [24]. This activation energy approximates to 206 kJ/mol using a Hartree–Fock (HF)/3-21G level of theory [25]. Merino and Miller [26], applying configuration interaction with double zeta plus polarization functions, obtained a reduced barrier height of 160.67 kJ/mol. The existence of 2-HPY:2-PY dimeric forms was confirmed experimentally by infra-red (I.R.) spectroscopy [27]. Scanlan and Hillier [28] obtained a low barrier height of 46 kJ/mol for a self-associated mixed tautomer using SCF method with mixed basis sets.

It is apparent from the literature tour that the predominance of the enol form over its keto counterpart is experimentally unambiguous. However, there have been many contradictory theoretical attempts; some in favour of the experimental findings, while others proved the contrary. In this paper, we try to revisit this issue quantum mechanically using some sophisticated methods with large basis sets to study the thermodynamic and kinetic stabilities of the 2-hydroxypyridine-2-pyridone system. We also shed light on the supposedly single molecular 1,3-proton transfer forbidden tautomerism. We employed the natural bond orbital technique to support our conjectures.

2. Results and Discussion

2.1. Geometry

In Figure 1 we show the atom numbering and the bond lengths of the optimized structures of gas-phase 2-hydroxypyridine (2-HPY), 2-pyridone (2-PY) and pyridine (PY) (see their standard coordinates shown in Supplementary Materials Tables S1–S3, respectively) which are obtained by using CAM-B3LYP [29] with aug-cc-pvdz [30] basis set. We preferred this level of theory because it gives the most satisfactory calculated geometrical values [31]. Some selected geometrical parameters of 2-HPY and 2-PY molecules obtained by B3LYP [32,33], CAM-B3LYP [29], ω B97XD [34], M062X [35] and coupled cluster with singles and doubles (CCSD) [36] methods with 6-311++G** [37–39] and aug-cc-pvdz [30] basis sets are listed in the Supplementary Materials (Table S4). In Table S4, the theoretical values for 2-PY are compared with the experimental crystal structure ones [2]. On the one hand, all the calculated $O_{11}C_2$ or $N_{10}C_2$ bond lengths are shorter or longer compared to their experimental rival by not more than 2.56% or 2.32%, respectively. On the other hand, the C_2C_3 and $N_{10}C_1$ bond lengths are quite close to their experimental counterparts with 1.04% and 1.25% deviations, respectively. The apparent deviation between the calculated and experimental structural parameters could be, in part, due to phase difference, i.e., the theoretical values are for gas-phase molecules, while the experimental ones are for a solid-state compound [2]. The ring $N_{10}C_2C_3$ and $C_2C_3C_4$ angles

deviated by no more than 2° and 0.6° , respectively; while the outer ring $O_{11}C_2C_3$ angles are wider by no more than 2.2° , compared to their peers. Both molecules are perfectly planar as indicated by 180° or 0.0° dihedral angles. This is supported by skeletal angles around 120° that result from sp^2 hybridization. The shortening of the C_1N_{10} and C_2N_{10} bond lengths by 0.102 and 0.055 Å, respectively, compared to that of dimethyl amine [40], also complements these findings, indicating that these bonds have multiple bond characters. The optimized structures using the elected levels of theory for 2-HPY were compared with a normalized gas-phase microwave geometry [7] (See Table S4). Generally, excellent agreement between our calculated values and the microwave-normalized geometry was obtained. In particular, the CCSD method using both basis sets has reproduced the $O_{11}C_2C_3$ angle and predicted the $N_{10}C_2C_3$ and $C_2C_3C_4$ angles with 0.3% and 0.2% errors, respectively. Apart from the predicted value of C_2C_3 bond, using $6\text{-}311\text{+}+G^{**}$ basis set, being shorter than its experimental [7] counterpart, all other bond lengths estimated by both basis sets are found to be longer than their experimental [7] peers, with errors ranging between 0.2% and 2%.

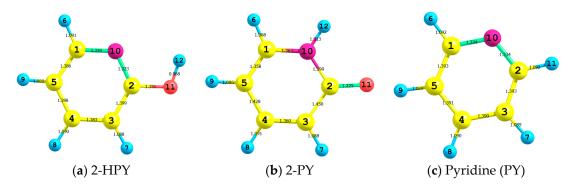


Figure 1. The atom numbering and bond lengths of (a) 2-hydroxypyridine (2-HPY); (b) 2-pyridone (2-PY); and (c) Pyridine which have been obtained at the CAM-B3LYP/aug-cc-pvdz level of theory. The color scheme is pink: nitrogen; yellow: carbon; blue: hydrogen; and red: oxygen.

In the process of tautomerization of 2-HPY to form 2-PY, the C_2O_{11} bond length shortened by 0.126 Å, while the C_2C_3 and $N_{10}C_2$ bond lengths elongated by 0.051 and 0.076 Å, respectively. In addition, the $O_{11}C_2C_3$ angles opened up by ca. 8.1° ; while the $N_{10}C_2C_3$ angles closed up by ca. 10.6° (See Figure 1). The optimized structures of 2-HPY that tautomerized to 2-PY through the transition state (T.S.) (See Table S5 in the Supplementary Materials) which have been obtained by using CAM-B3LYP/aug-cc-pvdz level of theory are listed in Table 1 and pictured in Figure 2. The extracted remarks of a 1,3-proton shift process include: (1) The $O_{11}H_5$ bond length of 0.968 Å in 2-HPY elongated by 0.398 Å in the T.S. and eventually dissociated to release a proton. The proton then migrated and approached N_1 by a distance of 1.290 Å before forming the $N_{10}H_5$ bond (1.013 Å) in 2-PY; (2) Consequently, the C_2O_{11} bond abridged by 0.062 Å while C_2N_{10} stretched by 0.032 Å in the T.S. and ultimately settled at 1.225 and 1.399 Å, respectively, in 2-PY; (3) The 2-HPY C_2C_3 bond length of 1.399 Å expanded by 0.008 Å in the T.S. and by a further 0.043 Å in 2-PY; (4) In concerted processes, the 2-HPY $O_{11}C_2C_3$ and $(N_{10}C_2C_3)$ angles opened (closed) up by 15.8° (3.6°) in the T.S. and finally settling at 126.6° and (113.5°) in 2-PY; (5) The two tautomers together with the T.S. are perfectly planar; (6) No appreciable structural changes have been observed in remaining parts of the substrates.

Int. J. Mol. Sci. 2016, 17, 1893 4 of 17

Table 1. Some selected optimized bond lengths of 2-hydroxypyridine (2-HPY) that tautomerized forming 2-Pyridone (2-PY) through the transition state (T.S.) which were obtained by using CAM-B3LYP/aug-cc-pvdz level of theory.

Parameter	2-HPY	T.S.	2-PY
$C_{2}O_{11}$	1.351	1.289	1.225
C_2N_{10}	1.323	1.355	1.399
C_2C_3	1.399	1.407	1.450
C_1N_{10}	1.339	1.336	1.363
$O_{11}H_{5}$	0.968	1.366	-
$N_{11}H_{5}$	-	1.290	1.013
$O_{11}C_2C_3$	118.5	134.3	126.6
$N_{10}C_2C_3$	124.1	120.5	113.5
$C_2C_3C_4$	117.4	116.4	121.4

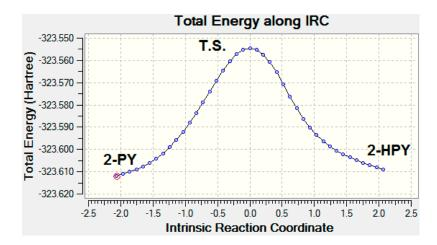


Figure 2. Intrinsic reaction coordinate (IRC) of the tautomerization of 2-HPYand 2-PY through the transition states (T.S.) which were obtained by using B3LYP/6-311++G** level of theory.

2.2. Activation Energies

The zero-point electronic and activation energies of the tautomerization reaction: 2-HPY \leftrightarrow 2-PY are listed in Table 2. These values were estimated by applying B3LYP, CAM-B3LYP, M062X and $\omega B97XD$ functionals with 6-311++G** and aug-cc-pvdz basis sets. Figure 2 illustrates the potential energy surface for this 1,3-proton transfer [41] tautomerization reaction exploiting B3LYP/6-311++G** level of theory. This level of theory has been picked because a noticeable harmony between the highly accurate Complete Basis Set (CBS) method and the B3LYP/6-311++G** level of theory was achieved for estimating the activation energies for triazoles and tetrazoles [42]. The analysis of the normal mode of the T.S. imaginary frequency (-1889.6 cm⁻¹) revealed the journey of the migrating proton H5 between 2-HPY and 2-PY. (See Table S6 in the Supplementary Materials). The activation barriers for this gas-phase 1,3-proton transfer tautomerization reaction obtained by all elected levels of theory are comparable, with a mean value of ca. 137.152 kJ/mol. These barrier heights are in good agreement when compared with an activation energy of 153.6 kJ/mol calculated using CCSD and CCSD (T) methods [26]. It is worth noting that our relatively high gas-phase 1,3-proton transfer activation energies mean that the interconversion between 2-HPY and 2-PY could occur under high thermal conditions; or by proton tunneling [43]. However, we also studied the double proton shifts between a mixed dimer (See Figure S1 and Tables S7 and S8 in the Supplementary Materials) using the same levels of theory; where the activation energies were lowered by ca. four-folds to an average value of 30.84 kJ/mol (see Table 3). This is in excellent agreement with a value of 30.24 kJ/mol obtained by Tautermann et al. [43] using B3LYP/aug-cc-pvdz level of theory.

Table 2. The total zero-point energy (a.u.) of 2-HPY, T.S. and 2-PY forms and activation energies (kJ/mol) of 2-HPY and 2-PY tautomers using different functionals with 6-311++ G^{**} and aug-cc-pvdz basis sets.

Functional	Basis Set	2-HPY	T.S.	2-PY
B3LYP	6-311++G** Activ. Energy aug-cc-pvdz Activ. Energy	-323.5205 135.544 323.4725 133.032	-323.4665 -323.4195	-323.5218 138.080 -323.4727 133.536
CAM-B3LYP	6-311++G** Activ. Energy aug-cc-pvdz Activ. Energy	-323.3592 140.06 -323.3102 137.3	-323.3034 -323.2555	-323.3595 140.812 -323.3094 135.292
ωB97XD	6-311++G** Activ. Energy aug-cc-pvdz Activ. Energy	-323.4021 138.556 -323.3591 136.044	-323.3469 -323.3049	-323.4031 141.064 -323.3590 135.792
M062X	6-311++G** Activ. Energy aug-cc-pvdz Activ. Energy	-323.3834 144.58 -323.3480 141.568	-323.3258 -323.2916	-323.3810 138.556 -323.3446 133.032

Table 3. The total energy (a.u.) of the mixed dimer (2-HPY–2-PY) and the transition state (T.S.) and the activation energies (kJ/mol) for the double proton transfer of the 2-HPY and 2-PY tautomers using different DFT) functionals with 6-311++ G^{**} and aug-cc-pvdz basis sets.

Functional	Basis Set	2-HPY-2-PY	T.S.	Activ. Energy
B3LYP	6-311++G** aug-cc-pvdz	-647.2530 -647.1573	-647.2398 -647.1452	33.532 30.372
CAM-B3LYP	6-311++G** aug-cc-pvdz	-646.9344 -646.8367	-646.9214 -646.8249	32.632 29.62
ωB97XD	6-311++G** aug-cc-pvdz	-647.0232 -646.9371	-647.0091 -646.9239	35.392 33.532
M062X	6-311++G** aug-cc-pvdz	-646.9798 -646.9088	-646.9688 -646.8989	27.612 24.848

On the one hand, the activation energies, for the single-proton or the double-proton shift mechanisms, obtained by using 6-311++G** basis set were higher than the ones computed by the aug-cc-pvdz rival, regardless of the used DFT functional. On the other hand, the inclusion of the Coulomb-attenuating method with the exchange-correlation hybrid functional (CAM-B3LYP) [29] decreased the activation energies; while the use of the long-range corrected with empirical atom-atom dispersion corrections functional (wB97XD) [34] increased the activation barriers in comparison with those obtained from the exchange-correlation hybrid functional (B3LYP) [32,33]. In addition, the hybrid Hartree–Fock exchange functional (M062X) [35] has yielded, comparatively, the lowest activation energies.

It would be instructive, at this point, to examine the effect of solvent polarity on the tautomerization reaction: 2-HPY \leftrightarrow 2-PY. In water as a solvent, the more polar pyridone became a little bit more stable than the corresponding enol form by 18.103 kJ/mol. On the other hand, the transition state has been destabilized, thus increasing the activation barrier to 348.984 kJ/mol.

Int. J. Mol. Sci. 2016, 17, 1893 6 of 17

2.3. Therodynamic Analysis

Table 4 lists the values of ΔE° , ΔH° , ΔS° , ΔG° and K for the tautomerization reaction: 2-HPY↔2-PY computed by utilizing B3LYP, CAM-B3LYP, wB97XD, M062X and CCSD methods with 6-311++G** and aug-cc-pvdz basis sets at 298.15 K. Regardless of the basis set used, the M062X and CCSD methods favour 2-HPY over 2-PY by 5-9 kJ/mol. The CCSD method calculated amounts are in good agreement with the microwave experimental value of 3.23 kJ/mole [7]; while the ones obtained from M062X overestimated it. Opposing to these results, 2-PY is favoured when applying B3LYP method with both basis sets; as shown by Hall et al. [23]. The embodiment of the long-range correction on the traditional hybrid B3LYP produced the CAM-B3LYP functional [29]. The influence of the long-range correction parameter on ΔE is seen when CAM-B3LYP is applied with aug-cc-pvdz and 6-311++G** basis sets. In these two cases, the inclusion of the long-range correction with aug-cc-pvdz basis set boosted the stability of 2-HPY over that of 2-PY by ca. 2 kJ/mol; while when 6-311++G** basis set is utilized the 2-PY tautomer is slightly favoured by less than one kJ/mol. The overall ambiguities observed in these calculations are due to the small total energy difference between the two tautomers, which is below the chemical accuracy limit of 4.184 kJ/mol, set for the theoretical calculations of total energies of chemical entities. That is, the energy difference is very sensitive to the accuracy of the method. Hence, any small error in total energy could lead to large deviation in energy difference or relative stability [44].

Table 4. The zero-point total energy $(\Delta E/kJ \cdot mol^{-1})$, enthalpy $(\Delta H/kJ \cdot mol^{-1})$, free energy $(\Delta G/kJ \cdot mol^{-1})$ and entropy $(\Delta S/J \cdot mol^{-1} \cdot K^{-1})$ changes and equilibrium constant (K) for the tautomerization reaction: 2-PY \leftrightarrow 2-HPY at 298.15 K.

Level of Theory	ΔΕ	$\Delta \mathrm{H}^\circ$	ΔG°	ΔS°	K
B3LYP/6-311++G**	52.72	50.32	58.56	-27.632	3.648
B3LYP/aug-cc-pvdz	10.416	8.576	15.632	-23.664	10.784
CAM-B3LYP/6-311++G**	12.096	9.536	18.192	-29.04	10.112
CAM-B3LYP/aug-cc-pvdz	-31.808	-33.648	-26.464	-24.096	31.168
M062X/6-311++G**	-102.496	-105.312	-95.952	-31.392	179.76
M062X/aug-cc-pvdz	-143.92	-145.936	-138.368	-25.376	524.048
ωB97XD/6-311++G**	42.928	40.288	49.152	-29.728	4.64
ωB97XD/aug-cc-pvdz	-4.16	-6.224	1.344	-25.376	15.472
CCSD/6-311++G**	-77.296	-92.288	-50.16	-141.296	56.688
CCSD/aug-cc-pvdz	-81.2	-83.808	-74.352	-31.712	104.336

As shown in Table 4, the effect of the long-range correction on the exchange-correlation hybrid functional can be visualized by comparing ΔG values obtained from B3LYP and CAM-B3LYP methods with 6-311++G** and aug-cc-pvdz basis sets. It decreased ΔG by 2.523 kJ/mol when using 6-311++G** basis set and by 2.631 kJ/mol from aug-cc-pvdz; which implies respective increases of K by 0.404 and 1.274. These changes in the values of ΔG and K meant that the reaction: 2-PY \leftrightarrow 2-HPY is moving toward being spontaneous with gradual increase of the relative concentration of 2-HPY. In addition, the modulation of damped atom-atom dispersion corrections on long-range corrected hybrid density functionals produces ω B97XD functional [34]. The impact of dispersion correction on ΔE , ΔG and Kvalues are also shown in Table 4; where the results from CAM-B3LYP and ωB97XD functionals with 6-311++G** and aug-cc-pvdz basis sets are contrasted. It is clear that the dispersion correction elevated ΔE by 1.927 kJ/mol from 6-311++G** and by 1.728 kJ/mol from aug-cc-pvdz basis set. Consequently, the dispersion-correction appears in elevating ΔG when using both 6-311++ G^{**} and aug-cc-pvdz basis sets by 1.935 and 1.738 kJ/mol respectively; implying a decrease of equilibrium constants K at 298.15 K by 0.342 and 0.981, respectively. That is, the dispersion correction contradicted experimental findings [7]. In contrast, the thermodynamic functions predicted with hybrid Hartree–Fock exchange functional (M062X) [35], regardless of the basis set used, consolidated qualitatively fairly well the experimental observations [7]. As expected, the application of the electron correlation coupled cluster

Int. J. Mol. Sci. 2016, 17, 1893 7 of 17

method has reproduced the earlier experimental [7] and theoretical studies [45]. Therefore, these results indicated that the accuracy of these methods in predicting the relative stabilities of these tautomers are in the order: CCSD > M062X > CAMB3LYP > ω B97XD > B3LYP.

All elected levels of theory gave ΔG values that are influenced mostly by ΔH (52%–85%) with moderately less contribution from T ΔS (15%–48%). These percentage divergences are assigned to the characteristics of functionals as well as the effects of the basis sets used. The equilibrium constants values at 298.15 K varied greatly with the different levels of theory [5]. This is because the elected levels of theory predicted different stabilities for the two tautomers. The equilibrium concentration obtained by using CCSD/6-311++G** level of theory reproduced most closely the experimental value [7]. This meant that the equilibrium concentration of 2-HPY is ca. three to four times that of 2-PY. The highest equilibrium concentration for 2-HPY of more than 6-fold compared to that of 2-PY was obtained by using CCSD/aug-cc-pvdz level of theory. The M062X functional with the two basis sets greatly overestimated the equilibrium concentrations of 2-HPY over that of 2-PY. Finally, the negative values of ΔS showed that the preference of 2-HPY over 2-PY occurred at all temperatures.

2.4. Natural Bond Orbital (NBO) Analysis

In Figure 3 we depict the natural atomic charges of 2-PY, T.S. and 2-HPY which have been computed by applying B3LYP/aug-cc-pvdz level of theory. For 2-PY, the nitrogen and oxygen atoms N10 and O11 acquired negative charges of -0.567e and -0.636e, respectively; while the carbon atom C2 and the future dislodging hydrogen atom H12 developed positive charges of 0.608e and 0.407e, respectively. In the T.S., the natural atomic charges of the nitrogen and oxygen atoms (-0.589e and -0.687e) and the transiting proton (0.475e) increased a little bit; whilst that of C2 slightly decreased (0.574e). When H12 binds to O11 in the 2-HPY, the negative natural atomic charge of N10 decreased by 0.037e while that of O11 increased by 0.035e, compared to those of the 2-PY tautomer. Consequently, the positive natural charge of C2 diminished by 0.037e while that for H12 is maximized (0.481e). These natural charges are in good agreement with those reported by Hatherley et al. [7].

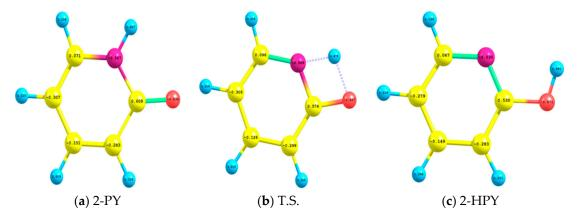


Figure 3. The natural atomic charges of (a) 2-hydroxypyridine (2-PY); (b) the transition state (T.S.); and (c) 2-pyridone (2-HPY) which were calculated by utilizing CAM-B3LYP/aug-cc-pvdz level of theory. For color scheme see caption of Figure 1.

In Table 5 we list the second-order perturbation ($E_{(2)}$) calculation of the hyperconjugative and hydrogen bonding energies of 2-HPY, T.S. and 2-PY which were estimated by applying CAM-B3LYP/aug-cc-pvdz level of theory. Natural Bond Orbital (NBO) theory [46,47] boosts the analysis of hydrogen bonding [48] and hyperconjugative [49] interactions through using the second-order perturbation ($E_{(2)}$) technique given by:

$$E_{(2)} = \Delta E_{ij} = \frac{q_i (F_{ij})^2}{\Delta \varepsilon}$$
 (1)

where q_i refers to the occupancy of the donor orbital, F_{ij} assesses the off-diagonal NBO Kohn–Sham Matrix elements and $\Delta \varepsilon$ evaluates the donor (i) and acceptor (j) orbital energy difference. With reference to Table 5, the most influential hyperconjugative $\pi \rightarrow \pi^*$, $\sigma \rightarrow \sigma^*$ and $n \rightarrow \sigma^*(\pi^*)$ interactions for 2-HPY, T.S. and 2-PY are shown. On the one hand, the $\pi \rightarrow \pi^*$ interactions contributed 694.0, 110.56 and 327.52 kJ/mol for the stabilization of 2-HPY, T.S. and 2-PY, respectively. The most strong of which is the $\pi_{\text{C3-C4}} \rightarrow \pi^*_{\text{C5-N10}}$ interaction in 2-HPY (163.76 KJ/mol) and 2-PY (128.72 kJ/mol); while the T.S. is strongly stabilized by $\pi_{C1-C5} \rightarrow \pi^*_{C3-C4}$ that availed 18.04 kJ/mol. On the other hand, the nitrogen and oxygen atoms lone pairs contributed totals of 81.93, 906.52 and 732.6 kJ/mol for the stabilization of 2-HPY, T.S. and 2-PY, respectively. The strongest of which are the $n_{2O11} \rightarrow \pi^*_{C2-N10}$ that availed 172.32 kJ/mol for the stability of 2-HPY and the $n_{1N10} \rightarrow \pi^*_{C2-O11}$ interaction that benefited the persistence of 2-PY by 66.97 kJ/mol. The stability of the T.S. is overwhelmingly enhanced by 401.44 kJ/mol from the $n_{2N10} \rightarrow n_{H12}^*$ interaction. It is worth noting that the 2-HPY tautomer is mostly stabilized by the $\pi \rightarrow \pi^*$ interactions while the stability of 2-PY is mostly enhanced by the $n \rightarrow \sigma^*$ or $n \rightarrow \pi^*$ interactions; called the lone-par effect [50]. In addition, the very high charge transfer interactions $n_{2011} \rightarrow n^*_{1H12}$ and $n_{1N10} \rightarrow n^*_{1H12}$ that yielded 284.44 and 401.44 kJ/mol for the stability of T.S., respectively, drove the debilitation of the $O_{11}H_{12}$ and $N_{10}H_{12}$ bonds and hence expediting the transport of the proton from O₁₁ to N₁₁ and vice-versa; through a 1,3-proton shift [41] mechanism.

Table 5. Second order perturbation $(E_{(2)})$ computation of the delocalization energies (kcal/mol) of 2-HPY, the transition state (T.S.) and 2-PY which were estimated by using CAM-B3LYP/aug-cc-pvdz level of theory.

Parameter	2-HPY	T.S.	2-PY
$\pi_{\text{C1-C5}} \rightarrow \pi^*_{\text{C2-N10}}$	20.42	0.974	1.45
$\pi_{\text{C1-C5}} \rightarrow \pi^*_{\text{C3-C4}}$	36.25	18.04	26.07
$\pi_{\text{C2-N10}} \rightarrow \pi^*_{\text{C1-C5}}$	38.71	0.504	0.50
$\pi_{\text{C2-N10}} \rightarrow \pi^*_{\text{C3-C4}}$	15.33	0.894	5.07
$\pi_{\text{C3-C4}} \rightarrow \pi^*_{\text{C1-C5}}$	21.85	9.10	16.61
$\pi_{\text{C3-C4}} \rightarrow \pi^*_{\text{C2-N10}}$	40.94	0.50	32.18
$\sigma^*_{C1-N10} \rightarrow \sigma^*_{C2-O11}$	4.99	0.56	2.24
$\sigma^*_{O11-H12} \rightarrow \sigma^*_{C2-C3}$	6.33	0.5	0.5
$n_{1N10} \rightarrow \sigma^*_{C1-C5}$	9.98	36.17	(55.80) #
$n_{1N10}\rightarrow\sigma^*_{C2-C3}$	12.49	0.45	0.5
$n_{1N10} \rightarrow \pi^*_{C2-O11}$	0.5	8.42	66.97
$n_{1N10} \rightarrow \sigma^*_{C2-O11}$	8.36	0.5	2.50
$n_{1O11} \rightarrow \sigma^*_{C2-N10}$	7.52	5.61	1.57
$n_{2O11} \rightarrow \pi^*_{C2-N10}$	43.08	0.50	35.24
$n_{2O11} \rightarrow \sigma^*_{C2-C3}$	0.5	4.51	20.57
$n_{2O11} \rightarrow n^*_{H12}$	-	70.11	-
$n_{2N10} \rightarrow n^*_{H12}$	-	100.36	-

$n_{1N10} \rightarrow \pi^*_{C1-C5}$.

Our elected levels of theory yielded contradictory relative stability of the two tautomers. This is because, experimentally, the relative stability between 2-HPY and 2-PY is in favour of the former by ca. 3.23 kJ/mol [7], which is less than the chemical accuracy limit of 4.184 kJ/mol [44]. To solve this problem, we embarked on applying a more rigorous approach that enforces the steric, electrostatic or hyperconjugative interactions [51] for the assertiveness of the relative stability. The relative influences of these three factors on the relative stability of 2-HPY and 2-PY were disbanded by using the natural bond orbital (NBO) technique that applies the \$DEL Keylist of the NBO version 3.1 [52] which is integrated into the Gaussian09 Suite [53].

The results encompassing the total SCF, deletion and delocalization energies of 2-HPY and 2-PY using CAM-B3LYP/aug-cc-pvdz//CCSD/aug-cc-pvdz level of theory are listed in Table 6. The total SCF energy is symptomatic to the concerted action of the three factors; where 2-HPY is supported

Int. J. Mol. Sci. 2016, 17, 1893 9 of 17

over 2-PY by 1.090 kJ/mol. The energy of deletion prognosticates the Lewis Structures of 2-HPY and 2-PY, in which only the steric and electrostatic factors dominate. On the one hand, the Lewis Structures portended the preference of 2-HPY over 2-PY by 80.582 kJ/mol because of minimal steric hindrance and smaller electrostatic repulsion in 2-HPY compared to their impact in the 2-PY tautomer. This is demonstrated by the congestion imposed by the shortening of the C2O11 bond by 0.126 Å and the presence of five hydrogen atoms attached to the pyridine ring compared to four of them in 2-HPY, which consequently increased the electrostatic repulsion in 2-PY relative to that in 2-HPY. On the other hand, the hyperconjugative interactions were competitive enough to release 79.492 kJ/mol for stabilization of 2-PY over 2-HPY. This is achieved mainly by the $n_{1N10} \rightarrow \pi^*_{C1-C5}$ and $n_{1N10} \rightarrow \pi^*_{C2-O11}$ interactions which profited 2-PY by 223.2 and 334.84 kJ/mol compared to 39.96 and 2.0 kJ/mol for 2-HPY. The energy enhancements of these interactions are brought about by the shortening of the C1C5 and C2O10 bonds in 2-PY by 0.028 and 0.126 Å, respectively, compared to their values in 2-HPY. This environment maximized the overlap between the lone pairs of the N10 and O11 atoms and the $\pi^*_{\text{C1-C5}}$ and $\pi^*_{\text{C2-O11}}$ bonds for the former tautomer compared to the latter one. Despite the prevailing hyperconjugative competitiveness of 2-PY compared to 2-HPY, it still could not surmount the overall stabilization of the latter imposed mainly by the steric and electrostatic factors. Finally, we can securely conclude that the preference of 2-HPY over 2-PY is mainly due to the comparatively minimum steric hindrance and electrostatic repulsion.

Table 6. Natural bond orbital (NBO) analyses of the total SCF, deletion and hyperconjugative energies (a.u.) for 2-HPY and 2-PY tautomers, which were estimated by applying CAM-B3LYP/aug-cc-pvdz//CCSD/aug-cc-pvdz level of theory.

Parameter	2-PY	2-HPY	ΔE ^a
Total SCF Energy (Full)	-323.402843	-323.403258	-1.090
Energy of Deletion (L)	-322.535752	-322.566444	-80.582
Hyperconjugative Energy (NL)	-0.867091	-0.836814	+79.492

^a $\Delta E = E_{2-HPY} - E_{2-PY} kJ/mol.$

2.5. Nonlinear Optical (NLO) Properties

It is known that heterocyclic compounds have enhanced charge transfer, which might lead to large nonlinear optical properties. In the present section, we intend to test this information and avail any basic information related to the hyperpolarizability of these tautomers to the scientific community. Furthermore, we will present results of calculations, of nonlinear optical properties, at different levels of DFT theory and provide detailed discussion of the advantages and disadvantage of each functional used. The nonlinear optical (NLO) properties of 2-HPY and 2-PY which were calculated by using B3LYP, CAM-B3LYP, M062X and ω B97XD functionals with 6-311++G** and aug-cc-pvdz basis sets are listed in Table 7. The hyperpolarizabilities are given in atomic units (a.u.) which are related to electrostatic units (esu) through the conversion factor: 1 a.u. = 8.6393 × 10⁻³³ esu. The total hyperpolarizabilities (β_{tot}) are estimated by:

$$\beta_{\text{tot}} = (\beta_x^2 + \beta_y^2 + \beta_z^2)^{\frac{1}{2}}$$
where $\beta_i = \beta_{iii} + \frac{1}{3} \sum_i (\beta_{iii} + \beta_{iii} + \beta_{iii})$

Table 7. The Dipole moments (μ /Debye), HOMO and LUMO energies (eV) and their energy gaps (E.G. = Δ E/eV), and the total hyperpolarizabilities (β tot/a.u.) for 2-HPY and 2-PY which were estimated by utilizing B3LYP, CAM-B3LYP, M062X and ω B97XD functionals with 6-311++G** and aug-cc-pvdz basis sets. For comparison, the values for p-nitroaniline (p-NA) are given.

Level of Theory	Parameter	2-HPY	2-PY	p-NA ^a
B3LYP/6-311++G**	M	1.464	4.506	7.17
	HOMO	-6.817	-6.349	
	LUMO	-1.135	-1.598	
	E.G.	5.682	4.751	4.290
	β_{tot}	209.27	177.85	1327
	M	1.360	4.428	
	HOMO	-6.771	-6.312	
B3LYP/aug-cc-pvdz	LUMO	-1.133	-1.608	
	E.G.	5.638	4.704	
	β_{tot}	203.55	195.01	
	M	1.523	4.556	7.23
	HOMO	-8.254	-7.756	-
CAM-B3LYP/6-311++G**	LUMO	0.172	-0.275	-
	E.G.	8.426	7.481	6.78
	β_{tot}	197.44	149.25	1350
	M	1.415	4.427	
	HOMO	-8.198	-7.742	
CAM-B3LYP/aug-cc-pvdz	LUMO	0.173	-0.253	
	E.G.	8.371	7.489	
	β_{tot}	192.10	162.10	
	M	1.480	4.456	
	HOMO	-8.155	-7.626	
M062X/6-311++G**	LUMO	-0.101	-0.541	
	E.G.	8.054	7.085	
	β_{tot}	194.19	158.64	
	M	1.357	4.365	
	HOMO	-8.069	-7.645	
M062X/aug-cc-pvdz	LUMO	-0.111	-0.528	
	E.G.	7.958	7.117	
	β_{tot}	204.14	181.59	
	M	1.460	4.516	7.160
	HOMO	-8.773	-8.278	-
ωB97XD/6-311++G**	LUMO	0.838	0.389	-
	E.G.	9.611	8.667	7.96
	β_{tot}	200.14	150.31	1350
	M	1.371	4.444	
	HOMO	-8.724	-8.241	
ωB97XD/aug-cc-pvdz	LUMO	0.839	0.383	
	E.G.	9.563	8.624	
	β_{tot}	198.65	167.58	
Expermintal ^b	μ	1.39	4.26	
Experimental ^c	$\beta_{\Pi}(-2\omega;\omega;\omega)$	-	-	1072 ± 44

^a Taken from Reference [54]; ^b Taken from Reference [7]; ^c Taken from Reference [55].

The dipole moments (μ) , the frontier orbitals (FMOs) (Highest Occupied Molecular Orbitals (HOMOs) and Lowest Unoccupied Molecular Orbitals (LUMOs)) energies together with the energy gaps (E.G.) of 2-HPY and 2-PY, which were computed by applying the aforementioned elected levels of theory, are listed in Table 7. For comparison purposes, some calculated [54] and measured [55] total

hyperpolarizabilities for p-nitro-aniline (pNA), as a prototypical NLO compound, are also recorded. All elected levels of theory estimated the dipole moments of 2-PY to be ca. three times those of 2-HPY. Regardless of the method used, the $6-311++G^{**}$ basis set computed larger dipole moments (4%-7%) compared to those obtained by aug-cc-pvdz basis set; with the ones estimated by the latter basis set approached closely (2%-4%) the experimental values [7]. It is apparent from Table 7 that the values of the dipole moments depend on the method used rather than the accompanying basis set.

The HOMO-LUMO energy gaps (E.G.) for 2-HPY were estimated to be higher than those for 2-PY by all elected levels of theory (Table 7). It can be seen that the traditional hybrid B3LYP method yielded lower values compared to those computed by the LC-DFT functionals (CAM-B3LYP and wB97XD) and the global hybrid functional with 54% HF exchange (M062X). This means that the effect of the long-range correction [29], has increased the E.G. by 46%–68%; whilst the inclusion of dispersion correction [34] inflicted a further increase by 9%–19%. The implication of 54% HF on the DFT functional [35] has again brought about an E.G. rise of 41%–51%. It is noteworthy that the basis set effect is minimal (less than 1%) compared to that of the functionals; with the 6-311++G** basis set computing slightly higher values compared to those obtained from aug-cc-pvdz.

The frontier molecular orbitals (FMOs) of 2-HPY and 2-PY computed by applying B3LYP/6-311++ G^{**} level of theory are depicted in Figure 4. Their LUMOs are distributed mainly over the pyridine ring as $\pi(C=N)$ and $\pi(C=C)$ antibonding orbitals; while their HOMOs are delocalized also over the pyridine ring but as $\pi(C=N)$ and $\pi(C=C)$ bonding orbitals together with oxygen atom lone pairs. Before we take the discussion of MOs any further, let us emphasize that the Kohn–Sham (KS) MO's resembles those obtained from a typical HF calculations. Cramer has provided a detailed discussion of this point [56]. Furthermore, an exposition of the concept of electronegativity as the negative average of the KS HOMO and LUMO energies and the chemical potential (χ) as lying midway the HOMO-LUMO energy gap has been discussed by Feller and Peterson [57].

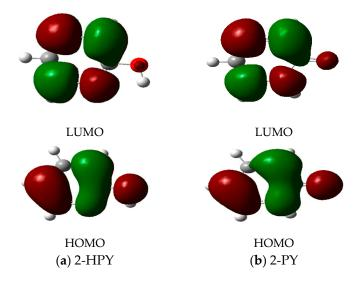


Figure 4. Frontier Molecular Orbitals of (a) 2-Hydroxyprydine (2-HPY) and (b) 2-pyridone (2-PY) which were calculated by using CAM-B3LYP/aug-cc-pvdz level of theory.

A glimpse at Table 7 and Figure 5 shows that the traditional hybrid functional (B3LYP) destabilized the HOMOs but stabilized the LUMOs; rendering lower E.Gs. The application of CAM-B3LYP (long-range correction) and ω B97XD (dispersion correction) functionals has immensely stabilized the HOMOs and destabilized the LUMOs; leading to too high E.Gs. In contrast, the employment of M062X functional (54% HF) has little effect on FMOs compared to that of the B3LYP functional; yielding comparatively slightly higher E.Gs. The lucid impact on the energy gaps follows the sequence: ω B97XD > CAM-B3LYP > M062X > B3LYP. The aug-cc-pvdz basis set estimated slightly lower energy

gaps compared to those computed by 6-311++G**. All these results are in adorable congruence with prior findings [58–60].

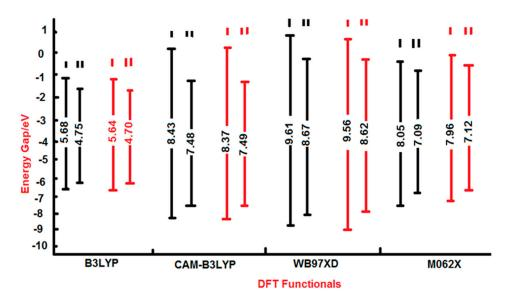


Figure 5. Schematic molecular orbital energy level diagram for the energy gaps of 2-HPY (I); and 2-PY (II) tautomers. It has been drawn using data from B3LYP, CAM-B3LYP, M062X and wB97XD functionals with 6-311++ G^{**} (black lines); and aug-cc-pvdz (red lines) basis sets.

Table 7 lists the total hyperpolarizabilities (β_{tot}) of 2-HPY and 2-PY which are computed by utilizing B3LYP, CAM-B3LYP, M062X and ω B97XD functionals with 6-311++G** and aug-cc-pvdz basis sets. Apart from the value obtained for 2-PY using M062X/aug-cc-pvdz level of theory and regardless of the basis set used, the β_{tot} values computed by the traditional hybrid functional (B3LYP) are generally higher than those obtained from M062X, CAM-B3LYP and ω B97XD functionals [59]. In contrast, the CAM-B3LYP functional yielded comparatively the lowest values, with the exception of that for 2-HPY obtained from M062XA/6-311++G** level of theory. It is interesting to note that the total hyperpolarizabilities of 2-HPY are higher than those of 2-PY by 4%–33%.

However, in comparison to the calculated [54] and measured [55] hyperpolarizabilities of pNA, our estimated β_{tot} values for 2-HPY and 2-PY are extremely small. Therefore, both the perfectly planar 2-HPY and 2-PY could not show any appreciable NLO properties. The reason could be due to the absence of an electron-donating group for a typical push-pull π -conjugated system [58]. Therefore, their NLO properties could supposedly be sutured and extremely consolidated by attaching any electron-donating group, opposite to the electron-withdrawing hydroxy or oxygen moieties.

It has been established theoretically [61] and in two independent studies by de Silva et al. [62,63] on novel charge transfer molecular systems and experimentally [64] that the total hyperpolarizabilities are inversely proportional to the energy gaps. That is, the smaller energy gaps encourage the eventuality of charge transfer, which in turn render higher NLO characters. As seen from Table 7, our elected tautomers infringe this criterion. It is noteworthy that a few other agents transcribe the boosted NLO characters. They comprise, in addition to small energy gaps, planarity, large dipole moments, bond length alternation, presence of electron withdrawing and donating groups and formation of H-bonding [65,66]. 2-HPY and 2-PY tautomers are devoid of a donor-acceptor push-pull system; which is the most influential factor in dictating the enhanced total hyperpolarizability. It is interesting to perceive that although 2-PY has smaller energy gaps and larger dipole moments compared to 2-HPY; the latter showed relatively a slightly higher total hyper polarizability. This is could be due to bond length alternation of the two tautomers compared with their parent pyridine. That is, the optimized geometries of 2-HPY, 2-PY and pyridine obtained by using CAM-B3LYP/aug-cc-pvdz level of theory

(see Figure 1) showed that the C–C double bonds of 2-HPY get a bit longer while the single bonds become a bit shorter compared to those of 2-PY; leading to the enhancement of hyperpolarizability.

3. Computational Details

The ab initio quantum mechanical molecular orbital calculations were performed using the Gaussian09 program [53]. The structure and properties of the studied molecules were visualized by using GaussView [67] and Chemcraft [68] softwares. The transition state (T.S.) between 2-HPY and 2-PY was located with the Berry Keyword [69]. Intrinsic Reaction Coordinate (IRC) [70] monitored the potential energy profile for this tautomerization. A number of density functional theory (DFT) [71] and coupled cluster with singles and doubles (CCSD) [36] methods were tested. They are combined with the triple zeta and polarization functions at the hydrogen and carbon atoms (6-311++G**) [37–39] and augmented correlation consistent polarization with double zeta functions (aug-cc-pvdz) [30] basis sets to optimize the geometrical structure of these substrates together with their kinetic, thermodynamic and nonlinear optical (NLO) properties. The DFT functionals include the Becke, three-parameter, Lee-Yang-Parr exchange-correlation hybrid functional (B3LYP) [32,33], the Coulomb-attenuating method that combines the hybrid qualities of B3LYP and the long-range correction (CAM-B3LYP) [29], long-range corrected (LC) hybrid density functional with empirical atom-atom dispersion corrections (wB97XD) [34] and the Minnesota hybrid functional with 54% Hartree-Fock (HF) exchange (M062X) [35]. A natural bond orbital (NBO) analysis was performed by using the NBO Program as implemented in Gaussian 09 software package. The influence of bulk solvent was accounted for by the CPCM polarizable conductor calculation model as implemented in Gaussian 09. In the CPCM model [72], the solvent is represented by a constant dielectric medium surrounding a cavity built around the solute.

4. Conclusions

DFT functionals and CCSD method with 6-311++G** and aug-cc-pvdz basis sets were utilized to investigate the thermal tautomerization of 2-hydroxypyrine (2-HPY) and 2-Pyridone (2-PY). The optimized structures of the title molecules are in excellent agreement with the experimental and theoretical findings. The geometrical changes trace correctly the route of conversion from 2-HPY to 2-PY through the transition state (T.S.). We obtained a relatively high average activation barrier of 137.2 kJ/mol for a unimolecular 1,3-proton transfer tautomerism. It is reduced to 30.84 kJ/mol for a mixed dimer tautomerization using the same levels of theory. Therefore, the single molecular tautomerization is forbidden at low temperature; but could be feasible under high temperature or through proton tunneling. The CCSD method favoured 2-HPY over 2-PY by a relative energy stability very close to the microwave experimental value; while M062X overestimated it and B3LYP functional gave a reversed stability. Thermodynamically, 2-HPY is favoured at all temperatures. The 2-HPY tautomer is mostly stabilized by $\pi \rightarrow \pi^*$ interactions (173.50 kcal/mol); while 2-PY and T.S. are enhanced by $n \rightarrow \pi^*$ and $n \rightarrow n^*$ interactions that supported them by 183.15 and 100.36 kcal/mol, respectively. The comparatively minimum steric hindrance and electrostatic repulsion in 2-HPY vanquished the overwhelming hyperconjugative effect in 2-PY; leading to an overall relative stability of the former by 1.368 kJ/mol. The total hyperpolarizability of 2-HPY exceeds that of 2-PY despite the large dipole moment and smaller energy gap of the latter. The bond length alternation perceived to be the cause of the enhancement.

Future analysis of the extent and type of delocalization in the studied pyridine derivatives can in principle be carried out using newly developed indices [73,74]. The first is based on the ability to derive colored representations of widely employed distance-based topological indices from chemical reactivity electronegativity and chemical hardness [73]. This has been developed in the novel theoretical tool, meaningful topo-reactive or structure-reactivity indices with application to polycyclic aromatic hydrocarbons (PAHs). The second index [74] presents a new definition of the softness kernel based on the exchange–correlation density. This new kernel is shown to correspond to the change of electron

fluctuation upon external perturbation, thus helping to bridge the gap between conceptual density functional theory and some tools describing electron localization in molecules.

Supplementary Materials: Supplementary materials can be found at www.mdpi.com/1422-0067/17/10/1893/s1.

Acknowledgments: This Project was funded by the Deanship of Scientific Research (DSR) King Abdulaziz University, Jeddah, under grant No. 43-130-35-RG. The authors, therefore, acknowledge with thanks DSR support for Scientific Research.

Author Contributions: Safiyah A. Hejazi carried out some of the calculations and analyzed results. Osman I. Osman interpreted data and drafted the paper. Abdulrahman O. Alyoubi carried out some calculations and analyzed their results, Saadullah G. Aziz surveyed the literature for this research project and designed it. Rifaat H. Hilal critically revised and approved the paper.

Conflicts of Interest: The authors declare no conflict of interest.

References

- 1. Rawson, J.M.; Winpenny, R.E.P. The coordination derivatives chemistry of 2-pyridone and its derivatives. *Coord. Chem. Rev.* **1995**, *139*, 313–374. [CrossRef]
- 2. Yang, H.W.; Craven, B.M. Charge Density Study of 2-Pyridone. *Acta Crystallogr. Sect. B Struct. Sci.* **1998**, *54*, 912–920. [CrossRef]
- 3. Smets, J.; Maes, G. Matrix-isolation FT-IR study on the protomeric tautomerism 2-hydroxypyridine ⇒ 2-pyridone. *Chem. Phys. Lett.* **1991**, *187*, 532–536. [CrossRef]
- 4. Takasuka, M.; Saito, T.; Nakai, H. Fourier transform infrared spectrometric study of tautomeric (enol-keto) and dimeric equilibria in 2-hydroxypyridines and 1,3-cyclohexanediones in CHCl₃ and/or CCl₄ solutions. *Vib. Spectrosc.* **1996**, *13*, 65–74. [CrossRef]
- 5. Dkhissi, A.; Houben, L.; Smets, J.; Adamowicz, L.; Maes, G. Density functional theory and ab-initio computational study of the 2-hydroxypyridine/2-pyridone system: A comparison with FT-IR data from matrix isolation experiments. *J. Mol. Struct.* **1999**, 484, 215–227. [CrossRef]
- 6. Kim, S.K.; Ha, T.; Schermann, J.-P. Photoionization of 2-pyridone and 2-hydroxypyridine. *Phys. Chem. Chem. Phys.* **2010**, *12*, 3334–3335. [PubMed]
- 7. Hatherley, L.D.; Brown, R.D.; Godfrey, P.D.; Pierlot, A.P.; Caminati, W.; Damiani, D.; Melandri, S.; Favero, L.B. Gas-phase tautomeric equilibrium of 2-pyridinone and 2-hydroxypyridine by microwave spectroscopy. *J. Phys. Chem.* **1993**, 97, 46–51. [CrossRef]
- 8. Schlegel, H.B.; Gund, P.; Fluder, E.M. Tautomerization of formamide, 2-pyridone, and 4-pyridone: An ab initio study. *J. Am. Chem. Soc.* **1982**, *104*, 5347–5351. [CrossRef]
- 9. Katritzky, A.R.; Szafran, M.; Stevens, J. AM1 study of the tautomerism of 2- and 4-pyridones and their thio-analogs. *J. Mol. Struct. THEOCHEM* **1989**, *184*, 179–192. [CrossRef]
- 10. Parchment, O.G.; Burton, N.A.; Hiller, I.H. Tautomeric equilibrium of 2-hydroxypyridine/2-pyridone: Does a theoretical—Experimental discrepancy exist? *Chem. Phys. Lett.* **1993**, 203, 46–48. [CrossRef]
- 11. Beak, P.; Fry, F.S.; Lee, J.; Steele, F. Equilibration studies. Protomeric equilibria of 2- and 4-hydroxypyridines, 2- and 4-hydroxypyrimidines, 2- and 4-mercaptopyridines, and structurally related compounds in the gas phase. *J. Am. Chem. Soc.* **1976**, *98*, 171–179. [CrossRef]
- 12. Cook, M.J.; El-Abbady, S.; Katritzky, A.R.; Guimon, C.; Pfister-Guillouzo, G. Photoelectron spectra of hydroxy-and mercapto-pyridines and models of fixed structure. *J. Chem. Soc. Perkin Trans.* 2 **1977**, 13, 1652–1656. [CrossRef]
- 13. Aue, D.H.; Betowski, L.D.; Davidson, W.R.; Bowers, M.T.; Beak, P.; Lee, J. Gas-phase basicities of amides and imidates. Estimation of protomeric equilibrium constants by the basicity method in the gas phase. *J. Am. Chem. Soc.* 1979, 101, 1361–1368. [CrossRef]
- 14. Frank, J.; Katritzky, A.R. Tautomeric pyridines. Part XV. Pyridone–hydroxypyridine equilibria in solvents of differing polarity. *J. Chem. Soc. Perkin Trans.* 2 **1979**, 12, 1428–1431. [CrossRef]
- 15. Penfold, B.R. The Electron Distribution in Crystalline α Pyridone. *Acta Crystallogr.* **1953**, *6*, 591–600. [CrossRef]
- Ohms, U.; Guth, H.; Heller, E.; Dannöhl, H.; Schweig, A. Comparison of Observed and Calculated Electron-Density 2-Pyridone, C₅H₅NO, Crystal-Structure Refinements at 295 K and 120 K, Experimental and Theoretical Deformation Density Studies. Z. Kristallogr. 1984, 169, 185–200. [CrossRef]

- 17. Beak, P.; Covington, J.B. Solvent effects on protomeric equilibriums: Quantitative correlation with an electrostatic hydrogen-bonding model. *J. Am. Chem. Soc.* **1978**, *100*, 3961–3963. [CrossRef]
- 18. Forlani, L.; Cristoni, G.; Boga, C.; Todesco, P.E.; del Vecchio, E.; Selva, S.; Monari, M. Reinvestigation of the tautomerism of some substituted 2-hydroxypyridines. *Arkivoc* **2002**, *11*, 198–215.
- 19. Mirek, J.; Syguła, A. MNDO study on relative stabilities of monosubstituted pyridine tautomers. *J. Mol. Struct. THEOCHEM* **1981**, *86*, 85–90. [CrossRef]
- 20. Wong, M.W.; Wiberg, K.B.; Frisch, M.J. Solvent effects. 3. Tautomeric equilibria of formamide and 2-pyridone in the gas phase and solution: An ab initio SCRF study. *J. Am. Chem. Soc.* **1992**, *114*, 1645–1652. [CrossRef]
- 21. Parchment, O.G.; Burton, N.A.; Hillier, I.H.; Vincent, M.A. Predictions of tautomeric equilibria in 2-hydroxypyridine and pyridine-2-thiol: Correlation effects and possible discrepancies with experiment. *J. Chem. Soc. Perkin Trans.* 2 **1993**, 5, 861–863. [CrossRef]
- 22. Scanlan, M.J.; Hillier, I.H.; Davies, R.H. Prediction of tautomeric equilibria of hydroxypyridines by ab initio molecular orbital methods. *J. Chem. Soc. Chem. Commun.* **1982**, 12, 685–686. [CrossRef]
- 23. Hall, R.J.; Burton, N.A.; Ian, H.; Hillier, I.H.; Phillip, E.; Young, P.E. Tautomeric equilibria in 2-hydroxypyridine and in cytosine: An assessment of density functional methods, including gradient corrections. *Chem. Phys. Lett.* **1994**, 220, 129–132. [CrossRef]
- 24. Lledos, A.; Bertran, J. Lactam/lactim tautomeric interconversion mechanism of 2-pyridone in aqueous solution. *Tetrahedron Lett.* **1981**, 22, 775–778. [CrossRef]
- 25. Scanlan, M.J.; Hillier, I.H. On the mechanism of proton transfer in the 2-hydroxypyridine α 2-pyridone tautomeric equilibrium. *Chem. Phys. Lett.* **1984**, *107*, 330–332. [CrossRef]
- 26. Moreno, M.; Miller, W.H. On the tautomerization reaction 2-pyridone*2-hydroxypyridine: An ab initio study. *Chem. Phys. Lett.* **1990**, *171*, 475–479. [CrossRef]
- 27. Abdulla, H.I.; El-Bermani, M.F. Infrared studies of tautomerism in 2-hydroxypyridine 2-thiopyridine and 2-aminopyridine. *Spectrochim. Acta Part A Mol. Biomol. Spectrosc.* **2001**, *57*, 2659–2671. [CrossRef]
- 28. Leś, A.; Adamowicz, L.; Nowak, M.J.; Lapinski, L. Concerted biprotonic tautomerism of 2-hydroxypyridine. *J. Mol. Struct. THEOCHEM* **1994**, *312*, 157–166. [CrossRef]
- 29. Yanai, T.; Tew, D.P.; Handy, N.C.A. New hybrid exchange–correlation functional using the Coulomb-attenuating method (CAM-B3LYP). *Chem. Phys. Lett.* **2004**, 393, 51–57. [CrossRef]
- 30. Dunning, T.H., Jr. Gaussian basis sets for use in correlated molecular calculations. I. The atoms boron through neon and hydrogen. *J. Chem. Phys.* **1989**, *90*, 1007–1023. [CrossRef]
- 31. Wiberg, K.B. Basis Set Effects on Calculated Geometries: 6-311-G** vs. aug-cc-pvdz. *J. Comput. Chem.* **2004**, 25, 1342–1346. [CrossRef] [PubMed]
- 32. Becke, A.D. Density-functional exchange-energy approximation with correct asymptotic behavior. *Phys. Rev.* **1988**, *38*, 3098–3100. [CrossRef]
- 33. Lee, C.; Yang, W.; Parr, G. Development of the Colle-Salvetti correlation-energy formula into a functional of the electron density. *Phys. Rev. B* **1988**, *37*, 785–789. [CrossRef]
- 34. Chai, J.-D.; Head-Gordon, M. Long-range corrected hybrid density functionals with damped atom–atom dispersion corrections. *Phys. Chem. Chem. Phys.* **2008**, *10*, 6615–6620. [CrossRef] [PubMed]
- 35. Zhao, Y.; Truhlar, D.G. The M06 suite of density functionals for main group thermochemistry, thermochemical kinetics, noncovalent interactions, excited states, and transition elements: Two new functionals and systematic testing of four M06-class functionals and 12 other functionals. *Theor. Chem. Acc.* 2008, 120, 215–241.
- 36. Scuseria, G.E.; Janssen, C.L.; Schaefer, H.F., III. An efficient reformulation of the closed-shell coupled cluster single and double excitation (CCSD) equations. *J. Chem. Phys.* **1988**, *89*, 7382–7387. [CrossRef]
- 37. Krishnan, R.; Binkley, J.S.; Seeger, R.; Pople, J.A. Self-consistent molecular orbital methods. XX. A basis set for correlated wave functions. *J. Chem. Phys.* **1980**, *72*, 650–654. [CrossRef]
- 38. Clark, T.; Chandrasekhar, J.; Spitznagel, G.W.; Schleyer, P.V.R. Efficient diffuse function-augmented basis-sets for anion calculations. 3. The 3-21+G basis set for 1st-row elements, Li-F. *J. Comput. Chem.* **1983**, *4*, 294–301. [CrossRef]
- 39. Frisch, M.J.; Pople, J.A.; Binkley, J.S. Self-Consistent Molecular Orbital Methods 25. Supplementary Functions for Gaussian Basis Sets. *J. Chem. Phys.* **1984**, *80*, 3265–3269. [CrossRef]
- 40. Wollrab, J.E.; Laurie, V.W. Microwave Spectrum of Dimethylamine. *J. Chem. Phys.* **1968**, 48, 5058–5066. [CrossRef]

- 41. Lifshitz, A.; Frenklach, M.; Burcat, A. Structural isomerization allene↔propyne. Studies with a single pulse shock tube. *J. Phys. Chem.* **1975**, *79*, 1148–1152. [CrossRef]
- 42. Jimenez, V.; Alderete, J.B. Complete basis set calculations on the tautomerism and protonation of triazoles and tetrazoles. *J. Mol. Struct. THEOCHEM* **2006**, 775, 1–7. [CrossRef]
- 43. Tautermann, C.S.; Voegele, A.F.; Liedl, K.R. The ground state tunneling splitting of the 2-pyridone 2-hydroxypyridine dimer. *Chem. Phys.* **2003**, 292, 47–52. [CrossRef]
- 44. Lia, G.-S.; Ruiz-Lbpez, M.F.; Zhang, M.-S.; Maigret, B. Ab initio calculations of tautomer equilibrium and protonation enthalpy of 4- and 5-methylimidazole in the gas phase: Basis set and correlation effects. *J. Mol. Struct. THEOCHEM* **1998**, 422, 197–204. [CrossRef]
- 45. Rendell, A.P.; Guest, M.F.; Kendall, R.A. Distributed data parallel coupled-cluster algorithm: Application to the 2-hydroxypyridine/2-pyridone tautomerism. *J. Comput. Chem.* **1993**, *14*, 1429–1439. [CrossRef]
- 46. Reed, A.E.; Curtiss, L.A.; Weinhold, F. Intermolecular interactions from a natural bond orbital, donor-acceptor viewpoint. *Chem. Rev.* **1988**, *88*, 899–926. [CrossRef]
- 47. Reed, A.E.; Weinhold, F. Natural bond orbital analysis of near Hartree–Fock water dimer. *J. Chem. Phys.* **1983**, *78*, 4066–4073. [CrossRef]
- 48. Wang, K.; Shan, X.; Chen, X. Electron propagator theory study of 2-aminoethanol conformers. *J. Mol. Struct. THEOCHEM* **2009**, 909, 91–95. [CrossRef]
- 49. Song, L.; Lin, Y.; Wu, W.; Zhang, Q.; Mo, Y. Steric Strain versus Hyperconjugative Stabilization in Ethane Congeners. *J. Phys. Chem. A* **2005**, *109*, 2310–2316. [CrossRef] [PubMed]
- 50. Yamamoto, T.; Kaneno, D.; Tomoda, D. The Origin of Cis Effect in 1,2-Dihaloethenes: The Quantitative Comparison of Electron Delocalizations and Steric Exchange Repulsions. *Bull. Chem. Soc. Jpn.* **2008**, *81*, 1415–1422. [CrossRef]
- 51. Pophristic, V.; Goodman, L. Hyperconjugation not steric repulsion leads to the staggered structure of ethane. *Nature* **2001**, *411*, 565–568. [CrossRef] [PubMed]
- 52. Glendenning, E.D.; Reed, A.E.; Carpenter, J.E.; Weinhold, F. *NBO Version 3.1*, Gaussian Inc.: Pittsburg, PA, USA, 2001.
- 53. Gaussian, Inc. *Gaussian 09, Revision A.02*, Frisch, M.J., Trucks, G.W., Schlegel, H.B., Scuseria, G.E., Robb, M.A., Cheeseman, J.R., Scalmani, G., Barone, V., Mennucci, B., Petersson, G.A., et al., Eds.; Gaussian, Inc.: Wallingford, CT, USA, 2009.
- 54. Garza, A.J.; Osman, O.I.; Scuseria, G.E.; Wazan, N.A.; Khan, S.B.; Asiri, A.M. Nonlinear optical properties of DPO and DMPO: A theoretical and computational study. *Theor. Chem. Acc.* **2013**, *132*, 1384–1390. [CrossRef]
- 55. Kaatz, P.; Donley, E.A.; Shelton, D.P. A comparison of molecular hyperpolarizabilities from gas and liquid phase measurements. *J. Chem. Phys.* **1998**, *108*, 849–856. [CrossRef]
- 56. Cramer, C.J. (Ed.) *Essentials of Computational Chemistry*, 2nd ed.; Theories and Models, Chapter 8.5 Advantage and Disadvantages of DFT Compared to MO Theory; John Wily & Sons Ltd.: New York, NY, USA, 2002.
- 57. Feller, D.; Peterson, K.A. Probing the limits of accuracy in electronic structure calculations: Is theory capable of results uniformly better than "chemical accuracy"? *J. Chem. Phys.* **2007**, *126*, 114105. [CrossRef] [PubMed]
- 58. Garza, A.J.; Scuseria, G.E.; Khan, S.B.; Asiri, A.M. Assessment of long-range corrected functionals for the prediction of non-linear optical properties of organic materials. *Chem. Phys. Lett.* **2013**, 575, 122–125. [CrossRef]
- 59. Champagne, B.; Perpete, E.A.; Jacquemin, D.; van Gisbergen, S.J.A.; Baerends, E.J.; Soubra-Ghaou, C.; Robins, K.A.; Kirtman, B. Assessment of conventional density functional schemes for computing the dipole moment and (hyper)polarizabilities of push–pull π-conjugated systems. *J. Phys. Chem. A* 2000, 104, 4755–4763. [CrossRef]
- 60. Solomon, R.V.; Veerapandian, P.; Vedha, S.A.; Venuvanalingam, P. Tuning nonlinear optical and optoelectronic properties of vinyl coupled triazene chromophores: A density functional theory and time-dependent density functional theory investigation. *J. Phys. Chem. A* **2012**, *116*, 4667–4677. [CrossRef] [PubMed]
- 61. Loboda, O.; Zalesny, R.; Avramopoulos, A.; Luis, J.M.; Kirtman, B.; Tagmatarchis, N.; Reis, H.; Papadopoulos, M.G. Linear and nonlinear optical properties of [60]fullerene derivatives. *J. Phys. Chem. A* **2009**, *113*, 1159–1170. [CrossRef] [PubMed]
- 62. Thanthiriwatte, K.S.; Nalin de Silva, K.M. Non-linear optical properties of novel fluorenyl derivatives—Ab initio quantum chemical calculations. *J. Mol. Struct. THEOCHEM* **2002**, *617*, 169–175. [CrossRef]

- 63. Sriyanka Mendis, B.A.; Nalin de Silva, K.M. A comprehensive study of non-linear optical properties of novel charge transfer molecular systems. *J. Mol. Struct. THEOCHEM* **2004**, *678*, 31–38. [CrossRef]
- 64. Asiri, A.M.; Khan, S.A.; Al-Amoudi, M.S.; Alamry, K.A. Synthesis, characterization, absorbance, fluorescence and non-linear optical properties of some donor acceptor chromophores. *Bull. Korean Chem. Soc.* **2012**, 33, 1900–1906. [CrossRef]
- 65. Tillekaratne, A.D.; de Silva, R.M.; Nalin de Silva, K.M. Push–pull porphyrins as non-linear optical materials: Ab initio quantum chemical calculations. *J. Mol. Struct. THEOCHEM* **2003**, *638*, 169–176. [CrossRef]
- Marder, S.R.; Cheng, L.-T.; Tiemann, B.G.; Friedli, A.C.; Blanchard-Desce, M.; Perry, J.W.; Skindhøj, J. Large First Hyperpolarizabilities in Push–Pull Polyenes by Tuning of the Bond Length Alternation and Aromaticity. Science 1994, 263, 511–514. [CrossRef] [PubMed]
- 67. Dennington, R.; Keith, T.; Millam, J. Gauss View, version 5; Semichem Inc.: Shawnee Mission, KS, USA, 2009.
- 68. Geomodeling in GeoGraphix. Available online: http://www.chemcraftprog.com (accessed on 8 April 2016).
- 69. Berry, R.S.; Davidovits, P.; McFadden, D.L. Alkali Halide Vapors; Academic Press: New York, NY, USA, 1979.
- 70. Fukui, K. The path of chemical reactions—The IRC approach. Acc. Chem. Res. 1981, 14, 363–368. [CrossRef]
- 71. Kohn, W.; Sham, L.J. Self-Consistent Equations Including Exchange and Correlation Effects. *Phys. Rev.* **1965**, 140, A1133–A1138. [CrossRef]
- 72. Cossi, M.; Rega, N.; Scalmani, G.; Barone, V. Energies, structures, and electronic properties of molecules in solution with the C-PCM solvation model. *J. Comp. Chem.* **2003**, *24*, 669–681. [CrossRef] [PubMed]
- 73. Putz, M.V.; Ori, O.; Cataldo, F.; Putz, A. Parabolic Reactivity "Coloring" Molecular Topology: Application to Carcinogenic PAHs. *Curr. Org. Chem.* **2016**, *20*, 2816–2830. [CrossRef]
- 74. Matito, E.; Putz, M.V. New Link between Conceptual Density Functional Theory and Electron Delocalization. *J. Phys. Chem. A* **2011**, *115*, 12459–12462. [CrossRef] [PubMed]



© 2016 by the authors; licensee MDPI, Basel, Switzerland. This article is an open access article distributed under the terms and conditions of the Creative Commons Attribution (CC-BY) license (http://creativecommons.org/licenses/by/4.0/).