

Short Note

5-Dimethylamino-1-phenylchromeno[2,3-c]pyrazol-4(1H)-one

Angelika Ebner and Wolfgang Holzer *

Department of Drug and Natural Product Synthesis, Faculty of Life Sciences, University of Vienna, Althanstrasse 14, A-1090 Vienna, Austria

* Author to whom correspondence should be addressed; E-Mail: wolfgang.holzer@univie.ac.at.

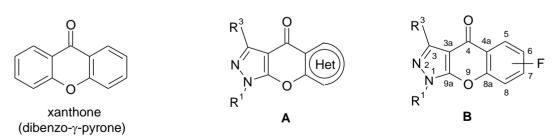
Received: 9 October 2010 / Accepted: 4 November 2010 / Published: 5 November 2010

Abstract: The title compound was prepared by treatment of 5-fluoro-1-phenylchromeno [2,3-c]pyrazol-4(1*H*)-one with aqueous dimethylamine. Detailed spectroscopic data (¹H NMR, ¹³C NMR, ¹⁵N NMR, IR, MS) are presented.

Keywords: chromeno[2,3-c]pyrazol-4(1H)-one; nucleophilic substitution; DMF

In the course of a program devoted to the synthesis of new heterocyclic scaffolds we recently presented the synthesis of various heterocyclic xanthone analogues of type **A** containing a [5,6]pyrano[2,3-c]pyrazol-4(1*H*)-one substructure (Figure 1) [1-7]. In these compounds, one benzene ring of the parent xanthone is replaced by a pyrazole system and the other one by a variable heteroaromatic moiety or by a (substituted) benzene ring.

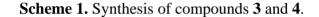
Figure 1.

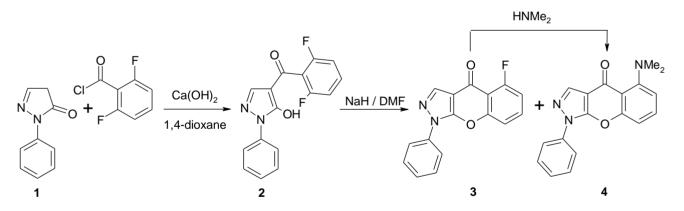


Due to the importance of fluorinated compounds in medicinal chemistry [8-12] we also synthesized appropriate congeners **B** carrying fluoro substituents at different positions of a chromeno[2,3-c]pyrazol-4(1*H*)-one scaffold, for instance at positions 5, 6, 7 and 8 (Figure 1) [13]. During the synthesis of 5-fluoro-1-phenylchromeno[2,3-c]pyrazol-4(1*H*)-one (**3**, Scheme 1) we observed an

interesting phenomenon. The preparation of **3** was accomplished by cyclization of intermediate **2**, which was obtained upon reaction of 1-phenyl-2-pyrazolin-5-one (**1**) with 2,6-difluorobenzoyl chloride under the conditions described by Jensen for the C-4 acylation of pyrazolones (calcium hydroxide, dioxane, reflux) [14]. When the cyclization of **2** (NaH/DMF) was carried out under forced conditions and prolonged heating, besides the desired fluoro compound **3** also the corresponding dimethylamino congener **4** was obtained in increasing extent (Scheme 1). This finding can be accounted to the known decomposition of DMF (*N*,*N*-dimethylformamide) at its boiling temperature, leading to the liberation of dimethylamine [15]. This process can also occur at lower temperatures when catalyzed by basic or acidic materials [15]. This special property of DMF has been actually utilized for *N*,*N*-dimethylaminations of reactive aryl or benzyl halides with DMF, either in the presence or absence of catalysts [16]. Also the conversion of active haloheteroarenes into the corresponding *N*,*N*-dimethylamino compounds has been described in this way, as an example the synthesis of 6-chloro-3-(dimethylamino)pyridazine from 3,6-dichloropyridazine (95% yield) via 48 hours reflux in DMF solution may serve [16].

For comparison purposes, we prepared amine **4** in an alternative way, *i.e.* by reaction of **3** with excess aqueous dimethylamine. The latter procedure is definitely advantageous compared to the above mentioned one, as here the title compound is smoothly obtained under mild conditions without any by-products, thus superseding a chromatographic separation (Scheme 1).





A detailed characterization of compound **4** including IR, MS and NMR (¹H, ¹³C, ¹⁵N) spectral data as well as microanalytical data is given in the Experimental. Full and unambiguous assignment of all ¹H, ¹³C and ¹⁵N NMR resonances was achieved by combined application of standard NMR spectroscopic techniques such as ¹H-coupled ¹³C-NMR (gated decoupling), APT, COSY, NOESY, gs-HSQC and gs-HMBC [17].

Experimental

The melting point was determined on a Kofler hot-stage microscope and is uncorrected. The mass spectrum was obtained on a Shimadzu QP 1000 instrument (EI, 70 eV), the IR spectrum on a Perkin-Elmer FTIR 1605 spectrophotometer (KBr-disc). The elemental analysis was performed at the Microanalytical Laboratory, University of Vienna. All NMR spectra were recorded from CDCl₃ solutions on a Bruker Avance 500 instrument with a 'directly' detecting broadband observe probe (BBFO) at 298 K (500.13 MHz for ¹H, 125.76 MHz for ¹³C, 50.68 MHz for ¹⁵N). The centre of the solvent signal was used as an internal standard which was related to TMS with $\delta = 7.26$ ppm (¹H in CDCl₃) and $\delta = 77.0$ ppm (¹³C in CDCl₃). The digital resolutions were 0.2 Hz/data point in the ¹H and 0.4 Hz/data point in the ¹H-coupled ¹³C-NMR spectra (gated decoupling). The ¹⁵N NMR spectrum (gradient-selected ¹⁵N,¹H-HMBC) was referenced against external nitromethane.

5-Dimethylamino-1-phenylchromeno[2,3-c]pyrazol-4(1H)-one (4)

In a reaction flask closed with a balloon, to a solution of 5-fluoro-1-phenylchromeno[2,3-*c*]pyrazol-4(1*H*)-one (**3**) (28 mg, 0.1 mmol) in 1,4-dioxane (4 mL) was portionwise added an aqueous solution (40%) of dimethylamine (400 μ L) via syringe. Then the mixture was stirred at room temperature for 3 hours. Evaporation of the solvents under reduced pressure produced a light-colored residue which was washed with water and dried to afford 23 mg (75%) of chromatographically pure **4**. For analytical purposes the material was recrystallized from EtOH to give 19 mg (62%) of **4** as yellowish crystals with mp 184–186 °C.

IR (KBr) v (cm⁻¹): 1651 (C=O).

MS (EI, 70 eV): (*m*/*z*, %) 305 (M⁺, 32), 291 (20), 290 (100), 276 (52), 121 (15), 77 (31) 51 (28).

¹H NMR (CDCl₃): δ (ppm) 2.98 (s, 6H, NMe₂), 6.90 (dd, 1H, H-6, ³*J*(H6,H7) = 8.3 Hz, ⁴*J*(H6,H8) = 1.0 Hz), 6.96 (dd, 1H, H-8, ³*J*(H8,H7) = 8.2 Hz, ⁴*J*(H8,H6) = 1.0 Hz), 7.40 (m, 1H, Ph H-4), 7.47 (dd, 1H, H-7, ³*J*(H7,H6) = 8.3 Hz, ³*J*(H7,H8) = 8.2 Hz), 7.55 (m, 2H, Ph H-3,5), 7.90 (m, 2H, Ph H-2,6), 8.18 (s, 1H, H-3).

¹³C NMR (CDCl₃): δ (ppm) 44.8 (NMe₂, ¹*J* = 136.3 Hz, ³*J* = 4.1 Hz), 107.7 (C-3a, ³*J*(C3a,H3) = 9.8 Hz), 108.1 (C-8), 112.9 (C-6), 113.4 (C-4a), 121.0 (Ph C-2,6), 127.4 (Ph C-4), 129.4 (Ph C-3,5), 133.0 (C-7, ¹*J* = 160.9 Hz), 136.8 (C-3, ¹*J* = 193.6 Hz), 137.3 (Ph C-1), 151.6 (C-9a, ³*J*(C9a,H3) = 4.8 Hz), 154.4 (C-5), 157.9 (C-8a), 172.6 (C-4).

¹⁵N NMR (CDCl₃): δ (ppm) –325.5 (NMe), –188.8 (N-1), –91.7 (N-2).

Anal. Calcd for $C_{18}H_{15}N_3O_2$: C, 70.81%; H, 4.95%; N, 13.76%. Found: C, 70.47%; H, 4.73%; N 13.54%.

References and Notes

- 1. Eller, G.A.; Wimmer, V.; Haring, A.W.; Holzer, W. An Efficient Approach to Heterocyclic Analogues of Xanthone: A Short Synthesis of All Possible Pyrido[5,6]pyrano[2,3-*c*]pyrazol-4(1*H*)-ones. *Synthesis* **2006**, 4219–4229.
- 2. Eller, G.A.; Haring, A.W.; Datterl, B.; Zwettler, M.; Holzer W. Tri- and Tetracyclic Heteroaromatic Systems: Synthesis of Novel Benzo-, Benzothieno- and Thieno-Fused Pyrano[2,3-c]pyrazol-4(1*H*)-ones. *Heterocycles* **2007**, *71*, 87–104.

- Eller, G.A.; Holzer, W. A Convenient Approach to Heterocyclic Building Blocks: Synthesis of Novel Ring Systems Containing a [5,6]Pyrano[2,3-c]pyrazol-4(1*H*)-one Moiety. *Molecules* 2007, *12*, 60–73.
- Eller, G.A.; Datterl, B.; Holzer, W. Pyrazolo[4',3':5,6]pyrano[2,3-b]quinoxalin-4(1H)-one: Synthesis and Characterization of a Novel Tetracyclic Ring System. J. Heterocycl. Chem. 2007, 44, 1139–1143.
- Eller, G.A.; Wimmer, V.; Holzer, W. Synthesis of Novel Polycyclic Ring Systems Containing Two Pyrano[2,3-c]pyrazol-4(1*H*)-one Moieties. *Khim. Geterotsikl. Soedin.* 2007, 1251–1255; *Chem. Heterocycl. Comp.* 2007, 43, 1060–1064.
- Eller, G.A.; Habicht, D.; Holzer, W. Synthesis of a Novel Pentacycle: 8-Methyl-10phenylpyrazolo[4',3':5,6]pyrano[3,2-c][1,10]phenanthrolin-7(10H)-one. *Khim. Geterotsikl. Soedin.* 2008, 884–890; *Chem. Heterocycl. Comp.* 2008, 44, 709–714.
- Eller, G.A.; Zhang, Q.; Habicht, D.; Datterl, B.; Holzer, W. Synthesis and NMR Data of Pyrazolo[4',3':5,6]pyrano[2,3-b]pyrazin-4(1*H*)-ones: Derivatives of a Novel Tricyclic Ring System. *Acta Chim. Slov.* 2009, *56*, 521–526.
- Böhme, H.-J.; Banner, D.; Bendels, S.; Kansy, M.; Kuhn, B.; Müller, K.; Obst-Sander, U.; Stahl, M. Fluorine in Medicinal Chemistry. *ChemBioChem* 2004, *5*, 637–643.
- 9. Hagmann, W.K. The Many Roles for Fluorine in Medicinal Chemistry. J. Med. Chem. 2008, 51, 4359–4369.
- Liu, P.; Sharon, A.; Chu, C.K. Fluorinated nucleosides: Synthesis and biological implication. J. Fluorine Chem. 2008, 129, 129743–129766.
- Berkowitz, D.B.; Karukurichi, K.R.; de la Salud-Bea, R.; Nelson, D.L.; McCune, C.D. Use of fluorinated functionality in enzyme inhibitor development: Mechanistic and analytical advantages. *J. Fluorine Chem.* 2008, 129, 731–742.
- 12. Ojima, I. *Fluorine in Medicinal Chemistry And Chemical Biology*; Wiley: Chichester, UK, 2009; *Chem. Abstr.* **2009**, *152*, 399832.
- 13. Holzer, W.; Ebner, A.; Schalle, K.; Batezila, G.; Eller, G.A. Novel fluoro-substituted benzo- and benzothieno fused pyrano[2,3-*c*]pyrazol-4(1*H*)-ones. *J. Fluorine Chem.* **2010**, *131*, 1013–1024.
- 14. Jensen, B.S. The Synthesis of 1-Phenyl-3-methyl-4-acyl-pyrazolones-5. *Acta Chem. Scand.* **1959**, *13*, 1668–1670; *Chem. Abstr.* **1962**, *56*, 66890.
- 15. Perrin, D.D.; Armarego, W.L.F.; Perrin, D.R. *Purification of Laboratory Chemicals*, 2nd ed.; Pergamon Press: Oxford, UK, 1980; p. 224.
- 16. Lee, W.S.; Yoon, Y.-J.; Kim, S.-K. Reaction of Chloropyridazines with *N*,*N* Dimethylformamide. *J. Heterocycl. Chem.* **2000**, *37*, 1591–1595.
- 17. Braun, S.; Kalinowski, H.-O.; Berger, S. 150 and More Basic NMR Experiments: A Practical Course Second Expanded Edition; Wiley–VCH: Weinheim, Germany, 1998; Chem. Abstr. 1999, 131, 184497.

© 2010 by the authors; licensee MDPI, Basel, Switzerland. This article is an open access article distributed under the terms and conditions of the Creative Commons Attribution license (http://creativecommons.org/licenses/by/3.0/).