3-(3,5-difluorophenyl)-1-phenyl-1*H*-pyrazole-4-carboxalehyde

Naveen Kumar^{1,2}, Swamy Sreenivasa^{2,*} Vasantha Kumar¹ and Nadigar Revansiddappa Mohan³

- ¹ Department of Chemistry, Sri Dharmasthala Manjunatheshwara College (Autonomous), Ujire, Karnataka, INDIA
 - ² Department Studies and Research in Organic Chemistry, Tumkur University, Tumkur, Karnataka, INDIA
 - ² Department of Chemistry, Shridevi Post Graduate Centre, Sira Road, Tumkur- 52106, Karnataka, INDIA

- SUPPLEMENTARY MATERIAL -

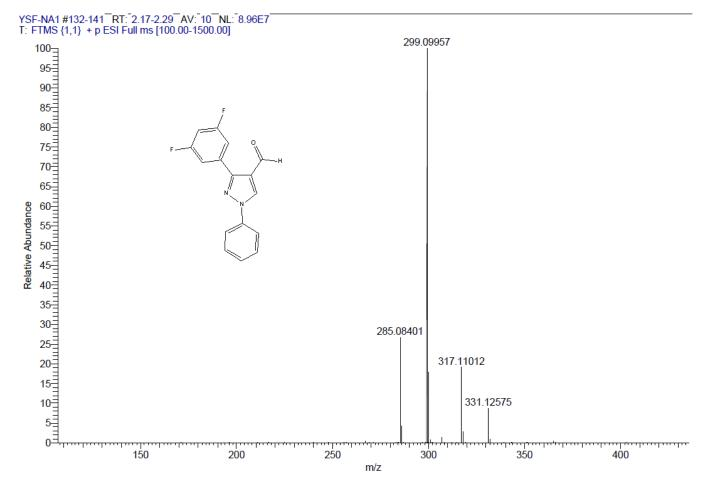


Figure S1. High Resolution Mass Spectra (HRMS) of 3-(3,5-difluorophenyl)-1-phenyl-1*H*-pyrazole-4-carboxalehyde (2)

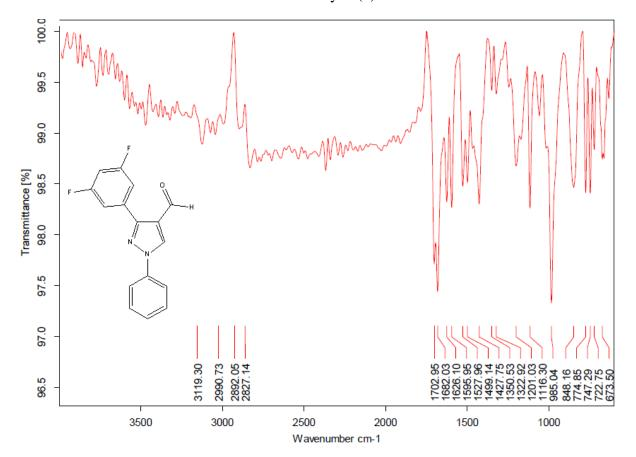


Figure S2. FT-IR Spectra of 3-(3,5-difluorophenyl)-1-phenyl-1H-pyrazole-4-carboxalehyde (2)

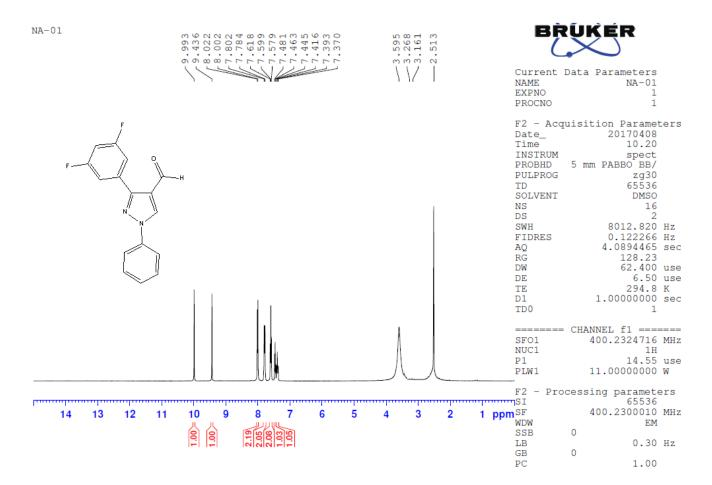


Figure S3. ¹H NMR of 3-(3,5-difluorophenyl)-1-phenyl-1*H*-pyrazole-4-carboxalehyde (2)

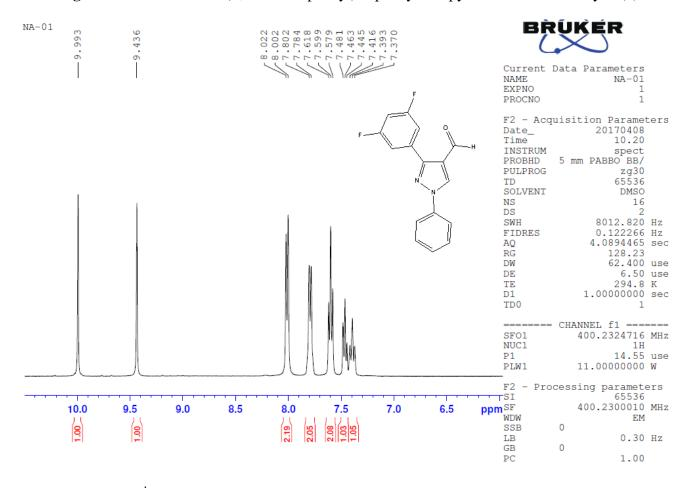


Figure S4. Expanded ¹H NMR spectra of 3-(3,5-difluorophenyl)-1-phenyl-1*H*-pyrazole-4-carboxalehyde (2)

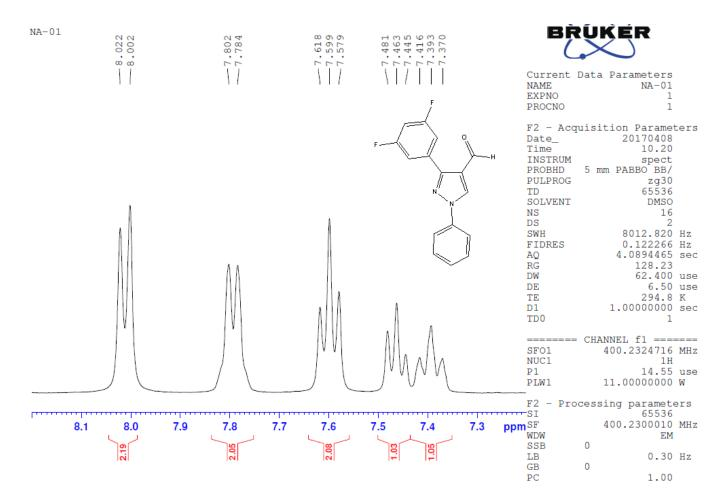


Figure S5. Expanded ¹H NMR spectra of 3-(3,5-difluorophenyl)-1-phenyl-1*H*-pyrazole-4-carboxalehyde (2)

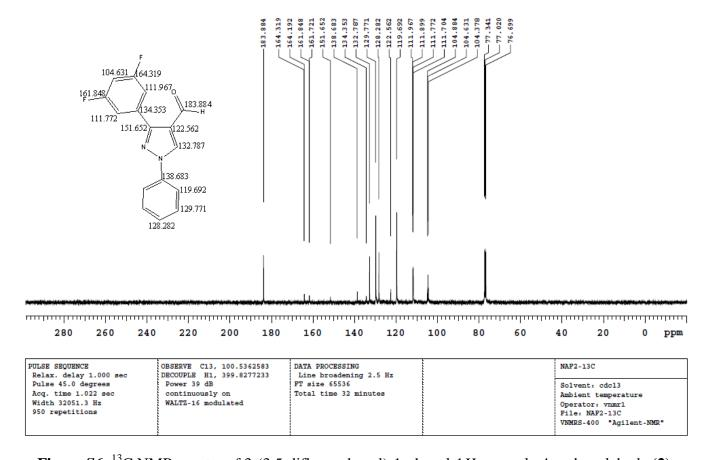


Figure S6. ¹³C NMR spectra of 3-(3,5-difluorophenyl)-1-phenyl-1*H*-pyrazole-4-carboxalehyde (2)

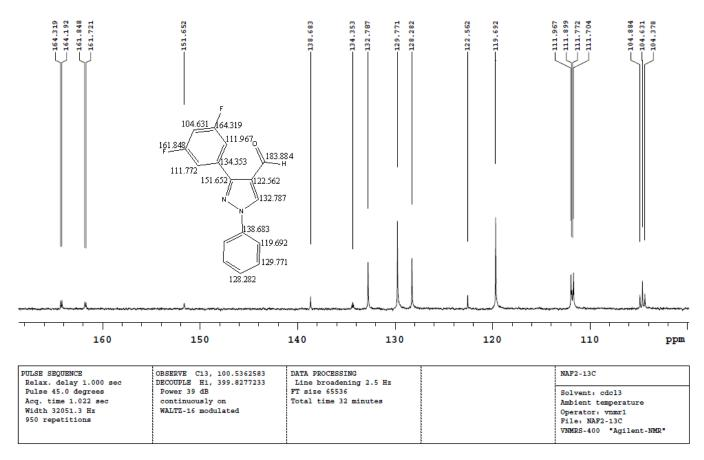


Figure S7. Expanded ¹³C NMR spectra of 3-(3,5-difluorophenyl)-1-phenyl-1*H*-pyrazole-4-carboxalehyde (2)

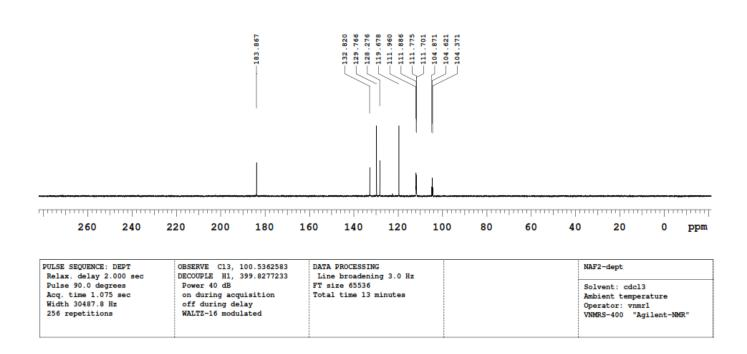


Figure S8. ¹³C NMR DEPT Spectra of 3-(3,5-difluorophenyl)-1-phenyl-1*H*-pyrazole-4-carboxalehyde (2)

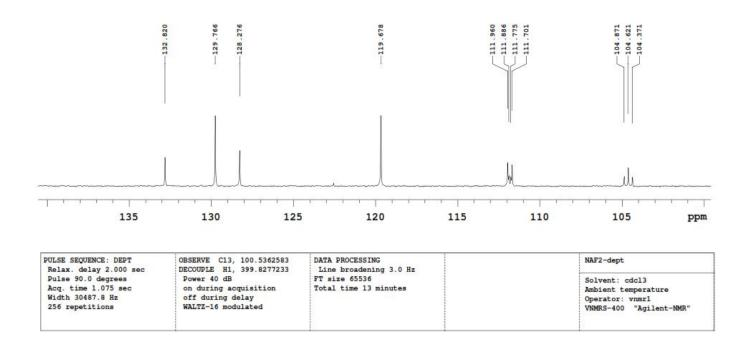


Figure S9. Expanded ¹³C NMR DEPT Spectra of 3-(3,5-difluorophenyl)-1-phenyl-1*H*-pyrazole-4-carboxalehyde (2)