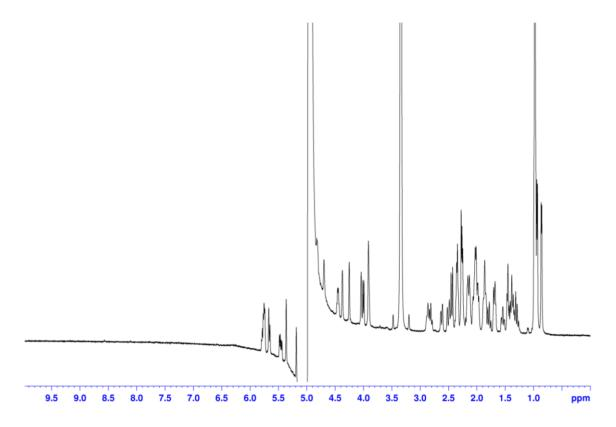
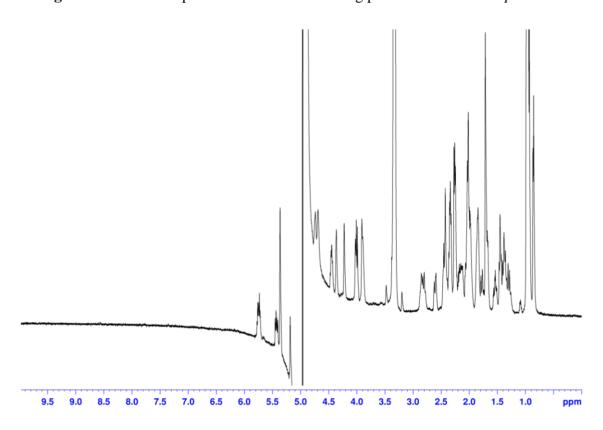
## **Supplementary Materials**

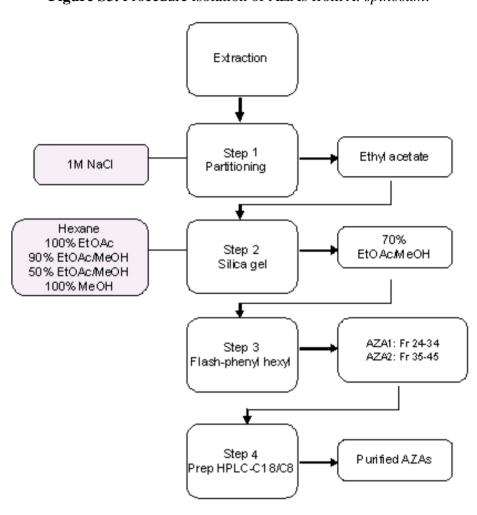
**Figure S1.** <sup>1</sup>H NMR spectrum of AZA1 following purification from *A. spinosum*.



**Figure S2.** <sup>1</sup>H NMR spectrum of AZA2 following purification from *A. spinosum*.



Mar. Drugs 2012, 10



**Figure S3.** Procedure isolation of AZAs from *A. spinosum*.