

Article

Investors' Perspectives on Barriers to the Deployment of Renewable Energy Sources in Chile

Shahriyar Nasirov ^{1,*}, Carlos Silva ¹ and Claudio A. Agostini ²

- ¹ Facultad de Ingeniería y Ciencias, Universidad Adolfo Ibáñez, Avenida Diagonal Las Torres 2640, Peñalolén, Santiago 7941169, Chile; E-Mail: c.silva@uai.cl
- ² School of Government, Universidad Adolfo Ibañez, Avenida Diagonal Las Torres 2640, Peñalolén, Santiago 7941169, Chile; E-Mail: claudio.agostini@uai.cl
- * Author to whom correspondence should be addressed; E-Mail: shahriyar.nasirov@uai.cl; Tel./Fax: +56-2-2331-1777.

Academic Editor: Vincenzo Dovì

Received: 9 February 2015 / Accepted: 22 April 2015 / Published: 30 April 2015

Abstract: In the last decade, the importance of exploiting Chile's Renewable Energy Sources (RESs) has increased significantly, as fossil fuel prices have risen and concerns regarding climate change issues grown, posing an important threat to its economy. However, to date, the advancement of Renewable Energy Technologies (RETs) in the country has been very limited due to various barriers. For this reason, identifying and mitigating the main barriers that hamper the advancement of RETs is necessary to allow the successful deployment of these technologies. Based on data collected from a questionnaire survey and interviews conducted among the major renewable project developers, the authors identify and rank the major barriers to the adoption of renewable energy technologies in Chile. Our findings show that the most significant barriers include "grid connection constraints and lack of grid capacity", "longer processing times for a large number of permits", "land and/or water lease securement" and "limited access to financing". Furthermore, we discuss the most critical barriers in detail together with policy recommendations to overcome them.

Keywords: renewables; energy; investors; Chile; barriers

1. Introduction

Chile is one of the fastest-growing economies in South America. From 1990 until 2014, Chile's GDP has more than tripled, which has led to reductions in the poverty levels from 38.6% in 1990 to 7.8% in 2013, reaching an energy access rate of 99% [1]. However, this ongoing dynamism in the economy and the significant well-being improvement in the population has resulted in a steep increase in energy demand, dragging the power sector into a critical situation due to a lag in the energy supply. Currently, Chile urgently requires dealing with large energy needs for its growing economy in a continuous and secure manner. The projection of the National Energy Commission (CNE) of Chile shows that with energy consumption increasing at the current average annual growth rate of 6%, implying that the country needs to double its energy capacity by adding an approximately 15,000 MW additional installed capacity by 2030 [2], making it more dependent on external sources. In addition, even though Chile is a minor contributor to global CO₂ emissions (0.2%), the existing upward trend in the CO₂ growth rate—a 110% increases between years 1990 and 2011—has raised environmental concerns [1].

As a result, the government has increasingly recognized the importance of deploying the potential of Renewable Energy Sources (RESs) and now identifies them as an opportunity to address energy security and fulfill environmental goals. Due to several geographic characteristics, Chile has highly favorable conditions for the deployment of renewable energy generating plants, which was critical in the decision of the Chilean government to include renewables as part of the solution to meet its energy needs. At a glance, the country appears as the promised land for renewable energy developers: large amounts of primary resources and a growing demand with high-energy prices. In addition, it is worth mentioning that Chile has very low tariffs for imported technology, reaching zero in most cases due to free trade agreements, and prides itself on having an open and transparent economy. However, despite the favorable conditions and the government goals, several obstacles still exist preventing the implementation of renewable projects on even more significant numbers. As a matter of fact, renewable energy projects with environmental approval reached 20,780 MW in 2014, but less than 10% of the capacity of these projects (2050 MW) has materialized to date [3]. It is then difficult to clearly understand why renewables do not seem to take off in the country as planned and there must be some barriers slowing and stopping the advancement of renewables. The focus of this paper is to contribute to the identification and description of the barriers to the development of renewable energy projects in Chile.

The discussion of barriers to RES deployment is certainly an important issue given the fact that most nations now strive to achieve higher shares of RES generation. While much has been said in this respect about existing barriers in the context of various countries, mostly developed ones, no related studies have been done about Chile. Even though barriers for the development and deployment of renewable energies might be quite situation specific in any given region or country, we believe that the identification of barriers from investors' perspectives in Chile and the discussion of their specific characteristics compared to other international experiences could provide valuable contributions to the literature and to other emerging economies. One reason for this is that there are some potential barriers that are specific to Chile and have not discussed in the literature. For example, the role of mining concessions on land where there is a significant potential for some renewable energies and the type of regulation for grid connection.

The methodology utilized in our study is based on a questionnaire survey (comprising quantitative and qualitative data collection) and a series of semi-structured interviews (qualitative data collection only).

Personal interviews were conducted with various renewable energy developers to find out their perspective on the barriers to the diffusion of Renewable Energy Technologies (RETs). The rest of the paper is organized as follows: Section 2 provides a literature review on barriers to RES deployment. Section 3 describes RETs in Chile and their status; Section 4 outlines the research methodology; Section 5 presents results and discussions; and finally, Section 6 concludes the paper.

2. Literature Review on Barriers to RES Deployment

Despite remarkable progress of RETs over the past two decades, only a small fraction of their potential has been deployed, especially in developing countries. This is due to the existence of several types of barriers that influence penetration of RETs, preventing them from competing in the marketplace and achieving the necessary large-scale deployment. Significant research has already been carried out on the existence of barriers that hamper the adoption of these technologies [4–7]. The barriers can be generally classified into the following broad categories: institutional and regulatory barriers, economic and financial barriers, technical and infrastructure barriers, and public awareness and information barriers. For example, Lehmann *et al.* [8] examined major barriers to RES in EU member states from technological, economic, financial and institutional perspectives and proposed different measures to address the associated barriers.

2.1. Legal and Regulatory Framework Barriers

The absence of a comprehensive legal and regulatory framework poses a substantial barrier to the development of renewable energy. These mainly include the lack of a stable energy policy, lack of confidence in RETs, absence of policies to integrate RETs with the global market, and inadequately equipped governmental agencies. Byrnes et al. [9] explicitly highlighted these barriers in the context of Australia, adding administrative hurdles, delays in project approvals, and shortfalls in land securement. Another frequently encountered problem for the implementation of RETs is the lack of grid access regulation. Promotion of RETs requires objective, transparent and non- discriminatory criteria for grid access, however, it appears that the connection of these smaller scale technologies are still frequently blocked by many local electricity systems [10]. Open access to transmission is a significant challenge in the deployment of RETs. The existing electric regulations in many countries does not facilitate open access even under a public transmission system and this usually has the consequence of indefinite delays for new entrants. This is mainly explained by the existence of high concentration and vertical integration between generation and transmission, where companies may have incentives to block the entry of new market participants. Brown [11] also identified barriers in technology transfer of RETs, recognizing that barriers in various countries vary according to the political characteristics. Furthermore, a research by Butler and Neuhoff [12] show how existing renewable support mechanisms can be considered a regulatory barrier to renewable project developers. For this purpose, they analyzed the major renewable energy promotional policies including quota-based obligation and feed-in tariff systems in UK and Germany respectively. Based on comparative analysis, they suggest that in terms of "regulatory and market risk", the feed-in tariff is much favorable than the quota-based obligations. However, in other study, Ciarreta et al. [13] finds out that overall, feed-in tariffs can be considered as an effective instrument in the early stages of development, in the long term, even though such a system can become

an obstacle to developing free market competition at the lowest production costs. For instance, due to a financially excessive burden originated by a feed-in-tariff program, the South Korean government implemented a Renewable Portfolio Standard in 2012, which replaced a feed-in-tariff program existing since 2002 [14].

2.2. Economic and Financial Related Barriers

Economic and finance related barriers act as a key stumbling block for the development of RET projects in many nations. This problem is especially critical for small scale RETs, since they lack the necessary guarantees to obtain funding and require high financial resources during the innovation and invention stages of development [15]. For this reason, compared to conventional energy production projects, RETs generally do not benefit from economies of scale. From a financial perspective, RETs have longer payback periods and higher investment costs [4,16]. These technologies not only have typically higher investment costs but are also, in some cases, considered to be riskier investments due to technology and resource uncertainties compared to the ones of conventional energy generation technologies. Mitchell et al. [17] and Banos et al. [18] have pointed out several diverse risks (e.g., performance and technical, contract risks, market risks) related to the suitability, reliability and solvency degree of the renewable project developers that add to the high risk profile of renewable investments. Arnold and Yildiz [19] introduced a Monte Carlo Simulation (MCS) approach to perform a risk analysis based on an entire life-cycle representation of RET-investment projects. Their results show that compared to standard Net Present Value estimation, MCS provides substantial value-added information with respect to the project's risk that is relevant for investors, lenders that would facilitate the feasibility of project financing. From another perspective, Owen [6] indicated that RETs would be able to be financially competitive, especially when compared to conventional plants, if the damage costs from combustion of fossil fuels were internalized. However, these externalities are not yet internalized through taxation and/or charges on energy generated from fossil fuels. This leads to additional costs which are not equal to the opportunity cost of electricity generated from these resources.

2.3. Technical and Infrastructure Barriers

Besides the abovementioned bottlenecks, there are a number of technical and infrastructure barriers that renewable project developers continuously face. The major technical barrier for the renewable industry regarding network integration is associated with the wide variety of requirements and standards, which vary from country to country [14]. Due to the intermittent characteristics of RETs, the optimal balancing of energy systems requires a high level of technical bases for their technological assessment. These include resource availability, magnitude, and system frequency. Hall and Bain [20] report the lack of energy-storage technologies as an important technological change. Most of the electricity systems were primarily designed for conventional technologies and there exist an insufficient level of technical bases, in many cases even virtually non-existent, to evaluate RETs. This restriction makes the integration of renewables much slower.

2.4. Public Awareness and Information Barriers

3798

Lack of public awareness has been recognized as a major barrier in the deployment of RETs in many countries [21–28]. The most common issues in this respect are insufficient knowledge regarding both environmental and economic benefits, inadequate knowledge of RETs [21,22], uncertainties about the economic viability of RES installation projects [4,23,24], and public opposition due to a number of reasons including seascape impacts, environmental damage, and lack of consultation concerns among local communities [25–28].

3. Renewables—Potential and Status in Chile

Historically, until the 1990s, electricity generation in Chile was 70%–80% based on hydro sources [29]. However, in the first decade of the century, recurring and severe droughts and growing demand obliged the Chilean government to search for external foreign fossil energy sources. The discovery of cheap natural gas resources in the neighboring country of Argentina during the late 90s, allowed the Chilean government to reach a long-term supply agreement with the Argentinean Government and direct almost all energy investments in building new gas infrastructure networks with Argentina [30]. The low cost of imported natural gas made combined-cycle plants more attractive compared to large hydro plants and coal. Consequently, traditional energy sources such as hydro and coal plants decreased their investments in the energy matrix and were replaced by combined-cycle gas plants. From 1995 to 2001, natural gas consumption from Argentina increased fourfold accounting for nearly 80% of Chile's total natural gas consumption [31]. However, since 2004, due to the introduction of price regulations that created significant domestic gas shortages in Argentina, gas exports to Chile were practically halted, forcing generators to replace gas-fired electricity plants with more expensive diesel and LNG sources.

As a result of an increasing energy demand, the rising costs of fossil fuel prices, the reductions in the available capacity of hydro-plants, and some environmental concerns, the government started slowly considering renewable energy sources. Chile is considered one of the most attractive countries for the development of RES, mostly because its geographic location and diversity provides abundant renewable energy resources. Particularly, a significant potential in biomass, hydropower, geothermal, solar, wave and wind have not been exploited yet [32]. There are over 4000 km of coast exposed to consistent and high Pacific swells which might boost wave energy, Southern Chile has significant areas of wind potential, and the Atacama Desert in northern Chile has excellent conditions for solar energy. The estimated potential of renewables in Chile is summarized in Figure 1.

The formulation of an explicit renewable energy policy in Chile only occurred a few years ago. The separation of RES from conventional sources and technologies in the Chilean energy matrix was introduced for the first time with the approval of Law No. 20257 in 2008 [33]. The law aimed to promote the generation of electricity from RES, considering for this purpose the following main renewable energy sources: biomass, small hydraulic energy (capacity is less than 20 MW), geothermal energy, solar energy, wind power and marine energy. The original design of the electricity system during the 80s together with the liberal economic tradition in the country, were the major factors considered by the Chilean government to establish a quota-based obligation (Renewable Portfolio Standard or RPS). According to the RPS, generators located in systems with more than 200 MW, need to incorporate a total of 10% of electricity from RES into their energy mix by 2024 [34]. As a transition period, between 2010

and 2014, generators need to start supplying at least 5% of their production from RES, then this percentage rises gradually by 0.5% each year, to reach 10% in 2024. This obligation is enforced as of January, 2010 for electricity generation by renewable installations. The law also establishes a fine to be paid by generators when their obligations are not met. The fine is approximately 28 US\$/MWh and if the incompliance is repeated within the following three years, it raises to 42 US\$/MWh [33]. However, the opinion of several experts is that, although the fine may seem significant compared to the marginal costs in the market, it is still cheaper for some generation companies not to comply with the quota and pay the fine instead of investing in RES [35]. In a recent modification to the Law No. 20257 [34], the government increased the promotion of electricity generation by RES in the energy matrix by doubling its renewable-energy target from the previous goal of 10% by 2024 to 20% by 2025. This new target obviously provides an even stronger incentive for the development of the renewable energy industry. To achieve the 20/25 target, a total of around 6500 MW of new renewable capacity should enter to the grid in the next 10 years, which means an average of around 650 MW every year.

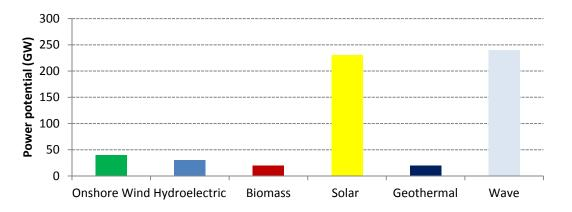


Figure 1. Estimated Potential of RES in Chile. Source: [34] and the authors' own elaboration.

Over the last few years Chile has witnessed significant interest from renewable energy developers looking to expand and diversify their operations in Chile. From the first time with the approval of the Renewable Law, Chile's renewable sector received an accumulated investment of around \$6.7 bn between 2008 and 2013 (See Figure 2). Most of this investment has been made in wind, small hydro and solar resources.

The installed power capacity in renewable energy has also increased greatly from 470 MW in 2008 reaching to 2050 MW in 2014 (see Figure 3). As of 2014, installed energy capacity from RES has met and even surpassed the defined target. Moreover, renewable installed capacity added 940 MW in 2014 compared to 2013. RES is equivalent to 10% of the total capacity in the whole power system. Wind power leads the RES installed capacity with 840 MW, representing 40% of the share of renewables in the country. The rest of renewable technologies under operation are distributed in 25% biotechnologies (500 MW), 17% small hydro (350 MW) and 18% solar (60 MW).

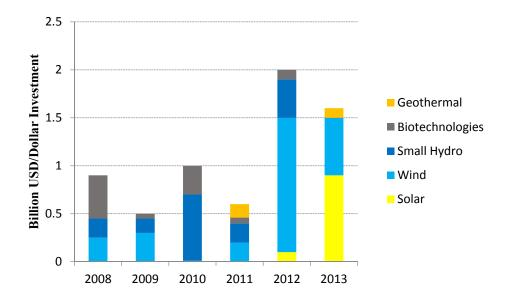


Figure 2. Annual renewable energy investments in Chile between 2008 and 2013. Source: [36].

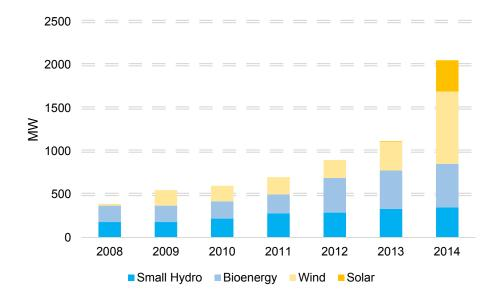


Figure 3. Evaluation of RES installed capacity in Chile between 2008 and 2014. Sources: [34] and the authors' own elaboration.

Even though the role and investments in renewable energy projects has increased in Chile over the last few years, its magnitude is small given the large potential the country has. Despite some improvements in the Chilean renewable industry, a serious number of projects under RES are still waiting to enter the market. In particular, renewable energy projects with environmental approval reached 14,500 MW in 2014. However, as can be seen in Table 1, only 1282 MW are under construction, which raises the question about what the barriers are that prevent the deployment of renewable energy projects in Chile and trying to answer that question is the goal of this paper.

Technology SIC + SING	Under Construction (MW)	Approved SEIA (MW)		
Small Hydro	134	322		
Solar PV	873	8,064		
Solar CSP	110	760		
Biomass	0	96		
Biogas	0	1		
Wind	165	5,195		
Geothermal	0	120		
TOTAL:	1,282	14,555		

Table 1. The status of Renewable energy projects in Chile in 2014.

Sources: The data adopted from CIFES [34].

4. Research Methodology

The methodology utilized in the paper consists of two complementary methods: a questionnaire survey (comprising quantitative and qualitative data collection) and a series of semi-structured interviews (qualitative data collection only) with renewable project developers in Chile. The methodologies used by Zhang *et al.* [37] and Reddy and Painuly [38] provided the basis for our survey design. Eleftheriadis and Anagnostopoulou [39] identified the major barriers faced by solar and wind projects in Greece using a methodology similar to the one used in this paper.

The methodology for a questionnaire survey was split into two phases, which are described in the following subsection. The questionnaire was developed for conducting an online survey of investors' opinions concerning the barriers to the RETs in Chile. For this purpose, a selection of barriers and market actors were completed first. Then, a preliminary list of barriers was tested in a small pilot study to establish the extent to which the barriers found in the literature are applicable in Chile. This was followed by the implementation of questionnaire survey. Finally, the data collection from the online survey was complemented afterwards by five face-to-face interviews selected from survey. The purpose of these interviews is to provide important insights based on investors' extended opinions and experiences over the barriers they have faced in the marketplace.

4.1. Selection of List of Applicable Barriers in Chile

The findings from the previous section provide very useful insights about observed barriers in various countries. However, it is important to underline that the reported barriers in the literature may be very specific to a country or a region. In other to identify the barriers that are relevant for Chile, we initially considered the most common barriers identified in the international literature and a preliminary list of barriers was tested by a small pilot study to establish the extent to which the barriers found in other countries were applicable in Chile. Opinions and experiences were collected from experts with the goal of characterizing the most critical barriers, whom identified 18 barriers that were all included in the survey (see Table 2).

Category	Number	Barrier					
	1	Market design problems, that obstruct the integration of renewable					
	2	High market concentration					
	3	Difficulty in Power Purchase Agreement (PPA) negotiations					
Economic and	4	Unstable prices in the spot market					
Financial Barriers	5	Longer economic recovery periods					
	6	Lack of modeling of externalities					
	7	Limited access to financing					
	8	High initial investment costs					
	9	Grid connection constraints and lack of grid capacity					
	10	Inadequate infrastructure to accommodate renewables					
Technological and	11	Longer processing times for large number of permits					
Infrastructure Barriers	12	Lack of regulatory framework for land securement					
	13	High risk of land speculation due to mining concessions					
	14	Lack of coordination among relevant institutions					
Institutional and 15		Lack of political stability					
Regulatory Barriers	15	Lack of pointear stability					
Public Awareness and	16	Local opposition to the development of projects					
Information barriers	17	Lack of dissemination and public awareness					
mormation barriers	18	Lack of necessary scientific and technical skills in the workforce					

Table 2. Selected barriers to the advancement of renewable energy in Chile.

In particular, the barrier dealing with "unstable prices in the spot market" is a common barrier as there is no dedicated mechanism to place the renewable energy production other than the local spot market. Chile also has significant barriers related to its infrastructure (especially, the transmission infrastructure) because the centralized planning has a limited reach, leaving on private hands the type, amount, and timing of the investment. The lack of maturity of the financial markets regarding renewable technologies creates economic and financial barriers that take a special relevance in the Chilean market. Something similar can be observed regarding the Institutional and Regulatory Barriers as the regulatory energy institutions and the local regulation have not been modernized to accommodate a variety of new technologies. In particular, Chile, as a mining country, has a direct conflict between mining concessions and energy infrastructure deployment. According to the literature review, this barrier is not present in other countries, probably because mining activity only thrives in a handful of countries and where the geographic areas with potential for renewable energies do not coincide with mining areas. Finally, the barriers regarding public awareness and information are rather common with new technologies in countries with an empowered population.

4.2. Identification and Selection of Market Actors

The targeted population for the survey was primarily the group of renewable energy project developers in Chile. A primary reason for this focus was the relatively small number of RET projects that have been deployed to date in Chile, which makes it relevant to perform a robust analysis of investors' perspectives on barriers to investing.

All respondents were directly involved in the development process of one or more renewable energy projects and were highly familiar with the barriers hindering the adoption in the country of these new technologies. A range of methods was utilized to identify the potential participants for the research. These included:

- Utilizing personal networks in industry
- Targeting attendees of relevant investment forums and conferences
- Approaching specific industry representatives directly

As a result, a total of 128 project representatives were invited to take part in the survey. The representatives were categorized based on the different technologies they were involved with (See Table 3). The possible technologies include: small hydro, wind, solar, biomass and geothermal. In order to obtain meaningful results, with a confidence interval of 90% and a margin of error of 0.1 [40], at least 46 responses were required. In the end, a total of 60 project representatives responded the survey. Table 3 provides a summary of the total invited respondents, required responses to be representative and achieved responses for each technology.

Technology	Total Actors	Required Minimum Responses	Responses Achieved			
Small Hydro	53	18.8	23			
Wind	29	10.5	13			
Solar	29	10.5	14			
Biotechnologies	13	4.6	7			
Geothermal	4	2.0	3			
TOTAL:	128	46.4	60			

Table 3. Summary of respondents at the various renewable technologies.

4.3. Structure of the Questionnaire

The Quota Sampling Method (QSM) was utilized to carry out the descriptive analyses of the survey data. QSM is one of the more rigorous non-probability sampling methods that ensures representativeness by sampling individuals and guarantees to collect necessary information from targeted groups. Essentially it aims to obtain a representative sampling from a not necessarily random selection of individuals, where sampling continues until the quotas are achieved. In our study, individuals correspond to renewable energy investors and developers [21,38,41,42] who were targeted in the survey as the specific relevant groups [43]. One of the advantages of using a QSM is that it is considered to be one of the most effective methods to receive a significant rate of responses [4,44], given the particular difficulty that involves engaging the investment community for this purpose [45]. Another advantage of using quota sampling is that, it typically provides sufficient statistical power to detect group differences or to investigate trait or characteristics of a certain subgroup [46]. Although, QSM has been widely used in a range of research fields, there are several statistical problems inherent in the QSM [47]. Since QSM draws nonprobability samples from each group under investigation, it does not provide generalizable estimates of the target population or of subgroup differences within the target population and potentially creates complications for statistical inference [48]. Another problem with the quota method is that it uses proximity selection of subsequent respondent, presenting problems to estimate sampling errors

because of the absence of randomness. QSM is the common practice of skipping eligible but absent respondents. This may potentially induce bias, which would be especially problematic if the bias is amplified rather than reduced by a larger sample size.

The questionnaire structure of our study is based on respondents' opinions on the significance of the different barriers to development of renewables in Chile. At the beginning of the survey, respondents were provided with background information about the aim of the research, the structure of the survey, and the list of the potential barriers. Next, the respondents were requested to rate the relative significance of each barrier on a five-point scale [4,37]. In addition, they also had an option to write down their comments and opinions regarding any rated barrier. The rates were from "5", meaning "extremely important" to them (indicating maximum impact on the development of the technology if the barrier is mitigated), to "1", meaning "least important" (least impact on the technology). A no-response received a "0" score indicating that the respondent does not consider the given barrier as an obstacle to the development of the renewable project.

Let, r_j^i denote the rate given by respondent *i* to barrier *j* (as described before, a score from 1 to 5 and n_j the total number of responders for barrier *j*. Scores were added across all respondents for a given barrier to calculate its average score:

$$R_j = \frac{\sum_i r_j^i}{n_j}$$

5. Results and Policy Discussion

The answers to the questionnaire provide useful information about the relative significance of each of the 18 barriers considered, which might guide the priorities in the policies considered by the government to promote the implementation of RES projects.

The mean scores, variance and standard deviation for each of the barriers are summarized in Table 4. The average score ranges from 4.35 to 2.45, with an overall mean of 3.47, implying that all of these barriers are somehow relevant. The most significant barriers include "Grid connection constraints and lack of grid capacity", with the highest mean value of 4.35, followed by "Longer processing times for large number of permits" (4.16), "Land and/or water lease securement (3.90), and "Limited access to financing" (3.71). These top-critical barriers will be discussed further in the following sub-sections. The detail discussion of the most critical barriers comes from face-to-face interviews with investors where we gathered data on their extended opinions and experiences over the barriers they have faced. The discussion is complemented by a literature review on identified barriers in other countries, which allows us to compare our results to these studies.

5.1. Grid Connection Constraints and Lack of Grid Capacity

In Chile, the current connection system presents significant limitations, resulting in a complex scenario and long delays for those who wish to invest in renewable generation. The connection procedure to the distribution systems does not make a distinction between renewable and conventional technologies.

Energies **2015**, *8*

Table 4. Mean scores variance and standard deviation of the barriers in the RES in Chile.

	Barriers		Number of Responses				Average	D 1.		
			2	3	4	5	Score	Ranking	Variance Standard deviation	
1.	Grid connection constraints and lack of grid capacity	1	2	5	13	30	4.35	1	0.91	0.96
2.	Longer processing times for large number of permits	2	0	8	19	22	4.16	2	0.93	0.97
3.	Land and/or Water Lease Securement	2	6	6	17	19	3.90	3	1.36	1.16
4.	Limited access to financing	2	4	12	18	12	3.71	4	1.15	1.07
5.	Difficulty in Power Purchase Agreements—PPAs negotiations	2	4	14	16	12	3.67	5	1.16	1.08
6.	Market design problems in the integration of renewables	6	0	16	10	15	3.60	6	1.68	1.30
7.	High concentration in the generation market	7	5	7	12	15	3.50	7	2.08	1.44
8.	High initial investment costs	4	7	12	14	11	3.44	8	1.53	1.24
9.	Lack of regulatory framework for land securement	4	7	13	11	12	3.43	9	1.60	1.26
10.	Local opposition to the development of projects	2	11	15	12	12	3.40	10	1.38	1.18
11.	Unstable prices in the spot market	4	6	16	11	10	3.36	11	1.45	1.21
12.	Lack of modeling of externalities	5	10	11	15	11	3.33	12	1.64	1.28
13.	Inadequate infrastructure to accommodate renewables	8	7	7	8	14	3.30	13	2.31	1.52
14.	Lack of coordination among relevant institutions	5	10	14	11	12	3.29	14	1.66	1.29
15.	Lack of dissemination and public awareness	8	4	9	8	9	3.16	15	2.14	1.46
16.	Longer economic recovery periods	5	9	17	14	6	3.14	16	1.32	1.15
17.	Lack of political stability	5	8	18	14	4	3.08	17	1.20	1.10
18.	Lack of necessary scientific and technical skills in the workforce	12	9	11	5	3	2.45	18	1.59	1.26

Besides, the misalignment between planning and connection timescales is a critical issue experienced by many generators wishing to connect to the distribution systems in the country. In the opinion of interviewees, planning approvals go through long negotiations and can take an unpredictable period of time. The evaluation of the feasibility and profitability of the renewable projects then, depends critically on the distributors and there is little transparency and long delays in the process. All these uncertainties have an impact on the cost and complexity of the connection process and might prevent the implementation of a project, even if it is privately and socially profitable to do it.

Regulation in Chile mandates renewable generators to have a partial exemption for using the trunk transmission system. This exemption is calculated based on the generator size: plants producing less than 9 MW obtain full payment exemption and plants producing between 9 MW and 20 MW are subject to a partial exemption [31]. However, although the legal framework for the energy sector guaranties open access to any generator, in practice, access requests usually result in significant complications and delays, especially for new entrants. The complications include delays in the application process and excessive procedural requirements. This is mainly explained by a high concentration in the generation market, which creates market power than can be used to prevent entry, and also with vertical integration between some generators and transmission companies in Chile, which creates clear incentives to block the entry of new market participants. In addition, the absence of clarity on how the costs of connecting projects to the grid are shared between developers and grid owners generates additional uncertainty and further delays.

Depending on the wide variety of regulatory designs, electricity system requirements and norms, the grid connectivity concerns vary from country to country and in many cases even from utility to utility. For instance, the UK adopted a regulatory support mechanism (the renewable portfolio standard or RPS) that mandates grid operators to decide independently the optimal transmission capacity needed to economically and effectively distribute electricity generated from RETs [49]. Since developers do not obtain a special priority grid access, grid connectivity always remained a challenge and it was the cause of delays during several rounds of tenders. However, unlike in Germany, developers are not confronted with the rules and risks like observed in the UK and Chile. This is because under the feed-in tariff regime, the transmission operators have been mandated to provide grid connectivity to the nearest substation. The costs transmission are borne by the transmission system operators and charged to the federal grid agency of Germany [50].

5.2. Longer Processing Times for Large Number of Permits

Long and complicated bureaucratic procedures to obtain a large number of required permits have also been a major obstacle to the development of RETs in Chile. The process of obtaining permits and their requirements in Chile has a limited legal basis and it is not clearly reflected in any law or official administrative requirement. Although project developers are aware in advance of the required permits for a project, they lack the access to comprehensive information on how to obtain such permits. The existing high level of bureaucracy in the governmental bodies also makes the overall process excessively long and complicated, adding a significant risk to the project during the development phase. Several authorities and different administrative levels within each authority are usually involved in the process. As a result, in most cases, delays may exceed 700 days on average. Among required permits, obtaining the environmental approval by the *Environmental Impact Evaluation System (SEIA)* is the most critical one for renewable project developers in Chile. This is related to the structural problems of *SEIA* and the uncertainty about the required time needed to obtain them. According to opinions of interviewees, this timespan may vary between 90 and 210 days, depending on the nature of the projects. An extensive and time intensive set of application processes for renewable projects have been widely covered in international literature, such as Mizuno [51] presented similar experiences in Japan and relative different experiences in the state and municipal level from Australia were studied by Byrnes *et al.* [9]. In comparison to Chile, this procedure alone in various phases of the SEIA takes 570 days in Japan [51].

5.3. Land and/or Water Lease Securement

The major source of unsolved difficulties comes from the fact that many of the renewable projects (mainly hydro sources) have been submitted for approval to the SEIA in areas that are legally owned or claimed by indigenous communities in Chile, in particular by the Mapuche community. Historically, relations between indigenous communities and the Chilean government have been marked by conflict, primarily because of the expansion of industrial projects on lands that are part of their indigenous territory. Today, a common source of failure in the development of renewable projects, in particular hydroelectric projects in Latin America, is the lack of legal frameworks and adequate consultation with the directly impacted communities. Due to these reasons, various large hydro projects such as Garabí in 2011 in Argentina, Belo Monte project in 2012 in Brazil, and Hidro Aysen in 2014 in Chile, were all suspended [28]. The absence of compensation mechanisms to the communities can somehow explicitly benefit from the exploitation of these resources (a lower electricity bill for example), are among the critical reasons for the failure of some projects.

A multitude of barriers related to obtain land securement have also caused the market to move slowly. Major obstacles to obtain the use of land belonging to the state comes from the lack of a land inventory, including a geo referenced map, showing the current status and rights over all territories. Even for this purpose, submitting a request to the Ministry of National Assets can delay a project approximately six months. In the case of private land, the main complications arise if the land has numerous owners and the developer has to separately negotiate with each one of them. The risk of leasing land from third parties for the development of the renewable projects remains also a serious concern as an alternative. This is mainly because obtaining a mining concession for extensive territories is a very simple and fast process in a mining country such as Chile. Given this fact, speculators can request a mining concession with the sole purpose of trying to sell them to developers of energy projects later on. Mining concessions give property rights only to the underground land, which is not required for the installation of an energy project, but in the case of open-pit mines both projects are incompatible. This problem has been also identified in Mexico, which reports similar experiences as in Chile [52]. Many project developers have had the experience of purchasing land from the legal owner and later discovering that people are living illegally on the land but claim it as their own. Relocating these people has been difficult, expensive and time-consuming.

5.4. Limited Access to Project Financing

Due to the high levels of initial investment required by renewable technologies, access to financing is crucial to the development of projects using such technologies. Financing of renewable projects in Chile is new, developers have to spend a significant amount of time and effort in convincing the local financial institutions that are not familiar with the technologies and find them too risky. Therefore, considering a high risk premium associated to renewable energy in the domestic financial market, project developers face the problem of not being able to obtain funding from financiers or getting more expensive options that might make the project unprofitable. In practice, the financing options for renewable projects in Chile, particularly the role of microfinance sector, is very limited. Financial institutions in Chile are still very immature in the renewable industry and they are unwilling to finance large scale RE projects. To date, only a few projects have been able to obtain loans from local banks.

One of the major obstacles for obtaining local financing is associated with the particular characteristics of Chilean banks, including their conservative culture and a regulation that focus on bank solvency after the 1982 economic crisis, the lack of experience in the evaluation of renewable technologies, and the utilization of the "Project Finance" funding scheme [53]. High structuring costs of "Project Finance" create an additional obstacle to access to funding. The fixed cost is applied to all projects, independently of their investment requirements, which makes small-scale projects relatively more expensive. Finally, respondents also emphasized the lack of suitable longer-term financial incentives, as government subsidies or tax credits, as a major obstacle for the development of renewable energy sources. Although the Chilean government has introduced several low-interest loans, and also new instruments as guaranties through a government agency CORFO, which is in charge of promoting economic development and innovation, especially in small and medium firms, the respondents agreed that these measures are not sufficient to resolve the problem.

6. Conclusions and Policy Recommendations

Over the last years, a mix of high energy prices resulting from a severe multi-year drought, rising costs of fossil fuels and a steadily increasing energy demand, have put significant pressure on the Chilean economy to start looking into other sources of energy. On other hand, the country is endowed with resources that create an enormous potential for the use of renewable energy. As a result, the government has taken the first steps to significantly increase the role played by renewables in the energy target of 20% by 2025. However, the last trends in the development of renewable projects in the country have shown that renewables did not take off as well as planned. The evidence provided from a survey to developers shows that there are a series of barriers slowing and stopping the advancement of renewables.

The paper presents the most important barriers identified from the survey and follow up interviews conducted among the renewable energy developers and investors in Chile. The analysis of the results showed that the top five barriers ranked by the degree of importance given by the interviewees are "grid connection barriers", "administrative hurdles", "land and/or water securement problems" and "limited access to project financing". The analysis of each of these barriers provides valuable references to the Chilean government, contractors and other investors. Mitigating the identified barriers and creating

further incentives remains a key challenge for the development of a major renewable energy sector. In this regard, it is clear that the Chilean government should play a key role in establishing additional incentive mechanisms and have a prioritized strategy to eliminate the main barriers that slow or even stop the development of renewable energies in the country.

As far as the need to reach the renewable-energy target of 20% by 2025, electricity grids will have to be upgraded and expanded. In the case of Chile, connecting the two major electric systems (SING in the north and SIC in the central region) that are currently separated would greatly enhance diffusion of RETs. The reason is that the north of Chile possesses excellent renewable power potential, especially for solar energy, and the largest part of the electricity demand—around 75%—is concentrated in the central region. Therefore, the connection between both systems would allow the solar energy sources to reach the demand centers. Australia faces a similar problem due to the remoteness of the solar energy sources and large initial investments are required in transmission to exploit solar energy [9], but in the case of Chile this can be solved at a much lower cost.

In theory, the construction of transmission lines has significant economies of scale and investments in constructing new transmission lines are considered to be very risky. To address this constraint, establishing coordinated common transmission lines for renewable projects may solve the problem and make the projects feasible. In addition, establishing a comprehensive national transmission planning process, creating standard interconnection procedures, regulating open access to transmission networks, strengthening pricing for transmission, are the most urgent measures to be taken.

With respect to the need for more financial resources and access to funding, the Chilean government must increase the accessible volume of public funding to the sector through different channels. Although the state development agency CORFO's role in offering financial incentives improves the situation, it is very unlikely that the different programs offered by CORFO become a sufficient mechanism to completely solve the problem in Chile as the resources provided are very limited and mostly target small firms. More capital injection through CORFO could play an active role in addressing these financing gaps through new operational mechanisms and adapted instruments. Besides, the government's engagements in offering loan guarantees or issuing "green bonds" for local and foreign commercial banks may help to mobilize long-term funding for promotion of renewable sources. Furthermore, as a part of a government policy, it is important to encourage energy-intensive industries in the country, especially the mining industry, to allocate funds for the promotion of technological innovation and renewable pilot projects. As an alternative option, in the initial phase of development, international financial institutions potentially may have also an important role to play in financing clean energy projects and particularly in accelerating market linkages. The investment flow from institutional investors may transmit a good sign of investor confidence and experience to the local banks, which should facilitate the awarding of loans for further projects. Additionally, monetizing positive and negative externalities and ensuring that they are included in energy prices would encourage renewable projects to have a fair competition with conventional sources in the market. This particularly important in the case of diesel, which is taxed at a very low rate given the negative externalities caused by its use [54], and coal, which is not taxed at all. Given that Chile does not have abundant coal reserves enact the corrective tax could be easier than in countries which face the same barrier but are coal producers like South Africa [55].

Regarding the streamlining of bureaucratic processes for permits and land and/or water lease securement issues, which is crucial to the deployment of RES systems, there is a compelling need to

implement a sound legislation to contribute considerably to the simplification of the processes. Furthermore, a clear and effective assessment methodology for SEIA studies should be established and standardization of all procedures should be implemented such that all licensing authorities would follow the same practices. This would avoid discretionary decisions for approving concessions and would reduce uncertainty for investors. The experience of many countries shows that a key factor in the successful development of a renewable project on territories where communities are against to the project development lies in the direct consultation and negotiations with these communities. In particularly, members of affected communities and the public in general should be given more of a chance to participate throughout the assessment process. It is important to mention however, that in the case of solar energy in Chile this might be a minor barrier compare to other countries, as the solar potential is in large areas of desert where almost nobody lives.

When looking at different options to mitigate the barriers, Chile can benefit from international experiences in implementing, policies that successfully reduce the barriers for renewable energies deployment in many aspects. There are relevant lessons related to technical advances and cost reductions resulting from large-scale market deployments of commercially mature RETs in first-mover countries. In solving some of the problems of grid connectivity, Germany is a good example of a country showing success with its strong and predictable policies and incentives that have spurred similar policy initiatives in many countries [50]. Moreover, regulatory incentives implemented in Australia have proved to be very effective and also an efficient way of eliminating administrative hurdles [9]. Finally, well-designed financial support to develop RETs has been fundamental in the success of market leaders, such as Spain, Germany and Japan [13,51]. Nevertheless, the application of successfully proven policies in other countries should be carefully adapted to the Chilean market conditions and complemented by rigorous actions to develop and improve the capacity of all local participants involved, including producers, regulators, the public, and the finance community.

Regarding the limitations of this research, it is important to note that the barriers to the implementation of renewables may vary across technologies and, therefore, some further analysis is needed to identify, understand and mitigate the barriers by considering the nature of each technology. It would also be relevant to further explore the role of the main barriers identified in this study, but from the perspective of the government and the financial institutions. Finally, in the case of financial institutions, it would be important to understand the role played in assessing the risk of each renewable project by the type technology, the existing regulation in the electric sector, and the administrative procedures required to implement a project.

Acknowledgments

This work was supported in Chile by the projects CONICYT/FONDAP/15110019 (SERC-CHILE), CONICYT/FONDECYT/1120490 and by the Center for the Innovation in Energy (UAI, Chile). We greatly appreciate help of our ex-student, Tania Rosales, in original data collection for our research. Finally, we are grateful to Hagani Karimov from George Washington University for his helpful comments.

Author Contributions

Shahriyar Nasirov and Carlos Silva designed and performed the research and wrote the paper with results checking. They were responsible for analyzing and interpreting the data. Claudio Agostini gave review suggestions and guidance of the manuscript on the whole writing process, reviewed the literature, and reviewed entire paper. All authors read and approved the final manuscript.

Conflicts of Interest

The authors declare no conflict of interest.

References

- 1. World Bank Group. *World Development Indicators, Chile*; World Bank Group: Washington, DC, USA, 2013.
- Minister of Energy, Chile. National Energy Strategy 2012–2030: Energy for the Future. Available online: http://www.centralenergia.cl/uploads/2012/06/National-Energy-Strategy-Chile.pdf (accessed on 1 January 2012).
- 3. National Energy Commission (CNE). Statistics/Electricity. Available online: http://www.cne.cl/ estadisticas/energia/electricidad (accessed on 29 April 2014).
- Painuly, J. Barriers to renewable energy penetration; a framework for analysis. *Renew. Energy* 2001, 24, 73–89.
- 5. Mezher, T.; Dawelbait, G.; Abbas, Z. Renewable energy policy options for Abu Dhabi: Drivers and barriers. *Energy Policy* **2012**, *42*, 315–328.
- 6. Owen, A.D. Renewable energy: Externality costs as market barriers. *Energy Policy* **2006**, *34*, 632–642.
- Foxon, T.J.; Gross, R.; Chase, A.; Howes, J.; Arnall, A.; Anderson, D. UK innovation systems for new and renewable energy technologies: Drivers, barriers and systems failures. *Energy Policy* 2005, 33, 2123–2137.
- 8. Paul, L.; Felix, C.; Melf-Hinrich, E.; Nele, F.; Clemens, H.; Lion, H.; Robert, P. Carbon lock-out: Advancing renewable energy policy in Europe. *Energies* **2012**, *5*, 323–354.
- 9. Byrnes, L.; Brown, C.; Foster, J.; Wagner, L. Australian renewable energy policy: Barriers and challenges. *Renew. Energy* **2013**, *60*, 711–721.
- 10. Oscar, M. Experience and new challenges in the Chilean generation and transmission sector. *Energy Policy* **2007**, *30*, 575–582.
- Brown, M. Market failures and barriers as a basis for clean energy policies. *Energy Policy* 2001, 29, 1197–1207.
- 12. Butler, L.; Neuhoff, K. Comparison of feed-in tariff, quota and auction mechanisms to support wind power development. *Renew. Energy* **2008**, *33*, 1854–1867.
- 13. Ciarreta, A.; Gutierrez, C.; Nasirov, S. Renewable energy sources in the Spanish electricity market: Instruments and effects. *Renew. Sustain. Energy Rev.* **2011**, *15*, 2510–2519.
- 14. Chen, W.M.; Kim, H.; Yamaguchi, H. Renewable energy in eastern Asia: Renewable energy policy review and comparative SWOT analysis for promoting renewable energy in Japan, South Korea, and Taiwan. *Energy Policy* **2014**, *74*, 319–329.

- 15. Kellett, J. Renewable energy and the UK planning system. Plann. Pract. Res. 2003, 18, 307-315.
- De Jager, D.; Rathmann, M.; Klessmann, C.; Coenraads, R.; Colamonico, C.; Buttazzoni, M. Financing renewable energy in the European energy market. Available online: http://www.buildup.eu/ sites/default/files/content/2011_financing_renewable.pdf (accessed on 2 January 2011).
- Mitchell, C.; Sawin, J.L.; Pokharel, G.R.; Kammen, D.; Wang, Z. Policy, financing and implementation. Available online: http://srren.ipccwg3.de/report/IPCC_SRREN_Ch11.pdf (accessed on 3 June 2012).
- Banos, R.; Manzano-Agugliaro, F.; Montoya, F.G.; Gil, C.; Alcayde, A.; Gómez, J. Optimization methods applied to renewable and sustainable energy: A review. *Renew. Sustain. Energy Rev.* 2011, 15, 1753–1766.
- 19. Arnold, U.; Yildiz, Ö. Economic risk analysis of decentralized renewable energy infrastructures— A Monte Carlo simulation approach. *Renew Energy* **2015**, *77*, 227–239.
- 20. Hall, P.J.; Bain, E.J. Energy-storage technologies and electricity generation. *Energy Policy* **2008**, *36*, 4352–4355.
- 21. Zoellner, J.; Schweizer-Ries, P.; Wemheuer, C. Public acceptance of renewable energies: Results from case studies in Germany. *Energy Policy* **2008**, *36*, 4136–4141.
- 22. Sovacool, B.K. The cultural barriers to renewable energy and energy efficiency in the United States. *Technol. Soc.* **2009**, *31*, 365–373.
- Zografakis, N.; Sifaki, E.; Pagalou, M.; Nikitaki, G.; Psarakis, V.; Tsagarakis, K. Assessment of public acceptance and willingness to pay for renewable energy sources in Crete. *Renew. Sustain. Energy Rev.* 2009, 14, 1088–1095.
- 24. Wolsink, M. Wind power implementation: The nature of public attitudes: Equity and fairness instead of "backyard motives". *Renew. Sustain. Energy Rev.* **2007**, *11*, 1188–1207.
- 25. West, J.; Bailey, I.; Winter, M. Renewable energy policy and public perceptions of renewable energy: A cultural theory approach. *Energy Policy* **2010**, *38*, 5739–5748.
- Rogers, J.C.; Simmons, E.A.; Convery, I.; Weatherall, A. Public perceptions of opportunities for community-based renewable energy projects. *Energy Policy* 2008, *36*, 4217–4226.
- 27. Yildiz, Ö. Financing renewable energy infrastructures via financial citizen participation—The case of Germany. *Renew. Energy.* **2014**, *68*, 677–685.
- 28. Varas, P.; Tironi, M.; Rudnick, H.; Rodriguez, N. Latin America goes electric: The growing social challenges of hydroelectric development. *IEEE Power Energy Mag.* **2013**, *11*, 66–75.
- 29. Bezerra, B.; Mocarquer, S.; Barroso, L.; Rudnick, H. Expansion pressure: Energy challenges in Brazil and Chile. *IEEE Power Energy Mag.* **2012**, *10*, 48–58.
- Nasirov, S.; Silva, C. Diversification of Chilean energy matrix: Recent developments and challenges. Available online: http://www.iaee.org/en/publications/newsletterdl.aspx?id=256 (accessed on 28 April 2015).
- 31. International Energy Agency. *Chile Energy Policy Review 2009*; International Energy Agency: Paris, France, 2009.
- Americas Society/Council of the Americas Energy Action Group (AS/COA). Toward energy security in Chile. Available online: http://www.as-coa.org/files/TowardEnergySecurityInChile.pdf (accessed on 15 February 2012).

- 33. National Energy Commission (CNE); Deutsche Gesellschaft f
 ür Technische Zusammenarbeit (GTZ). Non-conventional renewable energy (NCRE) in the Chilean electricity market. Available online: http://www.cne.cl/images/stories/public%20estudios/raiz/ERNCMercadoElectrico_Bilingue_WEB.pdf (accessed on 1 October 2009).
- 34. The Centre for Innovation and Promotion of Sustainable Energy (CIFES). *NCRE Status in Chile Reports 2008–2014*; CIFES: Santiago, Chile, 2014.
- 35. Leyton, S. Chile Considers Bill to Boost Renewable Energy. Available online: http://www.renewableenergyworld.com/rea/news/article/2012/03/chile-considers-bill-to-boost-renewable-energy (accessed on 6 March 2012).
- 36. Bloomberg New Energy Finance (BNEF). Climatescope 2014: New frontiers for low-carbon energy investment in the Latin American and the Caribbean. Available online: http://www.climatefinanceoptions.org/cfo/node/3505 (accessed on 28 October 2014).
- Zhang, X.; Shen, L.Y.; Chan, S.Y. The diffusion of solar energy use in HK: What are the barriers? Energy Policy 2011, 41, 241–249.
- 38. Reddy, S.; Painuly, J.P. Diffusion of renewable energy technologies—Barriers and stakeholders' perspectives. *Renew. Energy* **2003**, *29*, 1431–1447.
- Iordanis, M.E.; Evgenia, G.A. Identifying barriers in the diffusion of renewable energy sources. Energy Policy 2015, 80, 153–164.
- Chica, A.; Castejón, L. Elaboración, análisis e interpretación de encuestas, cuestionarios y escalas de opinión. Available online: http://rua.ua.es/dspace/bitstream/10045/20331/1/Elaboraci%C3% B3n,%20an%C3%A1lisis%20e%20interpretaci%C3%B3n.pdf (accessed on 1 February 2006). (In Spanish).
- 41. Amigun, B.; Musango, J.; Brent, A. Community perspectives on the introduction of biodiesel production in the Eastern Cape Province of South Africa. *Energy* **2011**, *36*, 2502–2508.
- 42. Masini, A.; Menichetti, E. The impact of behavioural factors in the renewable energy investment decision making process: Conceptual framework and empirical findings. *Energy Policy* **2012**, *40*, 28–38.
- 43. Naresh, M. *Investigacion de Mercados*, 5th ed.; Pearson Educacion: Mexico City, Mexico, 2008. (In Spanish).
- 44. Dillman, D.A. *Mail and Internet Surveys: The Tailored Design Method Update with New Internet, Visual, and Mixed-Mode Guide*; John Wiley & Sons, Inc.: Hoboken, NJ, USA, 2007.
- 45. Wüstenhagen, R.; Menichetti, E. Strategic choices for renewable energy investment. Conceptual framework and opportunities for further research. *Energy Policy* **2012**, *4*, 1–10.
- 46. Ott, R.L.; Longnecker, M. An Introduction to Statistical Methods and Data Analysis, 6th ed.; Brooks/Cole, Cengage Learning: Belmont, CA, USA, 2009.
- 47. Schaeffer, R.L.; Mendenhall, W.; Ott, L. *Elementary Survey Sampling*, 4th ed.; PWS-Kent Publishing Company: Boston, MA, USA, 1990.
- 48. Brogan D.; Flagg, E.W.; Deming, M.; Waldman, R. Increasing the accuracy of the expanded programme on immunization's cluster survey design. *Ann. Epidemiol.* **1994**, *4*, 302–311.
- Toke, D. The UK offshore wind power programme: A sea-change in UK energy policy? *Energy Policy* 2011, *39*, 526–534.

- Klessmann, C.; Nabe, C.; Burges, K. Pros and cons of exposing renewables to electricity market risks—A comparison of the market integration approaches in Germany, Spain and the UK. *Energy Policy* 2008, *36*, 3646–3661
- 51. Mizuno, E. Overview of wind energy policy and development in Japan. *Renew. Sustain. Energy Rev.* **2014**, *40*, 999–1018.
- 52. Lokey, E. Barriers to clean development mechanism renewable energy projects in Mexico. *Renew. Energy* **2009**, *34*, 504–508.
- 53. Latin American Energy Organization (OLADE); United Nations Industrial Development Organization (UNIDO). Observatory of Renewable Energy in Latin America and Caribbean, Chile, Final Report, Component 3: Financial Mechanism. Available online: http://www. renenergyobservatory.org/uploads/media/Chile_Producto_3_Eng_07.pdf (accessed on 28 April 2015).
- 54. Agostini, C.A. Differential fuel taxes and their effects on automobile demand. *CEPAL Rev.* 2010, *102*, 101–111.
- 55. Pegels, A. Renewable energy in South Africa: Potential barriers and options for support. *Energy Policy* **2010**, *38*, 4945–4954.

© 2015 by the authors; licensee MDPI, Basel, Switzerland. This article is an open access article distributed under the terms and conditions of the Creative Commons Attribution license (http://creativecommons.org/licenses/by/4.0/).