Supplementary Material

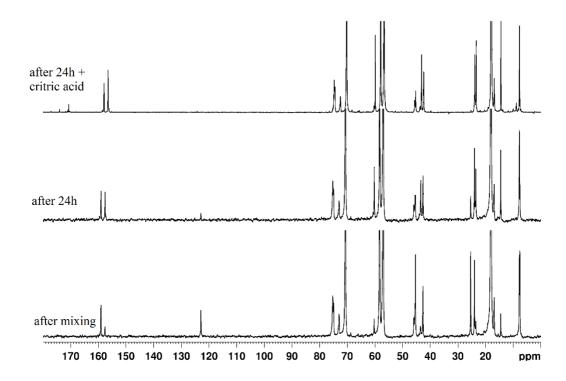


Figure S1. ¹³C NMR of the mixture Jeffamine 600/ICPTES (1:4.16) in ethanol-d6 immediately after mixing and after 24h and with subsequent addition of citric acid.

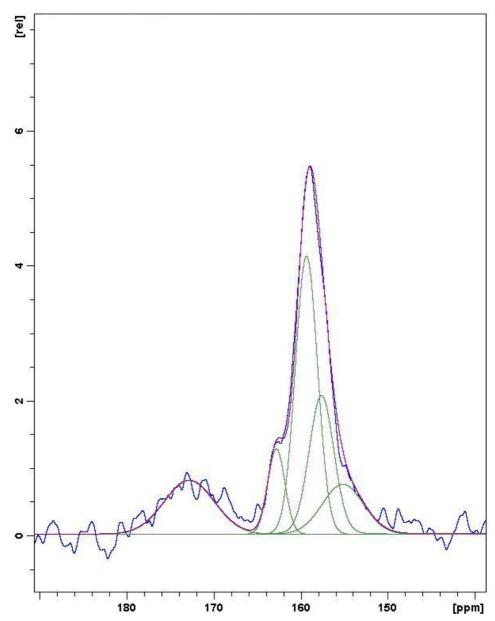


Figure S2. Lowfield part of the ¹³C CPMAS spectrum of U(900): 3.45TEOS.

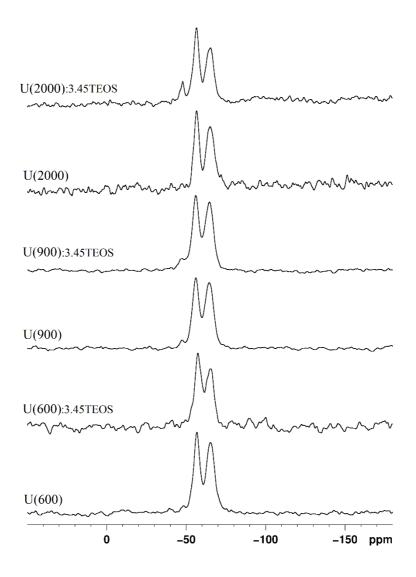


Figure S3. ²⁹Si CPMAS NMR spectra of OIH samples prepared with and without TEOS.