

Article

An Integrated Biomass Production and Conversion Process for Sustainable Bioenergy

Weidong Huang

Environmental Division, School of Earth and Space Science, University of Science and Technology of China, Hefei 230026, China; E-Mail: huangwd@ustc.edu.cn; Tel.: +86-551-6360-6631

Academic Editor: Marc A. Rosen

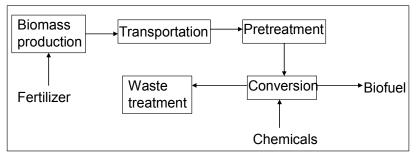
Received: 22 September 2014 / Accepted: 29 December 2014 / Published: 6 January 2015

Abstracts: There is not enough land for the current bioenergy production process because of its low annual yield per unit land. In the present paper, an integrated biomass production and conversion process for sustainable bioenergy is proposed and analyzed. The wastes from the biomass conversion process, including waste water, gas and solid are treated or utilized by the biomass production process in the integrated process. Analysis of the integrated process including the production of water hyacinth and digestion for methane in a tropical area demonstrates several major advantages of the integrated process. (1) The net annual yield of methane per unit land can reach 29.0 and 55.6 km³/h for the present and future (2040) respectively, which are mainly due to the high yield of water hyacinth, high biomethane yield and low energy input. The land demand for the proposed process accounts for about 1% of the world's land to meet the current global automobile fuels or electricity consumption; (2) A closed cycle of nutrients provides the fertilizer for biomass production and waste treatment, and thus reduces the energy input; (3) The proposed process can be applied in agriculturally marginal land, which will not compete with food production. Therefore, it may be a good alternative energy technology for the future.

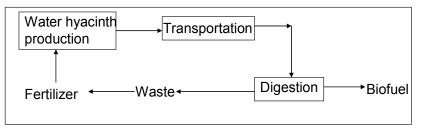
Keywords: bioenergy; anaerobic digestion; integrated process; water hyacinth

1. Introduction

Energy security and emission of massive quantity of CO₂ associated with the greenhouse effect of present energy infrastructure have raised attention to the bioenergy [1,2]. There is a great need for sufficient renewable energy supplies which do not compete with food supply and cause environmental harm, as the global demand for energy and food will double within the coming 50 years [3,4]. Current food based on biofuel production not only competes for fertile land with food production, increases pollution from fertilizers and pesticides, and threatens biodiversity when plenty of natural land is applied to biofuel production [5], but also provides only a small part of the energy demand [6]. Biofuel based on agriculturally degraded lands to produce grass or wood [7] has low biomass yield [8]. Conversion of these lignocellulosic biomass to bioethanol or synthesis fuel [9] has low efficiency and high energy input [10]. Both of them result in the low net annual biofuel yield per unit land, such as 4400 L/km²/year bioethanol produced in the Midwest of the US [8], so a large amount of land is needed to replace the fossil fuel with the renewable biofuel: 58% of US land area is needed for production of biofuel to replace the current oil consumption of the United States transportation sector [11]. The low yield of the biomass also limits the scale of the biofuel production factory which leads to high cost of the biofuel. The independent production and conversion of the biomass as shown in Figure 1 also increases the energy input and production cost.



Ordinary bioconversion process for production of biofuel



Integrated biomass production and digestion process for biofuel

Figure 1. Ordinary and integrated biomass production and conversion process for production of biofuel. Virtues of Integrated Water hyacinth production and digestion process (down): (1) use waste of bioconversion process as fertilizer for biomass production; (2) does not need to input fertilizer, chemicals for biomass production; (3) does not need pretreatment of biomass and waste treatment for digestion.

Recently, a hybrid hydrogen-carbon process is proposed to reduce the land area requirement to 920,000 km² for the US transportation sector [11], but a renewable hydrogen production is needed to provide 239 billion kg hydrogen per year and the technology for large scale hydrogen production with low cost is still in development [12].

To overcome the environmental challenges and land limitation associated with bioenergy, we propose to integrate the biomass production and conversion process to obtain high bioenergy yield so

as to decrease land requirement and reduce environmental harm [13]. We estimate the net energy of the processes produced in a unit land over a year.

2. Integrated Biomass Production and Conversion Process for Bioenergy Production

Current bioenergy production process (Figure 1 up) includes the biomass production, transportation, pretreatment, conversion and waste treatment [14]. More than ten biomass conversion methods have been extensively studied [15], and the digestion process is one of the mature processes [16]. However, the biomass production process is not dependent on the biomass conversion process. Fertilizer and many chemicals are needed for production and conversion of biomass.

In our proposal (Figure 1), a floating aquatic plant with low lignin content grows in a greenhouse to produce biomass continually and is then digested to biogas [17]; methane and carbon dioxide in biogas are separated with a washing process [18], methane is output as fuel of automobiles [19], and/or burned to produce electricity through combined gas and steam cycle power generation system. The pretreatment is not needed because the biomass with the low lignin content can be well digested. Nutrients in the biomass remain in the digestate, and are recycled to greenhouse as fertilizer [20] for biomass production, which maintains the mass balance of the whole process, because some floating aquatic plants, such as water hyacinth, can grow well in wastewater with high yield, remove organic pollution and nutrient simultaneously as observed [21]. The CO₂ is not only the main by-product of the biomass conversion process, but also the main reactant to photosynthesize the biomass. It is helpful for biomass production to increase the CO₂ concentration in greenhouse [22], so CO₂ is recycled to the greenhouse. The biomass production and conversion, as well as the waste treatment, are integrated in the proposed process, the produced biomass is the feedstock of conversion bioreactor, and the digestate generated by the biomass conversion process, in turn, provides the fertilizer for biomass growth to guarantee a high yield of biomass; the pollution produced from the bioconversion process is removed by the aquatic plant during biomass production without additional waste treatment. The surplus heat from power generation can be applied for heating the digester or pond water. Both energy input and output come from sunlight during the bioenergy production. The methane or electricity is generated through the proposed process. As methane can also be used in automobiles to replace liquid fuel [19], the process can provide energy to replace fossil fuels. External substance and energy provision are hardly needed during the daily operation of the proposed process for production of electricity except solar energy; only carbon dioxide and solar energy are needed for production of methane, but it can be supplied by air, so it is sustainable.

3. Net Energy Analysis

The net annual energy yield per unit land of the integrated process is evaluated to estimate the land area requirement to produce biofuel for global transportation or electricity instead of fossil fuel. It equals the total energy produced minus energy input for the bioenergy production on a unit land in a year. The total energy produced annually on a unit land is decided by the annual yield of the biomass per unit land and energy conversion efficiency of the biomass to the methane. Energy input is the sum of the energy consumed annually by the biomass production, transportation and conversion per unit land, it is provided with the methane which is converted to electricity and heat for energy consumption

of the process. We evaluated a water hyacinth production and conversion to produce methane or power in a 15 km² tropical pond. A detailed estimation of the processes is fulfilled with a Microsoft excel sheet.

Estimation of water hyacinth yield: Water hyacinth is listed as one of the most productive plants on Earth, and can grow well in tropical area for the whole year [21,23]. A wide range of values for the productivity of this plant have been registered in the literature (Table 1). These values were calculated in different ways [24]. Knipling *et al.* [25] estimated that the annual production could be as high as 269 dry t/ha. Wolverton and McDonald determined a seven-month biomass production of 154 dry t/ha when water hyacinth grew in wastewater treatment pond in south Mississippi, USA [21]. It is mainly related to the water temperature and nutrient concentration. In the present process, the digestate is recycled to maintain the high nutrient concentration of the pond; a greenhouse is built to maintain the water temperature. We use 154 dry t/ha as an annual yield of present case, which is a conservative estimation, and will be increased by 20% for the future (2040) in optimum conditions especially adding a greenhouse for the plant growth. It is more than 20 times that of the grass in the US Midwest, which is only about 7 t/ha [8].

Reporter	Biomass Yield (dry t/ha/year)	Growth Condition	Growth Location	Ref.
Wolverton and McDonald	154 (in 7 month)	Determined from wastewater treatment	Hancock and Lucedale Mississippi	[21]
Gutiérrez et al.	140	Eutrophic lake	Requena Dam north latitude 19°57'	[26]
Knipling	269	Estimation for optimum condition		[25]
Wooten and Dodd	106 (290 kg/ha/day)	Determined from treated sewage	Ames, Iowa	[27]
Yount and Crossman	197 (540 kg/ha/day)	Determined for eutrophic lake		[28]

Table 1. Water hyacinth yield reported in the literature.

Estimation of energy conversion efficiency for conversing water hyacinth to biogas: Conversing biomass to biogas or methane is a well established technology [17,20]. The possibility of converting water hyacinth to biogas has also emerged as an area of major interest for many years [29]. Productivity of up to 670 L biogas per kilogram volatile water hyacinth have been reported, which indicates that more than 90% energy conversion efficiency has been achieved [30] (Table 2). Generally, the lignin in plants cannot be converted to bioethanol through fermentation; however, only about 3%–6% of the water hyacinth is lignin [21], which is much lower than the 20%–50% of lignin in grass or wood. The water hyacinth has much more protein and fat than grass or wood, which cannot be converted to ethanol, but most of the components in water hyacinth including protein, fat and part of lignin can be digested to biogas [31,32], so high efficiency is easily obtained; for example, up to 95.7% energy conversion efficiency [33] was obtained using the mixture of activated sludge and water hyacinth. Here we use 12 L methane/kg fresh water hyacinth or 240 L methane/kg dry biomass for the present methane production which is equal to 62% energy conversion efficiency, which is much less than the experimental result [30], and much better than bioethanol process or other processes [15]. It will increase to 18 L/kg (about 93% energy conversion efficiency) fresh biomass or 360 L/kg dry biomass in the future [21] which is also less than the present experimental data [33].

Report	Methane Yield	Reactor	Energy Conversion Yield	Reference	
Chin and	gas 0.67 L/g volatile,	Lab and field scale	90.0%	[20]	
Goh (1978)	60% methane	Lab and neid scale	90.0%	[30]	
Kivaisi and	Biogas with 80% CH ₄ ;	Biphasic reactor (rumen	78.8%	[2.4]	
Mtila (1998)	average yield 0.44 L/g vs	reactor + UASB)	/8.870	[34]	
Beljetina,	0.40 L mothers/sur	Non-mixed vertical	05 70/	[22]	
1987	0.49 L methane/g vs	flow reactor	95.7%	[33]	

Table 2. Methane yield of the water hyacinth by anaerobic digestion reported in literature.

Based on the above water hyacinth yield and methane conversion efficiency, the gross methane yield per unit land was estimated as 36,220.8 m³/a/h and 65,197.4 m³/a/h which are equal to 41.2 and 74.1 kW/h for the present and future cases respectively. The gross energy of produced methane of the whole system is 1.947×10^9 MJ/a and 3.505×10^9 MJ/a which is equal to 61.75 and 111.15 MW respectively for the present and future cases respectively.

Energy input for biomass production is generally consumed by the following processes: production and transportation of seed, herbicide, pesticide and fertilizer [35]. Water hyacinth reproduces sexually by seeds or vegetatively by budding and stolon production. For the sake of rapid spread, the vegetative propagation is more important [29,36], so seed is not necessary for water hyacinth production especially in tropical area or greenhouse. Water hyacinth is considered to be one of the worst weeds and is difficult to control because of its high growth rate [29]. Under favorable conditions of sunlight, temperature and nutrient, the vegetative propagation is very fast [29], so herbicide and pesticide will be seldom used. The anaerobic residue and liquid effluent from digestion of biomass are used as fertilizers directly [20]. The nutrient in the system can be well recycled because it is enclosed in a greenhouse with a waterproof pond. The loss way of nitrogen fertilizer is the conversion of ammonia to nitrogen which happens in the following way: first, ammonia is nitrified aerobically in the water of pond under low organic concentration, and then converted to nitrogen through denitrification under high organic concentration and anoxic condition. Therefore, it is hard to meet all conditions to emit the nitrogen in the pond or digester. It was reported that N₂O emitted from denitrification is hardly detected in a similar case of the water submersed rice paddy [37]. Therefore, conversion of ammonia to nitrogen will hardly happen in the present water submersed pond. Ammonia emitted to biogas in the digester can be less than 9 ppm by controlling pH [38], and be scrubbed partly through water washing process for methane purification and entered pond again in greenhouse. Therefore, we ignore the loss of nitrogen fertilizer in the whole process. The potassium and phosphate exist in solid and liquid phases in the system and are also recycled very well after initial provision. Therefore, chemicals are hardly needed, the related energy input for water hyacinth production is very little and can be ignored.

Energy input for water hyacinth transport in the pond: An open-closed ditch is used for biomass production in greenhouse, in which an underwater propeller is used to drive water flow in the ditch. This kind of design also promotes the growth of the water hyacinth as the nutrient in the pond

can be better absorbed by the water hyacinth. The floating aquatic plant is transported by the flowing water to fixed position to be collected, crushed to slurry, and pumped to digester. Energy input is consumed by the propeller; collecting equipment and transportation pump for collection and transportation of the water hyacinth. Energy consumed by propeller is used to drive the water in the ditch to overcome the water flow resistance. It is estimated with Rozovskii's equation for additional water head loss of curve ditch and Chezy's equation for straight ditch [39].

$$E = Q \times g \times h/\eta = WHv \times g \times [(24\frac{\sqrt{g}}{C} + 60\frac{g}{C^2})\frac{H^2}{r^2}\frac{L}{H} + \frac{2g}{C^2}\frac{L}{R}]\frac{v^2}{2g}/\eta$$
(1)

where Q is the flow rate across the section of the ditch (L/s), $g = 9.8 \text{ m}^2/\text{s}$, the gravitational accelerated velocity, h is the head loss of the water, $\eta = 10\%$, is the efficiency of the propeller which comes from the analysis of the experimental data of the propeller in the oxidation ditch for wastewater treatment, W = 2000 m, is the width of the ditch, H = 1 m, is the depth of the water in the ditch, v = 0.04 m/s is the flow velocity of the water in the ditch which is determined by the maximum growth rate, here assuming that the biomass doubles in about 2 days. $C = R^{1/6}/n$, where $R \approx H$ is the hydraulic radius; n = 0.0225 is the Manning roughness; $L = 2 \times \pi r$, is the circumference of the ditch at the center line, r = W/2 = 1000 m, is the half radii of the ditch.

The calculated energy input for water hyacinth transport in the pond is 39.9 kW, which comes mainly from the head loss of the water flow; the additional loss from the bend is very small.

The energy input for collecting water hyacinth is estimated as 213.0 and 204.5 kW for the present and future respectively, according to Woverton's experimental results which is 33.44 kWh/t [21], and a 20% reduction assumed for the future.

Energy input for crushing water hyacinth is estimated to be 565.0 and 678.0 kW for the present and future respectively, according to the crushing of switchgrass which is 5 kW/MW biomass [40].

The energy input for transportation of water hyacinth slurry to digester through pumping is estimated according to the Hazen-Williams equation [41] which is used for estimating energy loss in pipe transportation of activated sludge as following.

$$E = Q \times g \times h / \eta = \pi r^2 v \times g \times 6.82C (\frac{L}{2r})^{1.17} \frac{v^2}{C_h^2} / \eta$$
(2)

where r = 0.254 m, is the radius of the transportation pipe, v = 1 m/s, is the transportation velocity, $C = R^{1/6}/n$, where R = 0.254 m, is the hydraulic radius; n = 0.011 is the Manning roughness; L = 1000 m, is the transportation pipe length, $C_h = 53$, is the Hazen-Williams coefficient, $\eta = 50\%$, is the efficiency of the pump from the relevant technical data.

The calculated energy input for pumping the water hyacinth slurry to digester is 36.8 and 39.8 kW for the present and future respectively.

Energy input for biomass conversion: The digester is designed according to a non-mixed vertical flow reactor with operation temperature of 30–35 °C [33]. Energy input includes heating digester, pumping the crushed biomass into reactor, mixing and pumping liquid effluent and solid residue from anaerobic digester to pond for recycling. Pumping energy for recycling liquid effluent and solid residue from anaerobic digester back to pond is set to be the same as that of biomass transportation. Power input for mixing and pumping of digester during the biomass conversion is 1464.4 kW for the

present case and 1757.3 kW for the future case, which is about 2.3% of the produced methane in the anaerobic digestion process as presented in the previous study [42]. Heat input for heating the biomass is ignored as the system is assumed to work in a tropical greenhouse. Pretreatment is not necessary in digestion of water hyacinth because of its low lignin components, although much energy is needed to overcome the recalcitrant nature of wood or grass which hinders the access to its molecular building blocks due to high lignin content [9].

For upgrading biogas to methane, power energy input is estimated as 3223.0 and 5801.4 kW, and **heat energy input** is estimated as 1054.8 and 1898.6 kW for the present and future respectively, based on the energy input data for power and heat input of 1.1 and 0.36 MJ/m³ biogas respectively [43].

Total power energy input of the whole system is 5586.8 kW and 8568.4 kW, and **the total heat input** is 1054.8 and 1898.6 kW for the present and future respectively. Assumed that part of the methane is used for generation of electricity and heat to meet the energy input, 50% and 60% power efficiency for the present and future respectively, and 90% heat efficiency [44], the total energy input from the whole system is 12,345.6 and 16,390.2 kW or 1685.4 and 1864.7 MJ/t dry biomass for the present and future respectively. The energy input of the process is summarized in Table 3.

We compare the energy input of the integrated biomethane process with the switchgrass to bioethanol process as listed in Table 3. The input energy data for bioethanol is from the GREET model 2014. GREET [45] (Greenhouse gases, Regulated Emissions, and Energy use in Transportation) is a full life-cycle model sponsored by the Argonne National Laboratory. For the switchgrass to bioethanol process, according to the GREET model, the energy input for operation of the refinery plant is provide with the fermentation residue which keep more than half of the biomass energy; but for the integrated biomethane process, the digestion residue is not recycled for energy, the energy in residue is abandoned. However, the energy input for the ordinary bioethanol process is still much more than that of the integrated biomethane process, as much more energy is need to produce various Chemicals for the operation of the bioethanol process.

Phase	Input Item	Switchgrass to E	Water Hyacinth to Methane	
		GREET [45] data (btu/t)	MJ/t biomass	MJ/t biomass
farm	Operation *	261,538.00	275.92	71.15
	nitrogen	494,658.00	521.86	0
	P_2O_5	2389.00	2.52	0
	K ₂ O	1944.00	2.05	0
	herbicide	8342.00	8.80	0
	HDPE for storage	25,846.00	27.27	0
	Transportation to plant	180,690.00	190.63	10.08
	total	976,208.83	1029.90	81.23
refinery	Cellulase	775,056.57	817.68	0
	Yeast	103,057.10	108.73	0
	Sulfuric	18,951.83	19.99	0

Table	3.	Energy	input	for	production	of	bioethanol	and	methane	from	plantation	of
switch	gras	s and wa	ater hy	acint	h through fe	erm	entation and	l dige	estion resp	ective	ly.	

Phase	Input Item	Switchgrass to E	Water Hyacinth to Methan	
		GREET [45] data (btu/t)	MJ/t biomass	MJ/t biomass
	Ammonia	150,448.41	158.72	0
	Corn	1,129,545.63	1191.67	0
	(NH ₄) ₂ HPO ₄	22,335.36	23.56	0
	NaOH	345,650.28	364.66	0
	CaO	32,557.15	34.35	0
	Urea	55,740.77	58.81	0
	Diesel	17,625.89	18.60	0
	Grinding of biomass	from residue	0	154.28
	Operation of reactor	from residue	0	399.84
	waste transportation	from residue	0	10.08
	Purification of biofuel	from residue	0	1040.00
	total		2796.77	1604.19
	coproducts	-1,697,539.76	-1790.90	0
total			2034.92	1685.42

Table 3. Cont.

* including all activity in farm, biomass harvest/collection; drying; storage etc.

4. Results

After subtracting the energy input, the total net methane produced in the whole system for 15 km² land is 49.40 MW and 94.76 MW or 43.5 and 83.4 million m³/year for the present and future respectively. Therefore, the net annul methane yield per unit land is 28,979.0 and 55,583.1 m³/ha respectively for the present and future. For the present cases, the average daily energy flow of the whole system for the plantation of water hyacinth and digested to methane or further converted to electricity is summarized and shown in Figure 2, 29,800 m³/day methane is used to produce electricity and heat for operation of the system, the average output of the whole system is estimated to 119.1 km³ methane/day. If the methane is conversed to electricity, the average output electricity of the whole system is 592.8 MWh/day.

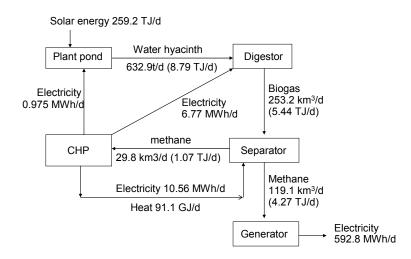


Figure 2. Average daily energy flow for the plantation of water hyacinth and digested to methane or further converted to electricity.

For the present case, the annual yield of bioethanol and methane from plantation of switchgrass and water hyacinth through fermentation and digestion, respectively, are summarized in Table 4. The estimated results show that the yield of the integration process to produce methane for unit land is 20 times more than that of the ordinary bioethanol process; the main reason includes the high biomass yield, the high biofuel yield and low loss rate of the integrated water hyacinth to methane process. The high energy input of the ordinary bioethanol process is offset by the high energy of the residue which is related to the low biofuel yield. For ordinary bioethanol process, the energy input is about 5 MJ/kg biomass [10] to produce sugar through hydrolysis of the cellulose, which is equal to 78% energy of the biofuel it produced, so the increased actual bioenergy output of the proposed integrated process should also be attributed to the low energy input, which is less than 20% energy of the biomethane it produced.

Item	Unit	Switchgrass to Ethanol	Water Hyacinth to Methane
biomass yield	ton/ha/year	13.45 [1]	154.00
loss rate *		0.206	0.02
biofuel yield	L/kg biomass	0.3028	240
	MJ/t biomass	6442.25	8429.85
	MJ/ha/year	68,838.13	1,298,197
net biofuel yield	MJ/t biomass	4407.33	6744.43
	MJ/ha/year	47,094.1	1,038,643
	m ³ /ha/year	2.2135	28,979.0

Table 4. The present annual yield of bioethanol and methane from plantation of switchgrass and water hyacinth through fermentation and digestion respectively.

* Loss rate for bioethanol production includes field treatment 2%; field drying 5%; harvest/collection 5%; farm handling 2%; storage 8.4%; road transport 2% of biomass which is provided by GREET 2014 model; loss rate for methane production come from the purification of methane.

For a bioethanol biorefinery, only about 2.5 ML bioethanol (\approx 50 million MJ) is usually produced in a year [8] because the transportation energy input and cost limit the scale due to the low yield, but with the integrated process we proposed, it is easy to produce methane with ten times energy in the same land because of the higher energy yield. The larger scale of biorefinery plant can decrease the product cost, make the proposed process more competitive in energy markets.

Methane can replace gasoline for automobiles as fuel, such as in Sweden, 10% biogas is purified to methane and used for transportation fuel [19]. According to the global crude oil consumption of 88.8 million barrels per day in 2012 [3], we estimate that the land area required to produce sufficient methane to replace the global transportation fuel demand is 1.65 million km², only covers 1.10% of the land area of the earth for the present, and their values are 1.06 million km², 0.71% respectively for the future (Table 5). The land area requirement for the proposed biofuel production process is much lower than any other bioenergy processes.

Item	Present 2012	Future 2040	
Methane generated for unit land (m ³ /ha/year)	28,979	55,583	
Liquid fuel consumption for world	88.8	100 4	
(million barrel/day)	88.8	109.4	
Required Land For world (million km ²)	1.65	1.06	
Required Land For USA (million km ²)	0.34	0.18	
Required Land For China (million km ²)	0.19	0.18	

Table 5. Land requirements for replacement of automobile fuel with the proposed process.

For a power generation scheme with the proposed process, according to 50% power conversion efficiency for the present case and 60% for the future case through the combined gas and steam cycle power generation system [44], it is estimated that the net electricity generated by the whole system is 216 and 498 million kWh per year for the present and future case respectively. Therefore, the annual power generation yield per unit land is 14.5 and 33.3 million kWh/km² respectively for the present and future. Therefore, the land area required to meet the global power demand [3] with the proposed process is 1.48 million km² for the present, 1.18 million km² for the future. This means that only 1.00% and 0.79% of world's land are needed to meet the global power consumption at present and future respectively (Table 6).

Table 6. Land requirements for power generation with the proposed process.

Case	Present 2012	Future 2040
Net Power yield (million kWh/km ² /year)	14.5	33.3
Power consumed in the world (billion kWh/year)	21,413	39,030
Required Land For world (million km ²)	1.48	1.17
Required Land For USA (million km ²)	0.27	0.15
Required Land For China (million km ²)	0.33	0.35

If the methane produced through the proposed process is applied to replace liquid oil, then the carbon dioxide emission of liquid fuel will be reduced effectively, because the present integrated process use the carbon dioxide in air to produce transportation fuel, so the carbon dioxide in air is reduced in the production of the biomethane, the carbon dioxide released by burning it has been offset by the production of the biomethane. The global emission of carbon dioxide in 2012 caused by burning liquid fuel is 11.34 billion tons, which accounts for 35.4% of the total carbon dioxide emission of the proposed process to produce methane to replace liquid fuel.

If the proposed process is applied to power generation to replace the present fossil fuel, then the carbon dioxide emission from the present fossil fuel power plants can be avoided. It is reported that the total carbon dioxide emission of the US in 2011 is 5.47 billion tons [46], in which 2.17 billion tons are generated by the fossil fuel power plant [46]. Therefore, the amount of carbon dioxide emission in US will be reduced by 39.6% if the present power plant is replaced with the proposed process for 2011.

5. Discussion and Conclusions

The biomethane yield and energy input for the operation of the system including the plantation and digestion of the water hyacinth are analyzed to estimate the net energy of the unit land produced through the present integrated process. The energy input for plant building and equipment making is ignored, as it is averaged to each liter fuel produced in the whole life of the system which is less than 1% energy input of the operation such as in corn fermentation to bioethanol [1].

The results indicate that there are a number of important consequences of the proposed processes. First, there is no net CO₂ emission if the proposed process is applied to produce electricity or methane, because carbon dioxide is utilized for photosynthesis in the biomass production and recycled for plant growth, it offset the generation of carbon dioxide from the burning of the methane for power generation or as biofuel of automobiles. Second, the application of the anaerobic waste to the biomass production, not only disposes the waste produced by the digestion of biomass, but also provides fertilizer for the production of biomass. It will reduce the energy input in both production and conversion of the biomass, increase the net energy yield so as to decrease the land demand for bioenergy production to replace fossil fuel. Third, the additional fertilizers from outside of the greenhouse are hardly needed in daily operation, so the pollution and energy input from production of the fertilizers is avoided. Fourth, there is no wastewater discharged during the operation of the proposed process, so the occurrence of water eutrophication is avoided. Fifth, CO₂ can be used to promote the yield of the biomass, it will reduce the land requirement and emission of the greenhouse gas in the present process as the carbon dioxide produced in the bioconversion process is recycled to the greenhouse for biomass production. Sixth, water floating plants grow and are collected daily in tropical areas, so as to reduce energy input for the storage of biomass. Seventh, a pipeline is used for transportation of anaerobic digestate and water floating plants, which are crushed into slurry, so as to reduce the energy input as well as the cost of the biomass and digestate transportation. Eighth, the initial fertilizer for the water hyacinth production can be obtained from the domestic sewage and waste, no additional facility is needed to supply the fertilizer for the energy crop production. Ninth, domestic wastewater can be treated in a plant pond and organic waste can be treated in an anaerobic digester, so it can provide help for improving the environment. Tenth, ecology around the system will be hardly damaged, because the substance and energy in the greenhouse are hardly interchanged with external environment. Eleventh, a waterproof treatment is designed and built for the plant pond to avoid the loss of fertilizer and water, so marginal land can be used for biomass production to avoid competing with food production, and no land degradation will occur as plants grow in a pond within a greenhouse.

Integrated water hyacinth production and anaerobic digestion process for bioenergy has a rather high net energy yield per unit land. It can be attributed as follows: first, the water hyacinth can grow well in wastewater treatment pond [21] with nutrient available in digestate, and is one of the highest yield plants [23] which is ten to twenty times as many as that of the grass in US Midwest [8]. It can be increased further in a closed greenhouse with high CO₂. Second, anaerobic digestion can transform all bioorganic matters except un-hydrolyzed lignin [31,32]; however, as the lignin content in water hyacinth is rather low as 3%–6% [21], so energy conversion efficiency can reach 95.7% for anaerobic digestion of water hyacinth [33]. Third, the energy input for water hyacinth production and

pretreatment can be ignored; energy input for digestion and biogas upgrading is less than 20% of the products, so the net bioenergy yield can be much more than any other processes [11,15]. Considering the actual factors, such as water-availability, infrastructure *etc.*, the required land may be more than the present estimation.

The solar power conversion efficiency of the proposed process is estimated as 1.65% for the present case and 3.16% for the future case, it is much lower than that of the solar cell; however, the main technologies used in the proposed process, including anaerobic digestion, have been applied for a long time and have low capital and operation costs, so they may be a good alternative before a low cost photovoltaic technology is developed [47].

In summary, the proposed process integrates biomass production and conversion process to provide a high yield of alternative sustainable bioenergy per unit land. The key technology of anaerobic digestion is rather mature and widely used before in treatment of organic waste. Agriculturally marginal land can be used for biomass production, so it will not compete with food production. Nearly no harmful substance is emitted to damage the present economical activities and the environment. However, we need to further validate it on a large scale. Further improvements can be envisaged to increase the efficiency of the process, if the digestion mechanism of water hyacinth is better understood.

Acknowledgments

The financial support (07010302166) from department of science and technology of Anhui is greatly appreciated.

Conflicts of Interest

The author declares no conflict of interest.

Reference

- 1. Farrell, A.E.; Plevin, R.J.; Turner, B.T.; Jones, A.D.; O'Hare, M.; Kammen, D.M. Ethanol can Contribute to Energy and Environmental Goals. *Science* **2006**, *311*, 506–508.
- 2. Marquardt, W.; Harwardt, A.; Hechinger, M.; Kraemer, K.; Viell, J.; Voll, A. The biorenewables opportunity—Toward next generation process and product systems. *AIChE J.* **2010**, *56*, 2228–2235.
- 3. EIA. International Energy Outlook; EIA, Department of Energy: Washington, DC, USA, 2013.
- 4. Fedoroff, N.V.; Cohen, J.E. Plants and population: Is there time? *Proc. Natl. Acad. Sci. USA* **1999**, *96*, 5903–5907.
- 5. Tilman, D.; Hill, J.; Lehman, C. Carbon-negative biofuels from low input high diversity grassland biomass. *Science* **2006**, *314*, 1598–1600.
- Hill, J.; Nelson, E.; Tilman, D.; Polasky, S.; Tiffany, D. Environmental, economic, and energetic costs and benefits of biodiesel and ethanol biofuels. *Proc. Natl. Acad. Sci. USA* 2006, 103, 11206–11210.
- Somerville, C.; Youngs, H.; Taylor, C.; Davis, S.C.; Long, S.P. Feedstocks for lignocellulosic biofuels. *Science* 2010, *329*, 790–792.

- 9. Chundawat, S.P.S.; Beckham, G.T.; Himmel, M.E.; Dale, B.E. Deconstruction of Lignocellulosic Biomass to Fuels and Chemicals. *Ann. Rev. Chem. Biomol. Eng.* **2011**, *2*, 121–145.
- 10. Viell, J.; Harwardt, A.; Seiler, J.; Marquardt, W. Is biomass fractionation by Organosolv-like processes economically viable? A conceptual design study. *Bioresour. Technol.* **2013**, *150*, 89–97.
- 11. Agrawal, R.S.N.; Ribeiro, F.; Delgass, N. Sustainable fuel for the transportation sector. *Proc. Natl. Acad. Sci. USA* **2007**, *104*, 4828–4833.
- 12. Turner, J.A. Sustainable hydrogen production. Science 2004, 305, 972–974.
- 13. Kendall, A.; Yuan, J. Comparing life cycle assessments of different biofuel options. *Curr. Opin. Chem. Biol.* **2013**, *17*, 439–443.
- 14. Towler, G.P.; Oroskar, A.R.; Smith, S.E. Development of a sustainable liquid fuels infrastructure based on biomass. *Environ. Prog.* **2004**, *23*, 334–341.
- 15. Huang, W.; Zhang, Y.-H.P. Energy Efficiency Analysis: Biomass-to-Wheel Efficiency Related with Biofuels Production, Fuel Distribution, and Powertrain Systems. *PLoS One* **2011**, *6*, e22113–e22122.
- Dael, M.V.; Passel, S.V.; Pelkmans, L.; Guisson, R.; Reumermann, P.; Luzardo, N.M.; Witters, N.; Broeze, J. A techno-economic evaluation of a biomass energy conversion park. *Appl. Energy* 2013, 104, 611–622.
- 17. Klass, D.L. Methane from Anaerobic Fermentation. Science 1984, 223, 1021-1028
- Krich, K.; Augenstein, D.; Batmale, J.P.; Beneman, J.; Rutledge, B.; Salour, D. Biomethane from Dairy Waste, a Sourcebook for the Production and Use of Renewable Natural Gas in California; Sustainable Conservation: San Francisco, CA, USA, 2005.
- 19. Borjesson, P.; Berglund, M. Environmental systems analysis of biogas systems—Part II: The environmental impact of replacing various reference systems. *Biomass Bioenergy* **2007**, *31*, 326–344.
- 20. Beck, R.W.I. Anaerobic Digestion Feasibility Study. Bluestem Solid Waste Agency and Iowa Department of Natural Resources; Bluestem Solid Waste Agency: St. Paul, MN, USA, 2004.
- 21. Wolverton, B.C.; McDonald, R.C. Water hyacinth productivity and harvesting studies. *Econ. Bot.* **1979**, *33*, 1–10.
- 22. Bloom, A.J.; Smart, D.R.; Nguyen, D.T.; Searles, P.S. Nitrogen assimilation and growth of wheat under elevated carbon dioxide. *Proc. Natl. Acad. Sci. USA* **2002**, *99*, 1730–1735.
- Gutiérrez, E.L.; Ruiz, E.F.; Uribe, E.G.; Martínez, J.M. Biomass and Productivity of Water Hyacinth and Their Application in Control Programs. In Proceedings of the ACIAR, Biological and Integrated Control of Water Hyacinth, *Eichhornia crassipes*, Beijing, China, 9–12 October 2000.
- 24. Knipling, E.B.; West, S.H.; Haller, T.W. Growth characteristics, yield potential, and nutritive content of waterhyacinths. *Soil Crop Sci. Soc. Fla.* **1979**, *30*, 198–212.
- 25. Wooten, J.W.; Dodd, J.D. Growth of water hyacinth in treated sewage effluent. *Econ. Bot.* **1976**, *30*, 29–37.
- 26. Yount, J.L.; Crossman, R.A., Jr. Eutrophication control by plant harvesting. J. Water Pollut. Control Fed. **1970**, 42, R173–R183.
- 27. Abbasi, S.; Ramasamy, E. *Biotechnological Methods of Pollution Control*; Orient Longman (Universities Press India Ltd.): Hyderabad, India, 1999.

- 28. Gopal, B. *Water Hyacinth. Aquatic Plant, Studies 1*; Elsevier Science: Amsterdam, The Netherlands, 1987.
- Chin, K.K.; Goh, T.N. Bioconversion of solar energy: Methane production through Water hyacinth, In *Proc Second Symp Energy Biomass Waste*; Institute of Gas Technology: Chicago, IL, USA, 1978; pp. 215–228.
- 30. Kivaisi, A.K.; Mtila, M. Production of biogas from water hyacinth (*Eichhornia crassipes*) (mart) (solms) in a two-stage bioreactor. *World J. Microbiol. Biotechnol.* **1998**, *14*, 125–131.
- 31. Biljetina, R.; Srivastava, V.J.; Chynoweth, D.P.; Hayes, T.D. *Anaerobic Digestion of Water Hyacinth and Sludge*; Magnolia Pubulisher Inc.: Orlando, FL, USA, 1987; pp. 725–738.
- Malik, A. Environmental challenge vis a vis opportunity: The case of water hyacinth. *Environ. Int.* 2007, *33*, 122–138.
- 33. Stronach, S.M.; Rudd, T.; Lester, J.N. *Anaerobic Digestion Processes in Industrial Wastewater Treatment*; Springer-Verlag: Berlin, Germany, 1986.
- Gerardi, M.H. *The Microbiology of Anaerobic Digesters, Wastewater Microbiology Series 2003*; John Wiley & Sons, Inc. (US): Hoboken, NJ, USA, 2003.
- 35. Shapouri, H.; Duffield, J.A.; Wang, M. The energy balance of corn ethanol revisited. *Trans. Asae* **2003**, *46*, 959–968.
- Verma, R.; Singh, S.P.; Ganesha, R.K. Assessment of changes in water hyacinth coverage of water bodies in northern part of Bangalore city using temporal remote sensing data. *Curr. Sci.* 2003, 2003, 792–804.
- Yun, L.; Zheng, X. B&W Advanced Low NOx Control Technology. In Proceedings of 2nd U.S.-China NOx and SO₂ Control Workshop, Dalian, China, 2–5 August 2005.
- Strik, D.P.B.T.B.; Domnanovich, A.M.; Holubar, P. A pH-based control of ammonia in biogas during anaerobic digestion of artificial pig manure and maize silage. *Process Biochem.* 2006, *41*, 1235–1238.
- 39. Li, W.; Xu, X. Hydrolics; Wuhan University Publish Inc.: Wuhan, China, 2000; p. 246. (In Chinese)
- 40. Hamelinck, C.N.; van Hooijdonk, G.; Faaij, A.P.C. Ethanol from lignocellulosic biomass: Techno-economic performance in short-, middle- and long-term. *Biomass Bioenergy* **2005**, *28*, 384–410.
- 41. Viessman, W., Jr.; Hammer, M.J. *Water Supply and Pollution Control*, 7th ed.; Pearson Education, Inc.: Upper Saddle River, NJ, USA, 2005,
- 42. Chynoweth, D.P. *Biomass Conversion Options*; Magnolia Publ. Inc.: Orlando, FL, USA, 1987; pp. 621–642.
- 43. Pöschl, M.; Ward, S.; Owende, P. Evaluation of energy efficiency of various biogas production and utilization pathways. *Appl. Energy* **2010**, *87*, 3305–3321.
- 44. Wang, M.; Wu, Y.; Elgowainy, A. *Operating Manual for GREET: Version 1.7*; Center for Transportation Research, Energy Systems Division, Argonne National Laboratory: Argonne, IL, USA, 2007.
- 45. Wang, M. GREET Model 1 2014. Available online: https://greet.es.anl.gov/greet_1_series (accessed on 29 November 2014).
- 46. EIA. Annual Energy Outlook 2013 with Projections to 2040; EIA, Department of Energy: Washington, DC, USA, 2013.

47. Lewis, N.S. Toward Cost-Effective Solar Energy Use. *Science* 2007, *315*, 798–801.

© 2015 by the author; licensee MDPI, Basel, Switzerland. This article is an open access article distributed under the terms and conditions of the Creative Commons Attribution license (http://creativecommons.org/licenses/by/4.0/).