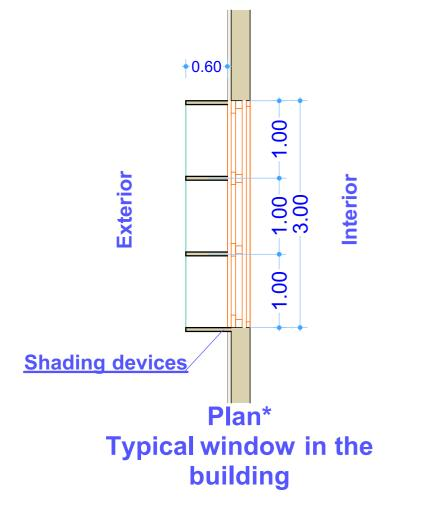

Supplementary 1





3D view After adding shading devices

Shading devices: Use of 0.60 m vertical and horizontal fixed exterior shading devices which are 1 m apart from each other Run 3

* all dimensions are in meter


4 | 6 mm Annealed Glass Low - E Coating **Windows optimization:** Argon | Krypton Gas **Triple low-E coating glazing, with argon fill** as supernumerary glazing, and timber frames (U-value 1.0 W/m2K). Run 2

Swiss V Warm edge Spacer

- **Primary Sealants**
- Secondary Sealants



Figure 2 **Existing situation**



3D view Windows optimization