



Article "Living" Polymerization of Ethylene and 1-Hexene Using Novel Binuclear Pd–Diimine Catalysts

Jianding Ye and Zhibin Ye * 💿

Bharti School of Engineering, Laurentian University, Sudbury, ON P3E 2C6, Canada

* Correspondence: zye@laurentian.ca; Tel.: +1-705-675-1151 (ext. 2343)

Academic Editor: Changle Chen Received: 26 June 2017; Accepted: 14 July 2017; Published: 15 July 2017

Abstract: We report the synthesis of two novel binuclear Pd-diimine catalysts and their unique behaviors in initiating "living" polymerization of ethylene and 1-hexene. These two binuclear catalysts, $[(N^N)Pd(CH_2)_3C(O)O(CH_2)_mO(O)C(CH_2)_3Pd(N^N)](SbF_6)_2$ (3a: m = 4, 3b: m = 6) (N^N=ArN=C(Me)–(Me)C=NAr, Ar=2,6–(*i*Pr)₂C₆H₃), were synthesized by simply reacting $[(N^N)Pd(CH_3)(N \equiv CMe)]SbF_6$ (1) with diacrylates, 1,4-butanediol diacrylate and 1,6-hexanediol diacrylate, respectively. Their unique binuclear structure with two identical Pd-diimine acrylate chelates covalently linked together through an ester linkage was confirmed by NMR and single crystal XRD measurements. Ethylene "living" polymerizations were carried out at 5 °C and under ethylene pressure of 400 and 100 psi, respectively, with the binuclear catalysts, along with a mononuclear chelate catalyst, $[(N^N)Pd(CH_2)_3C(O)OMe]SbF_6$ (2), for comparison. All the polyethylenes produced with both binuclear catalysts show bimodal molecular weight distribution with the number-average molecular weight of the higher molecular weight portion being approximately twice that of the lower molecular weight portion. The results demonstrate the presence of monofunctional chain growing species resembling catalyst 2, in addition to the expected bifunctional species leading to bifunctional "living" polymerization, in the polymerization systems. Both types of chain growing species exhibit "living" characteristics under the studied conditions, leading to the simultaneous linear increase of molecular weight in both portions. However, when applied for the "living" polymerization of 1-hexene, the binuclear catalyst **3a** leads to polymers with only monomodal molecular weight distribution, indicating the sole presence of monofunctional chain growing species. These two binuclear catalysts are the first Pd-diimine catalysts capable of initiating bifunctional ethylene "living" polymerization.

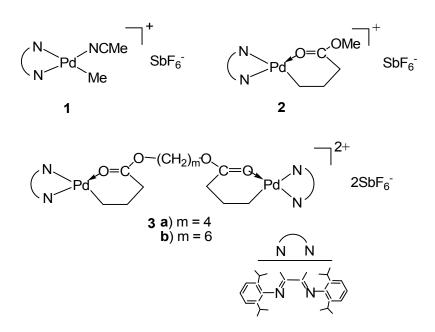
Keywords: ethylene polymerization; living polymerization; polyolefin catalysts; Pd–diimine; binuclear catalysts

1. Introduction

"Living" polymerization is featured with chain growth in the absence of irreversible chain transfer and chain termination. "Living" polymerization techniques allow the precise control of polymer molecular weight and enable the tailored synthesis of polymers of well-defined chain architectures, such as block copolymers, star-shaped polymers, telechelic polymers, etc. The past decade has witnessed the tremendous developments in various "living" polymerization techniques, including radical [1–3], anionic [4,5], coordination [6–8], ring-opening metathesis polymerizations [9], etc. With respect to the "living" coordination polymerization of olefins, a number of well-behaved transition-metal catalyst systems have been successfully developed. Recent review papers [6–8] summarize the developments in the area of "living" olefin polymerization.

Bifunctional/multifunctional "living" polymerizations have received special research interest for the synthesis of polymers of designed complex architectures, such as telechelic polymers, block copolymers, star polymers, and graft polymers. Unlike the conventional monofunctional "living" polymerizations with one growing site per polymer chain, bifunctional/multifunctional "living" polymerizations are featured with the simultaneous chain growth from two/multiple identical active sites bound on a single polymer chain. With this outstanding feature, bifunctional "living" polymerization enables the synthesis of telechelic polymers capped with identical functionalities at both chain ends and block copolymers of symmetrical structure, for example, tri-block B–A–B copolymers with two identical B blocks using a simple two-step sequential addition of two different monomers. Multifunctional "living" polymerization instead facilitates the synthesis of star/graft polymers containing multiple arms/side branches. The design of bifunctional/multifunctional chain-initiating species is key to a successful bifunctional/multifunctional "living" polymerization system. In atom-transfer radical polymerization (ATRP), a number of bifunctional/multifunctional initiators containing two/multiple identical active halide groups have been successfully designed [2]. However, the development for binuclear/multinuclear transition metal catalysts for bifunctional/multifunctional olefin "living" polymerization still remains in the early stage, with only very few enabling binuclear/multinuclear catalyst systems reported in the literature. Murata et al. [10] reported a binuclear vanadium catalyst system for bifunctional/directional "living" polymerization of propylene, where the binuclear catalyst was in situ generated by reacting the V(acac)₃ $(acac = acetylacetonato)/AlEt_3Cl catalyst system with an \alpha, \omega$ -nonconjugated diene. However, the binuclear catalyst in this system is not isolable. Yasuda et al. [11] reported binuclear lanthanide complexes for the preparation of polyolefin block copolymers by bifunctional polymerization. However, the polymers synthesized with the lanthanide complexes usually possess broad molecular weight distribution (with polydispersity index (PDI) often greater than 1.5) [7]. Bazan et al. [12] reported the synthesis of two binuclear Ni $-\alpha$ -iminocarboxamidato complexes capable of facilitating bifunctional "living" ethylene homo-and co-polymerizations.

The discovery of Pd–diimine catalysts by Brookhart et al. in 1995 represents a major breakthrough in the area of "living" olefin polymerization [13–30]. This series of catalysts (see catalysts 1 and 2 in Scheme 1 for two representative ones) possesses three remarkable features, including capability of catalyzing "living" olefin polymerization [14–30], chain walking characteristics [13,31–34], and high tolerance of functional groups [35,36]. Typically, Pd–diimine catalysts have been reported to successfully facilitate the "living" polymerization of both ethylene and α -olefins at temperatures of ~5 °C [14–30]. Owing to their characteristic chain walking mechanism, Pd-diimine catalysts allow the novel synthesis of branched polyethylenes with controlled chain topologies in ethylene polymerization [31–34,37–48] and chain straightened poly(α -olefin)s with reduced branching density in α -olefin polymerization [14,16,49]. By employing their combined features, our group has tailor designed a family of polyethylenes of complex chain architectures, including hyperbranched, hybrid hyperbranched-linear, block, gradient and block-gradient, star, and surface-tethered polymer brushes, by Pd-diimine-catalyzed ethylene "living" polymerization. In particular, we have synthesized tri- and multinuclear Pd–diimine catalysts with 3 or multiple metal centers tethered uniquely onto the common small well-defined or large polymer core through their initiating sites, which enabled the first synthesis of 3- or multiarm star polyethylenes by tri- or multifunctional ethylene "living" polymerization [21,22,28]. However, binuclear Pd-diimine catalysts facilitating bifunctional ethylene "living" polymerization have not been reported to date. Recently, several binuclear Pd-diimine catalysts have been reported for ethylene polymerization and copolymerization [50–52]. Therein, the binuclear metal centers are bound together through their diimine spectator ligands and thus cannot facilitate bifunctional ethylene polymerization though showing significant cooperative binuclear effect relative to mononuclear analog.



Scheme 1. Representative mononuclear Pd–diimine catalysts (1 and 2) reported in the literature and binuclear catalysts (**3a**, **3b**) synthesized herein.

Further to our earlier works, we report in this paper the synthesis of two novel binuclear Pd–diimine catalysts, $[(N^N)Pd(CH_2)_3C(O)O-(CH_2)_m-O(O)C(CH_2)_3Pd(N^N)](SbF_6)_2$ (**3a**: m = 4, **3b**: m = 6; see Scheme 1) (N^N \equiv ArN=C(Me)–(Me)C=NAr, Ar \equiv 2,6–(iPr)₂C₆H₃), and their performances in catalyzing/initiating the "living" polymerization of ethylene and 1-hexene. With the two metal centers covalently joined together via their chain initiating sites, we demonstrate that these binuclear catalysts can facilitate the bifunctional "living" polymerization of ethylene. To the best of our knowledge, these are the first binuclear Pd–diimine catalysts having the capability of initiating the bifunctional ethylene "living" polymerization.

2. Materials and Methods

2.1. Materials

All manipulations involving air- and/or moisture-sensitive compounds were carried out in a N₂ filled drybox or using Schlenk techniques. Ultra-high purity N₂ and polymer-grade ethylene (both from Praxair, Sudbury, Canada) were purified by passing through 3 Å/5 Å molecular sieve and Oxiclear columns to remove moisture and oxygen, respectively, before use. Chlorobenzene (99.5%, Aldrich, Oakville, Canada) was refluxed over CaH₂ and distilled before use. Methyl acrylate (99%), 1,4-butanediol diacrylate (technical grade, 90%), and 1,6-hexanediol acrylate (technical grade, 80%) were purchased from Aldrich, dried over 4 Å molecule sieves, and degassed with N₂. 1-Hexene (99%, Aldrich) was dried over sodium, and distilled under N₂ before storing over 4 Å molecular sieves. The diimine ligand, ArN=C(Me)–(Me)C=NAr (Ar \equiv 2,6–(*i*Pr)₂C₆H₃), the acetonitrile adduct, [(ArN=C(Me)–(Me)C=NAr)Pd(CH₃)(N \equiv CMe)]SbF₆ (1), and the mononuclear chelate catalyst [(ArN=C(Me)–(Me)C=NAr)Pd(CH₂)₃C(O)OMe] SbF₆ (2) were synthesized according to literature procedures [9]. Other chemicals, including CH₂Cl₂ (anhydrous), diethyl ether (anhydrous), *n*-pentane (anhydrous), triethylsilane (97%), etc., were purchased from Aldrich and used as received.

2.2. Measurements

Nuclear magnetic resonance (NMR) spectra were recorded on a Varian Gemini 2000 (Palo Alto, CA, USA) or a Bruker AV500 spectrometer (Karlsruhe, Germany) at ambient temperature. CD_2Cl_2 was used as the solvent for the organometallic compounds and $CDCl_3$ was used as the solvent for

580 to 6,035,000 g/mol were used for the relative column calibration. Single crystal X-ray diffraction (XRD) was performed on a Bruker SMART APEX2 Mo diffractometer at -100 °C. See the earlier papers [18,21] from our group for details on the characterization.

2.3. Synthesis of $[(N^N)Pd(CH_2)_3C(O)O-(CH_2)_4-O(O)C(CH_2)_3Pd(N^N)](SbF_6)_2$ (3*a*; $N^N \equiv ArN \equiv C(Me)-(Me)C = NAr$; $Ar \equiv 2, 6-(iPr)_2C_6H_3$)

A Schlenk flask was charged with the acetonitrile complex **1** (0.5 g, 6.22×10^{-4} mol). Diethyl ether (25 mL) was added, followed by the addition of 0.0616 g (3.11×10^{-4} mol) of 1,4-butanediol diacrylate and 25 mL of CH₂Cl₂. The bright yellow solution was stirred under nitrogen for 2 days at room temperature. The resulting solution was filtered, and the solvent was removed in vacuo. The resulting solids were redissolved in 10.0 mL of CH₂Cl₂. Subsequently, 20 mL of pentane was added slowly to yield an orange precipitate and the supernatant was decanted carefully. This dissolution-precipitation procedure was repeated for several times. The final precipitate was washed with 20 mL of pentane twice and then dried in vacuo to yield 0.25 g of orange powder of **3a** (46.7% yield).

¹H NMR (500 MHz, CD₂Cl₂, room temperature): δ (ppm) 7.40–7.26 (m, 12, H_{aryl}), 3.24 (t, 4, OCH₂CH₂), 2.98 (septet, 4, CHMe₂), 2.96 (septet, 4, C''HMe₂), 2.42 (t, 4, CH₂C(O)), 2.24 and 2.23 (s, 3 each, N=C(Me)–C'(Me)=N), 1.41 (t, 4, PdCH₂), 1.38, 1.37, 1.32, 1.30, 1.29, 1.26, 1.23 and 1.22 (s, 6 each, CHMeMe', C'HMeMe'), 1.25 (m, 4, OCH₂CH₂), 0.67 (pentet, 4, PdCH₂CH₂CH₂C(O)).

¹³C NMR (125 MHz, CD₂Cl₂, room temperature): δ (ppm) 183.0 [PdCH₂CH₂CH₂C(O)], 179.4 and 172.3 (N=C-C'=N), 141.0 and 140.9 (Ar, Ar', C_{ipso}), 138.9 and 138.4 (Ar, Ar', C_o), 129.2 and 128.1 (Ar, Ar' C_p), 125.0 and 124.4 (Ar, Ar' C_m), 69.0 (C(O)OCH₂CH₂), 36.2 and 30.3 (PdCH₂CH₂CH₂C(O)), 29.6 and 29.3 (CHMe₂, C'HMe₂), 28.3 (C(O)OCH₂CH₂), 23.9 (PdCH₂CH₂CH₂C(O)), 24.2, 24.1 23.5 and 23.4 (CHMeMe', C'HMeMe'), 21.8 and 20.1 (N=C(Me)-C'(Me)=N).

The 5-member chelate isomer resulting from 1,2-acrylate insertion was found (13%) from the NMR spectra. ¹H NMR (CD₂Cl₂, 500 MHz, room temperature): δ (ppm) 3.80 (t, 2, *J* = 6.78, OCH₂CH₂), 2.53 (m, 1, CHMeC(O)), 2.24 and 2.22 (s, 3 each, N=C(Me)–C'(Me)=N), 1.03 (d, 3, *J* = 7.09, CHMeC(O)). ¹³C NMR (CD₂Cl₂, 125 MHz, room temperature δ): 194.2 (C(O)), 178.9 and 173.0 (N=C–C'=N), 68.9 (OCH₂CH₂), 44.6 (CHMeC(O)), 29.0 (PdCH₂), 28.2 (OCH₂CH₂), 21.4 and 19.8 (N=C(Me)–C'(Me)=N), 18.4 (CHMeC(O)).

2.4. Synthesis of $[(N^N)Pd(CH_2)_3C(O)O-(CH_2)_6-O(O)C(CH_2)_3Pd(N^N)](SbF_6)_2$ (**3b**; $N^N \equiv ArN = C(Me)-(Me)C = NAr$; $Ar \equiv 2, 6-(iPr)_2C_6H_3$)

This compound was synthesized in the same procedure as **3a** except that 1,6-hexanediol diacrylate was used. After three cycles of dissolution-precipitation procedure using dichloromethane and pentane, the final precipitate was dried in vacuo to give 0.23 g of orange powder of **3b** (42.2% yield). Anal. Calcd (found) for $C_{70}H_{104}F_{12}N_4O_4Pd_2Sb_2$: C, 48.04 (48.36); H, 5.99 (5.82); N, 3.20 (3.36). ESI MS m/z calculated (found): $[C_{70}H_{104}N_4O_4Pd_2]^{2+}$, 639.3 (639.2); $[C_{70}H_{104}F_6N_4O_4Pd_2Sb]^+$, 1513.5 (1513.6).

¹H NMR (500 MHz, CD₂Cl₂, room temperature): δ (ppm) 7.40–7.26 (m, 12, H_{aryl}), 3.24 (t, 4, J = 6.21, OCH₂CH₂CH₂), 2.98 (septet, 4, J = 6.94, CHMe₂), 2.96 (septet, 4, J = 6.94, C''HMe₂), 2.42 (t, 4, J = 5.68, CH₂C(O)), 2.24 and 2.23 (N=C(Me)–C'(Me)=N), 1.41 (t, 4, J = 6.15, PdCH₂), 1.38, 1.37, 1.32, 1.30, 1.29, 1.26, 1.23 and 1.22 (s, 6 each. J = 6.94 and 6.78, CHMeMe', C'HMeMe'), 1.25 (m, 4, OCH₂CH₂CH₂), 1.07 (pentet, J = 3.63, OCH₂CH₂CH₂), 0.67 (pentet, 4, J = 5.68, PdCH₂CH₂CH₂C(O)).

¹³C NMR (125 MHz, CD₂Cl₂, room temperature): δ (ppm) 183.0 [PdCH₂CH₂CH₂C(O)], 179.4 and 172.4 (N=C-C'=N), 141.1 and 141.0 (Ar, Ar', C_{ipso}), 139.0 and 138.4 (Ar, Ar', C_o), 129.2 and 128.2 (Ar, Ar' C_p), 125.0 and 124.5 (Ar, Ar' C_m), 69.0 (C(O)OCH₂), 36.2 and 30.3 (PdCH₂CH₂CH₂C(O)), 29.6 and 29.3

(CHMe₂,C'HMe₂), 28.3 (C(O)OCH₂CH₂CH₂), 25.7 (C(O)OCH₂CH₂CH₂), 24.0 (PdCH₂CH₂CH₂C(O)), 24.2, 24.1 23.5 and 23.4 (CHMeMe', C'HMeMe') 21.8 and 20.1 (N=C(Me)–C'(Me)=N).

The 5-member chelate isomer resulting 1,2-acrylate insertion was found (14%) based on the NMR spectra. ¹H NMR (CD₂Cl₂, 500 MHz, room temperature): δ (ppm) 3.80 (t, 2, *J* = 6.78, OCH₂CH₂CH₂), 2.53 (m, 1, CHMeC(O)), 2.24 and 2.22 (s, 3 each, N=C(Me)–C'(Me)=N), 1.03 (d, 3, *J* = 7.09, CHMeC(O)). ¹³C NMR (CD₂Cl₂, 125 MHz, room temperature): δ (ppm) 194.3 (C(O)), 178.8 and 173.1 (N=C–C'=N), 69.9 (OCH₂CH₂CH₂), 44.7 (CHMeC(O)), 29.0 (PdCH₂), 28.2 (OCH₂CH₂CH₂), 25.6 (OCH₂CH₂CH₂CH₂), 21.4 and 19.8 (N=C(Me)–C'(Me)=N), 18.5 (CHMeC(O)).

2.5. General Procedure for Ethylene "Living" Polymerization

Ethylene "living" polymerizations were performed in a 500 mL Autoclave Engineers Zipperclave reactor equipped with a MagneDrive agitator, a removable heating/cooling jacket, and a sampling port. The reactor temperature was maintained by the heating/cooling jacket. The reactor was washed with acetone, heated under vacuum at 80 °C, then cooled down to 5 °C. Chlorobenzene (280 mL) was then injected into the reactor under N_2 protection. A freshly prepared catalyst (3a or 3b) solution in chlorobenzene (20 mL; containing 0.05 mmol of catalyst) was subsequently injected into the reactor under N_2 protection. After thermal equilibrium at 5 °C, the reactor was pressurized with ethylene to 400 psi to start the polymerization. During the polymerization, ethylene pressure was maintained constant at 400 psi by continuous feed from a cylinder and the temperature was maintained at 5 °C. Every 1 h, a 20 mL aliquot of the polymerization solution was taken from the reactor sampling port and quenched by addition of 0.1 mL of triethylsilane. Solvent was removed from each aliquot via evaporation, leaving a sticky brown black polymer residue. At the end of polymerization run (6 h), ethylene pressure was released and 0.2 mL of triethylsilane was added to quench the catalyst. The polymer solution was collected and the polymer was obtained by precipitation in a large amount of methanol. All the polymer samples were redissolved in THF or petroleum ether, filtered using a 0.2 µm syringe filter, and then precipitated in methanol. Finally, the polymer samples were dried in a vacuum oven at 50 °C for three days and weighed.

2.6. General Procedure for "Living" Polymerization of 1-Hexene

"Living" polymerization of 1-hexene was carried out in a 250 mL Schlenk flask reactor equipped with a magnetic stirrer. Catalyst **3a** (0.05 mmol) was weighed into a dried Schlenk flask in a N₂-filled drybox. Ten milliliters of dichloromethane was added, dissolving the catalyst to form a light orange/yellow solution. 1-Hexene (15.0 mL) and dichloromethane (80 mL) were added under nitrogen to the dried polymerization reactor. The reactor was then placed in an ice bath and the solution was stirred for more than 30 min to establish the polymerization temperature. The catalyst solution was then injected into the reactor to start the polymerization. Every 30 min for 3 h, a 10 mL aliquot of the polymerization solution was removed and quenched by addition of 0.1 mL of triethylsilane. Solvent was removed from each aliquot by evaporation. The resulting polymer samples were redissolved in THF and the solutions were filtered using a 0.2 μ m syringe filter. The polymers were obtained by precipitation in methanol and were dried in a vacuum oven at 50 °C for three days.

2.7. Polymer Cleavage by Hydrolysis

A typical procedure is as follows. A 0.05 g of polymer sample 3a-E400-6, the polymer obtained after 6 h of "living" ethylene polymerization using **3a** at 400 psi (bimodal GPC curve with $M_n = 77$ kg/mol, PDI = 1.25), was dissolved in 15 mL of THF in a 50 mL round-bottomed flask equipped with a condenser and a N₂ inlet. To this solution was added 1 mL of KOH solution (1 M solution in methanol), and the mixture was refluxed for 24 h. The solution was then evaporated to dryness and redissolved in THF. The solution was filtrated, and precipitated using methanol. The polymer was dried under vacuum to give 0.045 g cleaved sample (yield = 90%). GPC measurement of the cleaved polymer (THF vs. PS standard): $M_n = 54$ kg/mol and PDI = 1.17. ¹H NMR (CDCl₃,

200 MHz, room temperature): The peak at 4.05 ppm (m, $COOCH_2CH_2$) disappeared after cleavage, and the peak at 2.27 ppm (t, $CH_2C(O)$) shifted to 2.37 ppm after cleavage.

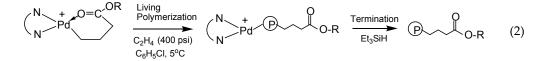
3. Results and Discussion

3.1. Synthesis of Binuclear Pd–Diimine Chelate Complexes

The acetonitrile adduct **1** and acrylate chelate complex **2** are commonly used Pd–diimine catalysts for "living" polymerization of ethylene and α -olefins [15,16]. The acrylate chelate complexes (such as **2** as a typical example) can be easily synthesized by reaction of **1** with various acrylate species (Equation (1)).

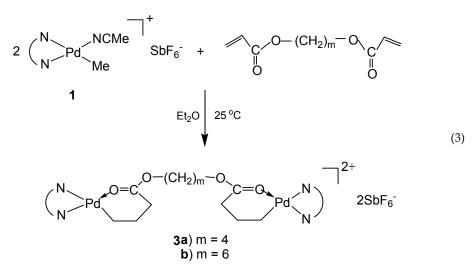
$$\begin{pmatrix} N \\ N \end{pmatrix} Pd \begin{pmatrix} NCMe \\ Me \end{pmatrix}^{+} SbF_{6}^{-} + \begin{pmatrix} C \\ U \\ O \end{pmatrix} R \xrightarrow{Et_{2}O}_{25 \circ C} \begin{pmatrix} N \\ N \end{pmatrix} Pd \begin{pmatrix} O = C \\ O \end{pmatrix}^{-} SbF_{6}^{-}$$
(1)

In this reaction, the acrylate vinyl bond is inserted into the Pd–Me bond of **1** via a 2,1-insertion mechanism followed by rearrangement (via β -hydride elimination and reinsertion) to form the six-membered chelates, which does not allow further insertion of acrylates [35,36]. In olefin "living" polymerization catalyzed with the Pd–diimine acrylate chelate complexes, chain propagation starts by monomer insertion into the Pd–CH₂ bond and this yields uniquely polymer chains end-capped with a ester group (Equation (2)), which is introduced at the beginning of the chain [16].



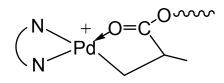
On the contrary, the polymers synthesized by "living" polymerization using **1** are fully saturated and unfunctionalized. With the unique synthesis and polymerization chemistry, our group has synthesized various acrylate chelate complexes [17–22,28], including chelate complexes containing functional groups [18,19,28], and trinuclear [21] and multinuclear Pd–diimine complexes [22], which facilitate the design of branched polyethylenes of various new chain architectures.

Taking advantage of the chemistry of the acrylate chelate, we synthesized in this work two binuclear Pd–diimine chelate complexes, **3a** and **3b**, by reacting **1** with two commercially available diacrylates, 1,4-butanediol diacrylate and 1,6-hexanediol diacrylate, respectively, using a 2:1 molar ratio between **1** and the diacrylates (Equation (3)).



In this reaction, both acrylate groups of the diacrylate monomers reacted with **1** leading to the binuclear complexes with two Pd–diimine acrylate chelates connected together through the ester linkage. The binuclear structure of the two complexes was confirmed by using ¹H and ¹³C NMR spectroscopy. Figure 1 shows the ¹H NMR spectra of the two binuclear complexes along with those of **1** and **2** for comparison. The resonance peaks at 0.46 ppm for PdMe and 1.81 ppm for PdNCMe in **1** (*m* and *n* in Figure 1a, respectively) are absent in the two binuclear complexes (Figure 1c,d)), showing the absence of unreacted **1** in **3a** and **3b**. Moreover, there are no peaks observed in the vinyl double bond region, which indicates the complete reaction of the acrylate groups in the diacrylates. The six-membered chelate structure in **3a** and **3b** is validated from the peaks at 2.42 ppm for CH₂C(O) (*c* and *c'* in Figure 1c,d, respectively) and 0.67 ppm for PdCH₂CH₂CH₂C(O) (*b* and *b'* in Figure 1c,d, respectively) [35].

As shown by Brookhart et al., four-membered or five-membered chelate isomers are often found in the acrylate chelated Pd–diimine complexes though the six-membered chelate is always predominant [35]. In the ¹³C NMR spectra of both binuclear complexes (see Figures S1 and S2 in Supplementary Materials), a resonance peak at 194.3 ppm for C(O), typically for the five-membered chelate isomer (Scheme 2) resulting from 1,2-insertion of the acrylate group into the Pd–Me of **1** followed by rearrangement [35], is found. For the six-membered chelate, the peak for C(O) locates at 183.0 ppm. Integration shows that the five-membered chelate takes a percentage of about 13% in both binuclear complexes. Other chelate isomers were not found.



Scheme 2. The five-membered chelate isomer.

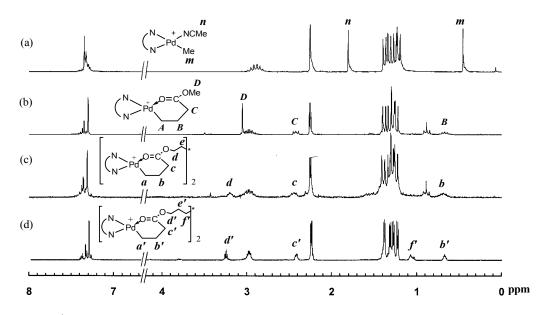


Figure 1. ¹H NMR spectra for the Pd–diimine compounds: (a) 1; (b) 2; (c) 3a; and (d) 3b. The resonance peaks from the diamine ligand are not labeled. Peaks for *A*, *a*, *e*, *a*', and *e*' overlap with the peaks for methyl protons (1.2–1.45 ppm) on the isopropyl groups of the diimine ligand.

In particular, the binuclear structure and purity of complex **3b** were also confirmed by characterization using electrospray ionization mass spectrometry (see Figure S3 in Supplementary Materials) and elemental analysis, in addition to NMR spectra. The structure was further confirmed by

using single crystal X-ray diffraction (XRD) analysis. Single crystals of **3b** were obtained by layering pentane and diethyl ether into a dichloromethane solution of **3b**. X-ray diffraction measurement was conducted to elucidate the molecular structure of **3b**. Figure 2 shows the thermal ellipsoid plot (30% probability) of the complex, which shows its binuclear structure with two Pd chelates joined together through the ester linkage (see Figures S4 and S5, and Tables S1–S6 in Supplementary Materials for detailed crystallographic and molecular structure data). Owing to the structural symmetry, atoms on half of the binuclear complex are labeled in the plot. Two dichloromethane molecules are incorporated in the crystal lattice. The SbF₆⁻ anions are far apart and do not show any interactions with the metal centers. A perusal of the bond angles around the metal center of complexes shows that the coordination geometry around the palladium center is distorted square-planar. The sterically bulky isopropyl substituted aryl rings are nearly perpendicular to the plane of the butandiimino moiety with the dihedral angles of 85.95° and 84.22°, respectively. The five-membered chelate isomer was not found in the single crystal analyzed. All the evidences above confirm the binuclear structure present in both **3a** and **3b**, as well as their high purity with no residual mononuclear **1** or the singly chelated complex with an unreacted pendant acrylate group observed.

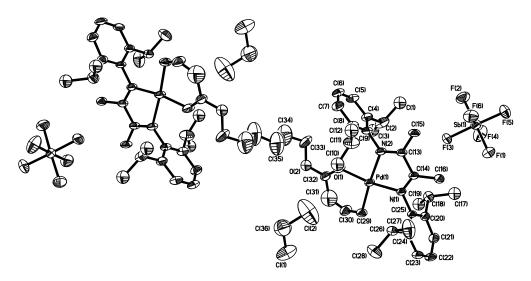


Figure 2. Thermal ellipsoid (30% probability) of **3b**. Hydrogen atoms and the disordered parts of the structure are omitted. Selected bond lengths (Å) and angles (°): Pd(1)-N(1) = 2.014(3), Pd(1)-N(2) = 2.131(3), Pd(1)-C(29) = 2.027(4), Pd(1)-O(1) = 2.052(3); N(1)-Pd(1)-N(2) = 77.60(13), N(1)-Pd(1)-C(29) = 97.07(17), C(29)-Pd(1)-O(1) = 91.76(17), O(1)-Pd(1)-N(2) = 93.59(14), N(1)-Pd(1)-O(1) = 171.03(13), C(29)-Pd(1)-N(2) = 174.56(17).

3.2. Ethylene "Living" Polymerization with 2, 3a, and 3b at 400 psi and 5 °C

Ethylene "living" polymerization was conducted using the two binuclear catalysts, **3a** and **3b**, respectively. For comparison purpose, polymerization with the mononuclear catalyst **2** was also carried out as a control run. A polymerization condition with an ethylene pressure of 400 psi and a temperature of 5 °C, typical for ethylene "living" polymerization with Pd–diimine catalysts [15–30], was used. A catalyst concentration with [Pd] = 3.3×10^{-4} M was used for all the polymerization runs. During the polymerizations, aliquots of the polymerization solution in chlorobenzene were removed every 1 h for 6 h and quenched with Et₃SiH prior to polymer isolation. The polymers obtained were analyzed using GPC to determine the average molecular weight and molecular weight distribution and ¹H NMR to elucidate chain microstructure.

Table 1 summarizes the results for ethylene polymerization using catalysts **2**. Figure 3a shows the GPC elution traces of polymer samples taken at different polymerization time during this polymerization and Figure 3b plots the M_n and PDI vs. time. Characteristics of "livingness" of this

polymerization system with **2** can be corroborated by the linear increase of M_n with polymerization time. Monomodal molecular weight distribution with polydispersity below 1.11 is observed with all the samples. However, with the increase of polymerization time, PDI increases slightly, and a low molecular weight tail in the GPC elution trace appears and becomes more obvious, indicating slight catalyst deactivation during polymerization. The M_n values shown in Table 2, which are based on polystyrene standards, are very close to those reported in the literature [15] with ethylene polymerization using **2** under the identical condition. From ¹H NMR analyses, the polymers are all highly branched with ca. 100 branches/1000 carbons, which was resulted from the characteristic chain walking mechanism of Pd-diimine catalysts [13,31–34,37–46]. The end-capping ester group $-C(O)OCH_3$ were evidenced in the ¹H NMR spectra of all the samples. Based on the fact that each polymer chain contains one end-capping ester group, the turnover frequency (TOF) was calculated to be 309–367/h from the ¹H NMR results of the three samples obtained within the first three hours (2-E400-1, 2-E400-2, and 2-E400-3). This TOF result is much higher compared to the literature reported data [15,16] for the same polymerization system, 216/h, which was calculated based on the weight of polymers produced per mole of catalysts employed. This difference indicates incomplete initiation or decomposition of some catalyst centers during the polymerization.

Table 1. Ethylene polymerization using 2 at 5 °C and 400 psi in chlorobenzene ^a.

Sample	Time (h)	M_n ^b (kg/mol)	PDI ^b	Branches ^c (/1000 C)
2-E400-1	1	16	1.06	101
2-E400-2	2	27	1.09	100
2-E400-3	3	38	1.09	105
2-E400-4	4	49	1.10	98
2-E400-5	5	59	1.08	101
2-E400-6	6	65	1.11	103

^a Catalyst **2** amount: 0.085 g (0.1 mmol); Total volume: 300 mL; ^b Molecular weight data were determined by GPC vs. polystyrene standards; ^c Total branching density was determined by ¹H NMR in CDCl₃ at ambient temperature.

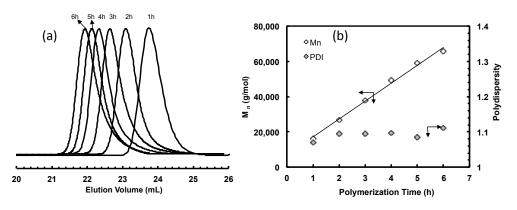


Figure 3. (a) GPC elution curves for polyethylene samples taken at different polymerization time in ethylene polymerization using **2** at 5 °C and 400 psi in chlorobenzene; and (b) plot of M_n and *PDI* as functions of polymerization time.

With the binding of two acrylate chelates on one molecule through the ester linkage, the binuclear catalysts **3a** and **3b** are supposed to initiate the bifunctional ethylene "living" polymerization with the simultaneous chain growth in two directions (Equation (4)). Such bifunctional "living" polymerization should theoretically yield polymers having a molecular weight twice the value of corresponding polymers obtained with the mononuclear catalyst **2** after the same polymerization time.

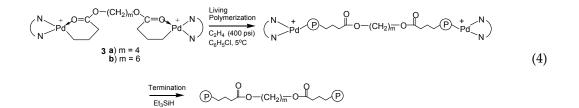


Figure 4a,b shows the GPC elution curves for the polymers obtained with catalysts **3a** and **3b**, respectively, at different polymerization times at 400 psi and 5 °C. Surprisingly, bimodal molecular weight distribution is observed for all the polymer samples obtained in polymerizations with both catalysts. Moreover, with the increase of polymerization time, the elution curves shift towards left with reduced elution volume, indicating the increase of average molecular weight with polymerization time. However, the polymers obtained have a *PDI* below 1.41 regardless of their bimodal nature. From their ¹H NMR spectra, the polymer samples possess branching density of ca. 100 branches/1000 C, which is almost identical to the polymers synthesized with **2** at the same condition. Tables 2 and 3 summarize M_n and *PDI* values together with branching density data for these two batches of polymers synthesized with **3a** and **3b**, respectively.

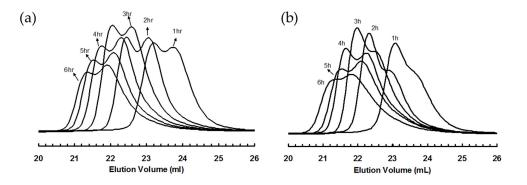


Figure 4. GPC elution curves for polyethylene samples taken at different polymerization time in ethylene "living" polymerization using (**a**) **3a**; and (**b**) **3b**, at 5 °C and 400 psi in cholorobenzene.

Samula Time		Time M_n^{b}	$M_n^{\rm b}$ Brai		High Molecular Weight Peak ^d		Low Molecular Weight Peak ^d		M /M	Peak
Sample	(kg/mol)	rg/mol) PDI ^b	°/1000 C	M _{n,h} (kg/mol)	PDI _h	M _{n,l} (kg/mol)	PDI _l	$- M_{n,h}/M_{n,l}$	Area% (<i>h/l</i>)	
3a-E400-1	1	21	1.21	99	32	1.04	17	1.10	1.9	39/61
3a-E400-2	2	33	1.21	98	48	1.09	27	1.09	1.8	61/39
3a-E400-3	3	45	1.24	100	67	1.09	36	1.12	1.9	60/40
3a-E400-4	4	56	1.25	100	90	1.08	48	1.12	1.9	52/48
3a-E400-5	5	66	1.26	106	102	1.10	55	1.13	1.9	44/56
3a-E400-6	6	77	1.25	101	118	1.13	61	1.15	1.9	43/57

Table 2. Ethylene polymerization using **3a** at 5 °C and 400 psi in chlorobenzene ^a.

^a Catalyst **3a** amount: 0.085 g (0.05 mmol); total volume: 300 mL; ^b Molecular weight data were determined by GPC vs. polystyrene standards; ^c Total branching density was determined by using ¹H NMR in CDCl₃ at ambient temperature; ^d Deconvoluted GPC peaks by using a PeakFit software (v. 4.12) with the GMG model.

Sample Tim		Time M_n^{b}	nnrh	Branches	0	n Molecular Low Mo ight Peak ^d Weight			M IM	Peak
Sample	(h)	(kg/mol)	/mol) PDI ^b	°/1000 C	M _{n,h} (kg/mol)	<i>PDI_h</i>	M _{n,l} (kg/mol)	PDI _l	$- M_{n,h}/M_{n,l}$	Area% (<i>h/l</i>)
3b-E400-1	1	22	1.20	97	29	1.09	18	1.04	1.6	85/15
3b-E400-2	2	39	1.22	98	56	1.06	30	1.07	1.9	67/33
3b-E400-3	3	51	1.19	98	73	1.08	38	1.11	1.9	65/35
3b-E400-4	4	55	1.31	100	89	1.10	46	1.13	1.9	62/38
3b-E400-5	5	60	1.32	99	103	1.12	51	1.18	2.0	43/57
3b-E400-6	6	68	1.41	101	114	1.14	54	1.22	2.1	44/56

Table 3. Ethylene polymerization using 3b at 5 °C and 400 psi in chlorobenzene	Table 3. Ethylene	polymerization us	ing 3b at 5 °C and	d 400 psi in chlorobenzene
--	-------------------	-------------------	---------------------------	----------------------------

^a Catalyst **3b** amount: 0.085 g (0.05 mmol); total volume: 300 mL; ^b Molecular weight data were determined by GPC vs. polystyrene standards; ^c Total branching density was determined by using ¹H NMR in CDCl₃ at ambient temperature; ^d Deconvoluted GPC peaks by using a PeakFit software (v. 4.12) with the GMG model.

The bimodal molecular weight distribution behavior indicates the presence of two different types of catalytic growing species in the polymerization systems. Deconvolutions of GPC elution curves were conducted using a PeakFit software (v. 4.12; Systat Software, San Jose, CA, USA) to retrieve the information and relationship between the molecular weight values of polymers generated by these two types of species. The empirical half-Gaussian modified Gaussian (GMG) model was applied for all the deconvolutions. All the bimodal GPC elution traces were deconvoluted into two peaks, one high molecular weight (HMW) peak and the other low molecular weight (LMW) peak. To illustrate the effectiveness of the deconvolution procedure, Figure 5 shows the two deconvoluted peaks for polymer sample 3b-E400-3, produced with **3b** after 3 h of polymerization time, and compares the resulting fitting curve with the originally observed GPC elution curve. The chromatogram is well fitted within the whole peak range from the figure.

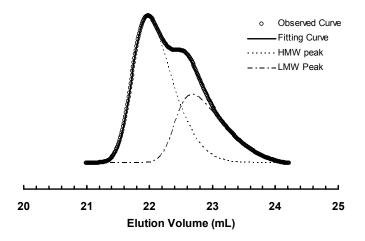


Figure 5. Deconvolution of GPC elution curve for sample 3b-E400-3.

Deconvolution of GPC elution curve was performed on all the bimodal polymers obtained in polymerizations with **3a** and **3b**. One unique similarity is observed with the two batches of polymers obtained with the two catalysts. Comparing any pair of polymer samples obtained with **3a** and **3b**, respectively, at the same polymerization time, it is found that their LMW peaks exhibit almost identical peak positions and so do their HMW peaks. Moreover, the peak positions for the LMW peaks are also very close to that of corresponding polymer obtained with catalyst **2** after the same polymerization time. Figure 6a,b demonstrates this similarity by comparing the elution curves and deconvoluted peaks for the three polymers obtained using the three catalysts with a polymerization time of 1 h and 6 h, respectively.

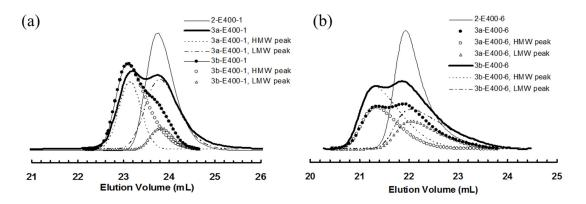


Figure 6. (a) Comparison of GPC elution curves for 2-E400-1, 3a-E400-1 and 3b-E400-1; and (b) comparison of GPC elution curves for 2-E400-6, 3a-E400-6 and 3b-E400-6.

The M_n and PDI values together with the area percentages for the fitted LMW and HMW peaks of all the bimodal polymers were calculated. These data are listed in Tables 2 and 3. For both batches of polymers obtained with **3a** and **3b**, it is found from Tables 2 and 3 that the M_n values for both LMW and HMW peaks ($M_{n,l}$ and $M_{n,h}$, respectively) increase with polymerization time. Figure 7 plots $M_{n,l}$ and $M_{n,h}$ as functions of the polymerization time for the two batches of polymers along with the data for polymers synthesized with catalyst 2 for comparison. Strikingly, linear dependencies of both $M_{n,l}$ and $M_{n,h}$ with time are evidenced. Moreover, the $M_{n,l}$ and $M_{n,h}$ values are almost identical for the polymers obtained with **3a** and **3b** after the same polymerization time. The $M_{n,l}$ values are also very close to those of polymers synthesized with catalyst 2 with the same polymerization time. More importantly, it is also found that the ratio of $M_{n,h}/M_{n,l}$ for all the polymer samples obtained with 3a and 3b is always kept at around 2.0 (Tables 2 and 3). Based on these evidences, we conclude that the LMW peaks correspond to polymers generated through monofunctional chain growth by monofunctional chain growing species resembling catalyst 2 and the HMW peaks represent polymers with twice molecular weight through bifunctional chain growth by the bifunctional species. Both these types of species exhibit "living" characteristics, as can be evidenced from the linear increases of both $M_{n,l}$ and $M_{n,h}$ with time. For all the polymers, the *PDI* values of their HMW and LMW peaks are low and are generally below 1.20 (Tables 2 and 3). However, the PDI values of both peaks in each set of polymers increase with polymerization time. Low molecular weight tails are observed in their GPC elution traces and they increase proportionally with the polymerization time (Figure 4), indicating the occurrence of some catalyst deactivation during polymerization.

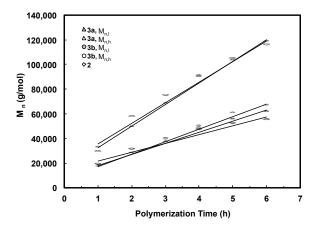
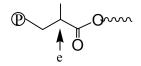


Figure 7. Number-average molecular weight of deconvoluted peaks as a function of polymerization time for polymers produced with catalyst **3a** and **3b** under 5 °C and 400 psi. Comparison is made with polymers prepared using catalyst **2**.

Given the high purity of **3a** and **3b** with no residual mononuclear precursor **1** or singly-chelated complexes with one unreacted pendant acrylate group observed in our characterizations above, the presence of the monofunctional species in the polymerization systems with binuclear catalysts **3a** and **3b** indicates the possible incomplete initiation/activation of some metal centers of the binuclear chelate complexes and/or deactivation/chain transfer reactions of one active site in the bifunctional species during the polymerization. Similar LMW polymer fractions resulting from mononuclear catalytic species were also observed in ethylene "living" polymerization catalyzed with trinuclear and multinuclear Pd–dimine chelate complexes reported in the earlier studies by our group [21,22].

Owing to having the identical metal center structure, all the active growing sites, regardless of the catalysts, should possess the same TOF. The monofunctional species containing only one active site should resemble the polymerization behavior of the mononuclear catalyst 2, thus producing polymers with similar molecular weight. This also leads to the similarity observed above with $M_{n,l}$ and $M_{n,h}$ being close in the two groups of polymers obtained with 3a and 3b. The concentration ratio between these two types of species can be approximately reflected by the area percentages of the fitted LMW and HMW peaks, which are listed in Tables 2 and 3 as well. For polymerization with catalyst 3a, the area percentage of the HMW peak first increases from 39% at 1 h to 61% at 2 h, and then slowly decreases. This trend of change reflects the initial increase (showing continuous chain initiation) and the late decrease (showing catalyst deactivation) in the concentration of bifunctional growing species during the course of polymerization. However, for polymerization with **3b**, a continuous decrease in the area percentage of the LMW peak is found, indicating the chain initiation is faster with **3b**. Based on this phenomenon, we hypothesize that chain initiation might be related to the linkage length between the two Pd chelates bound together in the same binuclear complex. The longer linkage length in **3b** (two methylenes longer than 3a) might help reduce interactions between the two metal centers and improve chain initiation. The presence of both monofunctional and bifunctional chain growing species was also observed in bifunctional propylene "living" polymerization using V(acac)₃/AlEt₃Cl/diene catalyst system reported by Murata et al [10].

Figure 8 shows the ¹H NMR spectra of three polymers, 2-E400-2, 3a-E400-2 and 3b-E400-2, synthesized with 2, 3a and 3b, respectively, with 2 h of polymerization time. The end-capping methyl ester functionality is evidenced in 2-E400-2 (Figure 8a). In both 3a-E400-2 and 3b-E400-2, an ester linkage is found with two triplet methylene resonances (a and b for 3a-E400-2 in Figure 8b); a' and b' for 3b-E400-2 in Figure 8c centered at 4.1 and 2.3 ppm, respectively. We have shown above that the isomeric five-membered chelate structure (Scheme 2) exists in both 3a and 3b at a significant percentage of ~13%. If this chelate could also initiate ethylene "living" polymerization, the resulting polymer would possess the unique microstructure shown in Scheme 3, where there is a methine group next to the ester functionality. The proton of this methine group (e in Scheme 3) in this microstructure should have a multiplet centered at 2.5 ppm in the ¹H NMR spectrum. However, this resonance was not found in the ¹H NMR spectra (with at least 10,000 scans) of all the polymers analyzed. This microstructure was also not reported in the literature [15,16] with polymers obtained in ethylene "living" polymerization with catalyst 2, which was reported to have ~11% of the above five-membered chelate isomer [36]. These results indicate that the five-membered chelates are possibly incapable of initiating ethylene "living" polymerization. If this is the case, it is another factor contributing to the presence of monofunctional chain growth in the polymerizations with 3a and 3b.



Scheme 3. Chain microstructure resulting from the five-membered chelate isomer.

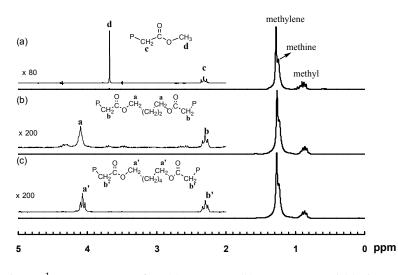


Figure 8. Polymer ¹H NMR spectra for: (**a**) 2-E400-2; (**b**) 3a-E400-2; and (**c**) 3b-E400-2. All three polymers were produced after 2 h of polymerization time.

It is envisaged that, if the ester linkage is cleaved, the molecular weight of the polymers obtained by bifunctional chain growth with **3a** and **3b** will be halved considering the linkage being centered in the middle of the chain. Differently, for polymers obtained by monofunctional chain growth, their molecular weights should only be negligibly affected by cleavage due to the location of the ester linkage close to the chain end. It is thus expected that, after cleavage, the original bimodal polymers by **3a** and **3b** should exhibit a single GPC peak, which should be almost identical to the original LMW peak and to the GPC peak of corresponding polymer by 2 after the same polymerization time. This hypothesis is verified by conducting cleavage experiments on some selected polymer samples by hydrolysis of the ester linkages using KOH in a mixture of THF and methanol [53]. The resulting polymers after hydrolysis were characterized by GPC. Table 4 lists these samples and their molecular weights before and after the cleavage. Figure 9a shows the effects of hydrolysis on the GPC elution curves of two polymers, 2-E400-6 (as a control sample) and 3a-E400-6, synthesized with 2 and 3a, respectively, with 6 h of polymerization time. For polymer 2-E400-6 grown from the monofunctional catalyst 2, no obvious change in the position and width of GPC elution curves can be found before and after the cleavage, and the changes in M_n and PDI are very small (Table 4). This confirms that the polymer having a hydrocarbon backbone is stable with negligible degradation in the basic hydrolysis condition. Differently, for polymer 3a-E400-6, the cleaved sample exhibits a monomodal GPC curve in sharp contrast to the original bimodal curve. A significant 30% drop in M_n is found after the cleavage. Moreover, the M_n and PDI values for the cleaved sample are very similar to those of the LMW peak and polymer 2-E400-6. This evidence further proves our conclusion above that the HMW peaks correspond to polymers obtained by bifunctional chain growth while the LMW peaks represent polymers from monofunctional chain growth. Figure 9b shows the effect of cleavage on polymer 3b-E400-3. Similarly, the cleavage resulted in a monomodal GPC curve with M_n and PDI similar to those of corresponding LMW peak and polymer 2-E400-3.

Table 4. Effect of cleavage on polymer molecular weight and distribution ^a.

Comm10	Before Cle	avage	After Clea	Percentage	
Sample	M_n (kg/mol)	PDI	M_n (kg/mol)	PDI	Drop in M_n
2-E400-6	65	1.11	61	1.13	6
3a-E400-6	77	1.25	54	1.17	30
3b-E400-3	51	1.19	36	1.10	29
3b-E400-5	71	1.32	53	1.14	25

^a Polymer molecular weight data were determined by using GPC vs. polystyrene standards.

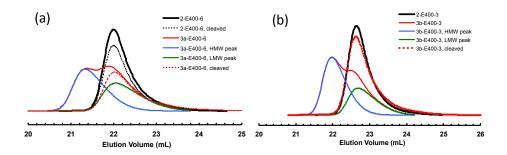


Figure 9. Comparison of GPC elution curves of polymer samples before and after cleavage: (**a**) samples 2-E400-6 and 3a-E400-6; and (**b**) samples 2-E400-3 and 3b-E400-3.

3.3. Ethylene "Living" Polymerization with **3a** at 100 psi and 5 °C

For ethylene polymerization with catalyst **2** at 5 °C, it has been reported by Brookhart et al. that the "living" polymerization characteristics is maintained within an ethylene pressure range of 100–400 psi and a loss in the livingness occurs at a lowered ethylene pressure of 1 atm due to the reduced chain initiation rate relative to chain propagation [15]. Moreover, it was also demonstrated that TOF of polymerization and M_n values of the resulting polymers were independent of ethylene pressure within the pressure range of 100–400 psi. These are due to the facts that the alkyl olefin complex, (diimine)Pd(C₂H₄)R⁺, is the catalyst resting state and the migratory insertion is the rate-controlling step [15]. Ethylene polymerization with catalyst **3a** was also conducted under a pressure of 100 psi and 5 °C in this work to examine the pressure effects on the polymerization behavior using this binuclear catalyst. Table 5 summarizes the polymerization results.

Table 5. Ethylene polymerization using **3a** at 5 °C and 100 psi in chlorobenzene ^a.

Sample		M_n^{b}	PDI ^b	High Molecular Weight PDI ^b Peak ^d		Low Molecular Peak ^d	0	$M_{n,h}/M_{n,l}$	Peak Area%
(n)	(kg/mol)		$M_{n,h}$ (kg/mol)	PDI_h	$M_{n,l}$ (kg/mol)	PDI _l		(h/l)	
3a-E100-1	1	21	1.22	36	1.03	21	1.09	1.7	22/78
3a-E100-2	2	35	1.21	55	1.05	31	1.07	1.8	49/51
3a-E100-3	3	47	1.27	70	1.08	40	1.09	1.8	59/41
3a-E100-4	4	57	1.31	88	1.09	50	1.09	1.8	60/40
3a-E100-5	5	60	1.32	103	1.11	56	1.12	1.8	53/47
3a-E100-6	6	69	1.41	114	1.13	59	1.19	1.9	24/76

^a Catalyst **3a** amount: 0.085 g (0.05 mmol); total volume: 300 mL; ^b Molecular weight data were determined by GPC vs. polystyrene standards; ^c Total branching density was determined by using ¹H NMR in CDCl₃ at ambient temperature; ^d Deconvoluted GPC peaks by using a PeakFit software (v. 4.12) with the GMG model.

Bimodal GPC curves are also featured with the polymers prepared under this pressure, indicating again the presence of both monofunctional and bifunctional chain growing species. Figure 10a shows the evolution of GPC elution curves with the increase of polymerization time. An increase of overall M_n with polymerization time is evident (Table 5). The bimodal GPC curves were also deconvoluted into the LMW and HMW peaks. Table 5 lists the $M_{n,l}$, $M_{n,h}$, and *PDI* values of the deconvoluted peaks together with their relative area percentages. Figure 10b plots both $M_{n,l}$ and $M_{n,h}$, vs. polymerization time along with the data for polymers obtained above with **3a** at 400 psi. Within the experimental error of GPC measurements, the $M_{n,l}$ and $M_{n,h}$ values are very close between polymers obtained with the same polymerization time in these two runs at different pressures. Consistent to the literature results with catalyst **2**, this also proves that ethylene pressure does not affect TOF and M_n . Moreover, the linear dependences of both $M_{n,l}$ and $M_{n,h}$ on polymerization time indicates the "living" characteristics of both types of initiating species. The ratio of $M_{n,h}/M_{n,l}$ is maintained at ~2. Similar to the trend observed in the run at 400 psi, the relative area percentage for the HMW peak initially increases from 22% at 1 h to 59% at 3 h and then decreases in this run, indicating the initial increase and subsequent decrease in the relative concentration of the bifunctional chain growing species. However, comparing relative area percentages of the HMW peaks at 1 h, the value

is significantly higher (39%) in the run at 400 psi. This suggests the slower chain initiation at the reduced ethylene pressure of 100 psi in the very beginning of polymerization.

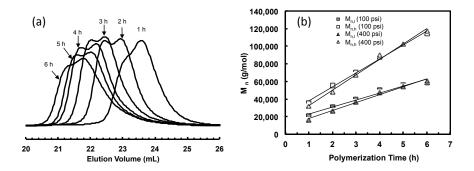


Figure 10. (a) GPC elution curves for polyethylene samples taken at different polymerization time in ethylene polymerization using **3a** at 5 °C and 100 psi in chlorobenzene; and (b) $M_{n,l}$ and $M_{n,h}$ values of the deconvoluted peaks as a function of polymerization time for polymers produced at 100 psi and 400 psi using **3a**.

3.4. "Living" Polymerization of 1-Hexene at 0 °C

1-Hexene "living" polymerizations were also carried out with both catalysts 3a and 2 (as a control run) at a 1-hexene concentration of 1.15 M and at 0 °C to investigate the efficiency of the binuclear catalyst for "living" polymerization of α -olefins. Table 6 summarizes the M_n and PDI data for polymers obtained at different polymerization time in both runs. The "living" behavior was achieved with catalyst 2. Figure 11a shows the evolution of polymer GPC elution curves with the polymerization time and Figure 11c plots M_n and PDI vs. polymerization time. A good linear increase of M_n with time can be evidenced and PDI values remain below 1.23. Figure 11b shows the evolution of GPC curves for polymers obtained with 3a. Surprisingly, unlike the bimodal polyethylenes obtained above, all the poly(1-hexene) samples show monomodal GPC curves, which suggests the presence of a single chain growing species. It is also found that the poly(1-hexene) samples obtained in both runs with 2 and **3a** have very close M_n values. This leads us to believe that the chain growing species in 1-hexene polymerization with 3a should be the monofunctional species and the bifunctional species should be absent. Figure 11c plots M_n and PDI values for the polymers by **3a**. A linear increase of M_n with time is clear and PDI remains below 1.26, showing the "living" characteristics in the polymerization with 3a. However, for polymers produced with both 2 and 3a, slight increases of PDI values with time are observed, indicating the presence of catalyst deactivation and/or chain transfer reactions.

Sample	Catalyst	Time (h)	$M_n^{\rm b}$ (kg/mol)	PDI ^b
2-H-1	2	0.5	11	1.11
2-H-2	2	1	12	1.15
2-H-3	2	1.5	17	1.15
2-H-4	2	2	18	1.23
2-H-5	2	2.5	24	1.17
2-H-6	2	3	27	1.19
2-H-7	2	4	32	1.21
3a-H-1	3a	0.5	8	1.11
3a-H-2	3a	1	12	1.10
3a-H-3	3a	1.5	15	1.16
3a-H-4	3a	2	17	1.23
3a-H-5	3a	2.5	20	1.24
3a-H-6	3a	3	23	1.20
3a-H-7	3a	3	31	1 23

Table 6. 1-Hexene polymerization using 2 and 3a in CH₂Cl₂^a.

^a Catalyst amount: **2**, 0.085 g (0.1 mmol); **3a**, 0.086 g (0.05 mmol). 1-Hexene amount: 15 mL (1.15 M in concentration). Total volume: 105 mL; Temperature: 0 °C; ^b Molecular weight data were determined by GPC vs. polystyrene standards.



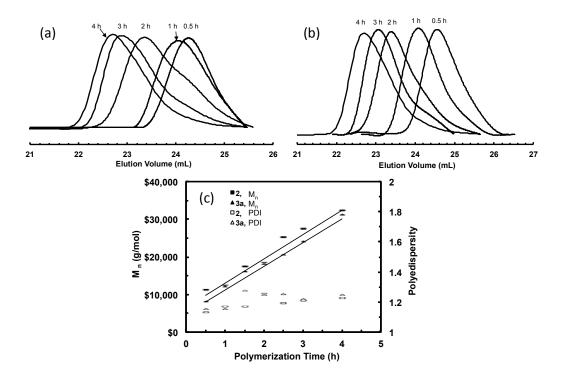


Figure 11. GPC elution curves of poly(1-hexene)s produced at different polymerization time using: (a) **2**; and (b) **3a**, at 0 °C and [1-hexene] = 1.15 M. (c) Plot of M_n and *PDI* for poly(1-hexene)s produced with **2** and **3a** as functions of polymerization time.

Polymer cleavage by hydrolysis under basic condition was also carried out on one poly(1-hexene) sample, 3a-H-7, obtained with **3a** at 3 h. Figure 12 shows the GPC curves of this polymer before and after cleavage together with that for polymer obtained with **2** at 3 h, 2-H-7, for comparison. One can see that the change in the curves is negligible for 3a-H-7 before and after the cleavage and the two polymers, 3a-H-7 and 2-H-7, exhibit almost identical elution curves. This cleavage result further supports that 1-hexene polymerization with **3a** was carried out by the monofunctional species alone. However, the precise reason to the absence of the bifunctional initiating species for this binuclear catalyst in 1-hexene polymerization is not known. We hypothesize that, in 1-hexene polymerization, possibly the initiation of one chelate complex disables the initiation of the other one bound on the same molecule. Further research needs to be conducted to elucidate the exact mechanism.

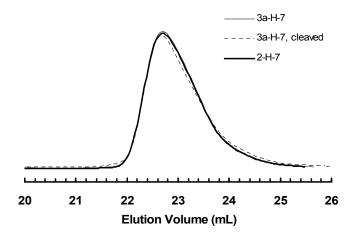


Figure 12. GPC elution curve of cleaved sample 3a-H-7, in comparison with those of 3a-H-7 and 2-H-7.

4. Conclusions

Two novel binuclear Pd-diimine acrylate chelate complexes, 3a and 3b, were synthesized in this work by reacting the acetonitrile adduct 1 with two diacrylates, 1,4-butanediol diacrylate and 1,6-hexanediol diacrylate, respectively. The binuclear structure of the catalysts was confirmed using NMR, mass spectrometry, and single crystal XRD measurements. Both binuclear catalysts initiated successfully the "living" polymerization of ethylene at 5 °C and under ethylene pressure of 400 psi. However, polymers with bimodal molecular weight distribution were obtained with both binuclear catalysts in contrast to the monomodal polymers obtained with the mononuclear catalyst 2. Deconvolution of the bimodal GPC curves and polymer cleavage experiments prove the existence of both bifunctional and monofunctional chain growing species with the bifunctional species producing polymers with a molecular weight twice that of polymers by monofunctional species. Both species exhibit "living" characteristics, leading to linear increase of polymer molecular weight with time. Characteristics of "living" polymerization were also observed with **3a** at 5 °C and under a reduced pressure of 100 psi. The polymers obtained also possess bimodal molecular weight distribution. However, the decrease of pressure from 400 psi to 100 psi does not change the M_n values of polymers obtained with both types of chain growing species. Catalyst 3a also initiated successfully the "living" polymerization of 1-hexene with linear increase of polymer molecular weight with time. However, the polymers produced exhibit monomodal molecular weight distribution, showing the sole presence of monofunctional chain growing species.

Supplementary Materials: Supplementary materials are available online at www.mdpi.com/2073-4360/9/7/282/s1.

Acknowledgments: The financial support from the Natural Science and Engineering Research Council of Canada (NSERC) through a Discovery Grant (RGPIN-2015-03815) and a Discovery Accelerator Supplement Grant (#477901-2015) for this research is greatly appreciated. Xuewei Xia (Laurentian University) assisted in preparing the catalyst samples for mass spectrometry and elemental analysis. Xiubo Tang (Laurentian University) assisted in preparing the single crystals for X-ray diffraction.

Author Contributions: Zhibin Ye and Jianding Ye conceived and designed the experiments; Jianding Ye performed the experiments; Zhibin Ye and Jianding Ye analyzed the data; and Zhibin Ye wrote the paper.

Conflicts of Interest: The authors declare no conflict of interest.

References

- 1. Matyjaszewski, K.; Xia, J. Atom transfer radical polymerization. *Chem. Rev.* 2001, 101, 2921–2990. [CrossRef] [PubMed]
- 2. Kamigaito, M.; Ando, T.; Sawamoto, M. Metal-catalyzed living radical polymerization. *Chem. Rev.* **2001**, *101*, 3689–3746. [CrossRef] [PubMed]
- 3. Hawker, C.J.; Bosman, A.W.; Harth, E. New polymer synthesis by nitroxide mediated living radical polymerization. *Chem. Rev.* **2001**, *101*, 3661–3688. [CrossRef] [PubMed]
- 4. Műller, A.H.E.; Baskaran, D. Anionic vinyl polymerization—50 years after Michael Szwarc. *Prog. Polym. Sci.* **2007**, *32*, 173–219. [CrossRef]
- 5. Hadjichristidis, N.; Pitsikalis, M.; Pispas, S.; Iatrou, H. Polymers with complex architecture by living anionic polymerization. *Chem. Rev.* **2001**, *101*, 3747–3792. [CrossRef] [PubMed]
- 6. Domski, G.J.; Rose, J.M.; Coates, G.W.; Bolig, A.D.; Brookhart, M. Living alkene polymerization: New methods for the precision synthesis of polyolefins. *Prog. Polym. Sci.* 2007, *32*, 30–92. [CrossRef]
- Coates, G.W.; Hustad, P.D.; Reinartz, S. Catalysts for the living insertion polymerization of alkenes: Access to new polyolefin architectures using Zeigler-Natta chemistry. *Angew. Chem. Int. Ed.* 2002, 41, 2236–2257. [CrossRef]
- 8. Yasuda, H. Organo transition metal initiated living polymerization. *Prog. Polym. Sci.* **2000**, *25*, 573–626. [CrossRef]
- 9. Buchmeiser, M.R. Homogeneous metathesis polymerization by well defined group VI and group VIII transition-metal alkylidenes: Fundamentals and applications in the preparation of advanced materials. *Chem. Rev.* **2000**, *100*, 1565–1604. [CrossRef] [PubMed]

- 10. Murata, M.; Fukui, Y.; Soga, K. Synthesis of a telechelic polypropylene with a vanadium-based living polymerization catalyst. *Macromol. Rapid Commun.* **1998**, *19*, 267–270. [CrossRef]
- 11. Desurmont, G.; Tanaka, M.; Li, Y.; Yasuda, H.; Tokimitsu, T.; Tone, S.; Yanagase, A. New approach to block copolymerization of ethylene with polar monomers by the unique catalytic function of organolanthanide complexes. *J. Polym. Sci. Polym. Chem.* **2000**, *38*, 4095–4109. [CrossRef]
- 12. Coffin, R.C.; Schneider, Y.; Kramer, E.J.; Bazan, G.C. Binuclear initiators for the telechclic synthesis of elastomeric polyolefins. *J. Am. Chem. Soc.* **2010**, *132*, 13869–13878. [CrossRef] [PubMed]
- 13. Johnson, L.K.; Killian, C.M.; Brookhart, M. New Pd(II)-and Ni(II)-based catalysts for polymerization of ethylene and α-olefins. *J. Am. Chem. Soc.* **1995**, *117*, 6414–6415. [CrossRef]
- Killian, C.M.; Tempel, D.J.; Johnson, L.K.; Brookhart, M. Living polymerization of α-olefins using Ni(II)–α-diimine catalysts. Synthesis of new block polymers based on α-olefins. *J. Am. Chem. Soc.* 1996, 118, 11664–11665. [CrossRef]
- Gottfried, A.C.; Brookhart, M. Living polymerization of ethylene using Pd(II) α-diimine catalysts. Macromolecules 2001, 34, 1140–1142. [CrossRef]
- 16. Gottfried, A.C.; Brookhart, M. Living and block copolymerization of ethylene and α-olefins using palladium(II)–α-diimine catalysts. *Macromolecules* **2003**, *36*, 3085–3100. [CrossRef]
- Ye, Z.; Xu, L.; Dong, Z.; Xiang, P. Designing polyethylenes of complex chain architectures via Pd-diimine-catalyzed "living" ethylene polymerization. *Chem. Commun.* 2013, 49, 6235–6255. [CrossRef] [PubMed]
- 18. Zhang, K.; Ye, Z.; Subramanian, R. Synthesis of block copolymers of ethylene with styrene and n-butyl acrylate via a tandem strategy combining ethylene "living" polymerization catalyzed by a functionalized Pd–diimine catalyst with atom transfer radical polymerization. *Macromolecules* **2008**, *41*, 640–649. [CrossRef]
- 19. Zhang, Y.; Ye, Z. Homogeneous polyhedral oligomeric silsesquioxane (POSS)-supported Pd–diimine complex and synthesis of polyethylene end-tethered with a POSS nanoparticle via ethylene "living" polymerization. *Chem. Commun.* **2008**, 1178–1180. [CrossRef] [PubMed]
- Zhang, Y.; Ye, Z. Covalent surface grafting of branched polyethylenes on silica nanoparticles by surface-initiated ethylene "living" polymerization with immobilized Pd-diimine catalysts. *Macromolecules* 2008, 41, 6331–6338. [CrossRef]
- 21. Zhang, K.; Ye, Z.; Subramanian, R. A trinuclear Pd–diimine catalyst for "core-first" synthesis of three-arm star polyethylenes via ethylene "living" polymerization. *Macromolecules* **2009**, *42*, 2313–2316. [CrossRef]
- 22. Xia, X.; Ye, Z.; Morgan, S.; Lu, J. "Core-first" synthesis of multiarm star polyethylenes with a hyperbranched core and linear arms via ethylene multifunctional "living" polymerization with hyperbranched polyethylenes encapsulating multinuclear covalently tethered Pd–diimine catalysts. *Macromolecules* **2010**, *43*, 4889–4901. [CrossRef]
- 23. Xu, Y.; Xiang, P.; Ye, Z.; Wang, W.-J. Hyperbranched–linear polyethylene block polymers constructed with chain blocks of hybrid chain topologies via one-pot stagewise chain walking ethylene "living" polymerization. *Macromolecules* **2010**, *43*, 8026–8038. [CrossRef]
- 24. Liu, P.; Landry, E.; Ye, Z.; Joly, H.; Wang, W.-J.; Li, B.-G. "Arm-first" synthesis of core-cross-linked multiarm star polyethylenes by coupling palladium-catalyzed ethylene "living" polymerization with atom-transfer radical polymerization. *Macromolecules* **2011**, *44*, 4125–4139. [CrossRef]
- 25. Zhang, Z.; Ye, Z. A ligand exchange strategy for one-pot sequential synthesis of (hyperbranched polyethylene)–*b*–(linear polyketone) block polymers. *Chem. Commun.* **2012**, *48*, 7940–7942. [CrossRef] [PubMed]
- 26. Xiang, P.; Petrie, K.; Kontopoulou, M.; Ye, Z.; Subramanian, R. Tuning structural parameters of polyethylene brushes on silica nanoparticles in surface-initiated ethylene "living" polymerization and effects on silica dispersion in a polyolefin matrix. *Polym. Chem.* **2013**, *4*, 1381–1395. [CrossRef]
- 27. Landry, E.; Ye, Z. Convenient Pd-catalyzed synthesis of large unimolecular star polyethylene nanoparticles. *Macromol. Rapid Commun.* **2013**, *34*, 1493–1498. [CrossRef] [PubMed]
- 28. Xu, L.; Ye, Z. A Pd-diimine catalytic inimer for synthesis of polyethylenes of hyperbranched-onhyperbranched and star architectures. *Chem. Commun.* **2013**, *49*, 8800–8802. [CrossRef] [PubMed]
- 29. Liu, P.; Ye, Z.; Wang, W.-J.; Li, B.-G. Synthesis of polyethylene and polystyrene miktoarm star copolymers using an "in–out" strategy. *Polym. Chem.* **2014**, *5*, 5443–5452. [CrossRef]

- 30. Xiang, P.; Ye, Z. Alternating, gradient, block, and block-gradient copolymers of ethylene and norbornene by Pd–diimine-catalyzed "living" copolymerization. *J. Polym. Sci. Polym. Chem.* **2013**, *51*, 672–686. [CrossRef]
- 31. Guan, Z.; Cotts, P.M.; McCord, E.F.; McLain, S.J. Chain walking: A new strategy to control polymer topology. *Science* **1999**, *283*, 2059–2062. [CrossRef] [PubMed]
- 32. Guan, Z. Control of polymer topology by chain-walking catalysts. Chem. Eur. J. 2002, 8, 3086–3092. [CrossRef]
- Cotts, P.M.; Guan, Z.; McCord, E.; McLain, S. Novel branching topology in polyethylenes as revealed by light scattering and ¹³C NMR. *Macromolecules* 2000, *33*, 6945–6952. [CrossRef]
- 34. Chen, G.; Ma, X.S.; Guan, Z. Synthesis of functional olefin copolymers with controllable topologies using a chain-walking catalyst. *J. Am. Chem. Soc.* **2003**, *125*, 6697–6704. [CrossRef] [PubMed]
- 35. Johnson, L.K.; Mecking, S.; Brookhart, M. Copolymerization of ethylene and propylene with functionalized vinyl monomers by palladium(II) catalysts. *J. Am. Chem. Soc.* **1996**, *118*, 267–268. [CrossRef]
- Mecking, S.; Johnson, L.K.; Wang, L.; Brookhart, M. Mechanistic studies of the palladium-catalyzed copolymerization of ethylene and α-olefins with methyl acrylate. *J. Am. Chem. Soc.* 1998, 120, 888–899. [CrossRef]
- Ye, Z.; Zhu, S. Newtonian flow behavior of hyperbranched high-molecular-weight polyethylenes produced with a Pd-diimine catalyst and its dependence on chain topology. *Macromolecules* 2003, *36*, 2194–2197. [CrossRef]
- 38. Ye, Z.; AlObaidi, F.; Zhu, S. Melt rheological properties of branched polyethylenes produced with Pd–and Ni–diimine catalysts. *Macromol. Chem. Phys.* **2004**, *205*, 897–906. [CrossRef]
- 39. Wang, J.; Ye, Z.; Joly, H. Synthesis and characterization of hyperbranched polyethylenes tethered with polyhedral oligomeric silsesquioxane (POSS) nanoparticles by chain walking ethylene copolymerization with acryloisobutyl–POSS. *Macromolecules* **2007**, *40*, 6150–6163. [CrossRef]
- 40. Zhang, K.; Wang, J.; Subramanian, R.; Ye, Z.; Lu, J.; Yu, Q. Chain walking ethylene copolymerization with an ATRP inimer for one-pot synthesis of hyperbranched polyethylenes tethered with ATRP initiating sites. *Macromol. Rapid Commun.* **2007**, *28*, 2185–2191. [CrossRef]
- 41. Wang, J.; Zhang, K.; Ye, Z. One-pot synthesis of hyperbranched polyethylenes tethered with polymerizable methacryloyl groups via selective ethylene copolymerization with heterobifunctional comonomers by chain walking Pd–diimine catalysis. *Macromolecules* **2008**, *41*, 2290–2293. [CrossRef]
- 42. Xiang, P.; Ye, Z.; Morgan, S.; Xia, X.; Liu, W. Tuning polyethylene chain topology via ring incorporation in chain walking ethylene polymerization. *Macromolecules* **2009**, *42*, 4946–4949. [CrossRef]
- 43. Xiang, P.; Ye, Z. Copolymerization of ethylene with sterically hindered 3,3-dimethyl-1-butene using a chain-walking Pd–diimine catalyst. *Macromol. Rapid Commun.* **2010**, *31*, 1083–1089. [CrossRef] [PubMed]
- 44. Xiang, P.; Ye, Z. Hyperbranched polyethylene ionomers containing cationic tetralkylammonium ions synthesized by Pd–diimine-catalyzed direct ethylene copolymerization with ionic liquid comonomers. *Macromolecules* **2015**, *48*, 6096–6107. [CrossRef]
- 45. Ye, Z.; Li, S. Hyperbranched polyethylenes and functionalized polymers by chain walking polymerization with Pd–diimine catalysis. *Macromol. React. Eng.* **2010**, *4*, 319–332. [CrossRef]
- 46. Dong, Z.; Ye, Z. Hyperbranched polyethylenes by chain walking polymerization: synthesis, properties, functionalization, and applications. *Polym. Chem.* **2012**, *3*, 286–301. [CrossRef]
- Dai, S.; Sui, X.; Chen, C. Highly robust palladium(II) α-diimine catalysts for slow-chain-walking polymerization of ethylene and copolymerization with methyl acrylate. *Angew. Chem. Int. Ed.* 2015, 54, 9948–9953. [CrossRef] [PubMed]
- 48. Wang, R.; Zhao, M.; Chen, C. Influence of ligand second coordination sphere effects on the olefin (co)polymerization properties of α-diimine Pd(II) catalysts. *Polym. Chem.* **2016**, *7*, 3933–3938. [CrossRef]
- 49. Ye, Z.; Feng, W.; Zhu, S.; Yu, Q. Effect of chain straightening on plateau modulus and entanglement molecular weight of Ni-diimine poly(1-hexene)s. *Macromol. Rapid Commun.* **2006**, *27*, 871–876. [CrossRef]
- 50. Takano, S.; Takeuchi, D.; Osakada, K.; Akamatsu, N.; Shishido, A. Dipalladium catalyst for olefin polymerization: introduction of acrylate units into the main chain of branched polyethylene. *Angew. Chem. Int. Ed.* **2014**, *53*, 9246–9250. [CrossRef] [PubMed]
- Zhu, L.; Fu, Z.-S.; Pan, H.-J.; Feng, W.; Chen, C.; Fan, Z.-Q. Synthesis and application of binuclear α-diimine nickel/palladium catalysts with a conjugated backbone. *Dalton Trans.* 2014, 43, 2900–2906. [CrossRef] [PubMed]

- 52. Na, Y.; Wang, X.; Lian, K.; Zhu, Y.; Li, W.; Luo, Y.; Chen, C. Dinuclear α-diimine Ni^{II} and Pd^{II} complexes that catalyze ethylene polymerization and copolymerization. *Chem. Cat. Chem.* **2017**, *9*, 1062–1066. [CrossRef]
- Angot, S.; Murthy, K.S.; Taton, D.; Gnanou, Y. Scope of the copper halide/bipyridyl system associated with calixarene-based multihalides for the synthesis of well-defined polystyrene and poly(meth)acrylate stars. *Macromolecules* 2000, 33, 7261–7274. [CrossRef]



© 2017 by the authors. Licensee MDPI, Basel, Switzerland. This article is an open access article distributed under the terms and conditions of the Creative Commons Attribution (CC BY) license (http://creativecommons.org/licenses/by/4.0/).