



Article How to Sustain Fisheries: Expert Knowledge from 34 Nations

Jessica A. Nilsson ^{1,2,*}, Elizabeth A. Fulton ^{1,3}, Craig R. Johnson ² and Marcus Haward ^{2,3}

- ¹ CSIRO Oceans & Atmosphere, GPO Box 1538, Hobart, Tasmania 7001, Australia; beth.fulton@csiro.au
- ² Institute for Marine and Antarctic Studies, University of Tasmania, Private Bag 129, Hobart, TAS 7001, Australia; craig.johnson@utas.edu.au (C.R.J.); marcus.haward@utas.edu.au (M.H.)
- ³ Centre for Marine Socioecology, University of Tasmania, Hobart, TAS 7001, Australia
- * Correspondence: jas.nilsson@gmail.com; Tel.: +46-765386215

Received: 20 December 2018; Accepted: 15 January 2019; Published: 27 January 2019



Abstract: Ensuring productive and sustainable fisheries involves understanding the complex interactions between biology, environment, politics, management and governance. Fisheries are faced with a range of challenges, and without robust and careful management in place, levels of anthropogenic disturbance on ecosystems and fisheries are likely to have a continuous negative impact on biodiversity and fish stocks worldwide. Fisheries management agencies, therefore, need to be both efficient and effective in working towards long-term sustainable ecosystems and fisheries, while also being resilient to political and socioeconomic pressures. Marine governance, i.e., the processes of developing and implementing decisions over fisheries, often has to account for socioeconomic issues (such as unemployment and business developments) when they attract political attention and resources. This paper addresses the challenges of (1) identifying the main issues in attempting to ensure the sustainability of fisheries, and (2) how to bridge the gap between scientific knowledge and governance of marine systems. Utilising data gained from a survey of marine experts from 34 nations, we found that the main challenges perceived by fisheries experts were overfishing, habitat destruction, climate change and a lack of political will. Measures suggested to address these challenges did not demand any radical change, but included extant approaches, including ecosystem-based fisheries management with particular attention to closures, gear restrictions, use of individual transferable quotas (ITQs) and improved compliance, monitoring and control.

Keywords: ocean governance; fisheries management; ecosystem-based management; overfishing; sustainable fishing

1. Introduction

For the second half of the twentieth century, scientific and technological endeavours focused on finding new fisheries to exploit and more efficient and effective ways of harvesting. This was possible as developments in vessel and gear design, navigation and positioning systems and means to detect fish (e.g., depth-sounders) became more accessible to the common fisher [1]. These scientific and technological advances led to a dramatic increase in global fishing effort. Such developments also allowed fleets to exploit more distant resources to the point where the only unexploited fishery resources were those that remained physically inaccessible, for example under sea-ice [2]. For much of this period, much of the sea was treated as a common resource with many fish stocks exploited with little restriction and only a few with strict governance, setting conditions for a "tragedy of the commons" [3]. In recent decades, there has been increasing awareness of the need for global political action on natural resource management, as evidenced by the Rio Declaration on Environment and Development in 1992 [4] and by such initiatives as the Oxford Martin Commission for Future Generations, launched in 2012 by an interdisciplinary group of organisations [5].

By the latter decades of the twentieth century, it became apparent that the substantial increase in fishing capacity was leading to overexploitation and, in some cases, collapse of fisheries [6,7]. Overfishing, with associated ecosystem shifts, is a major threat to the marine environment. More than half of the world's marine fish stocks are considered to be either overexploited or fully exploited with no room for further expansion [8]. Although stocks have been fished for a number of centuries, the sheer number of global stocks that are currently below sustainable exploitation levels is unprecedented [8,9]. Failure to understand and sustain ecosystem processes, including human impacts upon them, continues to cause major biodiversity loss in many places around the globe [10–14]. As a result, a number of scientific initiatives are directed towards developing and applying methods to better measure, predict and monitor sustainable yields of key fish stocks, in both national and international waters [15,16].

1.1. Public Demand for Marine Management

Over at least two decades, there have been increasing calls from scientists, nongovernmental organisations (NGOs) and the public at large for better management of marine ecosystems. These calls have partly been based on scientific research that has revealed the myriad ways that fishing activities (along with climate change, terrestrial runoff and other anthropogenic processes) impact the overall health of marine ecosystems [9,17,18]. Increased environmental awareness has led to calls for attention to ecosystem-focused approaches to management, variously termed the Ecosystem Approach to Fisheries (EAF) [8], Ecosystem-Based Fisheries Management (EBFM) [19], or cross-sectoral Ecosystem-Based Management (EBM) (i.e., spanning all marine sectors, not just fisheries) [20].

Despite an increase in scientific knowledge and management efforts on overexploited fisheries and marine systems, there are still ecosystems and fish stocks showing no or little sign of recovery. It is recognized that impacts on the marine environment from fishing pressure might, in some cases, be more severe than first thought [21]. This calls for fisheries to be governed and managed holistically, needing a combination of environmental, biological and socioeconomic research to provide robust marine governance and management strategies to ensure a sustainable marine environment. The gap, however, between science and policy has been acknowledged [22,23], as has the fact that governance and management decisions are not always based on the best science available [24].

1.2. The Management Challenge: Predicting Uncertainties

Apart from fishing pressure, marine ecosystems and fisheries are also subject to other effects of human activity, such as climate change, ocean acidification and related biophysical impacts, habitat loss and impacts from terrestrial land use, such as land-based sources of pollution and litter [12,25,26]. A key challenge is to predict the long-term effects of these cumulative anthropogenic impacts and to form appropriate management strategies [27]. Without appropriate knowledge and understanding of the ecosystem supporting fisheries, and the communities in which fisheries are embedded, it is likely that management will fail [28].

The complexity of governing and managing fisheries in a socioeconomic context was illustrated by the 2009 Nobel Prize in Economics. The Nobel Prize was shared between Dr Ostrom, whose research was based on the assumption that people in a community can create successful agreements (and compliance) for managing common use of natural resources, such as fisheries [29], and by Dr Williamson, who presumed that natural resource management needs a top-down management approach because individuals ultimately cannot trust one another [30].

Another challenge (at times the largest challenge) for fisheries and environmental managers is a lack of political will to use and implement recommendations based on scientific findings. This challenge can reflect and reinforce the 'science–policy gap' [22]. Although scientists may make management recommendations based on their findings, ultimately management decisions are made by government officials and politicians. Importantly, these decisions are not driven only by scientific knowledge of the

stock and dynamics of the ecosystem in which a fishery is embedded, but also by a range of political agendas and economic, social and cultural considerations. While scientists may be frustrated with this reality, it is important for them both to accept that they are only one voice at the decision-maker's table, but also not to shy away from objectively presenting the scientific evidence.

Given that there are many environmental, biological and socioeconomic factors that ultimately affect the state and health of the oceans, and that these drivers vary in time and space, decision-makers increasingly ask whether there is sufficient scientific information and knowledge of ecological functions and processes to implement an ecosystem approach to marine and fisheries management [31]. Successful marine management needs careful integration across sound scientific knowledge, development and implementation of management instruments and compliance tools. Even though there are many ecological processes to understand further, it is widely recognised that we do have sufficient scientific information to start implementing EBFM in many places around the world [32–34].

One challenge to implementing EBFM is that ocean resources are often managed sector-by-sector, i.e., coastal and terrestrial development, water management, environment conservation and primary industries (including fisheries) are each managed by separate jurisdictions [31]. The different set of goals and objectives within each sector may have implicit trade-offs so that fisheries managers often need to navigate and respond to conflicting objectives and incentives involving two or more government agencies [35,36] or interest groups. Clearly, if there is a negative impact on marine habitat due to fishing gear as well as from toxic terrestrial run-off, then both the fishing sector and the land-use sector need to take appropriate actions to prevent further habitat degradation [37]. Implementing EBFM, or EBM, requires a governmental organisational structure that matches this holistic view of ecosystem-based management. This does not immediately dictate an overarching, all-encompassing regulatory body, but it does necessitate communication (and where possible harmonisation of requirements) between agencies.

While defining the final scope of an ecosystem-based management governance system is beyond the scope of this paper, providing information on the current state of play is important to understanding what steps are still required to achieve solid advances. This research explores the main issues influencing the sustainability of fisheries. It draws on data derived from an international survey of fisheries experts, using the elicited responses to (1) identify the main issues in attempting to ensure the sustainability of fisheries, and (2) address how to begin to bridge the gap between scientific knowledge and the governance of marine systems, from the point of view of fishery management experts. The survey data were analysed to explore expert insights, opinion and understanding on the challenges to sustainable fisheries, the efficacy of tools used to manage fisheries and the complexity of interactions in fishery socioecological systems.

2. Methods

2.1. Data Collection

We targeted marine experts from around the world, primarily scientists and natural resource managers. Our survey was designed to elicit knowledge from marine scientists, managers, fishers and policy-makers. The intention was to gather specialist knowledge and experience in relation to sustaining fisheries. The survey was implemented by inviting experts to share their knowledge and experiences at the 6th World Fisheries Congress in Edinburgh, 8–11 May 2012. Attendees were invited to sit down at a booth and take part in the web-based survey. If an individual did not have time to conduct the survey when approached, they were given the opportunity to complete the survey in their own time either online or via a hard-copy of the survey. In total, 549 persons were invited to participate in the survey, resulting in 168 fully completed surveys (20 more provided partial completions that were still sufficient for inclusion in the analysis), giving a 34% response rate.

2.2. Analysis

The questions and a summary of the answers are presented in Appendix A. Given small sample sizes when respondents were broken down by category, for some questions, the responses from fisheries/natural resource managers and policy-makers were aggregated into a 'managers/policy makers' group. For the same reason, variables measured on five-point response scales were, in some cases, converted into a three-point scale. For example, the five-point 'satisfied-dissatisfied' scale was in some cases collapsed into the categories 'satisfied', 'neutral' and 'dissatisfied', by combining 'satisfied' with 'very satisfied', and 'dissatisfied' with 'very dissatisfied'.

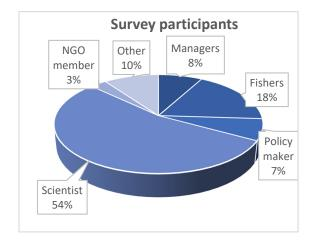
Statistical analyses, including crosstabulations, were conducted using SPSS (Version 25.0., IBM Corp, Armonk, NY, USA). No corrections were made. The statistical independence of pairs of variables was analysed using the 2-factor G-test for independence at a 95% significance level.

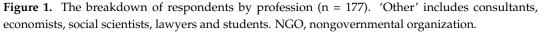
3. Results

3.1. Demographics

The respondents were from 34 nations, representing scientists, fisheries managers, fishers, policy-makers, NGOs and others. Forty (40) respondents were from Australia, as the survey was trialed there before presenting it at the World Fisheries Congress.

Seventy-one percent of the respondents were male, and 60% of the respondents were 35–64 years old (Appendix A). Forty-two percent of the respondents had a Doctoral degree, 28% a Master's degree, 14% a 3–4 year university degree, and the remainder did not hold a degree, but all had completed high school (Appendix A). The majority of the respondents were scientists (Figure 1), with fifty-nine percent of the respondents holding a degree in marine science and 20% in environmental science. Other respondents had degrees in business, law, economics and social sciences (Appendix A).





The majority of the respondents spanned middle-executive management positions, and represented pelagic, demersal, coastal and crustacean fisheries (Figures 2 and 3). The respondents represent experience and knowledge from fisheries deemed to be sustainable as well as from overfished, collapsed, recovering and exploratory fisheries (Figure 4). Of the respondents, 47% worked with national management agencies, 24% with international management and 15% at universities (Appendix A).

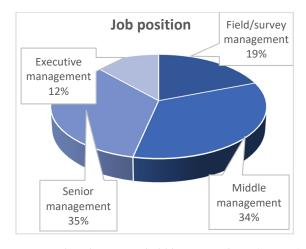


Figure 2. The job position held by respondents (n = 146).

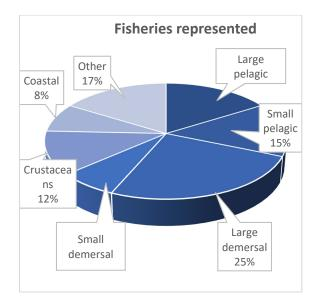


Figure 3. The fishery types covered by survey respondents. 'Other' includes shark, inland, aquaculture and shellfish (n = 143).

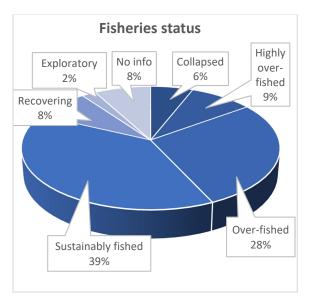


Figure 4. The status of the fisheries the respondents are working with (n = 172).

3.2. Anthropogenic Effects on Fisheries and Marine Systems

Overfishing, climate change and habitat destruction were believed to be the three threats most affecting fisheries, both at national and global scales (Figure 5). There was no significant difference among the responding groups as to whether or not they perceived the same 10 threats as major threats to national and world fisheries (G = 10.191, df = 9, p = 0.335), where G is the likelihood-ratio, df the degree of freedom and p the probability value.

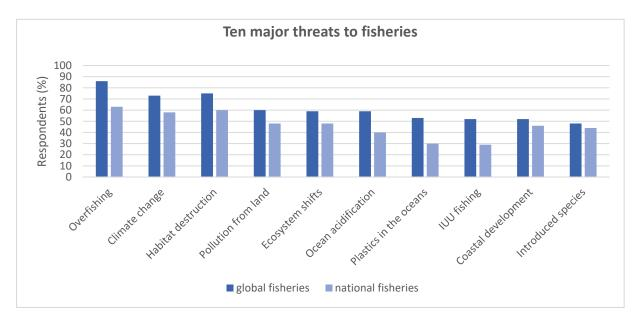


Figure 5. The 10 major threats to national and global fisheries (n = 164).

Overfishing was believed to be a major threat to world fisheries by 79% of the managers, 92% of the policy-makers, 79% of the scientists and 84% of the fishers (Figure 5). Notably, 69% of the policy-makers and scientists said they believe that illegal, unreported and unregulated (IUU) fishing is not a major threat to national fisheries, while 78% of the fishers said they think it is.

Fifty-eight percent of all respondents believed climate change to be a major threat to national fisheries, while 59% believed that ocean acidification is a major threat to world fisheries and 40% to national fisheries. Seventy-two percent of the fishers said they think habitat destruction is a major threat to the marine environment for world fisheries, while only 13% said it is a threat to national fisheries. Forty-one percent of the scientists believed land-based pollution is a major threat to fisheries, compared to 84% of the fishers, 85% of the policy-makers and 79% of the managers. Of all the respondents, 46% said plastic is a major threat to world fisheries (57% of managers and 62% of the scientists) and 30% said it is a major threat to national fisheries.

Despite the divergence in views in the earlier question pertaining to whether IUU is a threat to international or national fisheries, there was no significant difference among the responding groups on how they viewed the specific aspects of IUU fishing (G = 61.275, df = 45, p = 0.054). Corruption was seen as the main aspect of IUU fishing (66%), with 55% of respondents believing that there is insufficient compliance in place to combat IUU fishing (Figure 6). Sixty-four percent said they believe IUU fishing is a problem within their fishery, and of those 43% said they think IUU fishing amounts to 6–30% of the total catch (Appendix A). When specifically asked about IUU (rather than ranking it against other threats), on a global scale, 99% of the respondents believed that IUU fishing is a problem and 65% estimated the global level of IUU fishing to be between 31–60% of the total catch worldwide (Appendix A).

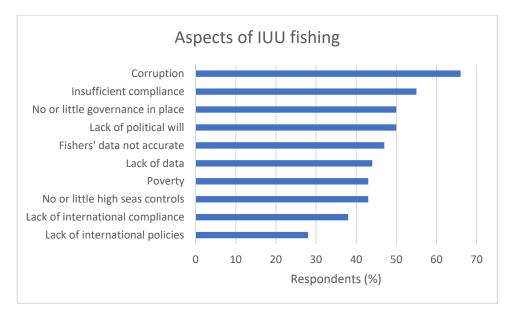


Figure 6. Key aspects of illegal, unreported and unregulated (IUU) problems identified by the respondents.

3.3. Fisheries Governance and Management Affecting Fisheries and Marine Systems

On the question of what the three main challenges to fisheries are, the following four factors ranked the highest: a lack of political will (56%); not enough compliance with regulations (33%); overfishing (29%); and stock assessment and monitoring (28%) (Figure 7). There was no significant difference among the responding groups regarding which of the four factors were seen as the main challenges to managing fisheries (G = 23.409, df = 15, p = 0.076). Despite compliance being listed as a major challenge to sustainability, 90% of the fishers and 66% of the scientists said there is already enough compliance.

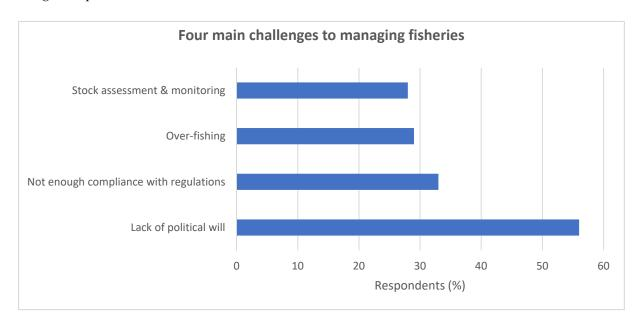


Figure 7. Expert opinions on four main challenges to managing fisheries (n = 174).

Fifty-five percent of the respondents believed that, during the course of their careers, they have seen major changes in fisheries management, such as increased input from scientists and industry, and stakeholder collaboration (Figure 8).

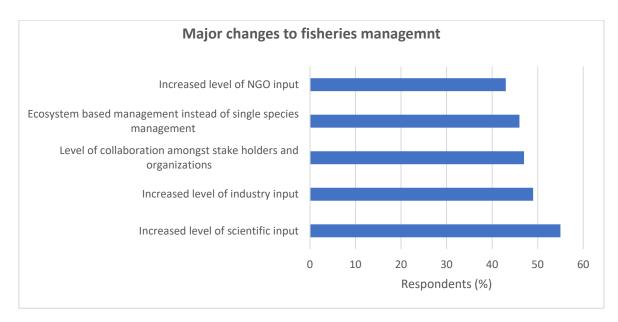


Figure 8. Major changes that have occurred in fisheries management during the respondents' careers in fisheries (n = 109).

More of the respondents were satisfied than dissatisfied with the planning and implementation of the EBFM processes. However, when considering the results of EBFM, a greater number of respondents were neutral, out numbering those who were satisfied or dissatisfied (Figure 9). When looking to the fisheries they knew best, 60% of the respondents said that the fishery they worked with has implemented (EBFM) (Appendix A), or a similar holistic approach to governing fisheries, though 50% said they were unsure as to whether the implementation of EBFM has been successful (Figure 10).

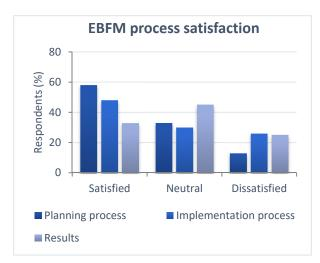


Figure 9. Measuring how satisfied the respondents were with the whole Ecosystem-Based Fisheries Management (EBFM) process (n = 104).

There was no significant difference among the responding groups in terms of their satisfaction with the planning processes associated with implementing EBFM (G = 11.358, df = 10, p = 0.33), with 73% of the managers, 67% of the policy-makers, 47% of the scientists and 50% of the fishers being satisfied. Thirty-eight percent of the scientists and 50% of the fishers were neutral. When it came to taking the step of implementing EBFM, there was also no significant differences among the responding groups on how they felt regarding this implementation process (G = 21.174, df = 15, p = 0.131), with approximately 50% of both the scientists and fishers being neutral.

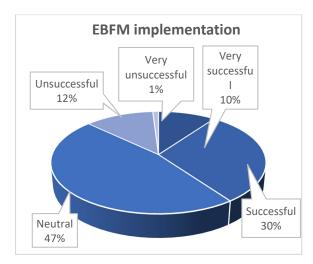


Figure 10. The perception of those respondents who said the EBFM process has been implemented regarding how successful the process had been (n = 107).

Sixty-four percent of the managers and 58% of the policy-makers were satisfied with the results of implementing EBFM, compared with 31% of the scientists, 46% of the fishers and 0% of the NGOs (Table 1). About as many scientists as managers thought the implementation process of EBFM had been unsuccessful (Table 1) and about as many fishers as scientists remained neutral as to whether the EBFM implementation process had been successful (Table 1).

Table 1. The level of success for the implementation process of EBFM per responding group (% within each responding group. n = 108).

	Managers	Policy-Makers	Scientists	Fishers	NGOs
Very successful	0%	15%	11%	11%	0%
Successful	64%	31%	20%	35%	0%
Neutral	18%	39%	50%	54%	67%
Unsuccessful	9%	15%	19%	0%	33%
Very unsuccessful	9%	0%	0%	0%	0%

Once EBFM is in place (often in an adaptive management context), it is important to know if it is proving successful. When asked about this, there was no significant difference among the responding groups regarding how satisfied they were with the results of EBFM (G = 16.571, df = 10, p = 0.084): 55% of the managers were satisfied, compared with 23% of the scientists (Table 2). Of the fishers, 65% were neutral and 67% of the NGOs were dissatisfied (Table 2). Figure 11 shows that EBFM is challenging to implement, mainly because the process is highly complex.

Table 2. Satisfaction among the responding groups regarding results of the implementation of EBFM (% within each responding group. n = 104).

	Managers	Policy-Makers	Scientists	Fishers	NGOs
Very satisfied	0%	25%	2%	8%	0%
Satisfied	55%	17%	21%	23%	33%
Neutral	27%	33%	41%	65%	0%
Dissatisfied	9%	25%	29%	4%	67%
Very dissatisfied	9%	0%	7%	0%	0%

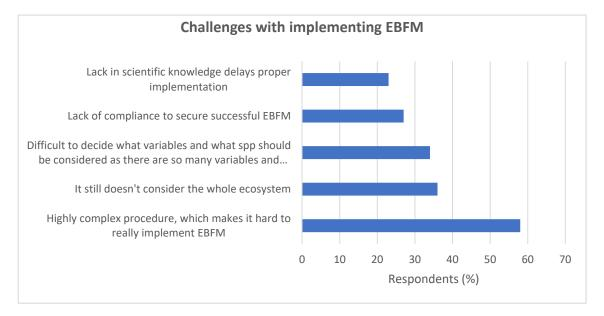


Figure 11. Implementing EBFM is a complex task (n = 83).

There was a significant difference among the responding groups regarding which tools are most efficient for implementing EBFM (G = 44.226, df = 20, p = 0.001). Respondents viewed good science, Marine Protected Areas (MPAs), individual transferable quotas (ITQs), gear restrictions and stakeholder participation to be the five most efficient tools for Ecosystem-Based Fisheries Management (Figure 12).

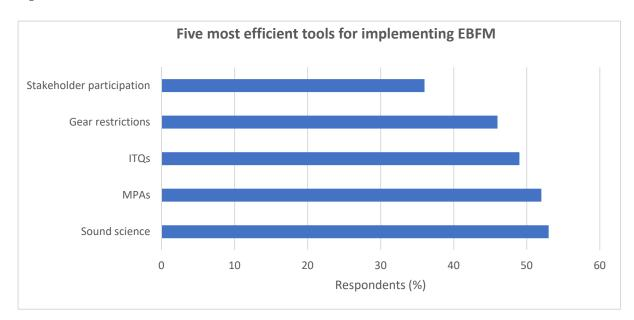


Figure 12. Participants' responses to the five most-efficient regulations for Ecosystem-Based Fisheries Management (n = 121). ITQs, individual transferable quotas.

3.4. Improvements Needed to Obtain and Maintain Sustainable Fisheries

For the question on what type of organisation would be optimal for implementing EBFM, 83% believed that a mix of a top-down and bottom-up management is optimal (Appendix A). When it came to what more is needed to sustain fisheries, 72% of all respondents answered they believe a stronger political will is needed to achieve successful ecosystem-based management (Figure 13).



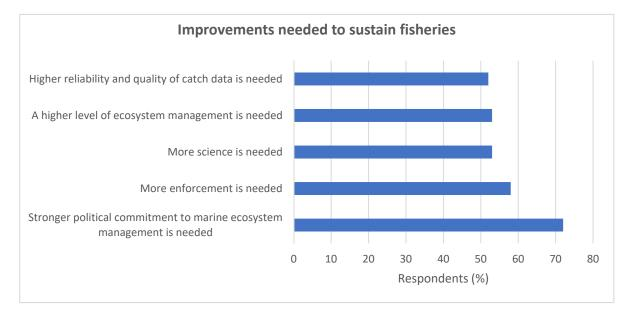


Figure 13. Improvements needed to obtain/maintain sustainable fisheries (n = 165).

There was no significant difference among the responding groups regarding which improvements are needed to sustain fisheries (G = 5.747, df = 20, p = 0.999), with all groups identifying the same mix of factors. However, this congruence did hide some differences in detail. Amongst managers, a clear majority (79%) stated that stronger political will is needed. A majority of managers (60%) also said they think more enforcement is needed; this latter result is in sharp contrast to the 25% of fishers who felt the same way. Overall, 53% of the respondents believed that more science is needed in order to obtain and maintain sustainable fisheries (Figure 13).

The majority of the respondents were supportive of input controls, such as by-catch reduction devices, size limits, spawning and spatial closures, regional zoning, seasonal closures and gear restrictions (Figure 14). The majority of the respondents also showed support for output controls, such as total allowable catch (86%), individual transferable catch (69%) and bag limits (69%) (Appendix A).

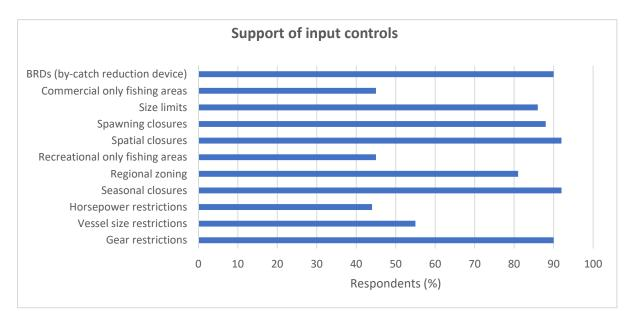


Figure 14. The level of support for several input controls shown by marine experts (n = 162).

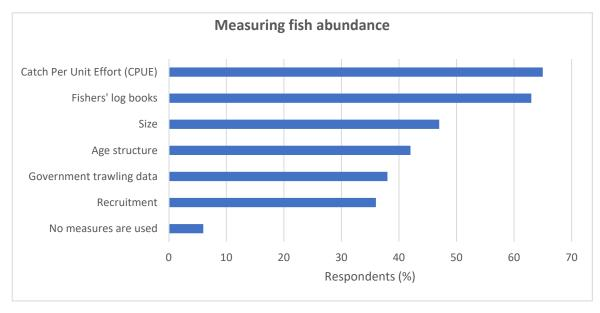


Figure 15. The prevalence of different approaches to measuring fish abundance.

Experts were asked to identify what they see as the main challenges to sustainable fisheries and what management tools would be generally useful for combatting challenges in fisheries (Table 3). Interestingly, while the challenges included things that are beyond the scope of fisheries management alone (e.g., land-based pollution or plastics), all of the suggested tools are classical fisheries management tools. When asked the question regarding why regulated fisheries are still faced with overexploitation, the highest ranking responses were: (1) the need for more scientific information; (2) existing science not being used to its fullest; and (3) a lack of political will. There was no significant difference to these three reasons among the responding groups (G = 2.001, df = 10, p = 0.996). The vast majority of all responding groups (regardless of background) said that the lack of political will is a major reason why regulated fisheries are still faced with overexploitation (Table 4).

Table 3.	Ten main	challenges a	nd ten mair	tools for su	ustaining	fisheries	(n = 133).

Ten Fisheries Challenges	Ten Tools for Sustain Fisheries
Overfishing	Seasonal closures
Climate change	Total Allowable Catch (TAC)
Habitat destruction	Size limits
Pollution from land	Spatial closures (e.g., MPA)
Ecosystem shift	Ecosystem-Based Fisheries Management (EBFM)
Ocean acidification	Spawning closures
Plastics in the oceans	Mesh size
IUU fishing	Individual Transferable Quota (ITQ)
Coastal development	By-catch reduction device
Introduced species	Regional zoning

	Managers	Policy Makers	Scientists	Fishers	NGOs
Not enough scientific information	72%	54%	78%	73%	80%
Scientific knowledge is not fully being used	64%	67%	53%	62%	20%
Lack of political will	93%	92%	74%	84%	80%

Table 4. Major reasons for why regulated fisheries are still faced with overexploitation.

3.5. Socioeconomic Situations Affecting Fisheries and Marine Systems

Forty-two percent of the respondents said fish as a protein source is not important for survival in their country, 7% said it was, and 23% considered fish vital for some regions (Appendix A). However, when questioned on how important fishing is as a main source of income, 65% of the respondents said fishing is the major economic activity for a few regions, 42% said fishing is a vital source of income for some regions and 37% said that fishing is somewhat important as a main source of income for the country as a whole (Appendix A). Regarding subsides, 52% of the respondents said that fisheries subsidies are available in their country, 34% said there are no subsidies and 14% did not know (Appendix A). Of those who said there are subsidies in their country, 88% said they have fuel subsidies, 35% have employment subsidies, 26% have lower interest rates on bank loans and 15% said they have subsidies related to culture. Sixty-five percent of the respondents believed that subsidies contribute to overcapacity of the fishing industry (Figure 16).

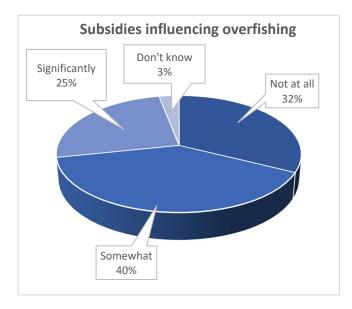


Figure 16. Respondents' belief regarding whether subsidies contribute to overcapacity of the fishing industry (n = 87).

There was particular support amongst the respondents for economic incentives, such as fishing access agreements and fishing vessel buy-backs by the government (Figure 17).

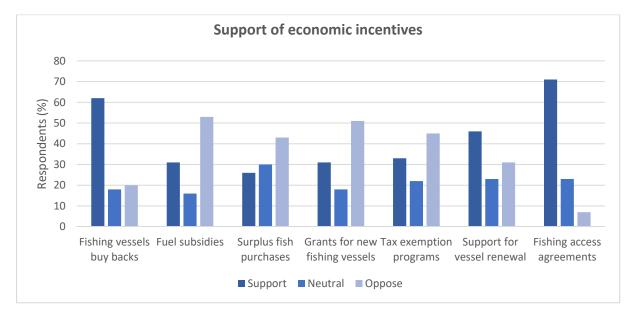


Figure 17. Experts showed large support for fishing vessel buy-back schemes and fishing access agreements (n = 168).

Fifty-one percent of the respondents were not able to estimate the cost of management for the fishery they work with (Appendix A).

4. Discussion

Results from the survey demonstrate that the respondents have had extensive experience in the fisheries management process, including both science and management. The respondents had formal qualifications and/or experience; with 42% having Doctoral degrees, 28% Masters degrees and almost half of the respondents having senior or executive roles in fisheries. The coverage was also global, representing 34 nations in total. While we acknowledge the sample sizes were uneven, with more scientists answering than any of the other respondents, there was congruence in many results, suggesting that perceptions held by fisheries scientists and managers may not actually be that different. Indeed, in many cases, fishers also held similar attitudes, though there were some notable differences (e.g., on the need for additional enforcement). In following up on why it proves so hard to access the opinions of managers, let alone policy-makers (who were an even smaller respondent group), it became clear that they lack opportunities to gather and share information in the same way as provided by scientific conferences. Funding such travel is often hard to do. In improving the state of fisheries globally—sharing insights into what has and has not worked—it appears that there is a fundamental need for the creation of a fora, or a conduit, for information sharing amongst these managerial and policy groups.

4.1. Threats and Challenges in Sustaining Fisheries

This analysis clearly confirmed that sustaining fisheries is a complex challenge, but the experts also offered their opinions as to how to combat the issues involved, which are generally consistent with the literature on how to sustainably manage fisheries [37–40]. The respondents considered the 10 main threats to fisheries to be overfishing, climate change, habitat destruction, pollution, ecosystem shifts, IUU fishing, ocean acidification, costal development, land-based pollution and introduced species. These same threats were considered important at national and global scales. This shows that the threats and challenges to sustaining fisheries are similar around the world; a finding consistent with existing scientific literature [8,41–43].

4.2. Management Tools in Sustaining Fisheries

Although the analysis highlights an extensive range of challenges in achieving sustainable fisheries, it also shows that the respondents believe there are many existing tools for addressing these obstacles and supporting sustainable fishing. Just as the main challenges and threats to sustaining fisheries were viewed similarly around the world, so too the list of potential tools was consistent across respondents from differing backgrounds and nationalities. While overfishing was seen as a major threat to sustaining fisheries (nationally and globally), the majority of all responding groups said it is not a challenge to manage. Given concern over the magnitude of the problems facing "small scale" fisheries and the difficulties of achieving successful management in locations with few regulatory resources [44], this is a surprising response. However, this may be because the respondents primarily work in fisheries with a range of regulations in place, with compliance and enforcement mechanisms already implemented to combat this challenge and so they have directly experienced the management of overfishing. This result may highlight a tacit bias in the work—people working in less well-resourced fisheries are unlikely to have had the means to visit the Congress where the survey was undertaken—and future follow-up on this work should endeavour to address this gap.

Tools identified as useful in sustaining fisheries included sound science, input controls (gear restrictions, seasonal closures, spatial closures, spawning closures, by-catch reduction device, size limits and regional zoning), output controls (bag limits, ITQs, Total Catch Limits (TACs)), a mixture of top-down and bottom-up organisation, stakeholder participation, fishing access agreements and fishing vessels buy-backs, effectively taking an integrated or ecosystem approach. In particular, the vast majority of all responding groups viewed good science, MPAs, ITQs, gear restrictions and stakeholder participation to be the five most efficient tools for Ecosystem-Based Fisheries Management. All of these tools are consistent with what have been recorded as good supporting tools for sustainable fisheries in other research [39,45–47].

More of the respondents were satisfied than dissatisfied with the EBFM's planning and implementation processes. More were, however, neutral regarding the results of the EBFM, reflecting in part the complex nature of the EBFM process. Management tools might be put in place, but it may take a long time before any results are seen. These approaches may be introduced when the system has been overfished and shifted to a state where restoration may take a lengthy period [48-50]. More managers than any other responding group said they believed the EBFM implementation process was a success. About the same number of managers, policy-makers and scientists said they believed it was unsuccessful. Possibly, there were different expectations among the various responding groups, where the managers saw it as a success in itself that such a large management process had been adopted and implemented by the government in the first place; while the scientists may have been more cautious (neutral) because any biological success was yet to be seen. More managers and policy-makers said they were satisfied with the results of EBFM than the scientists and fishers, although all responding groups showed a cautious element to any success, the fishers more so than any other group. Again, the expectations are likely to differ among the various stakeholders, as implementing EBFM unavoidably involves trade-offs in meeting all biological, economic and social goals [51], which will differ between the different groups.

Given the growing focus on the implications of a high level of marine pollution [52–54], it might be surprising that only just over half of the respondents answered that they believe land-based pollution is a major threat to the world's fisheries and 46% said plastic is a major threat. This might be due to the fact that the survey was undertaken in 2012 when there was not as much scientific reporting on plastics in the ocean [55]. It was particularly noteworthy though that, despite pollution and plastics being identified as threats, few, if any, of the suggested tools put forward are likely to have a significant role in combating these issues. This indicates that, while awareness of the issue is growing, focus is still on the classical threats and long-established tools.

4.3. Management Constraints in Using More Science

Fisheries management in the majority of industrialised nations is said to be science or evidence-based, even if science-based advice is not always followed in the political process [56]. This analysis showed 'not using scientific knowledge to its fullest potential' to be the main constraint for effectively and efficiently implementing ecosystem-based fisheries management, together with: (1) a lack of compliance; (2) IUU still being a major global issue; and (3) political will.

The management of marine systems in general, and fisheries in particular, is highly complex and a story of information paucity. It is very difficult to estimate even the abundance of target species. In some regions, it is even difficult to precisely determine what has been extracted from the ocean, let alone the effects on dependent species or species not directly impacted by fishing [57]. The reason why science is not being used to its fullest is interesting. Is it because of a disconnect of science and management? In Australia, having fisheries scientists work closely with but ultimately sit apart from the management agency has been a successful approach, as the participatory processes in place there allow for communication, while the 'distance' has helped increase trust in science and motivation of scientists by all stakeholders. In other regions, the organisational disconnect has led to barriers to information uptake. In these latter instances, because scientists belong to a separate organisation, they are treated more as a consultant and thereby not fully integrated in the management process, leading to critical communication failures. An example of this is where scientists from the International Council for the Exploration of the Sea (ICES) advise the Oslo Paris Commission (OSPAR), the Helsinki Commission, the Baltic Marine Environment Protection Commission (HELCOM), the North East Atlantic Fisheries Commission (NEAFC), the North Atlantic Salmon Conservation Organization (NASCO) and the European Commission (EC) [58]. Yet, despite all of these channels, the decisions have still been largely political, leading to overfishing within the European Union [59–62]. More recently, there have been significant efforts to reverse this, though it has only been patchily effective; the Mediterranean, in particular, still has a majority of its stocks in an overfished state [63].

An alternative example is found with the Commission for the Conservation for Antarctic Marine Living Resources (CCAMLR). CCAMLR has its scientific committee with its working groups fully integrated in the organisation advising the commission at the annual meetings. Many participants are a part of both the scientific commission and the commission [64–67]. This science-based commitment to ecosystem-based management has, since 1982 (when CCAMLR was founded), contributed to the recovery of previous overfished stocks, and sustainable management of the Southern ocean ecosystems, including fisheries [39,68,69].

4.4. A Brief Comment on Cognitive Inconsistencies

With the growing accessibility of literature regarding human cognition, it would be remiss of us not to note how the perceptions reported in this survey may be effected by common cognitive biases and fallacies [70,71]. We are not trained professionals in the field of psychology, so will not go into depth, but the results for IUU appear to be a stand out example of such biases in action. There is clear recognition that IUU is a problem, with almost complete consensus on this point across respondents. However, it appears that the perception of the magnitude of the problem is strongly influenced by an optimism bias (with far fewer respondents thinking it is a problem in their own fishery) and by biases to do with framing (it is seen as more of an issue when asked directly about IUU rather than in general bundled with other risks) and uncertainty (as the true magnitude of the problem is typically unknown and so may be discounted as a result). In addition, the fact that the suggested solutions for sustainable fisheries include a list of existing tools, many of which have been in use in fisheries for centuries, suggest that there may be a strong endowment effect, with experts sticking strongly to tools they are already heavily invested in without necessarily looking for new alternatives. This is worth additional research to verify. If confirmed, it would open up new research paths; if falsified, then it would reassure all stakeholders that we already have at hand all the tools we need to achieve sustainable fisheries.

4.5. Political Will to Match Biological Challenges

The survey showed that, despite implementation of EBFM and increased levels of input from science, industry and NGOs, sustaining fisheries remains a challenge. The main challenge when managing fisheries was said to be a lack of political will. We note that policy-makers represented just 7% of the respondents, and the issue of sustaining fisheries due to a lack of political will might have been viewed differently had there been more policy people participating in the survey. Indeed, knowledge brokers who span the science–policy interface caution that policy-makers can become frustrated with scientists who fail to appreciate the many sources of information and many pressures that must be navigated by policy-makers when making a single decision [72]. Political advisers and politicians must also consider political, social, cultural and economic matters.

The challenge to managing fisheries ranked second by the respondents was a shortage in compliance and regulations, stock assessments and monitoring. This might not come as a surprise as there are high costs involved for scientific assessments and controlling regulations [73]. In linking the top two challenges, the challenge found regarding the lack of compliance may reflect a lack of general political and social will to fund and implement required management controls [70]. Politicians may be more inclined to act on issues more important to the voters (who have concerns extending well beyond fisheries), and perhaps, at times, they do not either fully appreciate the seriousness of the marine issues or the need for long-term sustainable plans that span many election cycles.

However, what might not be high on the political agenda today may change with building public awareness, which in turn may demand better management of natural resources [71]. The United Nations' Ocean Conference for implementation of Sustainable Development Goal 14 ('Conserve and sustainably use the oceans, seas and marine resources for the sustainable development') is an example. This conference was held in June 2017, with 193 nations making a commitment to a set of measures aiming to increase the resilience of ocean health. These pledges have been accompanied by over 1400 voluntary commitments. Together, these commitments can be seen as a global commitment (raised from increased scientific and public pressure) for politicians to better manage marine life. Given increased consciousness of environmental issues among the public since this survey was conducted [72,73], it would be interesting to conduct a similar survey today to see if there is a perception of a stronger political will today to sustain fisheries.

5. Conclusions

This study reinforces the magnitude of the challenges in sustaining fisheries. It identified key issues underpinning the use of an ecosystem management approach, such as complexity, the high degree of connectivity, difficulties associated with observing ocean processes and monitoring flora and fauna. The fact that 99% of the respondents believed that IUU fishing still is a global problem and 65% estimated the global level of IUU fishing to be between 31 and 60% of the total catch worldwide is, naturally, a major concern. Tools identified as useful in sustaining fisheries included sound science, gear restrictions, seasonal closures, spatial closures, spawning closures, by-catch reduction device, size limits and regional zoning, bag limits, ITQs and TACs. The study indicated that the common position of the respondents is that the use of a mixture of top-down and bottom-up organisation and institutional forms is important to success, as is the importance of stakeholder participation. However, implementing these solutions will come with new challenges, especially when implementing them at scales aligning with the magnitude of participation in "small-scale" (often poorly resourced) fisheries in developing nations. The survey also highlighted the impact of fishing access agreements and fishing vessels buy-backs as tools to constrain effort. Again, these are things that may work more effectively for industrial than some artisanal fisheries.

This research illustrated a clear perception of a need for a higher political will and commitment to combat challenges, such as IUU fishing, habitat destruction and climate change, both nationally and globally. More research and long-term monitoring to assist managers in prioritization resources was also identified as a particularly important need. It was clear from the analysis that the widely conservation measures. It is also worth noting that human cognition is not infallible. When asked directly about illegal, unreported and unregulated fishing, 99% of the respondents saw it as a global issue; however, when put against other challenges, close to 70% of the policy-makers and scientists believed that is not a major threat to national fisheries, despite the fact that almost 80% of the fishers said they think it is. This suggests that there is a gap in the discourse and management of IUU fishing that likely needs closer consideration or discussion.

This analysis showed that there is the strong perception that scientific knowledge is not being used to its fullest potential and that in turn is the main constraint for effectively and efficiently implementing ecosystem-based fisheries management. Is the challenge then a lack of political will only, or is this a reflection of the make-up of respondents: scientists frustrated with a perceived lack of political appreciation? Perhaps there is a greater need to establish science-management networks that meet regularly, to train a new generation of scientists who have direct industry and regulatory body experience (spending time in both as well as academia before completing their training), as well as a need for scientists to communicate science in a more pedagogical way?

Author Contributions: Conceptualization, J.A.N. and E.A.F.; Methodology, J.A.N. and E.A.F.; Software, J.A.N.; Validation, J.A.N. and C.R.J.; Formal Analysis, J.A.N., E.A.F. and C.R.J.; Investigation, J.A.N.; Resources, J.A.N. and E.A.F.; Data Curation, J.A.N. and E.A.F.; Writing-Original Draft Preparation, J.A.N.; Writing-Review & Editing, J.A.N. and E.A.F., C.R.J. and M.H.; Visualization, J.A.N.; Supervision, J.A.N. and E.A.F., C.R.J. and M.H.; Project Administration, J.A.N.

Funding: This research received no external funding.

Conflicts of Interest: The authors declare no conflict of interest.

Appendix A

Fisheries Governance Survey, with responses

Q1. Threats to the marine environment: For each of the potential marine threats, please tell if you believe there is no threat, a minor threat or a major threat.

Responses to the Fisheries Governance Survey are Presented in the Order the Questions Appeared in the Survey Instrument. I Have Read the Information Above and Consent to Participate in This Study. I am over the Age of 18 Years. Answer	Response	%
Yes	188	100
No	0	0
Total	188	100

No threat

Question	National Fisheries	World Fisheries	Total Responses
Pollution sourced from land	9	4	13
Eutrophication	19	16	35
Anoxic events	23	20	43
Ocean acidification	14	8	22
Introduced species and pests	5	5	10
Dead marine zones	25	14	39
Energy exploration	33	21	54
Ecosystem shifts	11	5	16
Habitat destruction	8	0	8

Question	National Fisheries	World Fisheries	Total Responses
Plastics in the oceans	23	12	35
Coastal development	14	16	30
Overfishing	12	0	12
Climate change	6	3	9
IUU fishing	9	1	10

Minor threat

Question	National Fisheries	World Fisheries	Total Responses
Pollution sourced from land	83	65	148
Eutrophication	95	76	171
Anoxic events	95	78	173
Ocean acidification	79	61	140
Introduced species and pests	91	79	170
Dead marine zones	92	83	175
Energy exploration (oil, gas, etc.)	87	84	171
Ecosystem shifts	74	63	137
Habitat destruction	57	41	98
Plastics in the oceans	94	62	156
Coastal development	75	61	136
Overfishing	49	32	81
Climate change	63	46	109
IUU fishing	40	14	54
Other, please specify	4	5	8

Major threat

Question	National Fisheries	World Fisheries	Total Responses
Pollution sourced from land	78	98	176
Eutrophication	56	65	121
Anoxic events	48	53	101
Ocean acidification	65	96	161
Introduced species and pests	72	78	150
Dead marine zones	46	63	109
Energy exploration (oil, gas, etc.)	45	63	108
Ecosystem shifts	78	97	175
Habitat destruction	98	123	221
Plastics in the oceans	49	87	136
Coastal development	76	85	161
Overfishing	103	141	244
Climate change	95	119	214
IUU fishing	47	86	133
Other, please specify	13	19	32

Q2. In your experience, what are the three main challenges of managing fisheries? Please add a brief description.

Answer	Response	%
Lack of political will	98	56%
Not all stake holders are involved	34	20%
Not enough compliance with regulations	57	33%
Fisheries are very complex to manage	29	17%
International cooperation is needed	25	14%
Over-fishing	51	29%

Answer	Response	%
Lack of knowledge in fish behaviour	11	6%
High amounts of by-catch and discard	30	17%
Poverty	14	8%
Stock assessment and monitoring	49	28%
Need to track trading of fish products	12	7%
Growing human population (food security)	22	13%
Take high levels of uncertainty into account when setting quotas	12	7%
Ecosystem management	24	14%
Consider socio-economic implications in poorer regions	21	12%
Impacts of climate change	20	11%
Amount of IUU fishing is underestimated	37	21%
Stakeholder agreements	19	11%
Other	39	22%

Q3. In what country do you work?

Answer	Response	%
Argentina	2	1%
Australia	40	24%
Bangladesh	1	1%
Canada	5	3%
China	1	1%
Czech Republic	1	1%
Denmark	1	1%
France	4	2%
Germany	2	1%
Greece	1	1%
Iceland	4	2%
India	1	1%
Indonesia	2	1%
Ireland	1	1%
Italy	3	2%
Japan	3	2%
Kenya	1	1%
Mexico	3	2%
Mongolia	1	1%
Namibia	5	3%
Netherlands	3	2%
New Zealand	2	1%
Nigeria	5	3%
Norway	2	1%
Philippines	2	1%
Saudi Arabia	1	1%
South Africa	5	3%
Spain	1	1%
Sweden	8	5%
Tanzania	1	1%
Turkey	2	1%
Uganda	1	1%
United Kingdom	30	18%
United States	21	12%
Total	170	100%

21 of 38

Q4. What is your role in fisheries?

Answer	Response	%
Fisheries manager/Natural resource manager	14	8%
Fisher	31	18%
Policy maker	13	7%
Scientist	96	54%
NGO member	5	3%
Other, please specify	18	10%
Total	177	100%

Q5. Where do you work?

Answer	Response	%
National management	40	34%
Sub-national management	15	13%
Community/Communal/Indigenous	2	2%
International	28	24%
University	17	15%
Other, please specify	15	13%
Total	117	100%

Q6. What position/level do you work at now?

Answer	Response	%
Field management	28	19%
Middle management	50	34%
Senior management	51	35%
Executive management	17	12%
Total	146	100%

Q7. What fishery or fisheries are you involved in? If you work with several fisheries, please pick one fishery. Should you wish to give information about more than one fishery, please take the survey again?

Answer	Response	%
Large pelagic	23	16%
Small pelagic	22	15%
Large demersal	36	25%
Small demersal	10	7%
Crustaceans	17	12%
Shellfish	2	1%
Inland fishery	3	2%
Aquaculture	4	3%
Coastal	12	8%
Shark	1	1%
Other	13	9%
Total	143	100%

Q8. How would you best describe the fishery you work in?

Answer	Response	%
Collapsed	10	6%
Highly overfished	15	9%
Overfished	49	28%
Sustainably fished	67	39%
Recovering	14	8%

Answer	Response	%
Developing/exploratory	4	2%
No information	13	8%
Total	172	100%

Q9. How many years of experience do you have in fisheries?

Answer	%
0–3 years	16%
3–5 years	10%
5–10 years	11%
10–15 years	14%
15–20 years	17%
20–25 years	17%
More than 25 years	15%

Q10. What are the major changes that have occurred in fisheries management during your career with fisheries? Multiple answers possible.

Answer	Response	%
There are no major changes	8	7%
Increased level of scientific input	60	55%
Increased level of industry input	53	49%
Increased level of NGO input	47	43%
Environmental versus fisheries department	40	37%
Level of collaboration amongst stake holders and organizations	51	47%
Increased number of staff	8	7%
Increased number of scientists	26	24%
Amount of resources (money, staff)	18	17%
Ecosystem based management instead of single species management	50	46%
Dealing with pollution (e.g., terrestrial run-offs like fertilizer, soil turbidity)	16	15%
Other, please specify	20	19%

Q11. In the last 5–10 years, have resources (such as funding, staff, research, equipment) for management overall:

Answer	Response	%
Increased a lot	5	4%
Increased a little	49	39%
Stayed about the same	35	28%
Decreased a little	25	20%
Decreased a lot	12	10%
Total	126	100%

Q12. Has the fishery you work with implemented Ecosystem-Based Fisheries Management (EBFM) or a similar holistic approach to governing fisheries?

Answer	Response	%
Yes	104	60%
No	68	40%
Total	172	100%

Q13. How well do you consider the overall implementation process of EBFM, or similar management approach, to have gone?

Answer	Response	%
Very successful	11	10%
Successful	32	30%

Total

Q14. How satisfied are you with the Ecosystem-Based Fisheries Management process?

Question	Very Satisfied	Satisfied	Neutral	Dissatisfied	Very Dissatisfied	Total Responses
Planning process	11	47	33	9	4	104
Implementation process	8	40	30	23	3	104
Results	7	26	45	21	4	103

107

Q15. Briefly describe your experience with the implementation of EBFM.

Answer	Response	%
It still doesn't consider the whole ecosystem	30	36%
Lack in scientific knowledge delays proper implementation	19	23%
Highly complex procedure, which makes it hard to really implement EBFM	48	58%
Lack of compliance to secure successful EBFM	22	27%
Time consuming	19	23%
Difficult to decide what variables and what species (spp). Species should be considered as there are so many variables and spp in an ecosystem	28	34%
Insufficient compliance	10	12%
It has worked very well	6	7%
Improvements can already be seen	15	18%
It has been a satisfactory process	11	13%
Other	11	13%

Q16. How do you view the role of governance and management to fisheries in your country as well as worldwide? For each of the following variables, please say if you believe there is a need for more or less of the following variables.

Highly needed

Variables	National Fisheries	World Fisheries	Total Responses
Stronger political will to manage fisheries	98	131	229
Improved conservation measures	68	107	175
Enforcement of regulations	69	112	181
Change of governance structure	57	86	143
More money	59	81	140
More staff	51	74	125
More research	71	98	169
More international collaboration	83	116	199
Managing Illegal, Unreported and Unregulated fishing (IUU)	76	128	204

Somewhat needed

Variables	National Fisheries	World Fisheries	Total Responses
Stronger political will to manage fisheries	36	27	63
Improved conservation measures	56	46	102
Enforcement of regulations	50	39	89
Change of governance structure	58	55	113
More money	76	63	139
More staff	70	59	129

100%

Variables	National Fisheries	World Fisheries	Total Responses
More research	65	51	116
More international collaboration	48	31	79
Managing Illegal, Unreported and	47	30	77
Unregulated fishing (IUU)	47	50	11

Satisfactory as it is

Variables	National Fisheries	World Fisheries	Total Responses
Stronger political will to manage fisheries	19	5	24
Improved conservation measures	28	4	32
Enforcement of regulations	38	9	47
Change of governance structure	35	11	46
More money	28	10	38
More staff	38	19	57
More research	23	8	31
More international collaboration	21	9	30
Managing Illegal, Unreported and Unregulated fishing (IUU)	32	3	35

Less needed

Variables	National Fisheries	World Fisheries	Total Responses
Stronger political will to manage fisheries	8	3	11
Improved conservation measures	10	3	13
Enforcement of regulations	3	1	4
Change of governance structure	8	1	9
More money	3	2	5
More staff	6	2	8
More research	3	0	3
More international collaboration	7	2	9
Managing Illegal, Unreported and Unregulated fishing (IUU)	1	0	1

Q17. Why do you believe, on a global scale, we are still facing fisheries overexploitation in regulated fisheries? Drag and drop your rankings.

Question	Major Challenge	Some Challenge	Minor Challenge	No Challenge	Total Responses
There is not enough scientific information.	43	74	40	4	161
Scientific knowledge is not being used to its fullest.	90	49	21	2	162
Lack of political will.	133	25	10	0	168
There needs to be stricter laws and regulations.	74	63	24	4	165
There needs to be more compliance and enforcement of laws.	109	45	11	1	166
Management is focused on species rather than eco-based management.	81	58	20	5	164
General public does not care enough about sustainable fishing to make it worthwhile for politicians to make it a priority.	68	60	31	7	166
Fish abundance is too complex to predict.	39	70	50	7	166
Lack of formal harvest strategies	44	66	45	7	162
Environmental variables affecting fisheries abundance are too complex to measure and predict.	50	66	39	9	164
Commercial fishers have too much influence.	54	62	31	16	163
There is not enough scientific expertise to interpret scientific data on management level.	47	54	50	13	164
Lack of political knowledge on marine and fisheries related issues.	87	55	17	3	162
Other	18	2	0	0	20

Question	Tools Being Used	Tools That Should Be Used	Total Responses
Total Allowable Catch (TAC)	116	53	169
Individual Transferable Quota (ITQ)	66	47	113
Seasonal closures	104	68	172
Regional zoning	66	46	112
Spatial closures (e.g., MPA)	95	63	158
Spawning closures	69	60	129
Size limits	99	70	169
Commercial only fishing areas	19	23	42
Recreation only fishing areas	23	28	51
Ecosystem based management	67	73	140
Bag limits	38	36	74
Mesh size	75	53	128
Trawling net size restrictions	59	34	93
Fishing vessel size restriction	38	25	63
Horsepower restrictions	26	20	46
Tabu/Taboo	9	9	18
Bottom trawling is banned	34	33	67
Other gear restrictions	65	29	94
Fishing vessels buy backs by government	16	15	31
Fuel subsidies	35	18	53
Surplus fish purchases	11	22	33
Grants for new fishing vessels	18	12	30
Tax exemption programs	13	14	27
Vessel construction, renewal and modernization	20	15	35
Fishing access agreements	25	23	48
By-catch reduction device	59	46	105
Other	9	13	22

Q18. What management tools are being and should be used to manage the fishery you work in?

Q19. In your work, who is and who should be involved in the fisheries management process?

Question	Who is Involved?	Who Should be Involved?	Total Responses
Fisheries managers	148	86	234
Natural resource managers	75	80	155
Fishers	103	103	206
Politicians	130	67	197
Scientists	133	95	228
NGOs	80	78	158
The public	35	69	104
Local communities	36	79	115
Other	3	6	9

Q20. Here is a range of input controls used in fisheries management. Do you support/oppose the concept of?

Question	Strongly Support	Support	Neutral	Oppose	Strongly Oppose	Total Responses
Gear restrictions	105	43	16	1	1	166
Vessel size restrictions	51	40	38	30	4	163
Horsepower restrictions	38	35	50	35	5	163
Seasonal closures	107	45	12	2	0	166
Regional zoning	87	47	25	3	0	162
Recreational only fishing areas	42	33	56	24	6	161
Spatial closures	105	47	12	1	0	165

Question	Strongly Support	Support	Neutral	Oppose	Strongly Oppose	Total Responses
Spawning closures	109	37	14	1	0	161
Size limits	100	42	20	2	1	165
Commercial only fishing areas	38	36	58	28	0	160
BRDs (by-catch reduction device)	100	48	12	2	0	162

Q21. There is a range of output controls used in fisheries management. Do you support/oppose the concept of?

Question	Strongly Support	Support	Neutral	Oppose	Strongly Oppose	Total Responses
Total Catch Limits (TACs)	100	43	22	2	1	168
Individual Transferable Quotas (ITQ)	75	41	40	7	5	168
Bag limits	71	44	45	4	1	165

Q22. In your experience in fisheries, do you support/oppose the concept of?

Question	Strongly Support	Support	Neutral	Oppose	Strongly Oppose	Total Responses
Fishing vessels buy backs by government	40	64	30	25	9	168
Fuel subsidies	33	19	26	36	52	166
Surplus fish purchases	13	30	50	38	34	165
Grants for new fishing vessels	31	21	30	35	50	167
Tax exemption programs	29	26	36	31	44	166
Vessel construction, renewal and modernization	34	43	39	16	35	167
Fishing access agreements	57	61	38	7	4	167

Q23. How much do you estimate the fishery you work with costs to manage annually (US dollar)? Costs include research, management, subsidies.

Answer	Response	%
<us\$500,000< td=""><td>11</td><td>7%</td></us\$500,000<>	11	7%
US\$500,000–1 million	18	11%
US\$1-\$2 million	6	4%
US\$3–5 million	16	10%
US\$6–15 million	6	4%
US\$16–20 million	6	4%
US\$21–30 million	1	1%
US\$31–40 million	1	1%
US\$41–50 million	1	1%
US\$51–60 million	2	1%
US\$61–70 million	1	1%

Answer	Response	%
US\$71–80 million	0	0%
US\$81–90 million	2	1%
US\$91-100 million	2	1%
US\$101–150 million	1	1%
US\$151–200 million	2	1%
US\$200–250 million	1	1%
>US\$ 250 million	4	2%
Local currency, if you wish	0	0%
Don't know	86	51%
Total	167	100%

Q24. Do you know how much revenue your fishery provide annually?

Answer	Response	%
Yes	39	31%
No	87	69%
Total	126	100%

Q25. How many fishing vessels operate within your fishery?

Answer	Response	%
1–5	19	13%
6–25	33	23%
26–50	22	15%
51–75	13	9%
76–100	5	4%
>100	50	35%
Total	142	100%

Q26. How many fishing vessels are registered in the country where you work?

Answer	Response	%
1–10	5	9%
11–30	1	2%
31–60	2	4%
61–100	2	4%
101–200	3	5%
201-400	3	5%
401–600	6	11%
601–1000	2	4%
1001-2000	8	14%
2001-5000	9	16%
5001-10,000	5	9%
10,001–20,000	7	13%
>20,000	3	5%
Total	56	100%

Q27. In your country, how important is fishing as a main food source of protein?

Answer	Response	%
Overall survival depends on fishing	12	7%
Vital for some regions/areas	39	23%
Somewhat important	46	27%
Not important for survival	71	42%
Total	168	100%

Answer	Response	%
Overall income depends on fishing	8	5%
Vital for some regions/areas	70	42%
Somewhat important	61	37%
Not important for income	27	16%
Total	166	100%

Q29. In your country, are there regions where fishing is the major economic activity?

Answer	Response	%
Yes, many regions	29	18%
Yes, a few regions	107	65%
Yes, one region	5	3%
No	24	15%
Total	165	100%

Q30. In your country, are there regions or areas where fishing is the major food source of protein?

Answer	Response	%
Yes	68	41%
No	96	59%
Total	164	100%

Q31. Are subsidies provided for fishers in the country in which you work (including fuel rebates, low interest loans, employment, buy-backs, reduced tax)?

Answer	Response	%
Yes	87	52%
No	56	34%
Don't know	23	14%
Total	166	100%

Q32. What type of subsidies are there?

Answer	Response	%
Fuel	75	88%
Lower interest on bank loans	22	26%
Employment payments from the government	30	35%
Cultural subsidies	13	15%
Other, please specify	22	25%

Q33. Do you believe these subsidies contribute to overcapacity of the fishing industry?

Answer	Response	%
Not at all	28	32%
Somewhat	34	39%
Significantly	22	25%
Don't know	3	3%
Total	87	100%

Q34. Who should carry the real cost of fish products? Costs include governance, management, research and monitoring of fisheries.

Answer	Response	%
Fishers	113	69%
Consumers	112	69%
Government	104	64%
Don't know	14	9%

Q35. The fishery I work with has:

Answer	Response	%
A single species management approach	57	37%
An ecosystem management approach	87	56%
Don't know	12	8%
Total	156	100%

Q36. In your experience with fisheries, which five (if any) fisheries management and governance regulations are the most efficient for Ecosystem-Based Fisheries Management?

Answer	Response	%
Food and Agriculture Organization of the United Nations code of conduct	7	6%
MPAs	63	52%
ITQs	59	49%
Gear restrictions	56	46%
Stakeholder participation	43	36%
Good science	64	53%
Co-management	30	25%
Closures	28	23%
No bottom trawling	25	21%
Stakeholders' education	23	19%
Size limits	10	8%
More legislation	8	7%
Assessment of implementations	25	21%
Spawning closures	11	9%
Mesh size	11	9%
TAC	31	26%
Monitoring	30	25%
By-catch Reduction Device (BRD)	35	29%
Other	20	17%

Q37. What type of organisation do you believe would be optimal to ensure successful Ecosystem-Based Fisheries Management (or the alike management)?

Answer	Response	%
Top-down management (centralised governance)	11	7%
Bottom-up management (communal, local)	13	8%
Mix of top-down and bottom-up management	132	83%
Don't know	7	4%

Q38. Decision making process; information and decisions. For the following statements, please indicate if you agree or disagree.

Question	Strongly Agree	Agree	Neutral	Disagree	Strongly Disagree	Total Responses
In your role, the scientific information is easy to understand, interpret and apply.	23	74	18	47	2	164
You have an appropriate amount of information (scientific or otherwise) to make sound fisheries management decisions.	27	63	38	31	4	163

Question	Strongly Agree	Agree	Neutral	Disagree	Strongly Disagree	Total Responses
You consider there are robust mechanisms to deal with assessing uncertainty.	13	64	29	56	2	164
You believe you can influence final fisheries management decisions.	15	65	27	40	16	163
You believe the current decision making process of your fishery is adequate for sustainable fisheries.	10	57	28	50	17	162
Do you believe the current decision making process of your fishery is adequate for an overall sustainable marine biodiversity?	10	45	34	56	17	162
Comment	1	1	0	2	1	5

Q39. What information or decision-making processes would you like to see more of when making fisheries or ecosystem management decision?

Answer	Response	%
Use of indicators in decision-making process	31	21%
More research about ecosystem processes and functions	41	28%
Politicians need to understand the science	62	42%
All stake-holder involvement	56	38%
Industry compliance of regulations	23	16%
Supporting fishers with knowledge and implementation of regulations	23	16%
Holistic objectives; marine and socioeconomic issues	34	23%
Use of EBFM models	29	20%
Decreasing IUU fishing	28	19%
Integrating fishing and environmental policies	44	30%
Political commitment	52	36%
Management transparency	56	38%
Other	13	9%

Q40. What variables are considered and should be considered when setting fisheries quotas?

Question	Variables That Are Considered	Variables That Should Be Considered	Total Responses
Size structure of the stock	117	81	198
Age structure of the stock	101	81	182
Catch data	122	73	195
Catch Per Unit Effort (CPUE)	106	67	173
Life history traits	60	86	146
Maximum Sustainable Yield	80	68	148
Maximum Economic Yield	37	52	89
Climate change	23	101	124
Recruitment	90	92	182

Question	Variables That Are Considered	Variables That Should Be Considered	Total Responses
Abundance	104	71	175
Mortality	94	73	167
Effects on the ecosystem	41	103	144
Other, please specify	7	16	23
Other, please specify	2	4	6
Other, please specify	2	2	4
Don't know	5	3	8

Q41. If any, what resources would you like to have more of in order to improve sustainable fisheries and marine biodiversity?

Answer	Response	%
Resources are already adequate	15	9%
Scientific knowledge	107	65%
Enforcement mechanisms	75	45%
Legal expertise and advice	35	21%
Collaboration amongst stake holders	105	64%
Collaboration amongst governmental departments	81	49%
Administration staff	10	6%
Other, please specify	20	12%

Question	Strongly Agree	Agree	Neutral	Disagree	Strongly Disagree	Total Responses
Current management is sufficient to ensure the long-term sustainability of fishery	19	55	20	50	16	160
There needs to be stricter regulations on commercial fishing	25	46	29	50	9	159
There needs to be stricter regulations on recreational fishing	17	37	53	41	12	160
Current commercial fishing regulations are adequately enforced	14	53	29	49	17	162
Current management is sufficient to ensure the long-term sustainability of overall biodiversity	14	30	31	65	21	161
There are too many regulations	8	33	34	74	10	159
The regulations are too complex to manage, monitor and measure successfully	12	35	28	70	13	158

Q42. How would you assess management of the fishery you are involved in?

Question	Very Satisfied	Satisfied	Neutral	Dissatisfied	Very Dissatisfied	Total Responses
Level of access you have to scientific fishing data	27	80	17	37	4	165
Number of other managers working with you	11	54	61	29	1	156
Resources to manage in the best way you know	11	46	47	44	6	154
Collaboration with scientists	25	73	20	40	3	161
Getting messages across to the decision makers	7	37	28	70	20	162
Decisions based on scientific expertise	8	54	31	56	14	163
Level of influence you have on decision making	7	43	34	64	15	163
Level of application of your work	14	50	42	41	12	159

Q43. I would like to get some information on how satisfied you are with various aspects of your job. How satisfied are you with.

Q44. Do you believe that illegal, unreported and unregistered (IUU) fishing is a problem for your fishery?

Answer	Response	%
Yes	100	64%
No	57	36%
Total	157	100%

Q45. How much of the total catch in your fishery do you believe is due to illegal, unreported and unregistered fishing?

Answer	Response	%
None at all	4	4%
Less than 5%	11	11%
6–15%	20	21%
16–30%	21	22%
31–40%	14	15%
41–50%	15	16%
51-60%	6	6%
61-80%	0	0%
More than 80%	5	5%
Total	96	100%

Q46. Do you believe that illegal, unreported and unregistered (IUU) fishing is a problem within your country?

Answer	Response	%
Yes	107	66%
No	55	34%
Total	162	100%

61-80%

More than 80%

Total

and unregistered (IUU)?		
Answer	Response	%
None at all	0	0%
Less than 5%	7	7%
6–15%	23	22%
16–30%	39	38%
31–40%	13	13%
41–50%	13	13%
51–60%	3	3%

Q47. How much of the total catch in your country do you believe is due to illegal, unreported and unregistered (IUU)?

Q48. Do you believe that illegal, unreported and unregistered (IUU) fishing is a problem in some parts of the world?

3

3

104

Answer	Response	%
Yes	137	99%
No	1	1%
Total	138	100%

Q49. How much of the total catch world-wide do you believe is due to illegal, unreported and unregistered (IUU)?

Answer	Response	%
None at all	0	0%
Less than 5%	0	0%
6–15%	3	2%
16–30%	25	19%
31–40%	36	27%
41–50%	32	24%
51–60%	19	14%
61–80%	15	11%
More than 80%	4	3%
Total	134	100%

Q50. What are the key aspects of these IUU problems?

Answer	Response	%
Corruption	80	66%
Lack of data	53	44%
Poverty	52	43%
No or little governance in place	61	50%
No or little high seas controls	52	43%
Lack of international policies	34	28%
Lack of international compliance	46	38%
Fishers' data not accurate	57	47%
Growing human population	34	28%
Lack of political will	61	50%
Trawlers entering MPAs	11	9%
High demand for high-valued fish species	24	20%

3%

3%

100%

Answer	Response	%
Recreational fishers	11	9%
Large black market	34	28%
Insufficient compliance	67	55%
Not enough awareness of the consequences	19	16%
Habitat destruction	23	19%
Other	7	6%

Q51. What approaches does your organisation use to measure fish abundance?

Answer	Response	%
No measures are used	10	6%
Catch Per Unit Effort (CPUE)	103	65%
Size	75	47%
Recruitment	58	36%
Fishers' log books	100	63%
Government trawling data	61	38%
Age structure	66	42%
Other, please specify	31	19%

Q52. What improvements are needed to obtain/maintain sustainable fisheries?

Answer	Response	%
No improvements are needed	10	6%
Stronger political commitment to marine ecosystem management is needed	119	72%
More regulation is needed	38	23%
More science is needed	88	53%
More enforcement is needed	96	58%
Higher reliability and quality of catch data is needed	85	52%
A higher level of ecosystem management is needed	88	53%
Consumers drive the market and are responsible for buying sustainable seafood	61	37%
Other	12	15%

Q53. How old are you?

Answer	Response	%
18–25	7	4%
26–34	31	19%
35–54	99	60%
55–64	25	15%
65 or over	3	2%
Total	165	100%

Q54. What is the highest level of education you have completed?

Answer	Response	%
Less than High School	0	0%
High School/GED	8	5%
Some College	6	4%
2-year College/University Degree	8	5%
3–4-year College/University Degree	24	14%

Answer	Response	%
Master's Degree	47	28%
Doctoral Degree	71	42%
Professional Degree (JD, MD)	4	2%
Total	168	100%

Q55. What is your degree in?

Answer	Response	%
Marine science	89	59%
Environmental science	30	20%
Business and Management	11	7%
Economics	4	3%
Law	4	3%
Political science	5	3%
Social science	5	3%
Other (please specify)	10	7%

Q56. What is your gender?

Answer	Response	%
Female	47	29%
Male	117	71%
Total	164	100%

References

- Jackson, J.B.C.; Kirby, M.X.; Berger, W.H.; Bjorndal, K.A.; Botsford, L.W.; Bourque, B.J.; Bradbury, R.H.; Cooke, R.; Erlandson, J.; Estes, J.A.; et al. Historical Overfishing and the Recent Collapse of Coastal Ecosystems. *Science* 2001, 293, 629–637. [CrossRef] [PubMed]
- Halpern, B.S.; Walbridge, S.; Selkoe, K.A.; Kappel, C.V.; Micheli, F.; D'Agrosa, C.; Bruno, J.F.; Casey, K.S.; Ebert, C.; Fox, H.E.; et al. A Global Map of Human Impact on Marine Ecosystems. *Science* 2008, *319*, 948–952. [CrossRef] [PubMed]
- 3. Hardin, G. The Tragedy of the Commons. *Science* **1968**, *162*, 1243–1248. [PubMed]
- 4. UNESCO. The Rio Declaration on Environment and Development. 1992. Available online: http://www.unesco.org/education/pdf/RIO_E.PDF (accessed on 11 December 2018).
- 5. Oxford Martin Commission for Future Generations. *Now for the Long Term: The Report of the Oxford Martin Commission for Future Generations;* Oxford Martin School: Oxford, UK, 2013.
- 6. Mullon, C.; Freon, P.; Cury, P. The dynamics of collapse in world fisheries. *Fish Fish.* **2005**, *6*, 111–120. [CrossRef]
- Pauly, D.; Christensen, V.; Guenette, S.; Pitcher, T.J.; Sumaila, U.R.; Walters, C.J.; Watson, R.; Zeller, D. Towards sustainability in world fisheries. *Nature* 2002, *418*, 689–695. [CrossRef]
- 8. FAO. *The State of World Fisheries and Aquaculture. Contributing to Food Security and Nutrition for All;* FAO: Rome, Italy, 2016; p. 200.
- 9. FAO. Illegal, Unreported and Unregulated (IUU) Fishing. 2013. Available online: http://www.fao.org/fishery/topic/3195/en (accessed on 20 November 2013).
- Worm, B.; Barbier, E.B.; Beaumont, N.; Duffy, J.E.; Folke, C.; Halpern, B.S.; Jackson, J.B.; Lotze, H.K.; Micheli, F.; Palumbi, S.R. Impacts of biodiversity loss on ocean ecosystem services. *Science* 2006, 314, 787–790. [CrossRef]
- 11. McCauley, D.J.; Pinsky, M.L.; Palumbi, S.R.; Estes, J.A.; Joyce, F.H.; Warner, R.R. Marine defaunation: Animal loss in the global ocean. *Science* **2015**, *347*, 1255641. [CrossRef]
- 12. Jones, M.C.; Cheung, W.W. Multi-model ensemble projections of climate change effects on global marine biodiversity. *ICES J. Mar. Sci.* **2014**, *72*, 741–752. [CrossRef]

- Tittensor, D.P.; Walpole, M.; Hill, S.L.; Boyce, D.G.; Britten, G.L.; Burgess, N.D.; Butchart, S.H.; Leadley, P.W.; Regan, E.C.; Alkemade, R. A mid-term analysis of progress toward international biodiversity targets. *Science* 2014, 346, 241–244. [CrossRef]
- 14. Fulton, E.A.; Link, J.S.; Kaplan, I.C.; Savina-Rolland, M.; Johnson, P.; Ainsworth, C.; Horne, P.; Gorton, R.; Gamble, R.J.; Smith, A.D.M.; et al. Lessons in modelling and management of marine ecosystems: The Atlantis experience. *Fish Fish.* **2011**, *12*, 171–188. [CrossRef]
- 15. Johnson, C.; Swearer, S.; Ling, S.; Reeves, S.; Kriegisch, N.; Treml, E.; Ford, J.; Fobert, E.; Black, K.; Weston, K. *The Reef Ecosystem Evaluation Framework: Managing for Resilience in Temperate Environments*; Utasuniversity of Tasmania: Hobart, Australia, 2015.
- 16. Pauly, D.; Christensen, V.; Dalsgaard, J.; Froese, R.; Torres, F. Fishing down marine food webs. *Science* **1998**, 279, 860–863. [CrossRef] [PubMed]
- 17. IPCC. Intergovernmental Panel on Climate Change. The Regional Impacts of Climate Change; Cambridge University Press: Cambridge, UK, 1998; pp. 439–455.
- Pikitch, E.; Santora, C.; Babcock, E.A.; Bakun, A.; Bonfil, R.; Conover, D.O.; Dayton, P.A.; Doukakis, P.; Fluharty, D.; Heneman, B.; et al. *Ecosystem-Based Fishery Management*; American Association for the Advancement of Science: Washington, DC, USA, 2004.
- 19. Slocombe, D.S. Implementing ecosystem-based management. BioScience 1993, 43, 612–622. [CrossRef]
- 20. Polasky, S.; Carpenter, S.R.; Folke, C.; Keeler, B. Decision-making under great uncertainty: Environmental management in an era of global change. *Trends Ecol. Evol.* **2011**, *26*, 398–404. [CrossRef] [PubMed]
- Bradshaw, G.A.; Borchers, J.G. Uncertainty as information: Narrowing the science-policy gap. *Conserv. Ecol.* 2000, 4, 1–11. [CrossRef]
- 22. Bertuol-Garcia, D.; Morsello, C.; N. El-Hani, C.; Pardini, R. A conceptual framework for understanding the perspectives on the causes of the science–practice gap in ecology and conservation. *Biol. Rev.* **2018**, *93*, 1032–1055. [CrossRef] [PubMed]
- 23. Haward, M. *Governance and the Ecosystem Approach to Fisheries: "Ability to Achieve";* Institute for Marine and Antarctic Studies, University of Tasmania: Hobart, Australia, 2011.
- 24. Hoegh-Guldberg, O.; Bruno, J.F. The impact of climate change on the world's marine ecosystems. *Science* **2010**, *328*, 1523–1528. [CrossRef] [PubMed]
- 25. Cloern, J.E.; Abreu, P.C.; Carstensen, J.; Chauvaud, L.; Elmgren, R.; Grall, J.; Greening, H.; Johansson, J.O.R.; Kahru, M.; Sherwood, E.T. Human activities and climate variability drive fast-paced change across the world's estuarine–coastal ecosystems. *Glob. Chang. Biol.* **2016**, *22*, 513–529. [CrossRef] [PubMed]
- 26. Fulton, E.A.; Smith, A.D.M.; Smith, D.C.; van Putten, I.E. Human behaviour: The key source of uncertainty in fisheries management. *Fish Fish.* **2011**, *12*, 2–17. [CrossRef]
- 27. Ostrom, E.; Burger, J.; Field, C.B.; Norgaard, R.B.; Policansky, D. Revisiting the commons: Local lessons, global challenges. *Science* **1999**, *284*, 278–282. [CrossRef]
- 28. Earl, P.E.; Potts, J. A Nobel Prize for Governance and Institutions: Oliver Williamson and Elinor Ostrom. *Rev. Political Econ.* **2011**, *23*, 1–24. [CrossRef]
- 29. Lester, S.E.; McLeod, K.L.; Tallis, H.; Ruckelshaus, M.; Halpern, B.S.; Levin, P.S.; Chavez, F.P.; Pomeroy, C.; McCay, B.J.; Costello, C.; et al. Science in support of ecosystem-based management for the US West Coast and beyond. *Biol. Conserv.* **2010**, *143*, 576–587. [CrossRef]
- 30. McLeod, K.L.; Lester, S.E.; Ruckelshaus, M.; Halpern, B.S.; Tallis, H. Scientific relevance cuts both ways: Informing current and future decision-making. *Biol. Conserv.* **2011**, *144*, 1295. [CrossRef]
- Tallis, H.; Levin, P.S.; Ruckelshaus, M.; Lester, S.E.; McLeod, K.L.; Fluharty, D.L.; Halpern, B.S. The many faces of ecosystem-based management: Making the process work today in real places. *Mar. Policy* 2010, 34, 340–348. [CrossRef]
- 32. PAME. Scientific Considerations of How Arctic Marine Protected Area (MPA) Networks May Reduce Negative Effects of Climate Change and Ocean Acidification; Protection of the Arctic Marine Environment: Gothenburg, Sweden, 2017.
- Pascoe, S.; Bustamante, R.; Wilcox, C.; Gibbs, M. Spatial fisheries management: A framework for multi-objective qualitative assessment. *Ocean Coast. Manag.* 2009, 52, 130–138. [CrossRef]
- 34. Mardle, S.; Pascoe, S.; Herrero, I. Management objective importance in fisheries: An evaluation using the analytic hierarchy process (AHP). *Environ. Manag.* 2004, *33*, 1–11. [CrossRef] [PubMed]

- 35. Halpern, B.S.; McLeod, K.L.; Rosenberg, A.A.; Crowder, L.B. Managing for cumulative impacts in ecosystem-based management through ocean zoning. *Ocean Coast. Manag.* **2008**, *51*, 203–211. [CrossRef]
- 36. Nilsson, J.; Fulton, E.; Haward, M.; Johnson, C. Consensus management in Antarctica's high seas–Past success and current challenges. *Mar. Policy* **2016**, *73*, 172–180. [CrossRef]
- 37. Marshall, K.N.; Levin, P.S.; Essington, T.E.; Koehn, L.E.; Anderson, L.G.; Bundy, A.; Carothers, C.; Coleman, F.; Gerber, L.R.; Grabowski, J.H. Ecosystem-Based Fisheries Management for Social–Ecological Systems: Renewing the Focus in the United States with Next Generation Fishery Ecosystem Plans. *Conserv. Lett.* 2018, 11, e12367. [CrossRef]
- 38. Nakatsuka, S. Management strategy evaluation in regional fisheries management organizations—How to promote robust fisheries management in international settings. *Fish. Res.* **2017**, *187*, 127–138. [CrossRef]
- Skern-Mauritzen, M.; Ottersen, G.; Handegard, N.O.; Huse, G.; Dingsør, G.E.; Stenseth, N.C.; Kjesbu, O.S. Ecosystem processes are rarely included in tactical fisheries management. *Fish Fish.* 2015, 17, 165–175. [CrossRef]
- 40. Gianelli, I.; Horta, S.; Martínez, G.; de la Rosa, A.; Defeo, O. Operationalizing an ecosystem approach to small-scale fisheries in developing countries: The case of Uruguay. *Mar. Policy* **2018**, *95*, 180–188. [CrossRef]
- Gullestad, P.; Abotnes, A.M.; Bakke, G.; Skern-Mauritzen, M.; Nedreaas, K.; Søvik, G. Towards ecosystem-based fisheries management in Norway—Practical tools for keeping track of relevant issues and prioritising management efforts. *Mar. Policy* 2017, 77, 104–110. [CrossRef]
- 42. Smith, A.D.M.; Fulton, E.J.; Hobday, A.J.; Smith, D.C.; Shoulder, P. Scientific tools to support the practical implementation of ecosystem-based fisheries management. *ICES J. Mar. Sci.* 2007, *64*, 633–639. [CrossRef]
- Fulton, E.A.; Smith, A.D.; Smith, D.C.; Johnson, P. An integrated approach is needed for ecosystem based fisheries management: Insights from ecosystem-level management strategy evaluation. *PLoS ONE* 2014, 9, e84242. [CrossRef] [PubMed]
- 44. Graham, N.A.; Bellwood, D.R.; Cinner, J.E.; Hughes, T.P.; Norström, A.V.; Nyström, M. Managing resilience to reverse phase shifts in coral reefs. *Front. Ecol. Environ.* **2013**, *11*, 541–548. [CrossRef]
- 45. Levin, P.S.; Möllmann, C. Marine ecosystem regime shifts: Challenges and opportunities for ecosystem-based management. *Philos. Trans. R. Soc. B Biol. Sci.* 2015, *370*, 20130275. [CrossRef]
- 46. Scheffer, M.; Carpenter, S.; Foley, J.A.; Folke, C.; Walker, B. Catastrophic shifts in ecosystems. *Nature* 2001, 413, 591–596. [CrossRef]
- 47. Christensen, V.; Walters, C.J. Trade-offs in ecosystem-scale optimization of fisheries management policies. *Bull. Mar. Sci.* 2004, 74, 549–562.
- IMO. Air Pollution, Energy Efficiency and Greenhouse Gas Emissions. Available online: http://www.imo. org/en/OurWork/Environment/PollutionPrevention/AirPollution/Pages/Default.aspx (accessed on 28 December 2016).
- 49. Nellemann, C.; Hain, S.; Alder, J. In Dead Water: Merging of Climate Change With Pollution, Over-Harvest, and Infestations in the World's Fishing Grounds; United Nations Environment Programme: Arendal, Norway, 2008.
- 50. Bergmann, M.; Gutow, L.; Klages, M. *Marine Anthropogenic Litter*; Springer: Berlin/Heidelberg, Germany, 2015.
- 51. Haward, M. Plastic pollution of the world's seas and oceans as a contemporary challenge in ocean governance. *Nat. Commun.* **2018**, *9*, 667. [CrossRef]
- 52. Gascuel, D.; Coll, M.; Fox, C.; Guénette, S.; Guitton, J.; Kenny, A.; Knittweis, L.; Nielsen, J.R.; Piet, G.; Raid, T. Fishing impact and environmental status in European seas: A diagnosis from stock assessments and ecosystem indicators. *Fish Fish.* **2016**, *17*, 31–55. [CrossRef]
- 53. Plagányi, É.E.; Butterworth, D.S. A critical look at the potential of Ecopath with ecosim to assist in practical fisheries management. *Afr. J. Mar. Sci.* **2004**, *26*, 261–287. [CrossRef]
- 54. ICES. What We Do. 2018. Available online: http://ices.dk/explore-us/what-we-do/Pages/default.aspx (accessed on 23 July 2018).
- Voss, R.; Hoffmann, J.; Llope, M.; Schmidt, J.O.; Möllmann, C.; Quaas, M.F. Political Overfishing: Social-Economic Drivers in TAC Setting Decisions; Kiel University Working Paper; Kiel University: Kiel, Germany, 2016. Available online: https://www.eree.uni-kiel.de/de/Political%20overfishing%2011%20Sep_ Julia.pdf (accessed on 23 July 2018).

- 56. Ballesteros, M.; Chapela, R.; Ramírez-Monsalve, P.; Raakjaer, J.; Hegland, T.J.; Nielsen, K.N.; Laksá, U.; Degnbol, P.; Link, H.e.J. Do not shoot the messenger: ICES advice for an ecosystem approach to fisheries management in the European Union. *ICES J. Mar. Sci.* 2017, *75*, 519–530. [CrossRef]
- 57. Leite, L.; Pita, C. Review of participatory fisheries management arrangements in the European Union. *Mar. tPolicy* **2016**, *74*, 268–278. [CrossRef]
- 58. Elmgren, R.; Blenckner, T.; Andersson, A. Baltic Sea management: Successes and failures. *Ambio* **2015**, *44*, 335–344. [CrossRef] [PubMed]
- 59. Fernandes, P.G.; Ralph, G.M.; Nieto, A.; Criado, M.G.; Vasilakopoulos, P.; Maravelias, C.D.; Cook, R.M.; Pollom, R.A.; Kovačić, M.; Pollard, D. Corrigendum: Coherent assessments of Europe's marine fishes show regional divergence and megafauna loss. *Nat. Ecol. Evol.* **2017**, *1*, 0200. [CrossRef]
- 60. CCAMLR. CCAMLR Symposium 2015; CCAMLR: Santiago, Chile, 2015.
- 61. CCAMLR. Schedule of Conservation Measures in Force 2017/18; CCAMLR: Hobart, Australia, 2017; p. 304.
- 62. CCAMLR. Report of the Thirty-Sixth Meeting of the Commission; CCAMLR: Hobart, Australia, 2017.
- 63. CCAMLR. Report of the Working Group on Fish Stock Assessment; CCAMLR: Hobart, Australia, 2017; p. 96.
- 64. Hanchet, S.; Sainsbury, K.; Butterworth, D.; Darby, C.; Bizikov, V.; Rune Godø, O.; Ichii, T.; Kock, K.-H.; López Abellán, L.; Vacchi, M. CCAMLR's precautionary approach to management focusing on Ross Sea toothfish fishery. *Antarct. Sci.* **2015**, *27*, 333–340. [CrossRef]
- 65. Constable, A.J.; de la Mare, W.K.; Agnew, D.J.; Everson, I.; Miller, D. Managing fisheries to conserve the Antarctic marine ecosystem: Practical implementation of the Convention on the Conservation of Antarctic Marine Living Resources (CCAMLR). *ICES J. Mar. Sci.* **2000**, *57*, *778–791*. [CrossRef]
- 66. Kahneman, D.; Egan, P. *Thinking, Fast and Slow;* Farrar, Straus and Giroux: New York, NY, USA, 2011; Volume 1.
- 67. Ariely, D. Predictably Irrational; HarperCollins: New York, NY, USA, 2008.
- 68. Evans, M.C.; Cvitanovic, C. An introduction to achieving policy impact for early career researchers. *Palgrave Commun.* **2018**, *4*, 88. [CrossRef]
- 69. Browman, H.I.; Stergiou, K.I. Politics and socio-economics of ecosystem-based management of marine resources. *Mar. Ecol. Prog. Ser.* 2005, 300, 241–296. [CrossRef]
- Froese, R.; Proelß, A. Rebuilding fish stocks no later than 2015: Will Europe meet the deadline? *Fish Fish*.
 2010, 11, 194–202. [CrossRef]
- 71. Cooke, S.; Lapointe, N.; Martins, E.; Thiem, J.; Raby, G.; Taylor, M.; Beard, T.; Cowx, I. Failure to engage the public in issues related to inland fishes and fisheries: Strategies for building public and political will to promote meaningful conservationa. *J. Fish Biol.* **2013**, *83*, 997–1018. [CrossRef] [PubMed]
- 72. Charter, M. Greener Marketing: A Responsible Approach to Business; Routledge: London, UK, 2017.
- 73. Lu, Z.-N.; Chen, H.; Hao, Y.; Wang, J.; Song, X.; Mok, T.M. The dynamic relationship between environmental pollution, economic development and public health: Evidence from China. *J. Clean. Prod.* **2017**, *166*, 134–147. [CrossRef]



© 2019 by the authors. Licensee MDPI, Basel, Switzerland. This article is an open access article distributed under the terms and conditions of the Creative Commons Attribution (CC BY) license (http://creativecommons.org/licenses/by/4.0/).