



Weed Flora and Soil Seed Bank Composition as Affected by Tillage System in Three-Year Crop Rotation

Beata Feledyn-Szewczyk ^{1,*}, Janusz Smagacz ¹, Cezary A. Kwiatkowski ², Elżbieta Harasim ² and Andrzej Woźniak ²

- ¹ Department of Systems and Economics of Crop Production, Institute of Soil Science and Plant Cultivation—State Research Institute, Czartoryskich 8 Str., 24-100 Puławy, Poland; smagacz@iung.pulawy.pl
- ² Department of Herbology and Plant Cultivation Techniques, University of Life Sciences, Akademicka 13 Str., 20-950 Lublin, Poland; czarkw@poczta.onet.pl (C.A.K.); elzbieta.harasim@up.lublin.pl (E.H.); andrzej.wozniak@up.lublin.pl (A.W.)
- * Correspondence: bszewczyk@iung.pulawy.pl; Tel.: +48-081-478-6803

Received: 16 April 2020; Accepted: 20 May 2020; Published: 24 May 2020



Abstract: In recent years, there has been an increasing interest around agricultural science and practice in conservation tillage systems that are compatible with sustainable agriculture. The aim of this study was to assess the qualitative and quantitative changes in weed flora and soil seed bank under reduced tillage and no-till (direct sowing) in comparison with traditional ploughing. In the crop rotation: pea/rape—winter wheat—winter wheat the number and dry weight of weeds increased with the simplification of tillage. The seed bank was the largest under direct sowing and about three times smaller in traditional ploughing. Under direct sowing, most weed seeds were accumulated in the top soil layer 0–5 cm, while in the ploughing system most weed seeds occurred in deeper layers: 5–10 and 10–20 cm. In the reduced and no-till systems, a greater percentage of perennial and invasive species, such as *Conyza canadensis* L., was observed. The results show that it is possible to maintain weed infestation in the no-till system at a level that does not significantly affect winter wheat yield and does not pose a threat of perennial and invasive weeds when effective herbicide protection is applied.

Keywords: reduced tillage; no-till; ploughing; winter wheat; weeds; seed bank; invasive weed species

1. Introduction

Weed infestation in a field consists of the above-ground weed community and the seed stock in and on the soil, called the soil seed bank [1]. The soil seed bank is a reservoir in which the depositing of new seeds takes place systematically and the stock of those seeds changes due to various processes. The germination dynamics of weed seeds and their further development and competitiveness against crops depend on complex habitat, environmental and agrotechnical factors [2–4].

One of the most important agrotechnical factors influencing the weed flora of arable fields is the tillage method [5,6]. Contemporary tillage methods can be divided into three basic groups: (1) traditional tillage with the use of a plough, (2) reduced tillage, intended to eliminate the plough and replacing it with other passive or active tools whose primary task is to loosen the topsoil arable layer without turning it over, and (3) no-till system with direct sowing, including precise placement of the seeds in untilled soil with a specialist seed drill [7,8]. Sustainable agriculture promotes a reduction in the intensity of soil tillage treatments and seeks to replace plough cultivation with conservation tillage that does not turn the soil, or even with direct sowing. These treatments are reflected in scientific research although results on the impact of tillage simplifications on the diversity of the segetal flora and on the soil seed bank are inconclusive [9–13].



The stimulating effect of tillage on weed seed germination has been found in previous studies [14,15]. The exception is tillage at night, as daylight is a factor limiting the germination of the seeds of many weed species [16]. However, soil tillage leads to a decrease in the pool of seeds in the soil bank, which is indicated by their smaller amount in tilled soils as compared to untilled ones [17]. Soil tillage affects the dynamics of weed germination by modifying the seeds depth in the soil [16,18]. The literature shows that different tillage methods influence the accumulation and distribution of seeds in the soil profile. In traditional ploughed tillage systems, the seeds are distributed more or less evenly throughout the entire tillage layer, while in reduced systems a large portion of the seeds are concentrated in the surface layer of soil where they find more favourable conditions for germination [16,19,20]. This results in an increase in weed abundance under reduced tillage compared to ploughing, although the results also depend on the crop and weed species involved [15,21,22]. Moreover, the no-till system increases the number of weeds maturing in the stubble that remains after harvest, the seeds of which fall down, germinate and increase infestation [11]. According to other authors, the increase in weed infestation of the crop and soil occurs in the first few years after the introduction of tillage simplifications [23].

The simplification of soil tillage, including zero tillage, entails not only quantitative, but also qualitative changes in the species composition of weed flora and soil seed bank [4,23–26]. Species diversity is most often declining, although some authors have observed an increase in the biodiversity of weed communities under reduced tillage systems [19]. Some authors draw attention to the threats related to the occurrence of troublesome perennial species, mainly *Elymus repens*, and of invasive species under reduced tillage systems [19,20,27].

Two main methods are used to determine the abundance and species composition of seeds in the soil: the direct seed extraction method and the indirect germination method, called "greenhouse method", or "seedling emergence method" [14,28,29]. The indirect method enables an estimation of the number of live seeds able to germinate under favorable conditions. Gross [30] and Cardina and Sparrow [31] evaluated the effectiveness of both methods for an assessment of the soil seed bank. The research carried out by Gross [30] shows that the number of seeds was much higher in samples determined by the direct method and that this was mainly due to the presence of dead seeds. However, if dead and resting seeds are deducted then the results obtained by the direct method were similar to those obtained by the germination method. According to Cardina and Sparrow [31], the germination method is best suited to predict weed emergence because it is most similar to field conditions.

The aim of the undertaken research was to determine qualitative and quantitative changes in weed flora composition and soil seed bank under a reduced tillage system and no-till cultivation and to investigate whether tillage simplifications lead to an increased threat of invasive species.

The research hypothesis was that simplifications in tillage cause an increase in weed infestation of the crop and the soil as well as leading to qualitative changes in the weed community, such as an increase in the number of invasive species.

2. Materials and Methods

2.1. Characteristics of the Experiment with Tillage Systems

The research was conducted in the years 2010–2013 on 9 fields in total with three of these fields being used for each of the tillage systems: direct sowing, reduced tillage and ploughing, in a farm in Rogów, Lubelskie voivodeship, Poland (N: 51°28′, E: 22°4′) (Figures 1 and 2). The experimental site is located in a moderate continental climatic zone. The long-term average annual total precipitation is 598 mm, with a mean air temperature of 8.5 °C (Table 1).

	Direct sowing			Red	Reduced cultivation Plou			lough tilla	ugh tillage	
Growing seasons	Field 1	Field 2	Field 3	Field 4	Field 5	Field 6	Field 7	Field 8	Field 9	
2009/2010	Pea* (2010)	Winter wheat I	Winter wheat II	Pea* (2010)	Winter wheat I	Winter wheat II	Pea* (2010)	Winter wheat I	Winter wheat II	
2010/2011	Winter wheat I	Winter wheat II	Pea (2011)	Winter wheat I	Winter wheat II	Pea (2011)	Winter wheat I	Winter wheat II	Pea (2011)	
2011/2012	Winter wheat II (frozen, replaced by spring wheat)	Winter rape	Winter wheat I (frozen, replaced by spring wheat)	Winter wheat II (frozen, replaced by spring wheat)	Winter rape	Winter wheat I (frozen, replaced by spring wheat)	Winter wheat II (frozen, replaced by spring wheat)	Winter rape	Winter wheat 1 (trozen, replaced by spring wheat)	
2012/2013	Winter rape	Winter wheat I	Winter wheat II	Winter rape	Winter wheat I	Winter wheat II	Winter rape	Winter wheat I	Winter wheat II	

Figure 1. Scheme of the experimental treatment with three tillage systems. * Crops cultivated in the 2009/2010 season are marked in bold.



Figure 2. Winter wheat (I) fields under different tillage systems (fields No. 1, 4 and 7 according to Figure 1, date of sowing: 30 September 2010, date of observation: 16 November 2010).

Table 1. Mean air temperature (°C) and sum of precipitation (mm) in experimental farm in Rogów.

		Temperature (°C)				Precipitation (mm)				
Month	2010/2011	2011/2012	2012/2013	Mean from the Long-Term Period	2010/2011	2011/2012	2012/2013	Mean from the Long-Term Period		
IX	12.0	14.9	14.7	13.2	128.7	3.6	29.2	62.4		
Х	5.5	7.3	8.2	8.6	13.5	28.2	54.8	29.1		
XI	6.5	1.7	4.9	3.3	65.6	2.3	22.2	21.8		
XII	-4.6	1.8	-4.4	0.6	32.2	50.8	3.3	23.1		
Ι	-1.5	-2.7	-3.9	-1.6	27.1	25.3	66.7	40.2		
II	-4.7	-8.3	-0.5	-3.1	20.2	21.3	9.0	20.8		
III	1.7	3.9	-2.6	3.1	13.0	29.6	32.6	35.4		
IV	9.7	9.3	8.5	9.2	30.2	51.8	54.3	35.3		
V	13.4	14.5	15.2	13.9	26.1	66.0	118.8	88.5		
VI	17.7	17.5	18.4	17.3	83.7	110.9	106.7	82.4		
VII	18.7	20.8	18.6	19.1	214.0	34.3	62.5	93.8		
VIII	18.5	18.7	18.7	18.8	46.0	71.4	33.1	65.0		
	Mean temperature—8.5 °C				Sum of pr	ecipitation—	-598 mm			

The fields used in the current experiment were set up in autumn 2002 on loess soil, with the granulometric composition of silt loam, characterized by a pH close to neutral (pH KCl = 6.6), a high

phosphorus content (158.6 mg P kg⁻¹ soil), and a medium potassium level (204.4 mg K kg⁻¹ soil). The average humus content in the soil was 1.63%, and the organic carbon content was 0.94%.

In all of the tillage systems the same three-field crop rotation was applied: pea (2010–2011)/winter rape (2011/2012 and 2012/2013)—winter wheat I—winter wheat II (after winter wheat I). All crops in rotation were cultivated in each year. In January 2012, winter wheat froze out and was replaced by spring wheat. Each field was 1 ha in size and the whole experiment had a total of 9 ha (Figure 1).

2.2. Methods of Soil Treatment in Different Tillage Systems

The selection of cultivating machines and tools was varied and depended on the tillage system. In the plough cultivation, immediately after harvesting the forecrop, a shallow cultivation (stubble) was carried out with a disc harrow to a depth of 5–6 cm in order to stop the evaporation of water from the soil and stimulate the germination of weed seeds and volunteers. Then, before sowing winter plants, plowing was carried out using a reversible plough to a depth of 20 cm. Ploughing for peas was completed in late autumn to a depth of 25–30 cm. Sowing of wheat and rapeseed was carried out in autumn on optimal dates for this region of the country, while peas were sown in spring using a seedbed cultivator (disc harrow + cultivating roller + seeder + seed harrow).

In the reduced tillage system, after plant harvest, post-cultivation was carried out with a rotary cultivator to a depth of 5 cm. This treatment was then repeated after about 3–4 weeks to limit the emergence of weeds and volunteers. Winter crops were sown at optimal dates, while peas were sown in spring using a seedbed cultivator.

In the no-till system, the preparation of the field for sowing was reduced to the use of a herbicide based on glyphosate in order to limit weed infestation, followed by direct sowing of wheat and rapeseed in autumn, and peas in spring with a special seeder for direct sowing.

2.3. Fertilization

The fertilization of crops was not differentiated depending on the tillage system. Immediately after harvesting the forecrop plant and before the post-harvest cultivation, phosphorus, potassium, nitrogen and sulfur fertilization was applied. Top dressing with nitrogen was completed in spring, taking into account the crop requirements, as shown in Table 2.

Growing Seasons	Wheat I and II	Growing Seasons	Pea/Rape	
2009/2010 2010/2011	pre-sowing: phosphorus (P ₂ O ₅)—72, potassium (K ₂ O)–72, nitrogen (NH ₄)–24, S (SO ₃)–27; top dressing with nitrogen	2010	Pea: pre-sowing: phosphorus (P ₂ O ₅)—72; potassium (K ₂ O)—72; nitrogen (NH ₄)—24; S (SO ₃)—27; in spring immediately before sowing pea—N (NH ₄ NO ₃)—20.	
	(NH4NO ₃)–160, including: start of vegetation in spring–70, shooting at the blade–50, heading–40.	2011	Pea: pre-sowing: phosphorus (P ₂ O ₅)—72; potassium (K ₂ O)—72; nitrogen (NH ₄)—24; S (SO ₃)—27; in spring immediately before sowing pea—N (NH ₄ NO ₃)—20.	
2011/2012	winter wheat froze out and was replaced by spring wheat. pre-sowing: phosphorus (P_2O_5)—60, potassium (K_2O)—60, nitrogen (NH_4)—20, S (SO_3)—23.5; top dressing with nitrogen (NH_4NO_3)—160, including: starting vegetation in spring—80, shooting at the blade—50, heading—40.	2011/2012	Winter rape: pre-sowing: phosphorus (P_2O_5) —60; potassium (K_2O) —60; nitrogen (NH_4) —20; S (SO_3) —23.5; top dressing with nitrogen (NH_4NO_3) —160, including: starting vegetation in spring—100, budding phase—60.	
2012/2013	pre-sowing: phosphorus (P ₂ O ₅)—60, potassium (K ₂ O)—60, nitrogen (NH ₄)—20, S (SO ₃)—23.5; top dressing with nitrogen (NH ₄ NO ₃)—140, including: starting vegetation in spring—80, shooting at the blade—60.	2012/2013	Winter rape: pre-sowing: phosphorus (P ₂ O ₅)—60; potassium (K ₂ O)—60; nitrogen (NH ₄)—20; S (SO ₃)—23.5; top dressing with nitrogen (NH ₄ NO ₃)—160, including: starting vegetation in spring—100, budding phase—60.	

Table 2. Mineral fertilization	$(k\sigma ha^{-1})$) for wheat	neas and raneseed
Table 2. Willeral let unzauon	(Kg Ha	j ioi wiieat,	peas and rapeseed.

2.4. Weed Control

In each growing season, intensive chemical control was used to reduce weed infestation of the crops. From 2 to 4 herbicides, including glyphosate, were used on each crop in growing season, the same herbicides in all tillage systems (Table 3).

Growing Seasons	Wheat I and II	Growing Seasons	Pea/Rape
2009/2010	Roundup 360 SL (glyphosate 360 g l^{-1} ; 28.77%)—1 × 3.0 l ha ⁻¹ Lintur 70WG (dicamba 65.9%, triasulfuron 4.1%)—1 × 0, 15 l ha ⁻¹ + Axial 100EC (pinoxaden 100 g l^{-1})—1 × 0.3 l ha ⁻¹	2010	Pea: Barox 460 SL (bentazone 400 g l^{-1} ; MCPA 60 g l^{-1})—1 × 2.5 l ha ⁻¹ Roundup 360 SL (glyphosate 360 g l^{-1} ; 28.77%)—1 × 4.0 l ha ⁻¹ (desiccation of peas)
2010/2011	$\begin{array}{l} \mbox{Roundup Energy 450 SL (glyphosate 450 g l^{-1}; \\ 34.5\%)-1 \times 3.0 l ha^{-1} \\ \mbox{Maraton 375 SC (pendimethalin 250 g l^{-1}; \\ isoproturon 125 g l^{-1})-1 \times 2.5 l ha^{-1} \\ \mbox{Granstar 75 WG (methyl tribenuron 75\%)-1 } \\ 1 \times 15 g ha^{-1} + Starane 250 EC (fluroxypyr 250 g l^{-1}; 24.77\%)-1 \times 0.3 l ha^{-1} \end{array}$	2011	Pea: Basagran 480 SL (bentazone 480 g l^{-1})— 1 × 2.5 l ha ⁻¹ Roundup 360 SL (glyphosate 360 g l^{-1} ; 28.7%)—1 × 4.0 l ha ⁻¹) (desiccation of peas)
2011/2012	Puma Universal 069 EW (fenoxaprop-P-ethyl 69 g l ⁻¹)—1.0 l ha ⁻¹ + Mustang 306 SE (2,4-D 300 g l ⁻¹ , florasulam 6.25 g l ⁻¹)—1 × 0.8 l ha ⁻¹	2011/2012	$ \begin{array}{l} \mbox{Winter rape: Butisan Star 416 SC (metazachlor 333 g l^{-1}; quinmerac 83 g l^{-1}) $$$$$$$$$$$$$$$$$$$$$$$$$$$$$$$$$$$$$
2012/2013	Roundup Energy 450 SL (glyphosate 450 g l ⁻¹ ; 51%)—1 × 3.0 l ha ⁻¹ Axial 100EC ((pinoxaden 100 g l ⁻¹)— 1 × 0.4 l ha ⁻¹ Granstar 75 WG (methyl tribenuron 75%)— 1 × 10 g ha ⁻¹ + Starane 250 EC ((2,4-D 300 g l ⁻¹ , florasulam 6.25 g l ⁻¹)—1 × 0.2 l ha ⁻¹	2012/2013	$ \begin{array}{l} \label{eq:starsess} Winter rape: Roundup 360 SL (glyphosate 360 g l^{-1}; 28.77\%) & -1 \times 4.0 l ha^{-1} \\ Targa Super 05 EC (quizalofop 5\%) & -1 \times 0.7 l ha^{-1}) & -1 \times 0.6 l ha^{-1} \\ Butisan Star 416 SC (metazachlor 333 g l^{-1}; quinmerac 83 g l^{-1} & -1 \times 1.2 l ha^{-1} + Navigator 360 SL (clopyralid 240 g l^{-1} 20.31\%; picloram 80 g l^{-1}, 6.77\%, aminopyralid 40 g l^{-1} 3.38\%) & -1 \times 0.2 l ha^{-1} \end{array} $

Table 3. Herbicides used to reduce weed infestation in wheat, pea and rap	ю.
---	----

2.5. Weed Flora Analysis

Analyses of species composition, number of weeds and air-dried matter of weeds were determined after collection using the weed-picking frame method. The weeds were collected from a frame with dimensions of 0.5×1 m, with five replications in each crop field. To avoid the edge effect, the frames were placed a few meters from the edges of plots.

Tillage effects on weed population composition were assessed in each field from July 2010 to April 2013 (3 growing seasons) on 5 terms:

- 1. before the crop harvest,
- 2. after the crop harvest and soil operations in the plough and reduced tillage systems,
- 3. before sowing of winter wheat, after pre-sowing soil treatment in the plough and reduced tillage systems,
- 4. late autumn, during the tillering stage of winter wheat,
- 5. spring, for winter wheat after the start of the growing season, for spring wheat in the tillering stage.

Plant species were identified according to the method of Rutkowski [32]. Dry matter of weeds and wheat was determined after drying at 40 °C for 7 days.

2.6. Soil Seed Bank Analysis

The seed bank was determined using the "greenhouse method" (seedling emergence method). Soil samples for the evaluation of the soil seed bank were taken in 3 years (2010–2012) from all fields after harvesting the crop, but before the cultivation operations. The soil was collected using a soil cylinder with a diameter of 8 cm, from levels: 0–5 cm, 5–10 cm and 10–20 cm, in 5 repetitions in each field (Figure 3A,B). Soil samples were placed into pots of about 20 cm in diameter that were partly

filled with sand, which served as a drain, and covered with agro-textile (Figure 3C). The pots were placed in a vegetation hall and watered regularly for 11 months. Sprouting weeds were identified by species and counted every 1–2 months. The number of germinating weed seeds (viable seed bank) from the surface of each cylinder (50 cm²) were scaled up to that for 1 m². Weed seed atlases were used for species determination [33].



Figure 3. Method of sampling for the determination of the soil seedbank. (**A**)—soil collection method using a cylinder, (**B**)—soil sample; (**C**)—seedling emergence method to assess the soil seed bank

2.7. Statistical Analyses

2.7.1. Diversity Indicators

The structures of weed communities and soil seed bank were analyzed using diversity indices: Shannon's diversity index: $H' = -\sum Pi \ln Pi [34]$ and Simpson's dominance index: $SI = \sum Pi2 [35]$, where Pi is the probability of species occurrence in the sample. The values of the indicators were calculated using the Multi-Variate Statistical Package (MVSP) 3.1 program, Kovach Computing Services, Anglesey, United Kingdom [36].

2.7.2. Similarity Indices

The qualitative and quantitative Sorensen's similarity indices were used to compare weed flora communities and soil seed banks in the different tillage systems [37]:

Sorensen's qualitative index = $2C/A + B \times 100\%$

where:

A-the number of species in one of the two communities compared,

B-the number of species in the second community compared,

C—the number of common species in the compared communities.

Sorensen's quantitive index = $2 \text{ Nt/Na} + \text{Nb} \times 100\%$

where:

Nt—sum of the smallest numbers of common species in the compared variants, Na—the number of all weeds in one of the compared variants, Nb—the number of all weeds in the second variant compared.

The values of the indicators were calculated using the Multi-Variate Statistical Package (MVSP) 3.1 program, Kovach Computing Services, Anglesey, United Kingdom [36].

2.7.3. Assessment of the Significance of Differences

In order to check the normality of the distributions, the Shapiro–Wilk test was used. The data on weed species richness and abundance did not meet the requirements for parametric tests. Therefore, the nonparametric Kruskal–Wallis test was used for the identification of significant differences between samples at $p \le 0.05$ using Statistica 10 software (StatSoft, Kraków, Poland).

3. Results and Discussion

3.1. Above-Ground Weed Flora in the Different Tillage Systems

The average number of weeds and their dry matter did not differ significantly in the three tillage systems studied, but a tendency of increasing weed infestation in line with tillage simplification was found (Figure 4). The number of weeds (on average from all of the assessments of crops in rotation) in the plough tillage system was 22.2 plants m⁻², under the reduced tillage conditions it was 20% higher, while under direct sowing it was 33% higher. The dry weight of weeds in the plough system was 9.0 g m⁻², while in the reduced tillage system it was higher by 23% and in the no-till system by 28% in comparison to the plough system (Figure 4). The number and weight of weeds observed in all the cultivation systems was low due to intensive herbicide protection, including glyphosate (Table 3), which was very effective in weed control in all compared tillage systems. A higher weed abundance and density under reduced tillage as compared to plough has been confirmed by earlier studies [38–40]. Demjanová et al. [41] indicated that reduced soil tillage in maize was accompanied with significantly higher weed biomass compared to moldboard ploughing. Similarly, in the studies by Woźniak et al. [42] and Vakali et al. [43], a greater weed infestation of spring wheat and barley occurred in no-till and reduced tillage than in conventionally ploughed fields.

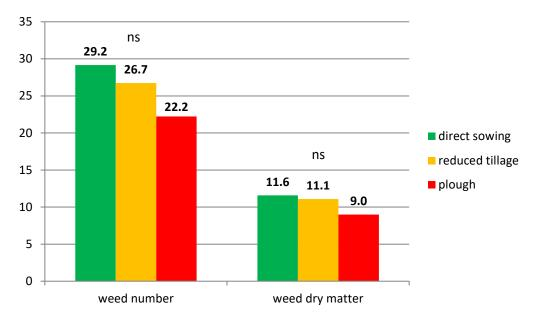
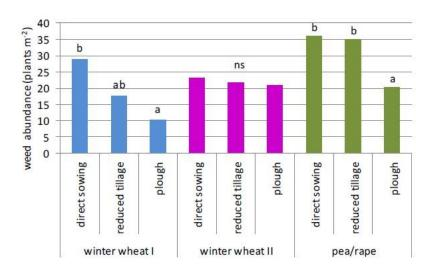


Figure 4. Average number (plants m⁻²) and dry weight of weeds ($g \cdot m^{-2}$) in different tillage systems (average of all assessment terms in 3 growing seasons and crops in rotation); ns—no significant differences according to the Kruskal–Wallis test at $p \le 0.05$. Years × tillage system interaction not significant.

When analysing the weed infestation of individual crops, a significantly higher number and weight of weeds were found in winter wheat (I) under the direct sowing system as compared to the plough system (Figure 5A,B). In the wheat grown after wheat I (wheat II), the differences between tillage systems in the number and weight of weeds were insignificant. Armengot et al. [21] also found that total weed coverage was higher under reduced tillage, although this result was not consistent for different crops. In the study by Woźniak [44], no-plough tillage significantly increased the number and

A

air-dried weight of weeds in winter wheat canopy as compared to ploughed tillage. In the studies by Starczewski and Czarnocki [45], triticale tillage simplifications resulted in a tendency to increase weed infestation, but a significant increase in their fresh and dry weight was only observed on no-till plots. In research of these authors, in the fields where soil tillage simplifications were applied, an increase in weed infestation was observed despite of the use of herbicides, as is the case in this present research.



В

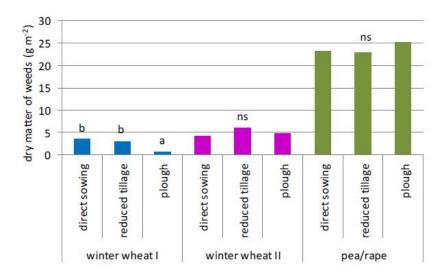


Figure 5. Weed abundance (**A**) and dry matter of weeds (**B**) in crops cultivated in different tillage systems (mean from the years 2010–2013). Within each crop, different letters indicate significant differences between tillage systems according to the Kruskal–Wallis test at $p \le 0.05$; ns—no significant differences. Years × tillage system interaction not significant.

Examples of the dynamics of weed infestation of winter wheat I (spring wheat in 2012) at different research dates and tillage systems are presented in Figure 6A,C. These tendencies were not constant, and various dependencies on weed abundance in the different tillage systems were found in particular study dates and years. In the first year of the study (2010/2011) the plough tillage system was characterized by the lowest number of weeds (Figure 6A), while in the last term of analysis (2012/2013) it was the highest

(Figure 6C). The large number of weeds at the last term in the 2011/2012 season was associated with the poor wintering of winter wheat and low crop competitiveness (Figure 6B).

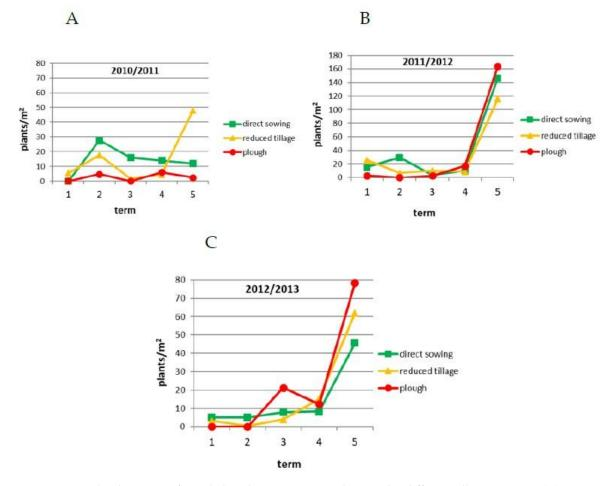


Figure 6. The dynamics of weed abundance in winter wheat under different tillage systems. (**A**)—2010/2011 season; (**B**)—2011/2012 season; (**C**)—2012/2013 season. Terms of weed flora assessment: 1—before the crop harvest, 2—after the crop harvest and soil operations in the plough and reduced tillage systems, 3—before sowing of winter wheat, 4—late autumn, 5—spring.

Analyses of weed flora biodiversity occurring in crops grown under different tillage systems showed a similar number of species (38–40), but differences in species composition occurred (Table 5). In the plough system the dominant species were *Fallopia convolvulus* and *Galeopsis tetrahit*, while under reduced tillage they were: *Fallopia convolvulus* and *Viola arvensis* (Tables 4 and 5). Plough cultivation was accompanied by a larger number of *Stellaria media*, *Thlaspi arvense*, *Sinapis arvensis*, *Anthemis arvensis* and *Brassica napus* volunteers than in the other systems.

In crops sown directly, there was a larger number of *Galium aparine*, *Veronica persica*, *Capsella bursa-pastoris*, *Lamium purpureum*, *Echinochloa crus-galli* and *Setaria glauca* than in the other cultivation systems (Tables 4 and 5). There was also a higher occurrence of perennial species: *Equisetum arvense*, *Plantago major* and *Sonchus arvensis* in comparison to the traditional ploughing. Only in the direct sowing system were *Sonchus oleraceus*, *Melandium album* and *Anagallis arvensis* found, while only in the plough system were *Polygonum persicaria*, *Rumex obtusifolius*, *Lapsana communis* and *Arctium lappa* found. Cardina et al.'s [11] study confirmed that, in no-tillage plots, the density of *Veronica* sp. was higher compared to moldboard plough plots.

Reduced cultivation was characterised by a higher occurrence of *Fallopia convolvulus*, *Viola arvensis*, *Chenopodium album*, *Fumaria officinalis*, *Tripleurospermum inodorum*, *Descurainia sophia*,

Apera spica-venti, Galinsoga parviflora, Consolida regalis and the exclusive occurrence of *Veronica hederifolia, Raphanus raphanistrum* and *Senecio vulgaris* (Tables 4 and 5). Similarly, Clements et al. [46] found that *Chenopodium album* dominated the aboveground weed population in chisel ploughing in comparison with moldboard ploughing and no-till.

Invasive alien weed species (IAS), which pose a threat to the biodiversity and the economy or human health, were more numerous in the reduced tillage systems compared to ploughing (Table 5). Most species belonged to the lowest invasiveness category (I) according to Tokarska-Guzik et al. [47]. It is worth emphasizing that, despite the greater number of invasive weeds in reduced and no-till systems, the number of weeds was not large (5.5 plants m⁻² in total in no-till system and 2.1 plants m⁻² in reduced tillage vs. 0.4 plants m⁻² in plough system) (Table 5), due to effective chemical control using herbicides (Table 3). Other authors also draw attention to the risks associated with the presence of invasive species in reduced tillage systems [13]. In the research of Woźniak [44], the replacement of ploughing with harrowing caused an increase of two dominating species in the weed population: *Echinochloa crus-galli* and *Viola arvensis*.

Weed biodiversity as measured by Shannon's index was the highest under reduced tillage—2.56, due to the most even share of weed species in the community (Table 5). The direct sowing system was characterized by the lowest value of the Shannon's diversity index—2.28 and a high value of the Simpson's dominance index—0.15, due to the domination of two species: *Galium aparine* and *Fallopia convolvulus*. Travlos et al.'s [13] review states that conservation tillage systems seem to be associated with higher weed richness and diversity, as the elimination of ploughing creates more enhancing conditions for some weed species. However, they found some cases where reduced tillage systems led to less diverse weed communities compared to more intensive tillage systems due to the domination of some weed species.

According to Legere et al. [27], the tillage method has little impact on weed diversity as expressed by diversity indices, but plays a key role in shaping the species composition of the weed community. Similarly, Sans et al. [48], in their research on tillage systems under the conditions of organic farming, did not find significant differences in Shannon's diversity index values for weed communities in cereal crops, but observed a significantly higher degree of weed coverage in the reduced tillage system compared to the plough system. Plaza et al. [12], based on a 23-year long experiment, found that no large differences between tillage systems had arisen that was related to weed diversity. They only found that no-till appeared to support more species than the two other tillage systems. In addition, their species richness and Shannon diversity index varied greatly through the years in all the tillage systems. This indicates that research on weed diversity and changes as a result of different tillage methods should be carried out over many years, as too short a period of observation may lead to the divergent results that can be found in the literature. This was confirmed by Woźniak [44], who found that Shannon's diversity index values for weed species composition in winter wheat were similar for different tillage systems and more diverse between study years.

Species	Direct Sowing	Reduced Tillage	Plough		
Dominant	Galium aparine L Fallopia convolvulus (L.) Á. Löve Veronica persica Poir. Capsella bursa-pastoris (L.) Medik	Fallopia convolvulus (L.) Á. Löve Viola arvensis Murray	Fallopia convolvulus (L.) Á. Löve Galeopsis tetrahit L.		
Occurring more abundantly than in other tillage systems	Lamium purpureum L. Geranium pussillum Burm. F. ex L. Echinochloa crus-galli (L.) P. Beauv. Setaria glauca (L.) P. Beauv. Equisetum arvense L. Plantago major L. Sonchus arvensis L.	Chenopodium album L. Fumaria officinalis L. Tripleurospermum inodorum (L.) Schultz-Bip. Descurainia sophia (L.) Webb ex Prantl Apera spica-venti L. Galinsoga parviflora Cav Consolida regalis S.F. Gray	Stellaria media (L.) Vill. Thlaspi arvense L. Sinapis arvensis L. Anthemis arvensis L. Brassica napus L. volunteers		
Occurring only in a given tillage system (characteristic or incidental species)	Sonchus oleraceus L. Melandrium album (Mill.) GarckeAnagallis arvensis L.	Veronica hederifolia L. Raphanus raphanistrum L.	Polygonum persicaria L. Rumex obtusifolius L. Lapsana communis L. Arctium lappa L.		

 Table 4. Dominant and characteristic species in weed communities under different tillage systems.

Table 5. Species composition and number of weeds (plants m^{-2}) in different tillage systems (on averagefor rotation and study years 2010–2013).

	Weed Species	A/P *		Tillage System		Maar	
	weed species	AJI	Direct Sowing	Reduced Tillage	Plough	_ Mean	
1.	Fallopia convolvulus (L.) Á. Löve	А	5.70	8.90	7.73	7.443	
2.	Viola arvensis Murray	А	3.80	4.25	3.83	3.960	
3.	Galium aparine L.	А	6.14	2.60	1.48	3.406	
4.	Galeopsis tetrahit L.	A	1.50	2.26	4.03	2.597	
5.	Veronica persica Poir. ^I	A	4.85 ^I	1.10 ^I	0.10 ^I	2.011	
6.	Chenopodium album L.	A	0.84	3.05	0.78	1.555	
7.	Capsella bursa-pastoris (L.) Medik	A	2.74	0.42	0.50	1.219	
8.	Stellaria media (L.) Vill.	A	0.35	0.42	0.73	0.496	
o. 9.	Fumaria officinalis L.	A	0.36	0.53	0.75	0.49	
9. 10.	Tripleurospermum inodorum (L.)	A	0.36	0.63	0.45	0.44	
	Schultz-Bip.						
11.	Brassica napus L.	А	0.04	0.06	0.70	0.262	
12.	Descurainia sophia (L.) Webb ex Prantl	Α	0.31	0.37	0.08	0.25	
13.	Apera spica-venti L.	А	0.18	0.43	0.13	0.244	
14.	Galinsoga parviflora Cav. ^I	А	0.01 ^I	0.63 ^I	0.00 ^I	0.211	
15.	Thlaspi arvense L.	А	0.18	0.06	0.31	0.183	
16.	Erigeron annuus L. ^{II}	А	0.14 II	0.19 ^{II}	0.19 ^{II}	0.175	
17.	Lamium purpureum L.	А	0.38	0.06	0.02	0.15	
18.	Echinochloa crus-galli (L.) P. Beauv. ^I	А	0.28 ^I	0.05^{I}	0.11 ^I	0.144	
19.	Geranium pussillum Burm. F. ex L.	A	0.35	0.04	0.00	0.12	
20.	Polygonum aviculare L.	A	0.04	0.13	0.05	0.07	
20.	Equisetum arvense L.	P	0.19	0.02	0.01	0.07	
21.	Setaria glauca (L.) P. Beauv. ^I	A	0.16 ^I	0.02 I	0.01 I	0.064	
	8						
23.	Consolida regalis S.F. Gray	A	0.03	0.16	0.01	0.06	
24.	Sinapis arvensis L.	А	0.00	0.07	0.12	0.06	
25.	Euphorbia helioscopia L.	A	0.16	0.00	0.01	0.05	
26.	Avena fatua L. ^I	A	0.01 ^I	0.08 ^I	0.01 ^I	0.033	
27.	Convolvulus arvensis L.	Р	0.03	0.05	0.02	0.03	
28.	Sonchus arvensis L.	Р	0.05	0.01	0.03	0.02	
29.	Paphaver rhoeas L.	Α	0.06	0.01	0.02	0.02	
30.	Polygonum persicaria L.	Α	0.00	0.00	0.08	0.02	
31.	Cirsium arvense (L.) Scop.	Р	0.00	0.04	0.03	0.02	
32.	Plantago major L.	Р	0.04	0.02	0.00	0.01	
33.	Anthemis arvensis L.	А	0.01	0.00	0.05	0.01	
34.	Erodium cicutarium (L.) L'Her	А	0.01	0.05	0.00	0.01	
35.	Mercurialis annua L.	А	0.01	0.00	0.05	0.01	
36.	Centaurea cyanus L.	А	0.00	0.01	0.03	0.01	
37.	Lamium amplexicaule L.	А	0.00	0.02	0.02	0.01	
38.	Taraxacum officinale Weber	Р	0.01	0.01	0.01	0.008	
39.	Gnaphalium uliginosum L.	A	0.01	0.00	0.02	0.00	
40.	Poa annua L.	A	0.02	0.00	0.01	0.00	
40. 41.	Plantago lanceolata L.	P	0.00	0.00	0.01	0.00	
41.	Anagallis arvensis L.	A	0.00	0.00	0.01	0.00	
42. 43.	Veronica hederifolia L.	A	0.02	0.02	0.00	0.00	
43. 44.	-	A					
	Raphanus raphanistrum L.		0.00	0.02	0.00	0.00	
45.	Senecio vulgaris L.	A	0.01	0.01	0.00	0.00	
46.	Rumex obtusifolius L.	P	0.00	0.00	0.02	0.00	
47.	Melandrium album (Mill.) Garcke	А	0.01	0.00	0.00	0.00	
48.	Lapsana communis L.	A	0.00	0.00	0.01	0.00	
49.	Arctium lappa L.	Α	0.00	0.00	0.01	0.00	
50.	Sonchus oleraceus L.	А	0.01	0.00	0.00	0.003	
um			29.17	26.73	22.22	26.04	
otal nur	mber of species		39	38	40	50	
hannon	's diversity index (H')		2.28	2.56	2.35	2.58	
impson	's dominance index (SI)		0.15	0.11	0.15	0.11	

* A—annual or biennial; P—perennial. ^{I–IV} invasive species, category of invasiveness from I (the lowest invasiveness) to IV (the highest invasiveness) according to Tokarska-Guzik et al. [47].

The share of perennial species in the weed community in the no-tillage system was about two times higher than in the plough and reduced tillage systems (Figure 7). However, the high level of agricultural culture and the use of herbicides, especially glyphosate, prevented the excessive occurrence of perennial weeds, also in the no-till system. This has also been confirmed by other authors [49]. According to some authors, tillage simplification promotes an increase in perennial weeds in the field, mainly *Elymus repens* [19,50]. Starczewski and Czarnocki [45] found that, under a cultivation reduction system

for winter triticale, perennial weeds were a major problem, while traditional ploughing effectively eliminated them. Bilalis et al. [25] found that three annual species prevailed in the conventional and minimum tillage systems, while one perennial species prevailed in the no-tillage system. Not using glyphosate in the no-tillage system leads to an increase in the abundance of perennial weeds, especially *Cirsium arvense, Elymus repens* and *Convolvulus arvensis* [51].

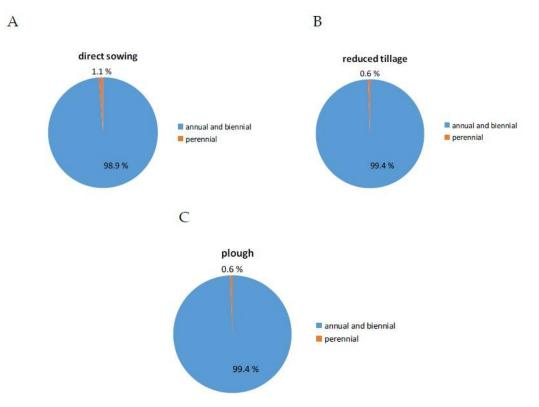


Figure 7. Percentage of annual/biennial and perennial species in the total density of weed communities under different tillage systems.

The comparison of weed communities occurring in plants grown under different tillage systems showed that there was a bigger qualitative than quantitative similarity, i.e., a bigger similarity in species composition than in the number of common species (Table 6), which is also confirmed by the results of Zanin et al. [24] and Duer and Feledyn-Szewczyk [52]. Sorensen's qualitative and quantitative similarity indices showed that weed communities in the direct sowing and ploughing systems were the least similar.

Table 6. Sorensen's qualitative and quantitative similarity indices for weed communities in different tillage systems.

	So	rensen's Qualitative	Similarity Indices (%)	
Sorensen's Quantitative		Direct Sowing	Reduced Tillage	Plough
Similarity Index (%)	Direct sowing	-	81	79
	Reduced tillage	55	-	80
	Plough	42	63	-

3.2. Soil Seed Bank in Different Soil Tillage Systems

The number of weed seeds was dependent on the tillage system and soil layer. The average number of weed seeds in the 0–20 cm soil layer was significantly the highest under the no-till system (6518 seeds m^{-2}) and over 3 times lower in the fields where traditional ploughing was performed

(2080 seeds m⁻²) (Figure 8). In Vanasse and Leroux's [53] study, ridge-tilled fields had a larger soil seedbank (2992 seeds m⁻²) than moldboard-plowed fields (1481 seeds m⁻²) in the top 15 cm layer. They explained that the results were due to the larger perennial seedbank in reduced tillage fields at both the 0–5 cm and 5–15 cm depths.

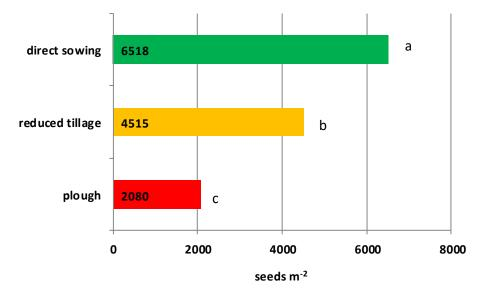


Figure 8. Seed number in 0–20 cm soil layer in different tillage systems (mean from crop rotation and years 2010–2012). Different letters indicate significant differences between tillage systems according to the Kruskal–Wallis test at $p \le 0.05$.

The vertical distribution of weed seeds in the soil depended on the tillage system. In fields where the soil profile was not affected by tillage (direct sowing), the vast majority of seeds were at a depth of up to 5 cm and their number decreased rapidly in line with the depth (Figures 9 and 10). The distribution of seeds in the soil profile of the ploughing system was reversed, where as a result of soil inversion, a large part of the seeds from the soil surface was moved to the layers 5–10 and 10–20 cm. In the fields where simplified tillage was applied, the seed distribution was variable. Reduced tillage caused an increase in the number of diasporas in the 0–10 cm layer and a decrease in the number of weed seeds in the deeper soil layer (10–20 cm). Piskier and Sekutowski [54] found that in corn cultivation, the highest weed seeds number were recorded in the soil samples collected from the 0–5 cm soil layer in both the no-tillage and reduced tillage systems. In conventional tillage (plough) they noted that weed seeds were more evenly distributed throughout all of the 0–20 cm soil layer. This is in line with the results of Clements et al. [46], who found that more than 60% of the weed seedbank was concentrated in the upper 5 cm of soil in chisel plow and no-till systems. They additionally found that the seedbank of the moldboard plough system was more uniformly distributed over depth, but, contrary to our results, was larger than in the other systems.

In all tillage systems, a decrease in the weed seed stock was found in subsequent years of the study, with the most significant decrease being in the direct sowing system and the smallest decrease being in the plough system (Figure 11). This is probably the result of intensive chemical weed control for years, including glyphosate, as presented in Table 3, which caused decrease in seeds reservoir. In Fracchiolla et al.'s study [26], the seed bank was clearly impoverished after the long-term applications of preemergence herbicides, both in terms of richness and of diversity.

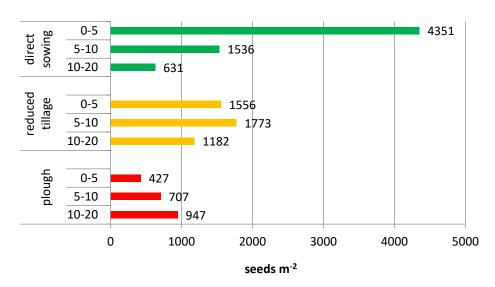


Figure 9. Seed number in three soil layers: 0–5, 5–10, 10–20 cm in different tillage systems (mean from crop rotations and years 2010–2012).




Figure 10. Weed seedling emergence from the soil layer 0-5 cm in different tillage systems. (A)—direct sowing, (B)—reduced tillage, (C)—plough.

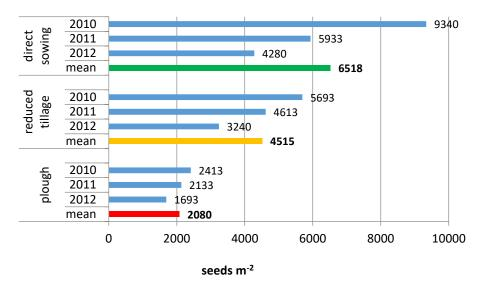


Figure 11. Seed number in the soil layer 0–20 cm in different tillage systems and years.

The greatest diversity of species during the three years of research was noted in the seed bank under direct sowing (30 species in total), which could also be associated with a much higher number of seeds occurring in the 0–20 cm layer compared to the other systems (Table 7). A similar number of weed seed species (29) was found in the seedbank of fields where simplified tillage was applied, while the smallest number was recorded in the plough system (22 species).

Table 7. Species composition and number of weed seeds (seeds m^{-2}) in the soil layer 0–20 cm in	
different tillage systems (average for the years of research and crops in rotation).	

	Weed Species	A/P *		Tillage System		Mean	
	ficcu species	191	Direct Sowing	Reduced Tillage	Plough		
1.	Viola arvensis Murray	А	1160.0	1631.1	342.2	1044.4	
2.	Apera spica-venti L.	А	1340.0	720.0	217.8	759.3	
3.	Capsella bursa-pastoris (L.) Medik	А	1822.2	97.8	208.9	709.6	
4.	Veronica persica Poir. ^I	А	942.2 ^I	293.3 ^I	31.1 ^I	422.2 ^I	
5.	Chenopodium album L.	А	173.3	444.4	208.9	275.6	
6.	Fallopia convolvulus (L.) Á. Löve	А	102.2	368.9	226.7	232.6	
7.	Tripleurospermum inodorum (L.) Schultz-Bip.	А	204.4	164.4	328.9	232.6	
8.	Fumaria officinalis L.	А	351.1	115.6	31.1	165.9	
9.	Galeopsis tetrahit L.	А	40.0	195.6	142.2	125.9	
10.	Stellaria media (L.) Vill.	A	115.6	142.2	115.6	124.4	
11.	Thlaspi arvense L.	А	13.3	8.9	128.9	50.4	
12.	Galium aparine L.	А	44.4	75.6	26.7	48.9	
13.	Consolida regalis S.F. Gray	А	26.7	97.8	0.0	41.5	
14.	<i>Conyza canadensis</i> (L.) Cronquist ^{IV}	А	31.1 ^{IV}	35.6 ^{IV}	22.2 ^{IV}	29.6 ^{IV}	
15.	Echinochloa crus-galli (L.) P. Beaur. ^I	А	8.9 ^I	26.7 ^I	4.4 I	13.3 ^I	
16.	Gnaphalium uliginosum L.	А	4.4	17.8	13.3	11.9	
17.	Sonchus arvensis L.	Р	22.2	8.9	0.0	10.4	
18.	Plantago major L.	Р	17.8	8.9	4.4	10.4	
19.	Paphaver rhoeas L.	А	13.3	4.4	4.4	7.4	
20.	Descurainia sophia (L.) Webb ex Prantl	А	13.3	4.4	0.0	5.9	
21.	Cirsium arvense (L.) Scop.	Р	8.9	8.9	0.0	5.9	
22.	Erodium cicutarium (L.) L'Her	А	8.9	4.4	4.4	5.9	
23.	Lamium amplexicaule L.	А	8.9	0.0	4.4	4.4	
24.	Brassica napus L.	А	0.0	8.9	4.4	4.4	
25.	Spergula arvensis L.	А	8.9	4.4	0.0	4.4	
26.	Taraxacum officinale Weber	Р	0.0	8.9	0.0	3.0	
27.	Myosotis arvensis (L.) Hill	А	0.0	4.4	4.4	3.0	
28.	Amaranthus retroflexus L. ^I	А	8.9 ^I	0.0 ^I	0.0 I	3.0 ^I	
29.	Lapsana communis L.	А	4.4	0.0	4.4	3.0	
30.	Sinapis arvensis L.	А	8.9	0.0	0.0	3.0	
31.	Veronica arvensis L.	А	0.0	4.4	0.0	1.5	
32.	Geranium pussillum Burm. F. ex L.	А	4.4	0.0	0.0	1.5	
33.	Melandrium album (Mill.) Garcke	А	4.4	0.0	0.0	1.5	
34.	Galinsoga parviflora Cav. ^I	А	4.4 ^I	0.0 ^I	0.0 ^I	1.5^{I}	
35.	Plantago lanceolata L.	Р	0.0	4.4	0.0	1.5	
36.	Euphorbia helioscopia L.	А	0.0	4.4	0.0	1.5	
Bum			6518	4515	2080	4371	
	number of species		30	29	22	36	
Shanı	non's diversity index (H')		2.04	2.18	2.41	2.32	
Simp	son's dominance index (SI)		0.18	0.18	0.11	0.14	

* A—annual or biennial; P—perennial. ^{I-IV} invasive species, category of invasiveness from I (the lowest invasiveness) to IV (the highest invasiveness) according to Tokarska-Guzik et al. [47].

Despite the highest number of weed seed species being in the no-till system, the weed seed pool was characterized by a low value of Shannon's diversity index (2.04) and a high value of Simpson's domination index (0.18), indicating the dominance of particular weed species: *Capsella bursa-pastoris, Apera spica venti, Viola arvensis* and *Veronica persica* (Table 7). The results of Conn's [38] research confirm the high abundance of common, annual weed species with small seeds, such as *Apera spica-venti, Viola arvensis, Capsella bursa pastoris,* and *Veronica persica* under reduced tillage and direct sowing systems. A larger number of *Apera spica-venti* and *Viola arvensis* in the reduced tillage system compared to the traditional one was also observed by Sekutowski and Smagacz [24], whereas Krawczyk et al. [55] observed a decreasing number of these two species along with tillage simplifications.

In our study, the share of weed seeds in the soil in the plough system was the most evenly distributed and it is difficult to indicate dominant species, as evidenced by the high value of Shannon's diversity index (2.4) and the low value of Simpson's dominance index (0.11). Diversity indices used by Cardina et al. [15] and Borin et al. [56], comparing the structure of the soil seed bank under traditional and simplified tillage, showed that an increase in the frequency of tillage operations resulted in a decrease in species diversity of weed seeds. Sekutowski and Smagacz [23] pointed out the lower

values of Shannon's diversity index and the higher values of Simpson's dominance index for the aboveground weed flora and soil seed bank in reduced tillage systems compared to the plough system. Feldman et al. [9] found a bigger species diversity in the soil seed bank of systems that cause less soil disturbance, i.e., in the reduced and zero tillage systems. Cardina et al. [11], on the basis of 35 years of research, concluded that the amount of seeds in the soil is more affected by crop rotations than by tillage methods (plough, simplified, or no-till). The authors also demonstrated a significant interaction of crop rotations and tillage system.

Some studies have revealed a direct correlation between the presence of specific weed species and the tillage system [3]. In our research, under the reduced and no-till systems, there was a higher percentage of seeds of invasive species in the soil, such as: *Veronica persica, Conyza canadensis, Echinochloa crus-galli, Amaranthus retroflexus* and *Galinsoga parviflora* (Table 7), although the latter two species occurred only in the no-till system. Similar to above-ground weed flora, most invasive species in soil seed bank belonged to the lowest (I) category of invasiveness [45]. Only *Conyza canadensis* represented the species of the highest invasiveness (IV category). Fracchoiolla et al. [26] also observed that seed bank of *Conyza canadensis* was higher in reduced tillage plots in comparison with conventional tillage fields. The study carried out by Sheley et al. [57] showed that invasive weeds are inclined to recover rapidly when tillage is interrupted. Shifts in plant communities are usually described or quantified by means of the various existing abundance and diversity indices.

Under the reduced and no-till systems there was a higher number of seeds of perennial species: *Sonchus arvensis, Plantago major* and *Descurainia sophia*, which is considered a ruderal species [58]. Similarly, in the study of Thomas et al. [59], perennial species such as *Sonchus arvensis* and *Cirsium arvense* were associated with reduced and no-till systems, while annual species were associated with a wider range of tillage systems.

The depth at which the seeds are placed in the soil is a factor that indirectly influences their germination capacity, since this involves differences in temperature, oxygen and light, i.e., the intensity of the factors directly affecting the germination process. Particularly sensitive to depth are fine-size seeds, for example, *Stellaria media*, which germinate best from a depth of 0.6 cm to 1.2 cm [33]. The seeds of *Descurainia sophia* germinate both in light and in the dark, although the access of light stimulates this process. The germination capacity of *Descurainia sophia* and *Apera spica-venti* seeds depends significantly on the sowing depth and they germinate the best from the soil surface [58]. The most numerous emergences of *Echinochloa crus-galli* were recorded when the seeds were placed at a depth of 1.5 to 3.0 cm [58]. Grundy et al. [60] observed that chamomile weeds, *Stellaria media, Veronica persica, Veronica arvensis* and *Polygonum aviculare* responded with a deterioration of germination capacity according to increasing soil depth, while *Chenopodium album* germinated less from the soil surface. *Galeopsis tetrahit* and *Thlaspi arvense* germinate 50% more when exposed to light, hence the higher amount of these weed seeds germinating in the ploughed and reduced tillage systems compared to the direct sowing system were observed.

The soil seed banks in the tested tillage systems were similar in terms of species composition, as indicated by similar values of the qualitative Sorensen's similarity index (77–78) (Table 8). Similar to the aboveground flora, the qualitative similarity of the seed stock in soil was higher than the quantitative similarity (Tables 6 and 8). Bigger differences between the tillage systems occurred in the values of the quantitative similarity index (36–57). The least similar were the seed banks in the plough system and direct sowing, similarly as for the aboveground weed flora (Tables 6 and 8).

The results show that the consequence of the application of tillage simplifications is an increase in the number of seeds in the top layer of soil, which leads to an increase in the weed population in the crop canopy. Moreover, tillage reduction leads to an increase in the abundance of perennial and invasive weed species. Maintaining weed infestation at a level that does not significantly affect winter wheat yields (below 50 plants m⁻² and 50 g m⁻² of weed dry matter) is possible with adequately effective herbicide protection. Under effective weed control, an increase in the number of seeds in the topsoil does not adversely affect the competition between weed and crop. Dorado et al.'s [61] results also confirm the necessity of spring weed control in winter cereals when a no-till system is used. A comparison between moldboard and chisel ploughing presented by Ball [62] indicated that weed seeds of predominant species were more prevalent near the soil surface after chisel ploughing. They note that the number of predominant annual weed seed over the three-year period increased more rapidly in the seedbank after chisel ploughing compared to moldboard ploughing and that required effective weed control to produce a decline in the seedbank number. The complete soil cleansing of all weed seeds is not possible due to the complex nature of dormancy and its interaction with environmental factors, although it is possible to reduce the number significantly under the influence of agrotechnical treatments and by a reduction in the supply of new seeds [16]. Attempts are being made to manipulate the dynamics of seed dormancy [1,24,63]. There is ongoing research for methods to interrupt seed dormancy, for example by applying chemical germination stimulants to the soil in order to later effectively destroy all the weeds at the same time [64]. According to Travlos et al. [13], further research is essential in order to understand the complex relationships of weed species and how they are affected by different tillage systems.

Table 8. Sorensen's qualitative and quantitative similarity indices for soil seed bank communities in
different tillage systems.

	Sorensen's Qualitative Similarity Index (%)			
Sorensen's Quantitative Similarity Index (%)		Direct sowing	Reduced tillage	Plough
	Direct sowing	-	78	77
	Reduced tillage	57	-	78
	Plough	36	51	-

4. Conclusions

Weed infestation of wheat and pea/rape fields increased with the simplification of tillage. The seed bank was the largest under direct sowing, and was about three times smaller in traditional ploughing. Under direct sowing, most weed seeds were accumulated in the top soil layer 0–5 cm, while in the ploughing system most weed seeds occurred in deeper layers: 5–10 and 10–20 cm. In the systems of reduced and no-till, a greater share of invasive species was observed, e.g., *Veronica persica, Galinsoga parviflora, Echinochloa crus-galli, Setaria glauca* (above-ground weed flora), *Conyza canadensis, Galinsoga parviflora, Amarantus retroflexus* (weed seed bank) and perennial species, mainly *Sonchus arvensis* L. and *Plantago major* L. The lowest similarity was found between weed communities and soil seed bank in the direct sowing and ploughing system. We conclude that maintaining weed infestation at a level that does not significantly affect winter wheat yields yet eliminates the risk of perennial and invasive weeds in the no-till system is possible with adequate effective herbicide protection. Weed management programs must take this information into account.

Author Contributions: Conceptualization, J.S. and B.F.-S.; methodology, B.F.-S.; validation, C.A.K., E.H. and A.W.; investigation, B.F.-S. and J.S.; data curation, B.F.-S.; writing—original draft preparation, B.F.-S. and J.S.; writing—review and editing, B.F.-S., C.A.K., E.H. and A.W.; visualization, B.F.-S., E.H.; supervision, J.S. and B.F.-S.; project administration, J.S.; funding acquisition, J.S. All authors have read and agreed to the published version of the manuscript.

Funding: The study was carried out under the project "Development of a soil cultivation system for sustainable agriculture" WND-POIG.01.03.01-00-042/09. The publication was prepared under the multi-annual program of IUNG-PIB, Task No 2.1. (2016-2020).

Acknowledgments: The authors thank Adam Berbeć, Ewa Markowska-Strzemska, and Marek Woźniak for their technical support while conducting the experiments and assessments.

Conflicts of Interest: The authors declare no conflict of interest. The funders had no role in the design of the study; in the collection, analyses, or interpretation of data; in the writing of the manuscript; or in the decision to publish the results.

References

- 1. Radosevich, S.; Holt, J.; Ghersa, C. *Weed Ecology: Implications for Management*; John Wiley&Sons, Inc.: Hoboken, NJ, USA, 1997.
- 2. Patterson, D.T. Effects of environmental stress on weed/crop interactions. Weed Sci. 1995, 43, 483–490. [CrossRef]
- 3. Buhler, D.D.; Kohler, K.A.; Thompson, R.L. Weed seed bank dynamics during a five-year crop rotation. *Weed Technol.* **2001**, *15*, 170–176. [CrossRef]
- 4. Fracchiolla, M.; Terzi, M.; Frabboni, L.; Caramia, D.; Lasorella, C.; De Giorgio, D.; Montemurro, P.; Cazzato, E. Influence of different soil management practices on ground-flora vegetation in an almond orchard. *Renew. Agric. Food Syst.* 2015. [CrossRef]
- 5. Wilson, R.G. *Biology of Weed Seeds in the Soil. W: Weed Management in Agroecosystems: Ecological Approaches;* Altieri, M.A., Liebman, M., Eds.; CRC Press, Inc.: Boca Raton, FL, USA, 1988; Volume 3, pp. 25–39.
- 6. Sekutowski, T.; Smagacz, J. Share of anthropophytes in the crop sequence: Winter wheat—Maize—Spring wheat depending on tillage system. *Acta Agrobot.* **2014**, *67*, 117–122. [CrossRef]
- Koller, K. "Techniques of Soil Tillage," in Soil Tillage in Agroecosystems; Titi, A.E., Ed.; CRC Press: Boca Raton, FL, USA, 2003; pp. 1–25.
- 8. Smagacz, J. Conservation Soil Tillage—Tendencies and Importance in Contemporary Agriculture. Monografie i Rozprawy Naukowe; IUNG-PIB Puławy: Puławy, Poland, 2018; Volume 59, p. 126. (In Polish)
- 9. Feldman, S.R.; Torres, C.A.; Lewis, P. The effect of different tillage systems on the composition of the seedbank. *Weed Res.* **1997**, *37*, 71–76. [CrossRef]
- Stevenson, F.C.; Legere, A.; Simard, R.R.; Angers, D.A.; Pageau, D.; Lafond, J. Weed species diversity in spring barley varies with crop rotation and tillage, but not with nutrient source. *Weed Sci.* 1997, 45, 798–806.
 [CrossRef]
- 11. Cardina, J.; Herms, C.P.; Doohan, D.J. Crop rotation and tillage system effects on weed seedbanks. *Weed Sci.* **2002**, *50*, 448–460. [CrossRef]
- 12. Plaza, E.H.; Kozak, M.; Navarrete, L.; Gonzalez-Andujar, J.L. Tillage system did not affect weed diversity in a 23-year experiment in Mediterranean dryland. *Agric. Ecosyst. Environ.* **2010**, *140*, 102–105. [CrossRef]
- 13. Travlos, I.S.; Cheimona, N.; Roussis, I.; Bilalis, D.J. Weed-Species abundance and diversity indices in relation to tillage systems and fertilization front. *Environ. Sci.* **2018**. [CrossRef]
- 14. Froud-Williams, R.J.; Chancellor, R.J.; Drennan, D.S.H. Influence of cultivation regime upon buried weed seeds in arable cropping systems. *J. Appl. Ecol.* **1983**, *20*, 199–208. [CrossRef]
- Cardina, J.; Regnier, E.; Harrison, K. Long-term tillage effects on seed banks in three Ohio soils. *Weed Sci.* 1991, 39, 186–194. [CrossRef]
- 16. Benech-Arnold, R.L.; Sanchez, R.A.; Forcella, F.; Kruk, B.C.; Ghersa, C.M. Environmental control of dormancy in weed seed banks in soil. *Field Crops Res.* **2000**, *67*, 105–122. [CrossRef]
- 17. Dyer, W.E. Exploiting weed seed dormancy and germination requirements through agronomic practices. *Weed Sci.* **1995**, *43*, 498–503. [CrossRef]
- 18. Ghersa, C.M.; Martinez-Ghersa, M.A. Ecological correlates of weed seed size and persistence in the soil under different tilling systems: Implications for weed management. *Field Crops Res.* **2000**, *67*, 141–148. [CrossRef]
- 19. Mayor, J.-P.; Maillard, A. Resultats d'un essai de culture sans labour depuis plus de 20 ans a changins. IV. Stock semencier et maitrise de la flore adventice. *Revue Suisse d'agric.* **1995**, *27*, 229–236.
- 20. Tørresen, K.S.; Skuterud, R.; Tandsaether, H.J.; Hagemo, M.B. Long-term experiments with reduced tillage in spring cereals. I. Effects on weed flora, weed seedbank and grain yield. *Crop Protect.* **2003**, *22*, 185–200. [CrossRef]
- 21. Armengot, L.; Berner, A.; Blanco-Moreno, J.M.; Mäder, P.; Sans, F.X. Long-term feasibility of reduced tillage in organic farming. *Agron. Sustain. Develop.* **2015**, *35*, 339–346. [CrossRef]
- 22. Armengot, L.; Blanco-Moreno, J.M.; Bàrberi, P.; Bocci, G.; Carlesi, S.; Aendekerk, R.; Berner, A.; Celette, F.; Grosse, M.; Huiting, H.; et al. Tillage as a driver of change in weed communities: A functional perspective. *Agric. Ecosyst. Environ.* **2016**, *222*, 276–285. [CrossRef]
- 23. Sekutowski, T.; Smagacz, J. Similarity between soil seed bank and current weed infestation in winter wheat cultivation. *J. Res. Appl. Agric. Eng.* **2011**, *56*, 93–98.
- 24. Zanin, G.; Otto, S.; Riello, L.; Borin, M. Ecological interpretation of weed flora dynamics under different tillage systems. *Agriculture, Ecosyst. Environ.* **1997**, *66*, 177–188. [CrossRef]

- 25. Bilalis, D.; Efthimiadis, P.; Sidiras, N. Effect of three tillage systems on weed flora in a 3-year rotation with four crops. *J. Agron. Crop Sci.* **2001**, *186*, 135–141. [CrossRef]
- 26. Fracchiolla, M.; Stellacci, A.M.; Cazzato, E.; Tedone, L.; Alhajj Ali, S.; De Mastro, G. Effects of Conservative Tillage and Nitrogen Management on Weed Seed Bank after a Seven-Year Durum Wheat—Faba Bean Rotation. *Plants* **2018**, *7*, 82. [CrossRef] [PubMed]
- 27. Legere, A.C.S.F.; Stevenson, F.C.; Benoit, D.L. Diversity and assembly of weed communities: Contrasting responses across cropping systems. *Weed Res.* **2005**, *45*, 303–315. [CrossRef]
- Simpson, R.L.; Allessio Leck, M.; Parker, V.T. Seed Banks: General Concepts and Methodological Issues. In *Ecology of Soil Seed Banks*; Allessio Leck, M., Parker, V.T., Simpson, R.L., Eds.; Academic Press, Inc.: Cambridge, MA, USA, 1989; Volume 1, pp. 3–8.
- 29. Forcella, F.; Eradat-Oskoui, K.; Wagner, S.W. Application of weed seedbank ecology to low-input crop management. *Ecol. Appl.* **1993**, *3*, 74–83. [CrossRef] [PubMed]
- 30. Gross, K.L. A comparison of methods for estimating seed numbers in the soil. *J. Ecol.* **1990**, *78*, 1079–1093. [CrossRef]
- 31. Cardina, J.; Sparrow, D.H. A comparison of methods to predict weed seedling populations from the soil seedbank. *Weed Sci.* **1996**, *44*, 46–51. [CrossRef]
- 32. Rutkowski, L. Key to Identification of Vascular Plants in Lowland Poland; PWN: Warsaw, Poland, 2007.
- 33. Grzesiuk, S.; Kulka, K. Seed Physiology and Biochemistry; PWRiL: Warsaw, Poland, 1981. (In Polish)
- 34. Shannon, C.E. A mathematical theory of communications. Bell Syst. Tech. J. 1948, 27, 379-423. [CrossRef]
- 35. Simpson, E.H. Measurement of diversity. *Nature* **1949**, *168*, 668. [CrossRef]
- 36. Kovach, W.L. MVSP Version 3; Kovach Computing Services: Anglesey, UK, 2011; p. 112.
- 37. Magurran, A.E. *Ecological Diversity and Its Measurement*; Princeton University Press: Princeton, NJ, USA, 1988. [CrossRef]
- 38. Conn, J.S. Weed seed bank affected by tillage intensity for barley in Alaska. *Soil Tillage Res.* **2006**, *90*, 156–161. [CrossRef]
- 39. Peigné, J.; Ball, B.C.; Roger-Estrade, J.; David, C. Is conservation tillage suitable for organic farming? A review. *Soil Use Manag.* **2007**, *23*, 129–144. [CrossRef]
- 40. Gruber, S.; Claupein, W. Effect of tillage intensity on weed infestation in organic farming. *Soil Tillage Res.* **2009**, *105*, 104–111. [CrossRef]
- 41. Demjanová, E.; Macák, M.; Dalovic, I.; Majernik, F.; Tyr, S.; Smatana, S. Effects of tillage systems and crop rotation on weed density, weed species composition and weed biomass in maize. *Agron. Res.* **2009**, *7*, 785–792.
- 42. Woźniak, A.; Wesołowski, M.; Soroka, M. Effect of long-term reduced tillage on grain yield, grain quality and weed infestation of spring wheat. *J. Agr. Sci. Tech.* **2015**, *17*, 899–908.
- 43. Vakali, C.; Zaller, J.G.; Köpke, U. Reduced tillage effects on soil properties and growth of cereals and associated weeds under organic farming. *Soil Tillage Res.* **2011**, *111*, 133–141. [CrossRef]
- 44. Woźniak, A. Effect of tillage system on the structure of weed infestation of winter wheat. *Span. J. Agric. Res.* **2019**, *16*, e1009. [CrossRef]
- 45. Starczewski, J.; Czarnocki, S. Tillage method and triticale weed infestation and yielding. *Acta Sci. Pol. Agric.* **2004**, *3*, 69–76. (In Polish)
- 46. Clements, D.R.; Benoit, D.L.; Murphy, S.D.; Swanton, C.J. *Tillage Effects on Weed Seed Return and Seedbank Composition*; Cambridge University Press: Cambridge, UK, 1996; pp. 314–322. [CrossRef]
- Tokarska-Guzik, B.; Dajdok, Z.; Zając, M.; Zając, A.; Urbisz, A.; Danielewicz, W.; Hołdyński, C. *The Plants of Foreign Origin in Poland, With Particular Regard to Invasive Species*; The General Directorate for Environmental Protection: Warsaw, Poland, 2012; p. 197. Available online: http://www.gdos.gov.pl/files/artykuly/5050/ Rosliny_obcego_pochodzenia_w_PL_poprawione.pdf (accessed on 4 May 2020). (In Polish)
- 48. Sans, F.X.; Berner, A.; Armengot, L.; Mäder, P. Tillage effects on weed communities in an organic winter wheat–sunflower–spelt cropping sequence. *Weed Res.* **2011**, *51*, 413–421. [CrossRef]
- Puricelli, E.; Tuesca, D. Weed density and diversity under glyphosate-resistant crop sequences. *Crop Prot.* 2005, 24, 533–542. [CrossRef]
- 50. Froud-Williams, R.J.; Drennan, D.S.H.; Chancellor, R.J. Influence of cultivation regime on weed floras of arable cropping systems. *J. Appl. Ecol.* **1983**, *20*, 187–197. [CrossRef]
- 51. Woźniak, A.; Soroka, M. Biodiversity of weeds in pea cultivated in various tillage systems. *Rom. Agric. Res.* **2015**, *32*, 231–237.

- 52. Duer, I.; Feledyn-Szewczyk, B. Interaction of crop production system with weed species composition and soil seed bank in winter wheat. *Roczn. Nauk Rol.* **2000**, *115*, 109–130. (In Polish)
- 53. Vanasse, A.; Leroux, G.D. Floristic diversity, size and vertical distribution of the weed seedbank in ridge and conventional tillage systems. *Weed Sci.* **2000**, *48*, 454–460. [CrossRef]
- 54. Piskier, T.; Sekutowski, T.R. Effect of simplified tillage on the number and distribution of weed seeds in soil. *J. Res. Appl. Agric. Eng.* **2013**, *58*, 109–117.
- 55. Krawczyk, R.; Kubsik, K.; Mrówczyński, M.; Kaczmarek, S. Effect of soil variation and soil tillage systems on soil weed seedbank. *Prog. Plant Prot./Post. Ochr. Roślin* **2008**, *48*, 276–280. (In Polish)
- Borin, M.; Zanin, G.; Zuin, M.C. The Comparison of Seed Banks in Conventional and Ridge-Tilled Soils In North-Eastern Italy. In *Soil Management in Sustainable Agriculture*; Cook, H.F., Lee, H.C., Eds.; Wye College Press: Ashford, UK, 1995; pp. 544–555.
- 57. Sheley, R.; James, J.; Rinella, M.; Blumenthal, D.; DiTomaso, J.; Briske, D. Invasive Plant Management and Anticipated Conservation Benefits: A Scientific Assessment. Conservation Benefits of Rangeland Practices—Assessment, Recommendations, And Knowledge Gaps; Briske, D.D., Ed.; Allen Press: Lawrence, Kansas, 2011; pp. 291–335. Available online: https://www.nrcs.usda.gov/Internet/FSE_DOCUMENTS/stelprdb1045802.pdf (accessed on 20 May 2020).
- 58. Kapeluszny, J.; Haliniarz, M. Selected elements of germination biology of flaxweed [*Descurainia sophia* Webb. ex Prantl.] and rye brome [*Bromus secalinus* L.]). *Sect. E Agric.* **2007**, *62*, 226–233. (In Polish)
- Thomas, A.G.; Derksen, D.A.; Blackshaw, R.E.; Van Acker, R.C.; Légère, A.; Watson, P.R.; Turnbull, G.C. A multistudy approach to understanding weed population shifts in medium- to long-term tillage systems. *Weed Sci.* 2017, *52*, 874–880. [CrossRef]
- 60. Grundy, A.C.; Mead, A.; Bond, W. Modelling the effect of weed—Seed distribution in the soil profile on seedling emergence. *Weed Res.* **1996**, *36*, 375–384. [CrossRef]
- 61. Dorado, J.; Del Monte, J.P.; López-Fando, C. Weed seedbank response to crop rotation and tillage in semiarid agroecosystems. *Weed Sci.* **1999**, 47, 67–73. [CrossRef]
- 62. Ball, D.A. Weed Seedbank Response to Tillage, Herbicides, and Crop Rotation Sequence. *Weed Sci.* **1992**, *40*, 654–659. [CrossRef]
- 63. Kremer, R.J. Management of weed seed banks with microorganisms. Ecol. Appl. 1993, 3, 42–52. [CrossRef]
- 64. Hurtt, W.; Taylorson, R.B. 1986: Chemical manipulation of weed emergence. *Weed Res.* **1986**, *26*, 259–267. [CrossRef]



© 2020 by the authors. Licensee MDPI, Basel, Switzerland. This article is an open access article distributed under the terms and conditions of the Creative Commons Attribution (CC BY) license (http://creativecommons.org/licenses/by/4.0/).