# **Supplementary Information**

#### **S1. Springs Sequences**

- Spring  $A = \dots T A T T A T T T T T T C T T G T \dots = a$  bases
- Spring  $B = \dots C C T G A T T T T T G A T T T \dots = b$  bases

#### S2. DNA Backbone

A single-stranded DNA behaves as a flexible and extensible polymer depending on the force exerted on it [1]. This behavior is due to the molecular structure of the sugars in the backbone. There are two pucker configurations for the sugars: C3' and C2'. In a C2' pucker configuration the inter-phosphate distance becomes 0.7 nm [2]. This distance (0.7 nm) is comparable to the inter-base pair distance of double-stranded DNA in B-form (0.32 nm).

We roughly calculate the straight distance of spring B at b = 0 and a = 0 conditions and divide it by a length of 1 nt to calculate a critical value; in reality, ssDNA behaves as entropic springs, so the actual critical value might become larger than this estimation, however, we simply use this value as a minimum.

Numerically the straight distance we obtain is 7.48 nm (spring A) and 6.28 nm (spring B), for an inter-base-pair distance of 0.34 nm. If we consider that the inter-phosphate distance for a C2' endo pucker configuration we obtain 11 nt and 9 nt for spring A and B, respectively. An inter-phosphate distance for a C3' endo pucker configuration (0.59 nm) gives 13 nt and 11 nt for spring A and B, respectively.

#### **S3.** Protocol for Preparation of DNA Origami

100  $\mu$ L of DNA origami is prepared by mixing 2 nM of M13mp18 (scaffold) with 75 nM of staple strands in 40 mM Tris, 20 mM acetic acid, 2 mM EDTA, and 12.5 mM Mg acetate (1 × TAE/Mg<sup>2+</sup>). The mixture is heated up and kept at 90 °C for 5 min, then it is cooled down to 4 °C at a rate of -1 °C/min. Samples are stored at 4 °C. Samples for AFM observation are left at room temperature for more than 4 h and then used. In order to double the concentration of monomers, the concentration of scaffold is 4 nM with 100 nM of staple strands.

#### **S4. Protocol for AFM Observation**

We characterize the monomers on mica substrate by using atomic force microscopy (AFM) under  $1 \times TAE/Mg^{2+}$ , which is basically enough to the keep the origami immobilized. The protocol consists of the following steps:

- 1.  $2 \mu L$  of sample is deposited on a freshly cleaved mica substrate of 1.5 mm diameter (a few times with 2 mm diameter) for different deposition times.
  - The usual deposition time for shape-variable monomers is 10 min.
  - The usual deposition time for fixed monomers is 25 min.
- 2. Then samples are rinsed with 10  $\mu$ L of 1 × TAE/Mg<sup>2+</sup>, leaving a small drop on top of mica.
- 3. Samples are observed using AFM under  $1 \times TAE/Mg^{2+}$  buffer.

## **S5. Reconfiguration Method**

The reconfiguration is described in four steps (Figure S1):

- 1. The polymorphic clusters are self-assembled in solution (3D).
- 2. Structures are deposited on a 2D surface.
- 3. Structures are diffused on the 2D surface.
- 4. Shape-variable monomers diffuse and eventually self-assemble into new polymorphic clusters.

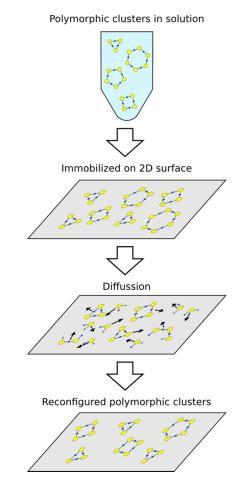


Figure S1. Clusters diffusion and disassembly on 2D surface.

Polymorphic clusters diffuse on the 2D surface, disassemble and self-assemble again into new clusters. In other words, the reconfiguration can be regarded as a re-self-assembly of shape-variable monomers.

### **S6. Reconfiguration Protocol**

Samples previously observed by AFM are prepared as follows:

- 1. Mica sample is taken directly from the AFM (we realize that the surface of mica containes a layer of buffer on top, then it seems to be a good practice to blow the surface with air before applying the following step).
- 2. 1  $\mu$ L (this value is optimized because 2  $\mu$ L drops sometimes fall off of the mica) of 1 × TAE/Mg<sup>2+</sup> buffer containing 100 mM NaCl is put on top of mica for about 4 h (this is an arbitrary value).

3. Samples are observed using AFM under  $1 \times TAE/Mg^{2+}$  buffer (it is expected that the drop containing NaCl on top of the mica diffuses through the AFM observation buffer).

Samples, which are not observed previously by AFM are prepared as follows:

- 1.  $2 \mu L$  of sample is deposited on a freshly cleaved mica substrate of 1.5 mm diameter for different deposition times.
- 2. Then sample is rinsed with 10  $\mu$ L of 1 × TAE/Mg<sup>2+</sup>, leaving a drop on top of the mica. The mica surface is blown with air.
- 3.  $1 \ \mu L \text{ of } 1 \times TAE/Mg^{2+}$  buffer containing 100 mM NaCl is put on top of mica for about 4 h (this is an arbitrary value).
- 4. Sample is observed using AFM under  $1 \times TAE/Mg^{2+}$  buffer.

Sample for the movie is prepared the same way as the "reconfiguration protocol" with the exception that the AFM observation is done under a  $1 \times TAE/Mg^{2+}$  buffer solution containing 100 mM Na<sup>+</sup>. The movie is captured at 0.02 fps.

#### **S7. AFM Images Processing**

All samples are observed using a high-speed AFM (Nano Live Vision, RIBM, Tsukuba, Japan) with silicon nitride cantilevers (Micro Cantilever BL-AC10DS, BL-AC10FS and BL-AC10EGS, Olympus, Tokyo, Japan). In general, Brightness/Contrast adjustment and Fit Polynomial filter are applied to raw AFM pictures by using ImageJ. A band pass filter is applied when needed.

#### **S8. AFM of Shape-Variable Monomers**

#### S8.1. Immobilization on Mica

Figure S2 shows a representative image of the M(11,11) after deposition on mica.




Figure S2. Representative AFM image of the polymorphic clusters made of M (11,11). Scale bar is 100 nm.

#### Nanomaterials 2015, 5

#### S8.1.1. Flipping of Bonding Arms

The orientation of the bonding arms can flip (Figure S3). Hereafter, the profiles of the monomers are indicated in blue, red, or green. A flipped arm is indicated with a filled color (blue, red, or green). Cases of flipped arms are not quantified in this work.




Figure S3. AFM image showing a dimer with a flipped bonding arm (M (11,11) at 4 mM with 0.5 min deposition time). Scale bars are 100 nm.

### S8.1.2. Closed Dimers

Self-assembled dimers also form closed structures as shown in Figure S4. This structure represents as much as 1.0% for M(11,9), 3.5% for M(11,11) and 0.0% for M(11,18), and 0.0% for M(11,9) after a long time at room temperature (see also Supplementary Information S11).






Figure S4. Closed dimers (M(11,11)). Scale bars are 100 nm.

S8.1.3. Doubling the Concentration of M13 for M(11,11)


The concentration of sample M (11,11) is doubled to 4 nM of M13 according to protocol in Supplementary Information S4. A representative image is shown in Figure S5. The hypothesis for this experiment is to obtain larger clusters in similar manner as for the flexible DNA tile of Chengde Mao. In our experiment, large polymers are formed (Figure S5d).




Representative AFM image of M(11,1) at 4 nM concentration (deposition time 0.5 min)




3-mer and open 5-mer (1 min deposition time)



open 5-mer (0.5 min deposition time)

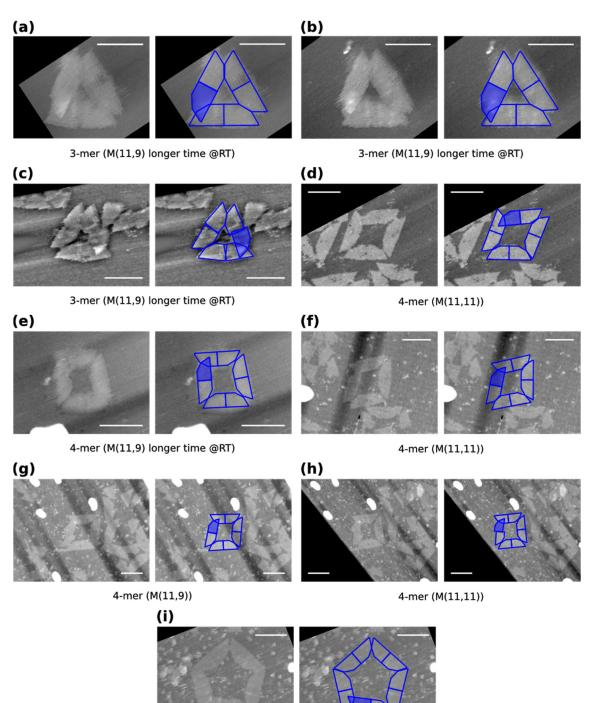


open 8-mer (0.5 min deposition time)

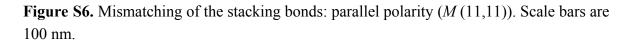



1-mer + open 4-mer (0.5 min deposition time)

Figure S5. AFM images for double concentration of M(11,11). Scale bars are 100 nm.





5-mer (M(11,9) @1 min deposition time)






7-mer






16-mer

**Figure S7.** Larger clusters for M(11,11) at 2 nM.



1+2-mer, 1+3-mer, 2+2-mer (M(11,11))

(c)



1+3-mer (M(11,9) longer time @RT)

1+3-mer (M(11,9))

Figure S8. Cont.

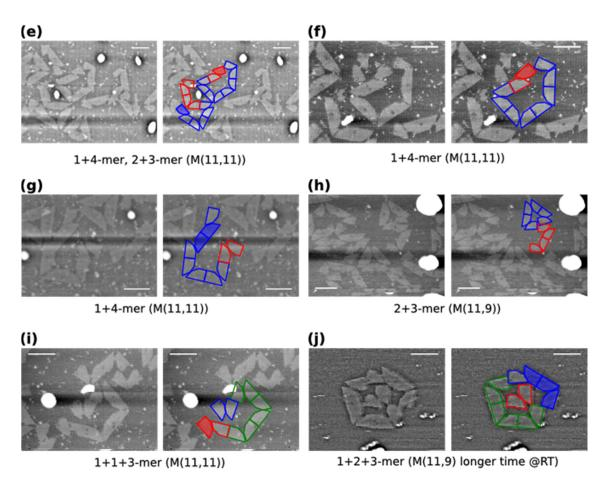


Figure S8. Analysis of clusters presenting mismatching.

S8.1.4. Mismatching: Stacking Bonds with Parallel Polarity

Programmable stacking interactions as described by Woo and Rothemund [4] are based on the assumption that all the minor grooves facing one side of the stacking bond plane create a stacking polarity. Then, regions of minor grooves with antiparallel stacking polarity are supposed to form a bond. In our design this polarity is believed to ensure bonds to be in *cis* configuration while avoiding other configurations. However, our results indicate that stacking bonds can be formed by mismatching. Figure S6 shows stacking bonds with parallel polarity found after deposition on mica (before reconfiguration).

Finding experimental evidence of mismatching of stacking bonds through parallel stacking polarity is an unexpected result. In fact, no experiment thus far has demonstrated parallel polarity as a mean for forming stacking bonds. However, it seems that shape-complementarity stacking bonds can be formed with parallel polarity [4].

Finding bonds with parallel polarity for the shape-variable monomer after deposition on mica can be explained considering the degrees-of-freedom of the monomer. On the other hand, in the original stacking paper *cis-trans* experiments are performed for structures with static shapes. A corner of triangle only needs to match geometrically into a 2-mer for closing the cluster, with only one stacking bond being enough for that purpose. However, for a shape-variable monomer it is required two stacking bonds for closing the cluster is required. While one stacking bond may present the correct stacking polarity, the other may be kinetically trapped in a parallel polarity due to the inherent degrees-of-freedom.

#### S8.1.5. Larger Clusters

Some larger structures (more than six monomers) are observed at a 2 nM concentration of scaffold (Figure S7). Therefore, it is unclear whether to doubling the concentration of the scaffold may have an effect in the formation of 6-mers or larger clusters.

It may be possible that small clusters are originated after the breakage of larger clusters or polymers upon deposition. These larger clusters seem to be polymers of two or three types of small clusters.

#### S8.1.6. Identification of the Clusters Deposited on Mica

Although the bonding is designed to be a *cis* configuration, AFM images suggest there are mismatching on the stacking bonds. Cases of mismatching are discussed in Supplementary Information S8.1.4 and Figure S13. Cases of *trans* and parallel polarity configurations are less probable, and indicates kinetic traps. In this work, *trans* configurations are regarded as an indicator of the formation of clusters through the union of two or more open clusters.

Sometimes it is difficult to identify what kind of cluster is present. In Figure S8h it is not clear whether the cluster is an open 5-mer or just two clusters (open 3-mer and 2-mer) in close proximity. Figure S8j shows the interaction between a dimer and a trimer, with a monomer in the center. It is possible that the dimer and trimer did not interact with the monomer in solution, or probably all three structures belong to the same cluster. Therefore, this structure is counted as unclear.

Tables S1–S3 shows the clusters, interpreted as in Figure S8, for the same analyzed areas in the cluster size distributions in Figure 2c (main text). Values in the tables indicate the average number of occurrences in an AFM image with 2240 nm × 1680 nm. Samples in solution at room temperature for a long time shows a particular behavior (Supplementary Information I S11), and are labeled as t = 1 month in Tables S1–S3.

**Table S1.** Average number of clusters presenting mismatching as seen in Figure S8. Samples in solution at room temperature for more than a month are labeled as t = 1 month.

Sample\Clusters(X + Y)	1 + 2	1+3	1+4	1+5	2 + 2	2 + 3	2 + 4	3 + 3	3+4	4 + 5
<i>M</i> (11,18)	1.9%	0.6%	0.0%	0.0%	0.0%	0.0%	0.0%	0.0%	0.0%	0.0%
<i>M</i> (11,11)	2.0%	0.8%	0.0%	0.3%	0.6%	0.1%	0.0%	0.0%	0.1%	0.0%
<i>M</i> (11,9)	2.6%	1.3%	0.1%	0.0%	0.5%	0.4%	0.1%	0.2%	0.0%	0.1%
M(11,9) for $t = 1$ month	2.3%	1.2%	0.0%	0.0%	0.0%	0.0%	0.0%	0.0%	0.0%	0.0%

**Table S2.** Average number of clusters presenting mismatching as seen in Figure S8. Samples in solution at room temperature for more than a month are labeled as t = 1 month.

Sample\Clusters(X + Y + Z)	1+1+1	1 + 1 + 2	1+1+3	1 + 2 + 2	1+2+3	1 + 2 + 3
<i>M</i> (11,18)	0.3%	0.0%	0.0%	0.0%	0.0%	0.0%
M(11,11)	0.0%	0.4%	0.0%	0.1%	0.1%	0.0%
<i>M</i> (11,9)	0.1%	0.6%	0.1%	0.0%	0.2%	0.1%
M(11,9) for $t = 1$ month	0.0%	0.0%	0.0%	0.0%	0.1%	0.0%

Sample\Clusters(X + Y + Z + W)	1+1+1+1	1+1+2+2
<i>M</i> (11,18)	0.0%	0.3%
<i>M</i> (11,11)	0.0%	0.0%
<i>M</i> (11,9)	0.3%	0.2%
M (11,9) for $t = 1$ month	0.0%	0.0%

**Table S3.** Average number of clusters presenting mismatching as seen in Figure S8. Samples in solution at room temperature for more than a month are labeled as t = 1 month.

#### S8.1.7. Crystals

Depending on the deposition time of the sample on mica it is possible to cover the entire surface in a similar way to reconfigurable crystals that were studied by simulations in the literature (references in main text) (Figure S9).

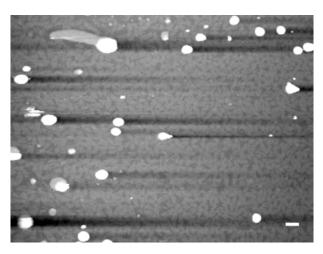


Figure S9. Crystal made of shape-variable monomer M(11,11). Scale bar is 100 nm.

#### S8.2. After Four Hours Reconfiguration

Experiments under the "reconfiguration protocol" (Supplementary Information S5) were performed. In general, closed structures and larger clusters (more than 6-mer) where observed (Figure S10).

#### **S9. AFM of Fixed Monomers in Narrow Configuration**


Fixed monomers in narrow configurations are designed to self-assemble into triangles (Figure S11a). In our case, we only do experiments with M (a = 11, b = 0).

#### S9.1. Immobilization on Mica

Figure S11a–b shows the detail of the self-assembled triangles. Broken monomers are also formed, indicating a poor origami folding or the influence of the AFM tip on the observation. Determining whether or not to count them as well-formed monomers is subjective. For instance, the broken monomer in Figure S11b is counted as a component monomer of 3-mer. Figure S9.1c shows a representative AFM image for a deposition time of 1 min. The yield is calculated as described in Supplementary Information S7.


AFM images of the fixed monomer M(11,0) indicate as much as a 19.2% yield of trimers in contrast to the "cis full-bond yield of 83%" in the original paper of Woo and Rothemund [4]. This difference in yield may be due to three reasons:

- The size of our monomer is similar to the one of Woo; however, the shape of our monomer has an • indentation in the outer most corner, which may affect the self-assembly process. Therefore, the edge geometry (shape) of the fixed monomer may affect the self-assembly.
- Due to the long extra M13 that is freely moving outside the monomer; it may interact with colliding monomers and, therefore, affect the assemble dynamics.
- Our experimental protocol differs with that of Woo, in which they diluted 2  $\mu$ L of sample into 20  $\mu$ L of buffer on mica (and sometimes dilution is done in test tube). In the case of M (11,0), no dilution is done.





Closed 4-mer and 5-mer

Open 6-mer



Larger clusters






Mismatching and open clusters

Figure S10. AFM images after 4 h reconfiguration of M(11,11).


Instead of diluting, samples are deposited at different times (1 min and 3 min). Dimers in Figure S12 may indicate dis-assembled 3-mers for a deposition time of 1 min. However, considering that DNA origami may bind strongly and quickly to mica in the presence of Mg<sup>2+</sup> (structures are unlikely to move under AFM observation), we may say that the distance between dimers is large enough to not represent dimers that belong to broken trimers or larger assemblies. However, detachment and posterior diffusion of monomers is a rare case, as seen in Figure S12. The yields between 1 min (See main text Figure 3a.3 for before reconfiguration) and 3 min are similar (data not shown).






Self-assembled 3-mers

Broken side




Representative AFM image of fixed monomer in closed configuration (M(11,0))

Figure S11. Self-assembled trimers.



**Figure S12.** Diffusion of monomer in two consecutive frames under the protocol for AFM observation (S4). Monomer indicated in red (**a**) diffused to a different position (**b**). Later frames showed no posterior movement of the monomers. Scale bars are 100 nm.

Kinetic trapped dimers are formed with dislocated stacking bonds [4]. For example, Figure S13d shows a mismatching in which helices are partially (or fully) shared (compared to stacking due to parallel polarity in Supplementary Information S8.1.3).



**Figure S13.** Mismatching: dislocation and *trans* configuration (M (11,0)). Scale bars are 100 nm.

## S9.2. Reconfiguration

The yield of the trimers does not change drastically after reconfiguration (data not shown).

## S10. AFM of Fixed Monomers in Wide Configuration


### Reconfiguration

Fixed monomers M (0,11) on mica are prepared by following the "reconfiguration protocol" (Supplementary Information S6). Nanostructures are then observed by AFM under  $1 \times \text{TAE/Mg}^{2+}$ . Figure 3b.3 in main text shows a representative image of the nanostructures observed after the "reconfiguration protocol". In this case, some 6-mers are observed (Figure 3b.12 in main text). We can speculate two causes for the formation of 6-mers.


• There is a geometrical restriction in the movement of the origami such that the structural fluctuation of the monomer is restricted on the surface (compared to fluctuation in free solution) favoring on-plane connections with neighboring monomers.

## S11. Longer Time at Room Temperature (RT) of Sample M (11,9) and M (0,11) before Deposition

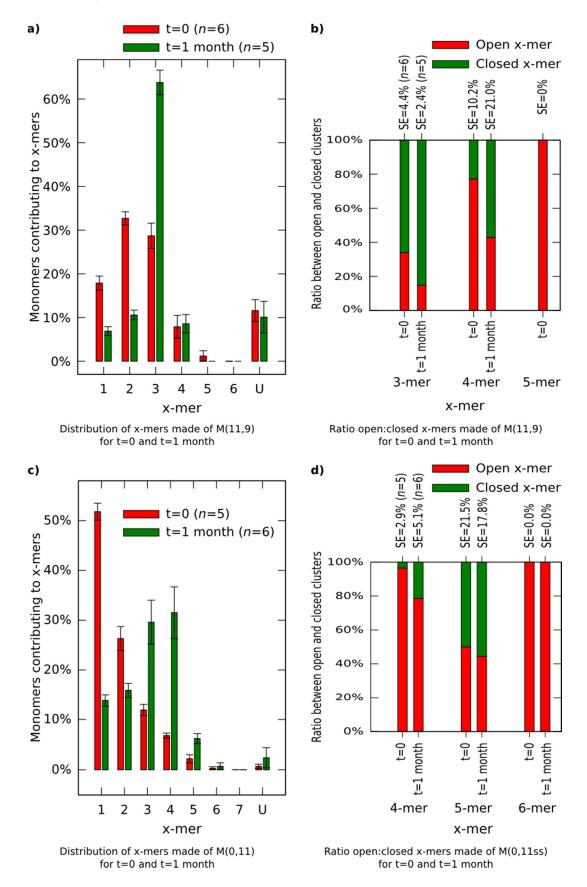
Sample M (11,9) and M (0,11) are observed for different times at RT after annealing: same day of preparation and for more than one month. Figures S14 and S15 shows representative AFM images of samples after annealing (t = 0) and after a long time at RT (t = 1 month), respectively. Figure S16a, c show the distributions for both M (11,9) and M (0,11). Additionally, the ratio of open:closed clusters is calculated for both M (11,9) and M (0,11) in Figure S16b and Figure S16d, respectively. In the case of M (11,9), the distribution peak changes from 2-mers to 3-mers, while the number of 4-mers do not vary (Figure S16a). Figure S16b indicates that the ratio closed:open clusters increases for 3-mers (p < 0.01, p are shown in Supplementary Information S12.2) and 4-mers (p < 0.05) after a long time. In the case of M (0,11) the distribution peak changes from 1-mers to 4-mers (Figure S16c). Figure S16d indicates that the ratio closed:open clusters over time, and find that the tendency in the cluster evolution matches qualitatively with the experimental data. This simulation suggests that the system will reach equilibrium after a longer time. This simulation will be published elsewhere.



**Figure S14.** Representative AFM image of the polymorphic clusters made of M (11,9). Scale bar is 100 nm.



**Figure S15.** Representative AFM image of the polymorphic clusters made of M(11,9) for a longer time at RT after annealing (t = 1 month). Scale bar is 100 nm.



**Figure S16.** Distributions for M(11,9) and M(0,11) after annealing (t = 0) and after long time at RT (t = 1 month). (a)–(b) M(11,9). (c)–(d) M(0,11). *n* indicates the number of analyzed AFM images of 2040 nm × 1680 nm, and the number of counted monomers per each AFM image is shown in S12.

## S12. Data Sizes

Number of counted monomers per each AFM image of 2040 nm  $\times$  1680 nm is as follows. Before reconfiguration:

M(0,11)	(334,356,394,394,241).
M(0,11) t = 1 month	(93,145,127,148,152,65).
<i>M</i> (11,9)	(209,212,176,172,205,141).
<i>M</i> (11,11)	(122,347,288).
<i>M</i> (11,18)	(93,121,110).
M(11,9) t = 1 month	(49,59,81,74,86).
<i>M</i> (11,0)	(61,70).

After reconfiguration:

(223,304,211,230,157,232,200,271,211,275,251,270,218,156).
(248,245,339,339,358).
(227,192,239,179,274,192,178,161).
(149,488,367,491,400,209,230,183,187).
(271,358,335,312,276,274,324,285,334).
(181,175,138,248,185,217,236,218).
(182,205,155,144).
(170,131,229,212,147,166,142,168).
(240,268,277,270,274,281).
(110,92,250,180,123,145,177,182,168,79).
(194,226,233,209,208,168).
(65,109,83,58,64).

S12.1. Standard Error (SE)

Table S4. SE for Monomers contributing to *x*-mers in Figure 4a in the main text.

<i>М</i> (0, <i>b</i> )\х-mers	1-mers	2-mers	3-mers	4-mers	5-mers	6-mers	7-mers	Unclear
<i>M</i> (0,8)	0.7%	1.6%	1.4%	1.3%	1.0%	0.3%	0.3%	0.3%
<i>M</i> (0,9)	1.8%	2.0%	1.7%	0.8%	0.9%	0.5%	0.8%	0.7%
<i>M</i> (0,10)	2.0%	1.9%	1.8%	1.3%	1.1%	0.9%	0.0%	0.7%
<i>M</i> (0,11)	2.2%	2.0%	1.0%	1.1%	1.0%	0.5%	0.2%	0.3%
<i>M</i> (0,12)	1.6%	1.4%	1.0%	1.2%	1.2%	0.3%	0.0%	0.3%
<i>M</i> (0,13)	1.1%	1.1%	2.0%	1.3%	1.7%	1.0%	0.0%	0.6%
<i>M</i> (0,14)	1.9%	4.5%	1.2%	6.3%	2.0%	2.1%	0.9%	1.1%
<i>M</i> (0,15)	1.4%	1.7%	2.9%	1.4%	1.6%	1.1%	0.8%	0.7%
<i>M</i> (0,16)	1.4%	1.7%	0.9%	2.1%	1.5%	0.7%	0.5%	0.5%
<i>M</i> (0,17)	0.7%	2.1%	2.2%	1.5%	1.8%	0.5%	0.5%	1.2%
<i>M</i> (0,18)	1.7%	2.5%	1.0%	1.4%	1.4%	0.6%	0.0%	0.7%

#### S12.2. P-Values

For a given *x*-mer, *p*-values are calculated for all the possible pairs among the different spring lengths by using a spreadsheet software (libreoffice 4.2.6.3).  $P_{bi \rightarrow bf}$  indicates the *p*-value between spring  $b = b_i$ and spring  $b = b_f$ , these springs are called critical springs. Critical springs depict a region  $b_i \rightarrow b_f$ .

The following *p*-values are all related with Figure 2c in the main text. In bold are those p < 0.05.

```
1-mers
P_{b=9 \rightarrow b=11} = 0.001
P_{b=9 \rightarrow b=11} = 0.001
P_{b=9 \rightarrow b=18} = 0.00003
2-mers
P_{b=9 \rightarrow b=11} = 0.07
P_{b=11 \rightarrow b=18} = 0.0089
P_{b=9 \rightarrow b=18} = 0.0004
3-mers
P_{b=9 \rightarrow b=11} = 0.31
P_{b=11 \rightarrow b=18} = 0.03
P_{b=9 \rightarrow b=18} = 0.0004
4-mers
P_{b=9 \rightarrow b=11} = 0.45
P_{b=11 \rightarrow b=18} = 0.48
P_{h=9 \to b=18} = 0.48
5-mers
P_{b=9 \rightarrow b=11} = 0.46
P_{b=11 \rightarrow b=18} = 0.497
P_{b=9 \rightarrow b=18} = 0.46
6-mers
P_{b=9 \rightarrow b=11} = 0.1
P_{b=9 \rightarrow b=18} = 0.0935
Unclear
P_{b=9 \rightarrow b=11} = 0.1
P_{b=11 \rightarrow b=18} = 0.1132
P_{b=9 \rightarrow b=18} = 0.2
```

The gap is the number of error bar arms that would fit between the bottom of the error on one spring length and the top of the error bars on other spring length for a given *x*-mer [3]. For all the possible pairs between b = 8 nt to b = 18 nt, the lowest *p*-values satisfying p < 0.05, as well as their corresponding gaps, are shown below. *p*-values are related with Figure 4a in the main text.

1-mer	
$gap_{b=8 \to b=12} = 13.3$	$P_{b=8 \rightarrow b=12} = 3.35 \times 10^{-7}$
$gap_{b=12 \to b=15} = 9.1$	$P_{b=12 \rightarrow b=15} = 5.55 \times 10^{-7}$
$gap_{b=15 \to b=17} = 9.2$	$P_{b=15 \rightarrow b=17} = 6.88 \times 10^{-6}$
$gap_{b=17 \to b=18} = 3.9$	$P_{b=17 \rightarrow b=18} = 2.98 \times 10^{-3}$
2-mer	
$gap_{b=8 \rightarrow b=13} = 2.0$	$P_{b=8 \rightarrow b=13} = 5.43 \times 10^{-3}$
$gap_{b=13 \to b=15} = 4.0$	$P_{b=13 \rightarrow b=15} = 6.98 \times 10^{-4}$
$gap_{b=15 \to b=18} = 2.3$	$P_{b=15 \rightarrow b=18} = 7.56 \times 10^{-3}$
3-mer	
$gap_{b=8 \to b=11} = 7.3$	$P_{b=8 \rightarrow b=11} = 1.41 \times 10^{-5}$
$gap_{b=11 \to b=15} = 3.6$	$P_{b=11 \rightarrow b=15} = 3.19 \times 10^{-3}$
$gap_{b=15 \to b=16} = 2.1$	$P_{b=15 \rightarrow b=16} = 0.015$
$gap_{b=16 \to b=18} = 0.8$	$P_{b=16 \rightarrow b=18} = 0.037$
4-mer	
$gap_{b=8 \to b=11} = 8.7$	$P_{b=8 \rightarrow b=11} = 1.09 \times 10^{-7}$
$gap_{b=11 \to b=15} = 5.1$	$P_{b=11 \to b=15} = 1.04 \times 10^{-4}$
$gap_{b=11 \to b=15} = 1.5$	$P_{b=15 \to b=17} = 9.88 \times 10^{-3}$
5-mer	
$gap_{b=8 \to b=10} = 1.7$	$P_{b=8 \to b=10} = 9.85 \times 10^{-3}$
$gap_{b=10 \to b=15} = 5.1$	$P_{b=10 \rightarrow b=15} = 0.034$
6-mer	
$gap_{b=8 \to b=13} = 1.2$	$P_{b=8 \to b=13} = 0.040$
7-mer	
$gap_{b=10 \to b=15} = 3.1$	$P_{b=8 \to b=15} = 0.019$
$gap_{b=15 \to b=18} = 3.1$	$P_{b=15 \rightarrow b=18} = 0.019$
Unclear	
$gap_{b=8 \rightarrow b=11} = 3.8$	$P_{b=8 \to b=11} = 2.97 \times 10^{-4}$
$\operatorname{gap}_{b=11 \to b=16} = 4.8$	$P_{b=11 \rightarrow b=16} = 6.39 \times 10^{-4}$

The following *p*-values are related with Figure 4b in the main text and are all those which are p < 0.05.

4-mer  $P_{h=8}$ 

 $P_{b=8 \rightarrow b=9} = 0.032$  $P_{b=8 \rightarrow b=10} = 0.004$  $P_{b=8 \rightarrow b=12} = 0.004$  $P_{b=8 \rightarrow b=13} = 0.004$  $P_{b=8 \rightarrow b=17} = 0.004$  $P_{b=8 \rightarrow b=18} = 0.004$  $P_{b=10 \rightarrow b=16} = 0.045$  $P_{b=12 \rightarrow b=16} = 0.045$  $P_{b=13 \rightarrow b=16} = 0.045$  $P_{b=16 \rightarrow b=17} = 0.045$  $P_{b=16 \rightarrow b=18} = 0.045$ 5-mer  $P_{b=8 \rightarrow b=17} = 0.0496$ 6-mer  $P_{b=11 \rightarrow b=15} = 0.03$  $P_{b=11 \rightarrow b=17} = 0.03$  $P_{b=12 \rightarrow b=13} = 0.04$ 

The following *p*-values are all related with Figure S16a in Supplementary Information. p < 0.05 are in bold.

```
1-mer

P_{t=0 \rightarrow t=1 \text{ month}} = 0.0002

2-mer

P_{t=0 \rightarrow t=1 \text{ month}} = 0.0000007

3-mer

P_{t=0 \rightarrow t=1 \text{ month}} = 0.000006

4-mer

P_{t=0 \rightarrow t=1 \text{ month}} = 0.4

5-mer

P_{t=0 \rightarrow t=1 \text{ month}} = 0.2

6-mer

P_{t=0 \rightarrow t=1 \text{ month}} = \text{No value}

Unclear

P_{t=0 \rightarrow t=1 \text{ month}} = 0.4
```

The following *p*-values are all related with Figure S16b in SI. P < 0.01 are in bold.

3-mer Pratio open:closed,  $t = 0 \rightarrow$  ratio open:closed,  $t = 1 \mod 0.002$ 4-mer Pratio open:closed,  $t = 0 \rightarrow$  ratio open:closed,  $t = 1 \mod 0.025$ 5-mer Pratio open:closed,  $t = 0 \rightarrow$  ratio open:closed,  $t = 1 \mod 0$  value 6-mer Pratio open:closed,  $t = 0 \rightarrow$  ratio open:closed,  $t = 1 \mod 0$  value

The following *p*-values are all related with Figure S16c in SI. P < 0.01 are in bold.

1-mer  $P_{t=0 \rightarrow t=1 \text{ month}} = 0.0000001$ 2-mer  $P_{t=0 \to t=1 \text{ month}} = 0.004$ 3-mer  $P_{t=0 \to t=1 \text{ month}} = 0.005$ 4-mer  $P_{t=0 \rightarrow t=1 \text{ month}} = 0.003$ 5-mer  $P_{t=0 \to t=1 \text{ month}} = 0.006$ 6-mer  $P_{t=0 \rightarrow t=1 \text{ month}} = 0.3$ 7-mer  $P_{t=0 \rightarrow t=1 \text{ month}} = \text{No value}$ Unclear  $P_{t=0 \rightarrow t=1 \text{ month}} = 0.23$ 

The following *p*-values are all related with Figure S16d in SI. P < 0.05 are in bold.

4-mer  $P_{\text{ratio open:closed, } t=0 \rightarrow \text{ratio open:closed, } t=1 \text{ month} = 0.014$ 5-mer  $P_{\text{ratio open:closed, } t=0 \rightarrow \text{ratio open:closed, } t=1 \text{ month} = 0.32$ 

6-mer

 $P_{\text{ratio open:closed}, t=0 \rightarrow \text{ratio open:closed}, t=1 \text{ month} = \text{No value}$ 

## S13. DNA Origami Design

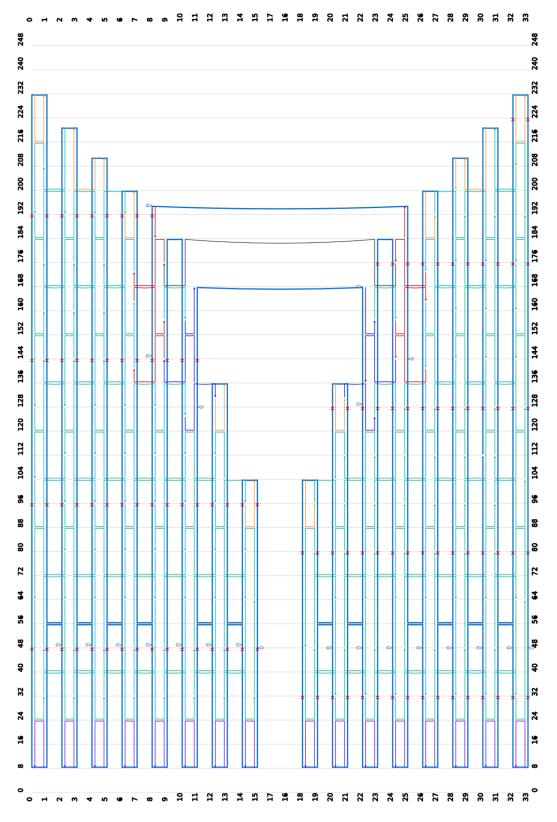


Figure S17. DNA origami design made with cadnano program modified by Woo and Rothemund [4].

#### SEQUENCES FOR M(11,11)

CODE 1	Start	End	Sequence	Length
CORE-1	0[63]	1[31]	TACAGGAGTGTACTGGTAATAAGTTTTAACGGGGTCAGTATGCCCCC	47
CORE-2	0[103]	2[96]	TTTACCGTTCCAGTATTCGGTCATAGCCCCCGATAGCA	38
CORE-3	0[127]	2[128]	AGAATGGAATCTTTTCATAATCAAAGCAAGGC	32
CORE-4	0[191]	2[192]	GGTTGAGCCACCCTCAGAACCGTCACCGAC	30
CORE-5	1[32]	3[31]	TGCCTATTTCAAGAGAAGGATTAGTAAGTGCC	32
CORE-6	1[48]	2[64]	CTATTATTGCGTCAGACTGTAGCGATCAAGTT	32 31
CORE-7	1[144]	0[128]	GGAACCAGACGAATGGATCTTCATTAAAGCC	
CORE-8	1[160]	3[159]		32
CORE-9	1[176]	1[159]	CAGAGCCGGCAGGTCAGACGATTGGCCTTGATATTCACAAAGCCACCA	48
CORE-10	1[208]	0[192]	AGAGCCACGAGCCGCCGGCCAGCATTGACAGGA	32
CORE-11	2[63]	1[47]	TGCCTTTACTGAAACGAGACTCCTCGGAAC	30
CORE-12	2[79]	0[64]	GCGACAGACGTTTTCATCGGCATTAGCGTCATACATGGCTTTTGATGA	48
CORE-13	2[95]	4[96]	GCACCGTAAAGACACCACGGAAATTAAGAC	30
CORE-14	2[111]	0[104]	GAAACCATCTTATTAGCGTTTGCCAAGCGCAGTCTCTGAA	40
CORE-15	2[127]	4[128]	CGGAAACGCAATCAATAGAAAATTATAATAAC	32
CORE-16	2[191]	4[192]	TTGAGCCTGAGGGAGGGAAGGTCTTTTTAA	30
CORE-17	2[220]	1[207]	ATTAAAGGTGAATTATCACCGCCACCCTC	29
CORE-18	3[32]	5[31]	GTCGAGAGCGCCACCCTCAGAACCCACCCTCA	32
CORE-19	3[48]	4[64]	ATAAGTATTACATAAAGGTGGCAAAAACGTAG	32
CORE-20	3[144]	1[143]	TTTACCAGAGCACCATTACCATTAATCACC	30
CORE-21	3[160]	5[159]	ACAAAAGGAAAGTTACCAGAAGGAAAGAATTG	32
CORE-22	3[176]	1[175]	CAACCGATATTTGGGAATTAGAGCGCCTCCCT	32
CORE-23	4[63]	3[47]	AAAATACAAGCCCGGTTTAGTACGGTTGAT	30
CORE-24	4[79]	2[80]	ATGTTAGCCATATAAAAGAAACGCAATCAGTA	32
CORE-25	4[95]	6[96]	TCCTTATAACTGAACACCCTGATTTAACGT	30
CORE-26	4[111]	2[112]	CTGGCATGTAAGTTTATTTTGTCATCACCAAT	32
CORE-27	4[127]	6[128]	GGAATACCATTGAGCGCTAATATCTTATCCCA	32
CORE-28	4[191]	6[192]	GAAAAGTGAAACAATGAAATAGAAQGCTAA	30
CORE-29	5[32]	7[31]	TTTTCAGGTTCGTCACCAGTACAACTCATAGT	32
CORE-30	5[48]	6[64]	AGCCCAATAAAAACAGGGAAGCGCACAGAGAG	32
CORE-31	5[144]	3[143]	TAACCCACAACCGAGGAAACGCACATATGG	30
CORE-32	5[160]	7[162]	AGTTAAGCTTGCCAGTTACAAAATTTAGTTGCTAT	35
CORE-33	5[176]	3[175]	AAGAGCAAAAGCAGATAGCCGAACGCGACATT	32
CORE-34	6[63]	5[47]	AATAACATAGGAACCCACTGAGTGATAGCA	30
CORE-35	6[79]	4[80]	CAGCCTTTATTAGACGGGAGAATTTACGCAGT	32
CORE-36	6[95]	8[96]	CAAAAATGAACGCGAGGCGTTTTTTTTATT	30
CORE-37	6[111]	4[112]	ATTTTTTGACAAAGTCAGAGGGTACAAAAGAA	32
CORE-38	6[127]	8[128]	ATCCAAATTTGCGGGAGGTTTTGAAAGTACCG	32
CORE-39	7[32]	9[31]	TAGOGTAAGGGTTTTGCTAAACAAAGGAACAA	32
CORE-40	7[48]	8[64]	AAGTTTTGATCAGATATAGAAGGCGCCCAATA	32
CORE-41	7[141]	5[143]	TAAATCAAGAAAACAGCCATATTATAGAGAGA	32
CORE-42	7[173]	5[175]	GCTACAATTTTCTTTCCAGAGCCTAATCCAATAAT	35
CORE-43	8[63]	7[47]	GCAAGCAATCGTCTTTCTGTATGCGATCTA	30
CORE-44	8[79]	6[80]	ATTACCGCTTATCCGGTATTCTAAGAAAATAG	32
CORE-45	8[95]	10[96]	TTCATCGCTCCAAAAGGAGCCTGTCACCCT	30
CORE-46	8[111]	6[112]	GCAAGCOGTAGCGAACCTCCCCGACAAGAAACG	32
CORE-47	8[127]	10[125]	CACTCATCATCAGCTTGCTTTCGATGCAGGGAGTT	35
CORE-48	9[32]	11[31]	CTAAAGGAACTACGAAGGCACCAAAACACTCA	32
CORE-49	9[48]	10[64]	ATAATAATTTTTTCACGTTGAAAAACGAGGGT	32
CORE-50	9[157]	10[157]	TGATACCGATACCCAA	22
CORE-51	10[63]	9[47]	AGCAACGGCTACAGAGTAATGCCATTGCGA	30
CORE-52	10[79]	8[80]	GCATCGGATCTCCAAAAAAAAAGGTAGGAATC	32
CORE-53	10[95]	12[96]	CAGCAGCATGTTTAGACTGGATCGTTTACC	30
CORE-54	10[111]	8[112]	GCGGGATCTTAATTGTATCGGTTTGAGAACAA	32
CORE-55	11[32]	13(31)	TCTTTGACCCTGCTCCATGTTACTAGGGAACC	32
CORE-56	11[48]	12[64]	GATTATACAAAGAAGTTTTGCCAGGCGAGAGG	32
CORE-57	12[63]	11[47]	CTTTTGCACAAGCGCATCCGCGACCCCAGC	30
CORE-58	12[79]	10[80]	CCAAAATAAGGGGGTAATAGTAAAGAAAGACA	32
CORE-59	12[95]	14[96]	AGACGACATACCACATTCAACTAGAAAAAT	30
CORE-60	12[111]	10[112]	ATAACCCTAGCGTCCAATACTGCGCCGCTTTT	32
CORE-61	13[32]	15[31]	GAACTGACGGATATTCATTACCCATAAGGCTT	32
CORE-62	13[48]	14[64]	GAAAGAGGAGGTAGAAAGATTCATGGAACAAC	32
CORE-63	13[104]	12[112]	AATGCAGATACATAACACACTATC	24
CORE-64	14[63]	13[47]	ATTATTACACAGATGCAAGAACCCAACTTT	30
CORE-65	14[79]	12[80]	GAACTAACCAGTTGAGATTTAGGAGATAAAAA	32
CORE-66	15[32]	15[63]	GCCCTGACGAGAACAAATTACCTTATGCGAT	31
CORE-67	15[64]	14[80]	TTTAAGAACTGGCTCATTATACCAAATAAAAC	32
CORE-68	18[47]	20[32]	GAGCTGAAAAGGTGGCATCAATTATCATACAGGCAAGGTTATGACC	46
CORE-69	19[48]	20[64]	TAGCAAAACAGTTGATTCCCAATTGTTTCATT	32
CORE-70	19[80]	18[48]	CGAGTAGAGGTCAATAACCTGTTTAGCTATATTTTCATTTGGGGCGC	47
CORE-71	19[96]	21[95]	GACCATTATAAAATATGCAACTAAACTCCTTTT	32
CORE-72	20[31]	22[32]	CTGTAATAGGATAAAAATTTTTTGTAGGTA	30
CORE-73	20[63]	19[47]	CCATGTAATTAAGCAACAAAAACACAAAAGAAT	32
CORE-74	21[48]	22[64]	CATATATTACAGGTCAGGATTAGACCGGAAGC	32
CORE-75	21[40]	19[79]	TTTAATTGGTACGGTGTCTGGAACTGCGAA	30
CORE-75	21[96]	23[95]	GATAAGAGCGTTTTAATTCGAGCTTTTGAGAG	30
CORE-76	21[96] 21[112]	23(95) 20[104]	TGGGGATGGTAGCTCAACATGTTT	24
CORE-77		24[32]	AAGATTCCACCATCAACATGTTGAGCCAG	24 30
	22[31]			
CORE-79	22[63]	21[47]	AAACTCCATTAAATGCGAGTAATGAGAACCCT	32
CORE-80	23[48]	24[64]	GTTCTAGCTGATAAATTAATGCCGTTGTTAAA	32
CORE-81	23[80]	21[79]	TAGCTATTTCAAAGCGAACCAGAGAGTACC	30
CORE-82	23[96]	25[95]	ATCTACAATTAATATTTTGTTAAAATTTTCGA	32

S21

Figure S18. Cont.

CORE-83	23[112]	21[111]	AGGTCATTAAGACTTCAAATATCGGTCATTTT
CORE-84	23[125]	25[127]	AGAGTCTGGAATTGTATAAGCAAATACCGACA
CORE-85	23[157]	24[157]	CGGTAATCGTATTGATAATCAG
CORE-86	24[31]	26[32]	CITTCATGGATTCTCCGTGGGATGTAGATG
CORE-87	24[63]	23[47]	TCAGCTCATTTTTTAAGCCTTCCTATTCAACC
CORE-88	25[48]	26[64]	CGGATTGAAACAACGCCAACATGTGAGAATCG
CORE-89	25[80]	23[79]	GCAGAGGCATTCGCCGTTAAATTTGAGAGGG
CORE-90	25[96]	27[95]	GCCAGTAATAAAGCCAACGCTCAAGATGCAAA
CORE-91	25[112]	23[111]	TATAAAGTATTTAAATTGTAAACGAGGCTATC
CORE-92	25[128]	27[127]	AAAGGTAAATCATATGCGTTATAAGAAAAC
CORE-93	26[31]	28[32]	GGCGCATACGACCGTATCGGCCCCGCTTCT
CORE-94	26[63]	25[47]	CCATATTTCCGTAATGTACGTTGGACAAACGG
CORE-95	26[162]	28[160]	ATAATTACTAGTTCATCTTCTGACCTATTAGAATC
CORE-96	27[48]	28[64]	ATCGCACTAGGTTGGGTTATATAATTTTAACC
CORE-97	27[80]	25[79]	TAAATGCTCAGTAGGGCTTAATTAATTTAG
CORE-98	27[96]	29[95]	TCCAATCGTTATCAAAATCATAGGACCTGAGC
CORE-99	27[112]	25[111]	AGAACGCGCAAATTCTTACCAGTATAAGAGAA
CORE-100	27[128]	29[127]	TTTTTCAAATTAAGACGCTGAGACAAGAAA
CORE-101	27[192]	29[191]	CCGTGTGACTGTAAATCGTCGCTAGTACATAA
CORE-102	28[31]	30[32]	GGTGCCGCTGCGCAACTGTTGGCCAGCTGG
CORE-103	28[63]	27[47]	TCCGGCTTCCAGCCAGTTCCGGCATCAGGAAG
CORE-104	28[143]	26[141]	TAGCTTAGATATATTTAGTTAATAAAAAGCCTGT
CORE-105	28[159]	30[160]	CTTGAAAATTCATTTGAATTACCTAGCTTGAC
CORE-106	28[175]	26[173]	TTTTCCCAATTTAATGGTTTGATAAGAATAAA
CORE-107	29[48]	30[64]	ATCGGTGCATCGCGCAGAGGCGAAAATACCAA
CORE-108	29[80]	27[79]	TTTCAATTTCTGAGAGACTACCTCTATATG
CORE-109	29[96]	31[95]	AAAAGAAGGAAACAATAACGGATTGAGTGTTG
CORE-110	29[112]	27[111]	ACAAACATAGAGTCAATAGTGAATCAAGACAA
			ACAAAATTGAAAGGAAGGAAGAAGATATTAAA
CORE-111	29[128]	31[127]	
CORE-112	29[192]	31[191]	ATCAATATATCGGAACCCTAAAGGCTACGTGA
CORE-113	30[31]	32[32]	CGAAAGGCGCCAGGGTTTTCCCCGGTCGACT
CORE-114	30[63]	29[47]	GTTACAAAGGGCCTCTCTATTACGGAAGGGCG
CORE-115	30[143]	28[144]	CGTGGCGAAATTACATTTAACAATCATAGCGA
CORE-116	30[159]	32[160]	GGGGAAAGGCGAAAAACCGTCTATTGCCCTTC
CORE-117	30[175]	28[176]	GATTTAGTTTTTAATGGAAACATTAATTAA
CORE-118	31[48]	32[64]	CGTTGTAAATAAATCAAAAGAATAATCGGCAA
CORE-119	31[80]	29[79]	ATAGGGTTCGCCTGATTGCTTTGTTATTCA
CORE-120	31[96]	33[103]	TTCCAGTTGGCGAAAATCCTGTTTGGAAGCATAAAGTGTA
CORE-121	31[112]	29[111]	GAGTCCACAAGCGAAACATCGGGAATGATGAA
CORE-122	31[128]	33[127]	GAACGTGGAGCAAGCGGTCCACGATGAGTG
CORE-123	31[192]	33[191]	ACCATCACCTTTTCACCAGCGAGATGTCGTGC
CORE-124	32[31]	33[63]	CTAGAGGTGGTCATAGCTGTTTCCTGTGTGAATTGTTATCCGCTCA
CORE-125	32[63]	31[47]	AATCCCTTAACGACGGTGCCTGCAAGTCACGA
CORE-126	32[143]	30[144]	AGAGTTGCACTCCAACGTCAAAGGCCGGCGAA
CORE-127	32[159]	32[176]	ACCECCTECECTCACTECCCECTTTCCAETCEGEGAAACCCEEGECAAC
CORE-128	32[175]	30[176]	AGCTGATCAGGGCGATGGCCCAGAGCCCCC
		31[220]	TGGTTTTTCCAAATCAAGTTTTTTGGGGT
CORE-129	32[207]		
CORE-129	32[207]		
CORE-130	33[64]	31[79]	CAATTCCACAACATACGAGCCGATGGTGGTTCCGAAGCCCGAG
		31[79] 31[111]	CAATTCCACAAAATACGAGCCGATGGTGGTTCCGAAGCCCGAG AAGCCTGGGGTGCCTACTGGTTTGCCCCAGCATGGAACAA
CORE-130	33[64]	31[79]	
CORE-130 CORE-131 CORE-132	33[64] 33[104] 33[128]	31[79] 31[111] 32[144]	AAGCCTGGGGTGGCTACTGGTTTGCCCCAGCATGGAACAA AGCTAACTCACATTAATTGCGTTGGCCCTGAG
CORE-130 CORE-131	33[64] 33[104]	31[79] 31[111]	AAGCCTGGGGTGCCTACTGGTTTGCCCCAGCATGGAACAA
CORE-130 CORE-131 CORE-132 CORE-133	33[64] 33[104] 33[128] 33[192]	31[79] 31[111] 32[144] 32[208]	AAGCCTGGGGTGCCTACTGGTTTGCCCCAGCATGGAACAA AGCTAACTCACATTAATTGCGTTGGCCCTGAG CAGCTGCATTAATGAATCGGCCAACGCCAGGG
CORE-130 CORE-131 CORE-132 CORE-133	33[64] 33[104] 33[128] 33[128] 33[192]	31[79] 31[111] 32[144] 32[208] 0[8]	AAGCCTGGGGTGCCTACTGGTTTGCCCCAGCATGGAACAA AGCTAACTCACATTAATTGCGTTGGCCCTGAG CAGCTGCATTAATGAATCGGCCAACGCCAGGG CCCGTATAAACAGTTAGCCTTGAGTAACAGTG
CORE-130 CORE-131 CORE-132 CORE-133	33(64) 33(104) 33(128) 33(192) 1(8) 3(8)	31[79] 31[111] 32[144] 32[208] 0[8] 2[8]	AAGCCTGGGGTGCCTACTGGTTTGCCCCAGCATGGAACAA AGCTAACTCACATTAATTGCGTTGGCCCTGAG CAGCTGCATTAATGAATCGGCCAACGCCAGGG
CORE-130 CORE-131 CORE-132 CORE-133	33(64) 33(104) 33(128) 33(192) 1(8) 3(8)	31[79] 31[111] 32[144] 32[208] 0[8]	AAGCCTGGGGTGCCTACTGGTTTGCCCCAGCATGGAACAA AGCTAACTCACATTAATTGCGTTGGCCCTGAG CAGCTGCATTAATGAATCGGCCAACGCCAGGG CCCGTATAAACAGTTAGCCTTGAGTAACAGTG
CORE-130 CORE-131 CORE-132 CORE-133 CODE-1 CODE-1 CODE-2 CODE-3 - excluded	33(64) 33(104) 33(128) 33(192) 1(8) 3(8) 5(8)	31[79] 31[111] 32[144] 32[208] 0(8) 2[8] 4[8]	AAGCCTGGGGTGCCTACTGGTTTGCCCCAGCATGGAACAA AGCTAACTCACATTAATTGCGTTGGCCCTGAG CAGCTGCATTAATGAATCGGCCAACGCCAGGG CCCGGTATAAAACAGTTAGCCTTGAGTAACAGTG CTCAGTACCAGGCCGGGAGATTAGCCGGGGTTTTG CCACCCTCAGAGCCACGCCAC
CORE-130 CORE-131 CORE-132 CORE-133 CODE-1 CODE-1 CODE-2 CODE-3 - excluded CODE-4 - excluded	33(64) 33(104) 33(128) 33(192) 1(8) 3(8) 5(8) 7(8)	31[79] 31[111] 32[144] 32[208] 0(8] 2[8] 4[8] 6[8]	AAGCCTGGGGTGCCTACTGGTTTGCCCCAGCATGGAACAA AGCTAACTCACATTAATTGCGTTGGCCCTGAG CAGCTGCATTAATGAATCGGCCAACGCCAGGG CCCGGTATAAACAGTTAGCCTTGAGTAACAGTG CTCAGTACCAGGCCGGGAGATTAGCGGGGGTTTTG CCACCTCAGAGCCACGCCAC
CORE-130 CORE-131 CORE-132 CORE-133 CODE-1 CODE-2 CODE-2 CODE-3 - excluded CODE-4 - excluded CODE-5	33(64) 33(104) 33(128) 33(192) 1(8) 3(8) 5(8) 5(8) 7(8) 9(8)	31[79] 31[111] 32[144] 32[208] 0[8] 2[8] 4[8] 6[8] 8[8]	AAGCCTGGGGTGCCTACTGGTTTGCCCCAGCATGGAACAA AGCTAACTCACATTAATTGCGTTGGCCCTGAG CAGCTGCATTAATGAATCGGCCAACGCCAGGG CCCGGTATAAAACAGTTAGCCTTGAGTAACAGTG CTCAGTACCAGGCGGGGAGATTAGCGGGGGTTTTG CCACCCTCAGAGCCACGCCAC
CORE-130 CORE-131 CORE-132 CORE-133 CODE-1 CODE-1 CODE-3 - excluded CODE-4 - excluded CODE-5 CODE-6	33(64) 33(104) 33(128) 33(192) 1(8) 3(8) 5(8) 5(8) 7(8) 9(8) 11(8)	31[79] 31[111] 32[144] 32[208] 0[8] 2[8] 4[8] 6[8] 8[8] 10[8]	AAGCCTGGGGTGCCTACTGGTTTGCCCCAGCATGGAACAA AGCTAACTCACATTAATTGCGTTGGCCCTGAG CAGCTGCATTAATGAATCGGCCAACGCCAGGG CCCGGTATAAACAGTTAGCCCTGAGTAACAGTG CTCAGTACCAGGCCGGGGAGATTAGCGGGGGTTTTG CCACCCTCAGAGCCACGCCCTCAGAACCG CATTCCACAGACAACCACTACACGCCTGTAG CGGAATGAGAATAGAACTACACAGTTCAG CGAAAGAATACACTAACCTAAAACGAAAGAGG
CORE-130 CORE-131 CORE-132 CORE-133 CODE-1 CODE-2 CODE-2 CODE-3 - excluded CODE-4 - excluded CODE-5	33(64) 33(104) 33(128) 33(192) 1(8) 3(8) 5(8) 5(8) 7(8) 9(8) 11(8) 13(8)	31[79] 31[111] 32[144] 32[208] 0[8] 2[8] 4[8] 6[8] 8[8]	AAGCCTGGGGTGCCTACTGGTTTGCCCCAGCATGGAACAA AGCTAACTCACATTAATTGCGTTGGCCCTGAG CAGCTGCATTAATGAATCGGCCAACGCCAGGG CCCGGTATAAAACAGTTAGCCTTGAGTAACAGTG CTCAGTACCAGGCCGGGGACTTAGCCGGGGTTTTG CCACCCTCAGAGCCAGGCCACCCTCAGAACCG CATTCCACAGACAACCACTACAACGCTGTAG CGGAGTGAGAATACACTACAACGTTTCAACGG CGAAGGAATACACTAACGAAACGA
CORE-130 CORE-131 CORE-132 CORE-133 CODE-1 CODE-1 CODE-3 - excluded CODE-4 - excluded CODE-5 CODE-6	33(64) 33(104) 33(128) 33(192) 1(8) 3(8) 5(8) 5(8) 7(8) 9(8) 11(8)	31[79] 31[111] 32[144] 32[208] 0[8] 2[8] 4[8] 6[8] 8[8] 10[8]	AAGCCTGGGGTGCCTACTGGTTTGCCCCAGCATGGAACAA AGCTAACTCACATTAATTGCGTTGGCCCTGAG CAGCTGCATTAATGAATCGGCCAACGCCAGGG CCCGGTATAAACAGTTAGCCCTGAGTAACAGTG CTCAGTACCAGGCCGGGGAGATTAGCGGGGGTTTTG CCACCCTCAGAGCCACGCCCTCAGAACCG CATTCCACAGACAACCACTACACGCCTGTAG CGGAATGAGAATAGAACTACACAGTTCAG CGAAAGAATACACTAACCTAAAACGAAAGAGG
CORE-130 CORE-131 CORE-132 CORE-133 CODE-1 CODE-1 CODE-3 - excluded CODE-4 - excluded CODE-5 CODE-6 CODE-6 CODE-7 CODE-8	33(64) 33(104) 33(128) 33(192) 1(8) 3(8) 5(8) 7(8) 9(8) 11(8) 11(8) 11(8) 13(8) 15(8)	31(79) 31(111) 32(144) 32(206) 0(8) 2(8) 4(8) 6(8) 8(8) 10(8) 12(8) 12(8) 14(8)	AAGCCTGGGGTGGCTACTGGTTTGCCCCAGCATGGAACAA AGCTAACTCACATTAATTGCGTTGGCCCTGAG CAGCTGCATTAATGAATCGGCCAACGCCAGGG CCCGGTATAAACAGTTAGCCTTGAGTAACAGTG CTCAGTACCAGGCCGGCACCTCAGAACGG CACCCTCAGAGCCACGCCAC
CORE-130 CORE-131 CORE-132 CORE-133 CODE-1 CODE-1 CODE-2 CODE-3 - excluded CODE-5 CODE-6 CODE-6 CODE-7 CODE-8 CODE-8 CODE-9	33(64) 33(104) 33(128) 33(192) 1(8) 3(8) 5(8) 7(8) 9(8) 11(8) 13(8) 15(8) 15(8) 19(8)	31[79] 31[111] 32[144] 32[208] 0[8] 2[8] 4[8] 6[8] 8[8] 10[8] 12[8] 14[8] 14[8]	AAGCCTGGGGTGGCTACTGGTTTGCCCCAGCATGGAACAA AGCTAACTCACATTAATTGCGTTGGCCCTGAG CAGCTGCATTAATGAATCGGCCAACGCCAGGG CCCGGTATAAACAGTTAGCCTTGAGTAACAGTG CTCAGTACCAGGCCGGACGCTCAGAACGG CACCCTCAGAGCCACGCCAC
CORE-130 CORE-131 CORE-132 CORE-133 CODE-1 CODE-1 CODE-2 CODE-3 - excluded CODE-3 - excluded CODE-5 CODE-5 CODE-6 CODE-7 CODE-8 CODE-9 CODE-10	33(64) 33(104) 33(128) 33(192) 1(8) 3(8) 5(8) 7(8) 9(8) 11(8) 13(8) 13(8) 15(8) 19(8) 21(8)	31[79] 31[111] 32[144] 32[208] 0[8] 2[8] 4[8] 6[8] 8[8] 10[8] 12[8] 14[8] 18[8] 20[8]	AAGCCTGGGGTGCCTACTGGTTTGCCCCAGCATGGAACAA AGCTAACTCACATTAATTGCGTTGGCCCTGAG CAGCTGCATTAATGAATCGGCCAACGCCAGGG CCCGGTATTAAATGAATCGGCCAACGCCAGGG CCCCGTATAAACAGTTAGCCCTGAGTAACAGTG CTCAGTACCAGGCCGGCCACCCTCAGAACGG CCCCTCAGAGCACCACCCACCTCAGAACGG CATCCACAGACAACCACCTACAACGCCTGTAG CGGAATGAGAATAGAACTTCAACAGTTACAG CGAAAGAATACACTAACCTAAAACGAAGAGG CAGACGGTCAATCAACTATCAACGTAACAAAG CGTCACTCACTGACAACTACCAACGTAACAAAG CCTTCATCACGACAACTACCAACGTAACAAAG CCTTCACTCACTAACTACTACTAATAGTAGTAG CCTTTATTTCAACGCCAACTTTTGCGGGAGAAG
CORE-130 CORE-131 CORE-132 CORE-132 CORE-133 CODE-1 CODE-2 CODE-3 - excluded CODE-4 - excluded CODE-5 CODE-6 CODE-6 CODE-7 CODE-8 CODE-9 CODE-10 CODE-10 CODE-11	33(64) 33(104) 33(128) 33(192) 1(8) 3(8) 5(8) 5(8) 7(8) 9(8) 11(8) 13(8) 13(8) 15(8) 15(8) 19(8) 21(8) 23(8)	31[79] 31[111] 32[144] 32[206] 0[8] 2[8] 4[8] 4[8] 10[8] 12[8] 14[8] 18[8] 20(8] 22[8]	AAGCCTGGGGTGCCTACTGGTTTGCCCCAGCATGGAACAA AGCTAACTCACATTAATTGCGTTGGCCCTGAG CAGCTGCATTAATGAATCGGCCAACGCCAGGG CCCGGTATAAACAGTTAGCCCTGAGTAACAGTG CTCAGTACCAGGCCGGCAGCACTGCAGACGGG CCCGTCAGAGCAACGCACGCCCTCAGAACGG CACCCTCAGAGCCAGCCACGCCTCAGAACGG CATTCCACAGACAACCACTACAACGGTGAG CGGAAGAATACAACTAACAACGTAACAAGG CGAAGGACTACACTAAAACGGAACGG
CORE-130 CORE-131 CORE-132 CORE-133 CODE-1 CODE-1 CODE-2 CODE-3 - excluded CODE-3 - excluded CODE-5 CODE-5 CODE-6 CODE-7 CODE-8 CODE-9 CODE-10	33(64) 33(104) 33(128) 33(192) 1(8) 3(8) 5(8) 7(8) 9(8) 11(8) 13(8) 13(8) 15(8) 19(8) 21(8)	31[79] 31[111] 32[144] 32[208] 0[8] 2[8] 4[8] 6[8] 8[8] 10[8] 12[8] 14[8] 18[8] 20[8]	AAGCCTGGGGTGCCTACTGGTTTGCCCCAGCATGGAACAA AGCTAACTCACATTAATTGCGTTGGCCCTGAG CAGCTGCATTAATGAATCGGCCAACGCCAGGG CCCGGTATTAAATGAATCGGCCAACGCCAGGG CCCCGTATAAACAGTTAGCCCTGAGTAACAGTG CTCAGTACCAGGCCGGCGGCGCTTTG CCACCCTCAGACACCACCCACCTCAGAACCG CGCTCAGCAACAACCACCTACAACGCCTGTAG CGGACTGAGAATAGAACTATCAACAGTTACAG CGAAAGAATACACTAACCTAAAACGAAGAGG CAGACGGTCAATCAACTATCAACGTAACAAAG CGTCACTCACTGACAACTACCAACGTAACAAAG CGTCACTCACTGACAACTACCAACGTAACAAAG CCTTCACTCACTAACTACTACTAGTAGTAGTAG CCTTTATTTCAACGCCAACTCTTAGTAGTAGTAG CCTTTATTTCAACGCCACCTTATGCGCGGAGAAG
CORE-130 CORE-131 CORE-132 CORE-132 CORE-133 CODE-1 CODE-2 CODE-3 - excluded CODE-4 - excluded CODE-5 CODE-6 CODE-6 CODE-7 CODE-8 CODE-9 CODE-10 CODE-10 CODE-11	33(64) 33(104) 33(128) 33(192) 1(8) 3(8) 5(8) 5(8) 7(8) 9(8) 11(8) 13(8) 15(8) 15(8) 19(8) 19(8) 21(8) 22(8) 25(8)	31[79] 31[111] 32[144] 32[208] 0[8] 2[8] 4[8] 6[8] 10[8] 12[8] 14[8] 12[8] 14[8] 18[8] 20[8] 22[8] 24[8] 24[8]	AAGCCTGGGGTGCCTACTGGTTTGCCCCAGCATGGAACAA AGCTAACTCACATTAATTGCGTTGGCCCTGAG CAGCTGCATTAATGAATCGGCCAACGCCAGGG CCCGTATAAACAGTTAGCCTTGAGTAACAGTG CTCAGTACCAGGCGGGGAGATTAGCGGGGGTTTTG CCACCCTCAGAGCCACGCCAC
CORE-130 CORE-131 CORE-132 CORE-133 CODE-1 CODE-2 CODE-3 - excluded CODE-5 CODE-6 CODE-6 CODE-7 CODE-7 CODE-8 CODE-7 CODE-10 CODE-11 CODE-11 CODE-12 CODE-12 - excluded	33(64) 33(104) 33(128) 33(192) 1(8) 3(8) 5(8) 7(8) 9(8) 11(8) 13(8) 15(8) 15(8) 15(8) 15(8) 15(8) 15(8) 15(8) 15(8) 25(8) 25(8) 27(8)	31[79] 31[111] 32[144] 32[208] 0(8] 2(8] 4(8) 6(8] 10(8) 12[8] 14[8] 14[8] 18[8] 20[8] 22[8] 24[8] 26[8]	AAGCCTGGGGTGCCTACTGGTTTGCCCCAGCATGGAACAA AGCTAACTCACATTAATTGCGTTGGCCCTGAG CAGCTGCATTAATGAATCGGCCAACGCCAGGG CCCGTATTAATGAATCGGCCAACGCCAGGG CTCAGTACCAGGCCAGG
CORE-130 CORE-131 CORE-132 CORE-133 CODE-1 CODE-1 CODE-2 CODE-3 - excluded CODE-5 CODE-6 CODE-6 CODE-7 CODE-8 CODE-9 CODE-10 CODE-11 CODE-13 - excluded CODE-13 - excluded	33(64) 33(104) 33(128) 33(192) 1(8) 3(8) 5(8) 5(8) 9(8) 11(8) 13(8) 15(8) 15(8) 15(8) 19(8) 21(8) 23(8) 23(8) 25(8) 27(8) 29(8)	31[79] 31[111] 32[144] 32[208] 0[8] 2[8] 4[8] 6[8] 8[8] 10[8] 12[8] 14[8] 14[8] 18[8] 20[8] 22[8] 24[8] 26[8] 28[8]	AAGCCTGGGGTGCCTACTGGTTTGCCCCAGCATGGAACAA AGCTAACTCACATTAATTGCGTTGGCCCTGAG CAGCTGCATTAATGAATCGGCCAACGCCAGGG CCCGGTATAAAGAGTTAGCCTTGAGTAACAGTG CTCAGTACCAGGCCGGGACATTAGCGGGGTTTTG CCACCCTCAGAGCCACGCCAC
CORE-130 CORE-131 CORE-132 CORE-132 CODE-1 CODE-1 CODE-2 CODE-3 - excluded CODE-5 CODE-6 CODE-6 CODE-7 CODE-8 CODE-9 CODE-10 CODE-11 CODE-12 CODE-12 CODE-13 - excluded CODE-14 - excluded CODE-15	33(64) 33(104) 33(128) 33(192) 1(8) 3(8) 5(8) 7(8) 9(8) 11(8) 13(8) 13(8) 15(8) 15(8) 19(8) 21(8) 23(8) 25(8)	31[79] 31[111] 32[144] 32[208] 0[8] 2[8] 4[8] 6[8] 8[8] 10[8] 12[8] 14[8] 12[8] 14[8] 20[8] 22[8] 22[8] 24[8] 24[8] 26[8] 28[8] 30[8]	AAGCCTGGGGTGCCTACTGGTTTGCCCCAGCATGGAACAA AGCTAACTCACATTAATTGCGTTGGCCCTGAG CAGCTGCATTAATGAATCGGCCAACGCCAGGG CCCGGTATAAACAGTTAGCCCTGGGTAACGCGGG CTCAGTACCAGGCCGGCGGCCTTGGGCCCTGGAGCCGGGCCCCCCGGCGGGGGGCCCCCGCGGGGGGGG
CORE-130 CORE-131 CORE-132 CORE-133 CODE-1 CODE-1 CODE-2 CODE-3 - excluded CODE-5 CODE-6 CODE-6 CODE-7 CODE-8 CODE-9 CODE-10 CODE-11 CODE-13 - excluded CODE-13 - excluded	33(64) 33(104) 33(128) 33(192) 1(8) 3(8) 5(8) 5(8) 9(8) 11(8) 13(8) 15(8) 15(8) 15(8) 19(8) 21(8) 23(8) 23(8) 25(8) 27(8) 29(8)	31[79] 31[111] 32[144] 32[208] 0[8] 2[8] 4[8] 6[8] 8[8] 10[8] 12[8] 14[8] 14[8] 18[8] 20[8] 22[8] 24[8] 26[8] 28[8]	AAGCCTGGGGTGCCTACTGGTTTGCCCCAGCATGGAACAA AGCTAACTCACATTAATTGCGTTGGCCCTGAG CAGCTGCATTAATGAATCGGCCAACGCCAGGG CCCGGTATAAAGAGTTAGCCTTGAGTAACAGTG CTCAGTACCAGGCCGGGACATTAGCGGGGTTTTG CCACCCTCAGAGCCACGCCAC
CORE-130 CORE-131 CORE-132 CORE-132 CODE-1 CODE-1 CODE-2 CODE-3 - excluded CODE-5 CODE-6 CODE-6 CODE-7 CODE-8 CODE-9 CODE-10 CODE-11 CODE-12 CODE-12 CODE-13 - excluded CODE-14 - excluded CODE-15	33(64) 33(104) 33(128) 33(192) 1(8) 3(8) 5(8) 7(8) 9(8) 11(8) 13(8) 13(8) 15(8) 15(8) 19(8) 21(8) 23(8) 25(8)	31[79] 31[111] 32[144] 32[208] 0[8] 2[8] 4[8] 6[8] 8[8] 10[8] 12[8] 14[8] 12[8] 14[8] 20[8] 22[8] 22[8] 24[8] 24[8] 26[8] 28[8] 30[8]	AAGCCTGGGGTGCCTACTGGTTTGCCCCAGCATGGAACAA AGCTAACTCACATTAATTGCGTTGGCCCTGAG CAGCTGCATTAATGAATCGGCCAACGCCAGGG CCCGGTATAAACAGTTAGCCCTGAGTAACAGTG CTCAGTACCAGGCCGGCCACCCTCAGAACGG CCCGGTACCAGACCACCCACGCCCTCAGAACGG CATCCCACAGACAACCACGCCTGTGAG CGGAAGACAACCACGCACGCCTGTGAG CGGAAGACTACACTAACACGCTGTAG CGGAAGACTACACTAACACGTTCAGACGG CGAAGACTACACTAACACGTACACGGCGG CATCCACTCAGTGAAAATCAACGCAGAGGG CATTAACATCCAATAACTAACTAACGAAGAGG CATTAACATCCAATAACTAACTAACGAAAGAGG CCTTTATTTCAACGCCAACTTTTGCGGGAAGGG CCTTTATTTCAACGCCAACTTTTGCGGGAAGAGG CCTTTATTTCAACGCCAACTTTTGCGGGAAGAGG CCTTTATTTCAACGCCAACTTTTAGTAGTAGG CCTTTATTTCAACGCCAACTTTTAACTGCGGAAGAGG CCGGGGGCCAGTCAAATAAAACGGTGAGAAAGG CCGGTTAACAACCCGTCCAACATTAAATGTGGG CCAGTTTGAGGGGAACCGGCCAACGCG CCAGTTGCGCTTCAGGGAAACCAGCCAAAGCG CCATTTCAGGGGAACCCAGCCAAAGCG CCATTTCAGGGGAACCCAGCCAAAGCG CCATTTCAGGGGAACCCAGCCAAAGCG CCATTTCAGGGGAACCCAGCCAAAGCG
CORE-130 CORE-131 CORE-132 CORE-132 CODE-1 CODE-1 CODE-2 CODE-3 - excluded CODE-5 CODE-6 CODE-6 CODE-7 CODE-8 CODE-9 CODE-10 CODE-11 CODE-12 CODE-12 CODE-13 - excluded CODE-14 - excluded CODE-15	33(64) 33(104) 33(128) 33(192) 1(8) 3(8) 5(8) 7(8) 9(8) 11(8) 13(8) 13(8) 15(8) 15(8) 19(8) 21(8) 23(8) 25(8)	31[79] 31[111] 32[144] 32[208] 0[8] 2[8] 4[8] 6[8] 8[8] 10[8] 12[8] 14[8] 12[8] 14[8] 20[8] 22[8] 22[8] 24[8] 24[8] 26[8] 28[8] 30[8]	AAGCCTGGGGTGCCTACTGGTTTGCCCCAGCATGGAACAA AGCTAACTCACATTAATTGCGTTGGCCCTGAG CAGCTGCATTAATGAATCGGCCAACGCCAGGG CCCGGTATAAACAGTTAGCCCTGAGTAACAGTG CTCAGTACCAGGCCGGCCACCCTCAGAACGG CCCGGTACCAGACCACCCACGCCCTCAGAACGG CATCCCACAGACAACCACGCCTGTGAG CGGAAGACAACCACGCACGCCTGTGAG CGGAAGACTACACTAACACGCTGTAG CGGAAGACTACACTAACACGTTCAGACGG CGAAGACTACACTAACACGTACACGGCGG CATCCACTCAGTGAAAATCAACGCAGAGGG CATTAACATCCAATAACTAACTAACGAAGAGG CATTAACATCCAATAACTAACTAACGAAAGAGG CCTTTATTTCAACGCCAACTTTTGCGGGAAGGG CCTTTATTTCAACGCCAACTTTTGCGGGAAGAGG CCTTTATTTCAACGCCAACTTTTGCGGGAAGAGG CCTTTATTTCAACGCCAACTTTTAGTAGTAGG CCTTTATTTCAACGCCAACTTTTAACTGCGGAAGAGG CCGGGGGCCAGTCAAATAAAACGGTGAGAAAGG CCGGTTAACAACCCGTCCAACATTAAATGTGGG CCAGTTTGAGGGGAACCGGCCAACGCG CCAGTTGCGCTTCAGGGAAACCAGCCAAAGCG CCATTTCAGGGGAACCCAGCCAAAGCG CCATTTCAGGGGAACCCAGCCAAAGCG CCATTTCAGGGGAACCCAGCCAAAGCG CCATTTCAGGGGAACCCAGCCAAAGCG
CORE-130 CORE-131 CORE-132 CORE-133 CODE-1 CODE-2 CODE-3 - excluded CODE-5 CODE-6 CODE-7 CODE-8 CODE-7 CODE-8 CODE-9 CODE-10 CODE-11 CODE-12 CODE-13 - excluded CODE-14 - excluded CODE-14 - excluded CODE-15 CODE-15 CODE-16	33(64) 33(104) 33(128) 33(192) 1(8) 3(8) 5(8) 9(8) 11(8) 9(8) 11(8) 13(8) 15(8) 19(8) 21(8) 23(8) 25(8) 27(8) 29(8) 31(8) 33(8) 24(175)	31[79] 31[111] 32[144] 32[206] 0[8] 2[8] 4[8] 6[8] 8[8] 10[8] 12[8] 14[8] 12[8] 14[8] 18[8] 20[8] 22[8] 24[8] 26[8] 26[8] 28[8] 30[8] 32[8] 9[175]	AAGCCTGGGGTGCCTACTGGTTTGCCCCAGCATGGAACAA AGCTAACTCACATTAATTGCGTTGGCCCTGAG CAGCTGCATTAATGAATCGGCCAGGCCA
CORE-130 CORE-131 CORE-132 CORE-132 CORE-133 CODE-1 CODE-2 CODE-3 - excluded CODE-4 - excluded CODE-5 CODE-6 CODE-7 CODE-8 CODE-10 CODE-10 CODE-11 CODE-12 CODE-12 CODE-13 - excluded CODE-14 - excluded CODE-15 CODE-16 HINGE	33(64) 33(104) 33(128) 33(192) 1(8) 3(8) 5(8) 7(8) 9(8) 11(8) 13(8) 13(8) 15(8) 19(8) 21(8) 23(8) 25(8) 27(8) 29(8) 31(8) 33(8) 24(175) 0(231)	31[79] 31[111] 32[144] 32[208] 0[8] 2[8] 4[8] 6[8] 8[8] 10[8] 12[8] 14[8] 14[8] 20[8] 22[8] 24[8] 26[8] 24[8] 26[8] 24[8] 30[8] 32[8] 9[175] 1[231]	AAGCCTGGGGTGCCTACTGGTTTGCCCCAGCATGGAACAA AGCTAACTCACATTAATTGCGTTGGCCCTGAG CAGCTGCATTAATGAATCGGCCAACGCCAGGG CCCGTATAAACAGTTAGCCTTGGGCCTGAG CTCAGTACCAGGCCGGCCACCCTCAGAACGG CTCAGTACCAGGCCAGCCCACCCTCAGAACGG CATCCACAGACAACCACCTACAACGCCTGTAG CGGAATGACAACAACCATCACAGCTGTAG CGGAATGACAACAACCATCACAGCTGTAG CGGAATGACAACAACCATCACAGCTGTAG CGGAATGACAACAACCATCAAAACGAAGGG CAGACGGTCAATCATATAGCCGGAACGAGGG CAGACGGTCAATCATATAGCCGGAACGAGGG CATCACAATAAACTACTAATAGTAGTAGG CCTTCATTCAGTGAAAATCAACGAAGGG CATTAACATCCAATAAACTACTAATAGTAGTAGG CCTTTATTTCAACGCGAAACGAAGGG CCTTTATTTCAACGCGAAACGATGGAGAAAGG CCGGGAGACAGTCAAATAAAACGACTACAACAAAGG CGAGTTAACATCCAATAAACTACTTAATTGTAGTAG CCAGTTGGCGTCAACATTAAAACGGCGAAAGGG CCGAGTTAACATCCAACGAACCATCGGCCAAGGG CCAGTTGGGGGAACCGAGCATGTCCAACAACCAACGACGG CCAGTTGGGGTAACCATGTCAACAACAACCATCGCCCAGTTGCGGCC ACCAGGAAACTAGCAACCACCCTCAGAGCGGC
CORE-130 CORE-131 CORE-132 CORE-133 CODE-1 CODE-2 CODE-3 - excluded CODE-5 CODE-6 CODE-7 CODE-8 CODE-7 CODE-8 CODE-9 CODE-10 CODE-11 CODE-12 CODE-13 - excluded CODE-14 - excluded CODE-14 - excluded CODE-15 CODE-15 CODE-16	33(64) 33(104) 33(128) 33(192) 1(8) 3(8) 5(8) 9(8) 11(8) 9(8) 11(8) 13(8) 15(8) 19(8) 21(8) 23(8) 25(8) 27(8) 29(8) 31(8) 33(8) 24(175)	31[79] 31[111] 32[144] 32[206] 0[8] 2[8] 4[8] 6[8] 8[8] 10[8] 12[8] 14[8] 12[8] 14[8] 18[8] 20[8] 22[8] 24[8] 26[8] 26[8] 28[8] 30[8] 32[8] 9[175]	AAGCCTGGGGTGCCTACTGGTTTGCCCCAGCATGGAACAA AGCTAACTCACATTAATTGCGTTGGCCCTGAG CAGCTGCATTAATGAATCGGCCAGGCCA
CORE-130 CORE-131 CORE-132 CORE-132 CORE-133 CODE-1 CODE-2 CODE-3 - excluded CODE-4 - excluded CODE-5 CODE-6 CODE-7 CODE-8 CODE-10 CODE-10 CODE-11 CODE-12 CODE-12 CODE-13 - excluded CODE-14 - excluded CODE-15 CODE-16 HINGE	33(64) 33(104) 33(128) 33(192) 1(8) 3(8) 5(8) 7(8) 9(8) 11(8) 13(8) 13(8) 13(8) 15(8) 15(8) 21(8) 22(8) 22(8) 22(8) 25(8) 27(8) 29(8) 31(8) 33(8) 24(175) 0(231) 4(210)	31[79] 31[111] 32[144] 32[206] 0[8] 2[8] 4[8] 2[8] 4[8] 10[8] 12[8] 14[8] 20[8] 22[8] 24[8] 24[8] 22[8] 24[8] 24[8] 26[8] 28[8] 30[8] 32[8] 9[175] 1[231] 3[220]	AAGCCTGGGGTGCCTACTGGTTTGCCCCAGCATGGAACAA AGCTAACTCACATTAATTGCGTTGGCCCTGAG CAGCTGCATTAATGAATCGGCCAACGCCAGGG CCCGTATAAACAGTTAGCCTTGGCCCTGAG CTCAGTACCAGGCCGGCCACCCTCAGAACGG CTCAGTACCAGGCCGGCCACCCTCAGAACGG CCCGTATCACAGCACCCCCTGAGACGG CATTCCACAGACAACCACCACGCCTGTAG CGGAATGACAACAACTTACACGGCTGTAG CGGAATGACAACAACCATCACAGGTTTCAG CGAAAGAATACAACTAACCTAAAACGAAGAGG CAGACGGTCAATCAATACGCAGACGACGGCG CTGCTCATTCAGTGGAAAATCAACGAAGAGG CATTCACATGAAAATCAACTAACGAAGAGG CCTTCATTCAGTGAAAATCAAACGAAGGG CCTTCATTCAGTGAAAATCAAACGAAGGG CCTTTATTTCAACGCCAACACTTAACTAGTAGTAGG CCGGAGACAGTCAAATAAAACGGGGGAACGG CCGGGGGCAACCGTCAACATTAAATGTGGGG CGAGTTAACATCCAATAAACGGCTGAGAAAGG CCAGTTTGAGTGGGAAACCAGCCAACGG CCAGTTGGCGTATCCAGTGACAACGACGCG CCAGTTGGCGTAACCAGCCAACGCATCGGCCAGGTTGCGGCC ACCAGGAACCAACCAACCACCCTCAGAGCGGCC
CORE-130 CORE-131 CORE-132 CORE-132 CORE-133 CODE-1 CODE-2 CODE-3 - excluded CODE-5 CODE-6 CODE-7 CODE-6 CODE-7 CODE-8 CODE-9 CODE-10 CODE-10 CODE-11 CODE-12 CODE-13 - excluded CODE-14 - excluded CODE-15 CODE-15 CODE-15 CODE-16 HINGE EDGE-A EDGE-A EDGE-A EDGE-A	33[64] 33[104] 33[128] 33[192] 1[8] 3[8] 5[8] 7[8] 9[8] 11[8] 13[8] 15[8] 15[8] 15[8] 15[8] 15[8] 15[8] 25[8] 25[8] 27[8] 25[8] 25[8] 27[8] 25[8] 25[8] 27[8] 29[8] 31[8] 33[8] 24[175] 0[231] 4[210] 5[200]	31[79] 31[111] 32[144] 32[206] 0[8] 2[8] 4[8] 4[8] 4[8] 10[8] 12[8] 14[8] 14[8] 14[8] 12[8] 14[8] 20[8] 22[8] 24[8] 26[8] 26[8] 26[8] 30[8] 32[8] 9[175] 1[231] 3[220] 5[210]	AAGCCTGGGGTGCCTACTGGTTTGCCCCAGCATGGAACAA AGCTAACTCACATTAATTGCGTTGGCCCTGAG CAGCTGCATTAATGAATCGGCCAGGGCCCCTGAG CAGCTGCATTAATGAATCGGCCAGGGCGCCCTGAG CCGGTATAAAACAGTTAGCCCTGAGACGGGGGTTTTG CCACCCTCAGAGCAACGCCAGGCCAG
CORE-130 CORE-131 CORE-132 CORE-133 CORE-133 CODE-1 CODE-2 CODE-3 - excluded CODE-4 - excluded CODE-5 CODE-6 CODE-7 CODE-8 CODE-9 CODE-10 CODE-11 CODE-12 CODE-13 - excluded CODE-14 - excluded CODE-15 CODE-15 CODE-16 CODE-17 CODE-10 CODE-1	33(64) 33(104) 33(128) 33(192) 1(8) 3(8) 5(8) 7(8) 9(8) 11(8) 15(8) 19(8) 21(8) 23(8) 24(8) 25(8) 27(8) 29(8) 31(8) 33(8) 24(175) 0(231) 4(210) 5(200) 6(191)	31[79] 31[111] 32[144] 32[206] 0[8] 2[8] 4[8] 4[8] 4[8] 10[8] 12[8] 10[8] 12[8] 14[8] 12[8] 20[8] 22[8] 24[8] 26[8] 28[8] 30[8] 32[8] 9[175] 1[231] 3[220] 5[210] 7[199]	AAGCCTGGGGTGCCTACTGGTTTGCCCCAGCATGGAACAA AGCTAACTCACATTAATTGCGTTGGCCCTGAG CAGCTGCATTAATGAATCGGCCAGGCCA
CORE-130 CORE-131 CORE-132 CORE-133 CODE-1 CODE-1 CODE-2 CODE-3 - excluded CODE-5 CODE-6 CODE-6 CODE-7 CODE-8 CODE-9 CODE-10 CODE-10 CODE-12 CODE-13 - excluded CODE-13 - excluded CODE-14 - excluded CODE-15 CODE-15 CODE-16 EDGE-A EDGE-A EDGE-A EDGE-A EDGE-A EDGE-A EDGE-A	33(64) 33(104) 33(128) 33(192) 1(8) 3(8) 5(8) 9(8) 11(8) 9(8) 11(8) 13(8) 15(8) 19(8) 21(8) 23(8) 25(8)	31[79] 31[111] 32[144] 32[208] 0[8] 2[8] 4[8] 4[8] 4[8] 10[8] 12[8] 14[8] 12[8] 14[8] 18[8] 20[8] 22[8] 24[8] 24[8] 26[8] 28[8] 30[8] 32[8] 9[175] 1[231] 3[220] 5[210] 7[199] 13[135]	AAGCCTGGGGTGCCTACTGGTTTGCCCCAGGATGGAACAA AGCTAACTCACATTAATTGCGTTGGCCCTGAG CAGCTGCATTAATGAATCGGCCAACGCCAGGG CCCGTGCATTAATGAATCGGCCAACGCCAGGG CCCGGTATAAACAGTTAGCCCTGGAGTAACAGTG CTCAGTACCAGGCCGGCCCTCAGAACGCG CCCGTGCATTAACGCCAGCCCCTCAGAACGG CCCGCGACACACCACCCCTCAGAACGG CATCCACAGACAACCACCTACAACGCCTGTAG CGGAATGACAACAACCATCACAGTTTCAG CGGAATGACAACAACCTAACACGCTGTAG CGGAATGACAACAACTAACCAACAGTTTCAG CGGAATGACAACAACCTAACACGCTGTAG CGGAATGACAACTACCTAAAACGAAAGAGG CCGGACGGTCAATCAACTAACAACGAAGAGG CCGGCGTCAATCAACTAACTAACTAACTAACTAACGAAAGAGG CCTTCATTCACGCAACACCTACAACGAACGAGGG CCTTCATTCACGCAACACCTTAAATGTAGTAG CCTTTATTCAACGCCAACACTTAAATGTGGAG CCCGGGGGACACGTCAACATTAAATGTGGAG CCCAGTTTGACGGGAAACCGGCGAAAGGG CCAGTTTGACGGGAAACCGAGCCAAAGCG CCAGTTGACGGGAAACCAGCCGCAAGCG CCAGTTGGGGTAACCAACCACCACCGCCAGTTGCGCC ACCAGGAACCAACCAACCACCCTCAGAGCGCC TTAACGTACCAACCAACCAACCAACCACCGCCCAGTTGCGCC ACCAGGAACCAACCAACCAACCACCCACCCCCGGGAGAACGG CCAGTTGCGGGAAACCAACCAACCAACCACCACCGCCCC TTAACGCAATC CAGGGGAAACTAGCATCTTAACC TAGTAAGCAACCCACCACCACCCTCAGAGCGCC TTAACGGGAAACTAGCAACCAACCAACCATCGCCCAGTTGCGGCC TTACGGAAACCAACCAACCAACCAACCACCACCGCCCCCCCC
CORE-130 CORE-131 CORE-132 CORE-132 CORE-133 CODE-1 CODE-1 CODE-3 - excluded CODE-4 - excluded CODE-5 CODE-6 CODE-7 CODE-8 CODE-10 CODE-10 CODE-10 CODE-11 CODE-12 CODE-12 CODE-13 - excluded CODE-14 - excluded CODE-14 - excluded CODE-15 CODE-16 HINGE EDGE-A EDGE-A EDGE-A EDGE-A EDGE-A EDGE-A EDGE-A EDGE-A EDGE-A EDGE-A EDGE-A	33(64) 33(104) 33(128) 33(192) 1(8) 3(8) 5(8) 7(8) 9(8) 11(8) 13(8) 13(8) 13(8) 13(8) 13(8) 13(8) 13(8) 14(8) 22(8) 22(8) 27(8) 29(8) 31(8) 33(8) 24(175) 0(231) 4(210) 5(200) 6(191) 12(130) 14(95)	31[79] 31[111] 32[144] 32[206] 0[8] 2[8] 4[8] 4[8] 4[8] 10[8] 12[8] 10[8] 12[8] 14[8] 12[8] 20[8] 22[8] 24[8] 26[8] 28[8] 30[8] 32[8] 9[175] 1[231] 3[220] 5[210] 7[199]	AAGCCTGGGGTGCCTACTGGTTTGCCCCAGCATGGAACAA ACCTAACTCACATTAATTGCGTTGGCCCTGAG CAGCTGCATTAATGAATCGGCCAGGGGG CCCGGTATAAACAGTTAGCCCTTGAGTAACAGTG CTCAGTACCAGGCCGGGCCTTGAGTAACAGTG CTCAGTACCAGGCCGGCCACCCTCAGAACGG CATCCCAGAGCAACCACCTGCAGACGCGGG CATCCCAGAGCAACCACCTACAACGCCTGTAG GGAAGAATACAACTAACACGTACAGGTGTAG GGAAGAATACAACTAACACGTAACAGGTG CGAAGCGGTCAATCATACACCTAAAACGAAAGAGG CAGACGGTCAATCATATAGCCGGAACGAGGGG CAGACGGTCAATCATATAGCCGGAACGAGGGG CTGCTCATTCAGTGAAAATCAACGTAACAAAG GGAAGAGATACAACTAACTAACTAACGAAAGAGG CCTGCTTCATTCAGGAAAATCAACGTAACAAAG CGTTTAACTCCAATAAACTAACTTAAGTAGTAG CGATTAACATCCAATAAACTAACTTAAGTAGTAG CCTTTATTCAACGCCAACCTTTAAGTAGGAGAGG CCGGGGAGACAGTCAACTATAAGTGGGGAAAGGG CGAGTTAACATCCACGTCAACATTAGTAGTAGG CCAGTTTGAGGGGAACCGGCCAACGGGGCG CTGGATTGGGAAACTAGCATGTCCACAACAACCATCGGCCAAGCG CTGGAATTGGTAATCAACCACCCTCAGAGCGCC TTACCGGAAACCTAGCAATCTAACTACGCAAAGCG CCGGGGAAACTAGCATGTCAACAACAACCATCGGCCAGGTTGGGGC ACCAGGAACCAACCAACCACCCTCAGAGCGCC TTACCGGAAACTAGCAACCATCGGCAAAGCG CGAGTATACGTATCCTGCAACAATCAGGAATTGGG CTTAGGTATCC GGAGGGGAACCTAGCAACAACCAACCAACCATCGGCCAAGGC CTTAGGCTATCC GGAGGGAAACTAGCAACCTTCAGGAGCGCC TTACCGGAAACCAACCAACCAACCATCGGCCAGGTTGGGGC ACCAGGAACCAACCAACCAACCATCGGCCAGG CTTAGGTATCC GGAGGGGAAACTAGCGAATTAGGGAATTGGG CTACGTTGTCAGGAACCTTAGGGAAATTAGG CTACGTTGTCAGGAACCTTAGGGAACTTAGG CTACGTTGTCAGGAACCTAGGGAATTAGG CTACGTTGTCAGGAACCTAGGGAATTGGG CTACGTTGTCAGGAACCTAGGGAATTAGG CTACGTTGTCAGGAACCTTAGGGAACTTAGG CTACGTTGTCAGGAACCTAGGAATTAGG CTACGTTGTCAGGAACCTAGGAATTAGG CTACGTTGTCAGGAACCTAGGGAATTAGG CTACGTTGTCAGGAACCTAGGGAATTAGG CTACGTTGTCAGGAACCTAGGAATTAGG CTACGTTGTCAGGAACCTAGGAACTTAGG CTACGTTGCCTGAATCTGGGAACCTTAGGGAACTAGGG CTACGTTGCGTAGGTTGCGAACCTTAGGGAACTTAGG CTACGTTGCGTAGGTGGAACCTAGGGAATTAGG CTACGTTGCTGAACTACGAGCAATTGGG CTACGTTGCCTAGGAGGCTTCGC CTACGTTGCGGGAGGCTTGGGA
CORE-130 CORE-131 CORE-132 CORE-133 CODE-1 CODE-1 CODE-2 CODE-3 - excluded CODE-5 CODE-6 CODE-6 CODE-7 CODE-8 CODE-9 CODE-10 CODE-10 CODE-12 CODE-13 - excluded CODE-13 - excluded CODE-14 - excluded CODE-15 CODE-15 CODE-16 EDGE-A EDGE-A EDGE-A EDGE-A EDGE-A EDGE-A EDGE-A	33(64) 33(104) 33(128) 33(192) 1(8) 3(8) 5(8) 9(8) 11(8) 9(8) 11(8) 13(8) 15(8) 19(8) 21(8) 23(8) 25(8)	31[79] 31[111] 32[144] 32[208] 0[8] 2[8] 4[8] 4[8] 4[8] 10[8] 12[8] 14[8] 12[8] 14[8] 18[8] 20[8] 22[8] 24[8] 24[8] 26[8] 28[8] 30[8] 32[8] 9[175] 1[231] 3[220] 5[210] 7[199] 13[135]	AAGCCTGGGGTGCCTACTGGTTTGCCCCAGCATGGAACAA AGCTAACTCACATTAATTGCGTTGGCCCTGAG CAGCTGCATTAATGAATCGGCCAACGCCAGGG CCCGTGCATTAATGAATCGGCCAACGCCAGGG CCCGGTATAAACAGTTAGCCCTGGAGTAACAGTG CTCAGTACCAGGCCGGCCCTCAGAACGCG GCCGCGCACACCACCCCCGGAGCGTTTG CCACCCTCAGAGCCACGCCCTCAGAACGG CATCCACAGACAACCACCTACACAGCTGTAG CGGAGTGAGAATAGAACTTCAACAGTTTCAG CGGAGTGAGAATAGAACTATCAACGATGTGAG CGGAGTGAGAATAGAACTTACACGGAAGAGG CCGGAGTGAATAGAACTACCAACAGTTACAG CGGAGTGAGAATAGAACTATCAACGATGTGAG CCGGGGGAACGCCAACACCTACAACAGCAGGGG CCGGCGCCATCCATCATATAGCCGGGAGAAGG CCTTCATTCACGCAACACTTAATGTGGGAGAAAGG CCGGGGGACAGTCAAATAAAAGGGTGAGAAAGG CCGGGGGAACGTCAAATAAAAGGGTGAGAAAGG CCAGTTTGACGGGAAACCGGCCAACGGCGC CTGCCGGGAAACTAGCATGTCAACAACAACCATCGCCCAGTTGCGGCC ACCAGGAACCAACCAACCAACCATCGCCCAGTTGCGGCC ACCAGGAACCAACCAACCAACCATCGCCCAGTTGCGGCC TTACCGGAAACCAACCAACCATCGCCCAGTTGCGCC CAGTTGAGCAATCTACTGCCTAGAGCGGC TTACCGGAAACCAACCAACCACCATCGCCCAGTTGCGGCC ACCAGGAACCAACCAACCAACCATCGCCCAGTTGCGCC TTACCGGAAACCAACCAACCAACCAACCACCACCGCCCAGTTGCGGCC TTACCGGAAACCAACCAACCAACCAACCACCGCCCAGTTGCGGCC TTACGGAAACCAACCAACCAACCATCGCCCAGTTGCGGCC TTACGGAACCAACCAACCAACCATCGCCCAGTTGCGGCC TTACGGAAACCAACCAACCAACCATCGCCCAGTTGCGGCC TTACGGAAACTAGCAATCTTGCC TTACGGAACCAACCAACCAACCAACCATCGGCCAGTTGCGGCC TTACGGAACCTACCAACCAACCAACCATCGCCCAGTTGCGGCC TTACGGAACCTACCAACCAACCAACCAACCATCGCCCAGTTGCGGCC TTACGGAACCTACCAACCAACCAACCATCGCCCAGTTGCGGCC TTACGGAACCTACCAACCAACCAACCATCGCCCAGTTGCGGCC TTACGGAACCTACCAACCAACCAACCAACCATCGCCCAGTTGCGGCC
CORE-130 CORE-131 CORE-132 CORE-132 CORE-133 CODE-1 CODE-2 CODE-3 - excluded CODE-4 - excluded CODE-5 CODE-6 CODE-7 CODE-8 CODE-10 CODE-10 CODE-10 CODE-10 CODE-11 CODE-12 CODE-13 - excluded CODE-14 - excluded CODE-15 CODE-16 HINGE EDGE-A EDGE-A EDGE-A EDGE-A EDGE-A EDGE-A EDGE-A EDGE-A EDGE-A EDGE-A EDGE-A EDGE-A EDGE-A EDGE-A	33(64) 33(104) 33(128) 33(192) 1(8) 3(8) 5(8) 7(8) 9(8) 11(8) 13(8) 13(8) 13(8) 13(8) 14(8) 23(8) 24(175) 0(231) 4(210) 5(200) 6(191) 12(130) 14(95) 18(103)	31[79] 31[111] 32[144] 32[208] 0[8] 2[8] 4[8] 2[8] 4[8] 10[8] 12[8] 14[8] 20[8] 22[8] 24[8] 24[8] 20[8] 22[8] 24[8] 24[8] 26[8] 28[8] 30[8] 32[8] 9[175] 1[231] 3[220] 5[210] 7[199] 13[135] 15[103] 19[95]	AAGCCTGGGGTGCCTACTGGTTTGCCCCAGGATGGAACAA AGCTAACTCACATTAATTGCGTTGGCCCTGAG CAGCTGCATTAATGAATCGGCCAGGGCAGGG
CORE-130 CORE-131 CORE-133 CORE-133 CORE-133 CODE-1 CODE-2 CODE-3 - excluded CODE-4 - excluded CODE-5 CODE-6 CODE-7 CODE-7 CODE-7 CODE-8 CODE-9 CODE-10 CODE-11 CODE-12 CODE-13 - excluded CODE-14 - excluded CODE-14 - excluded CODE-15 CODE-16 EDGE-A EDGE-B EDGE-B EDGE-B EDGE-B	33[64] 33[104] 33[128] 33[192] 1[8] 38] 5[8] 7[8] 9[8] 11[8] 15[8] 19[8] 21[8] 23[8] 25[8] 27[8] 25[8] 27[8] 29[8] 31[8] 33[8] 24[175] 0(231] 4[210] 5[200] 6[191] 12[130] 14[95] 18[103] 20[135]	31[79] 31[111] 32[144] 32[208] 0[8] 2[8] 4[8] 6[8] 8[8] 10[8] 12[8] 10[8] 12[8] 14[8] 20[8] 22[8] 24[8] 26[8] 28[8] 30[8] 32[8] 9[175] 1[231] 3[220] 5[210] 7[199] 13[135] 15[103] 19[95] 21[130]	AAGCCTGGGGTGCCTACTGGTTTGCCCCAGCATGGAACAA AGCTAACTCACATTAATTGCGTTGGCCCTGAG CAGCTGCATTAATGAATCGGCCAGGGCAGGG
CORE-130 CORE-131 CORE-133 CORE-133 CODE-1 CODE-2 CODE-3 - excluded CODE-3 - excluded CODE-5 CODE-6 CODE-7 CODE-8 CODE-9 CODE-10 CODE-10 CODE-11 CODE-12 CODE-13 - excluded CODE-14 - excluded CODE-14 - excluded CODE-15 CODE-16 EDGE-A EDGE-A EDGE-A EDGE-A EDGE-A EDGE-A EDGE-A EDGE-A EDGE-A EDGE-A EDGE-A EDGE-A EDGE-A EDGE-B EDGE-B EDGE-B EDGE-B EDGE-B EDGE-B	33(64) 33(104) 33(128) 33(192) 1(8) 3(8) 5(8) 9(8) 11(8) 9(8) 11(8) 13(8) 9(8) 11(8) 13(8) 13(8) 23(8) 24(175) 0(231) 4(210) 5(200) 6(191) 12(130) 14(95) 18(103) 20(135) 26(199)	31[79] 31[111] 32[144] 32[206] 0[8] 2[8] 4[8] 4[8] 10[8] 12[8] 14[8] 12[8] 14[8] 14[8] 22[8] 22[8] 24[8] 26[9] 26[9]	AAGCCTGGGGTGCCTACTGGTTTGCCCCAGGATGGAACAA AGCTAACTCACATTAATTGCGTTGGCCCTGAG CAGCTGCATTAATGAATCGGCCAAGGCCAGGG CCCGTGCATTAATGAATCGGCCTAGGTAACAGTG CTCAGTACCAGGCGGGGGATTAGCGGGGGTTTTG CCACCCTCAGAGCACCACCCCTCAGAACGG CGCCTGAGACAACCACCACCTGCAGACGG CATCCACAGACAACCACCACCACGCCTGTAG CGGAGTGGACAATCACAACCATTCACACGTTTCAG CGGAGTGGAAATACACTTACACGGAAGAGGG CAGACGGTCAATCATATACGCGGAACGAGGGG CTGCTCATTCAGTGAAAATCACACGTTAGTAGTAG CCTTTATTTCAACGCAACATCTACAACGTAACAAAG CGAGTGACAATCACATATACGCGGAGAAAGG CCTTTAACTCCAATAACTACTAATAGTAGTAGTAG CCTTTATTTCAACGCAACTTTTGCGGGAGAAGG CGAGTAACAACGCACACTCTAATATGTGGGAGAAAGG CGAGTAACAACGGCAAACTATCAACGTGACAAAGG CGAGTAACAACGGCGAAACCGGCGAACGG CGAGTAACAACGGCGAAACCGGCGAACGG CGAGTTAACATCACTACTAATATGTGCGCAACGG CGAGTTAACATCACATC
CORE-130 CORE-131 CORE-132 CORE-133 CODE-1 CODE-1 CODE-2 CODE-3 - excluded CODE-4 - excluded CODE-5 CODE-6 CODE-6 CODE-7 CODE-8 CODE-9 CODE-10 CODE-11 CODE-12 CODE-12 CODE-13 - excluded CODE-14 - excluded CODE-14 - excluded CODE-15 CODE-15 CODE-16 EDGE-A EDGE-A EDGE-A EDGE-A EDGE-A EDGE-A EDGE-A EDGE-A EDGE-A EDGE-A EDGE-A EDGE-A EDGE-A EDGE-B EDGE-B EDGE-B EDGE-B EDGE-B EDGE-B EDGE-B EDGE-B EDGE-B EDGE-B EDGE-B EDGE-B	33(64) 33(104) 33(128) 33(192) 1(8) 3(8) 5(8) 9(8) 11(8) 9(8) 11(8) 13(8) 15(8) 19(8) 21(8) 23(8) 25(8) 19(8) 21(8) 23(8) 25(8) 27(8) 29(8) 31(8) 33(8) 24(175) 0(231) 4(210) 5(200) 6(191) 12(130) 14(95) 18(103) 20(135) 26(199) 28(210)	31[79] 31[111] 32[144] 32[208] 0[8] 2[8] 4[8] 4[8] 10[8] 12[8] 14[8] 12[8] 14[8] 20[8] 22[8] 24[8] 24[8] 24[8] 24[8] 24[8] 24[8] 30[8] 32[8] 9[175] 1[231] 3[220] 5[210] 7[199] 13[135] 15[103] 19[95] 22[190] 27[191] 28[200]	AAGCCTGGGGTGCCTACTGGTTTGCCCCAGCATGGAACAA AGCTAACTCACATTAATTGCGTTGGCCCTGAG CAGCTGCATTAATGAATCGGCCAAGGCCAGGG CCCGGTATTAATGAATCGGCCTAGGTAACAGTG CTCAGTACCAGGCGGAGCATTGGCCCTGAGACGG CCCGGTATCACAGCGCGGGCCTTGAGCGCGGGGTTTTG CCACCCTGAGACACCACCCCTGAGACGGG CTTCCACAGACACCACCCACGCCTGTAG CGGAATGACAACAACCATCACAGCTGTGAG CGGAATGACAACAACCATCAACAGCGTGTAG CGGAATGACAACAACCTAACACGGCTGTAG CGGAATGACATCAACAACCTAACAGCGAGGGG CAGCCGTCAATCATATACCGGGAACGAGGGG CCTCTCATTCAGTGAAAATCAACGAAGAGG CCTTTATTCACTGCAAAAACAACGTAACAAAG CCTTTATTCACGTGAAAATCAACGTAACAACGA CCTTTATTCACGGCAACCTTTACGCGGAGGAGG CCGGGGGCACGTCAAATAAAAGGGTGAGAAAGG CCGGGGGACAGTCAAATAAAAGGGTGAGAAAGG CCGGGGGAACCTGCCAACATTAAATGTGGAG CCAGTTTGACGGGGAACCGGCAACGG CGAGTTAACATCCGCAACATTCACGCCAAAGGG CCAGTTTGGGGAAACCAGCCAACGCGCCCCCCCCCC
CORE-130 CORE-131 CORE-133 CORE-133 CODE-1 CODE-2 CODE-3 - excluded CODE-3 - excluded CODE-5 CODE-6 CODE-7 CODE-8 CODE-9 CODE-10 CODE-10 CODE-11 CODE-12 CODE-13 - excluded CODE-14 - excluded CODE-14 - excluded CODE-15 CODE-16 EDGE-A EDGE-A EDGE-A EDGE-A EDGE-A EDGE-A EDGE-A EDGE-A EDGE-A EDGE-A EDGE-A EDGE-A EDGE-A EDGE-B EDGE-B EDGE-B EDGE-B EDGE-B EDGE-B	33(64) 33(104) 33(128) 33(192) 1(8) 3(8) 5(8) 9(8) 11(8) 9(8) 11(8) 13(8) 9(8) 11(8) 13(8) 13(8) 23(8) 24(175) 0(231) 4(210) 5(200) 6(191) 12(130) 14(95) 18(103) 20(135) 26(199)	31[79] 31[111] 32[144] 32[206] 0[8] 2[8] 4[8] 4[8] 10[8] 12[8] 14[8] 12[8] 14[8] 14[8] 22[8] 22[8] 24[8] 26[9] 26[9]	AAGCCTGGGGTGCCTACTGGTTTGCCCCAGCATGGAACAA AGCTAACTCACATTAATTGCGTTGGCCCTGAG CAGCTGCATTAATGAATCGGCCAAGGCCAGGG CCCGTGCATTAATGAATCGGCCTAAGGCCAGGG CCCGGTATAAACAGTTAGCCCTGGAGTAACAGTG CTCAGTACCAGGCCGGGGCCTCAGAACGG CGCGTCAGCAACACCACCTGCAGAACGG CGCGCTGAGAAACGACGACGCCTGGAGAAGGG CGGAGTAGAAAACACATCTACAACGTTACAG CGGAGTGAGAATAGAACTTTCAACAGTTTCAG CGGAGTGAGAATAGAACTTACAACGTAACAAGG CGGAGTGAGAATAGAACTTACAACGTAACAAGG CGGAGTGAGAATAGAACTTACAACGTAACAAGG CGGGTCAATCAATTACGCCGGAGAAAGG CCGGTCAATCAGTGAAAATCAACGTAACAAAG CCTTTAACTCCAATAACTACTAATAGTAGTAG CCTTTATTTCAACGCAACTTTTGCGGGAGAAGG CCGGTTAACAACGCAACG
CORE-130 CORE-131 CORE-132 CORE-133 CODE-1 CODE-1 CODE-2 CODE-3 - excluded CODE-4 - excluded CODE-5 CODE-6 CODE-6 CODE-7 CODE-8 CODE-9 CODE-10 CODE-11 CODE-12 CODE-12 CODE-13 - excluded CODE-14 - excluded CODE-14 - excluded CODE-15 CODE-15 CODE-16 EDGE-A EDGE-A EDGE-A EDGE-A EDGE-A EDGE-A EDGE-A EDGE-A EDGE-A EDGE-A EDGE-A EDGE-A EDGE-A EDGE-B EDGE-B EDGE-B EDGE-B EDGE-B EDGE-B EDGE-B EDGE-B EDGE-B EDGE-B EDGE-B EDGE-B	33(64) 33(104) 33(128) 33(192) 1(8) 3(8) 5(8) 9(8) 11(8) 9(8) 11(8) 13(8) 15(8) 19(8) 21(8) 23(8) 25(8) 19(8) 21(8) 23(8) 25(8) 27(8) 29(8) 31(8) 33(8) 24(175) 0(231) 4(210) 5(200) 6(191) 12(130) 14(95) 18(103) 20(135) 26(199) 28(210)	31[79] 31[111] 32[144] 32[208] 0[8] 2[8] 4[8] 4[8] 10[8] 12[8] 14[8] 12[8] 14[8] 20[8] 22[8] 24[8] 24[8] 24[8] 24[8] 24[8] 24[8] 30[8] 32[8] 9[175] 1[231] 3[220] 5[210] 7[199] 13[135] 15[103] 19[95] 22[190] 27[191] 28[200]	AAGCCTGGGGTGCCTACTGGTTTGCCCCAGCATGGAACAA AGCTAACTCACATTAATTGCGTTGGCCCTGAG CAGCTGCATTAATGAATCGGCCAAGGCCAGGG CCCGGTATTAATGAATCGGCCTAGGTAACAGTG CTCAGTACCAGGCGGAGCATTGGCCCTCAGAACGG CTCAGTACACAGCAGCCCACGCCTGAGACGG CTCAGTACAGACAACCACTGCAGACGCGTTTGG CCACCCTGAGAACAACCACTACAACGCCTGTAG CGGAATGACAACAACTAACACGCTGTAG CGGAATGACAACAACTAACACGGCTGTAG CGGAATGACAATACAACTAACAACGAAGAGG CAGACGGTCAATCATATACCCGGAACGAGGGG CAGACGGTCAATCATATACCACGGAACGAGGG CAGACGGTCAATCATATACCACGGAACGAGGG CCTTCATTCAGTGAAAATCAACGAAAGAGG CCTTTATTCACTGCAAAAACAACGTAACAAAG CCTTTATTTCAACGCCAACACTTAAATGTAGTAG CCAGTTAACATCCAATAAACTACTTAATGTGGGG CGAGTTAACATCCGCAACACTTTACGCGGAAGGG CCGGGGGAACTGCAAATAAAAAGGGTGAGAAAGG CCGGGGGAACGTCAAATAAAAGGGTGAGAAAGG CCAGTTTGGCGTAACGGCAAACCGGCCAACGG CGAGTTAAGTTCGGGAAACCAGCCGCCCCCCCCCC

Figure S18. Cont.

SPRING-A11	7[163]	9(156)	TTTGCAGAAACCAATCAATAACAGCT	26
SPRING-A11	8[194]	8(184)	TATCCCATCC	10
SPRING-A11	9[144]	7(140)	TTCTTAAATCGGCTGATTAAACCAGCCT	28
SPRING-A11	9[176]	7(172)	GACAATGATAATTTACGAGCATGTACCCA	29
SPRING-A11	24[156]	26(163)	AAAAGTGCAGAACGCGCCTGTGAATC	26
SPRING-A11	25[184]	25(194)	AAGTCCTGAAC	11
SPRING-A11	26[140]	24(144)	TTAGTAGTAATTCTCAGCTAACCCCAAAA	29
SPRING-A11	26[172]	24(176)	CACCGTTATCAACAATAGATTCATATGT	28
SPRING-B9	10(124)	12[131]	AAAGGGAATCGTCAATGCTTTAGGCA	26
SPRING-B9	10(156)	11[167]	TATATCGAGAATGACCATAAA	21
SPRING-B9	11(136)	9[143]	AAACAGTTCAGAAAATCGGTCGCTGAGGCTGGTGAAT	37
SPRING-B9	21(131)	23[124]	TAATTAAAGCGGAAGCCCGAGCCTG	25
SPRING-B9	22(167)	23[156]	AGGTCTTTACCCTGACATGAA	21
SPRING-B9	24(143)	22[136]	ACAGGAAGGCAAACAAGAGAATCGTATTATAGTCAGAAGC	40
			FOR FIXED MONOMERS	
Fixing-Edge-A	0(231)	33[231]	ACCAGAACCACCACACCCCCAGAGCCCCCGGTTTGCGTATTGCGCCGCGCGGGGGGGG	62
Fixing-Edge-A	4(210)	29[210]		64
Fixing-Edge-A	5(200)	28[200]		22
Fixing-Edge-A	6(191)	27[191]		46
Fixing-Edge-A11	25(184)	8[184]		21
Fixing-edge-b	12[130]	21[130]	TAGTAAGAGCAGCCAAAAGGAATTACGGCTGAATCTGGTGCTGCTTAGAGCT	52
Fixing-edge-b	14[95]	19[95]	CTACGTTGTCAGGACGTTGGGAGATACATTTCGCAAATTTTAGTTT	46
Fixing-edge-b9	10[156]	23[156]	TATATCGAGAATGACCATAAAAGGTCTTTACCCCTGACATGAA	42
Spring-B8 Spring-B8 Spring-B8 Spring-B8 Spring-B8 Spring-B8 Spring-B8	10[124] 10[156] 11[136] 21[131] 22[167] 24[143]	12[131] 11[167] 9[143] 23[124] 23[156] 22[136]	AAAGGGAATCGTCAATGCTTTAGGCA TATATCGAGAATGACCATAAA AAACAGTTCACGAAAATCGGTCGCTGAGGCTGGTGAAT TAATTCAAAGCGAAGCCCGGAGCCTG CAGGTCTTTACCCTGAATGAA ACAGGAAGGCAAACAAGAGAATCGCTATTATAGTCAGAAG	26 21 37 25 21 40
SPRING-B10	10(124)	12[131]	AAAGGGAATCGTCAAATGCTTAGGCA	26
SPRING-B10	10(156)	11[167]	TATATACGAGAATGACCATAA	21
SPRING-B10	11(136)	9[143]	TAAACAGTTCAGAAATCGGTCGCTGAGGCTGGTGAAT	37
SPRING-B10	21(131)	23[124]	TAAATTAAAGCGGAAGCCCGAGCCTG	25
SPRING-B10	22(167)	23[156]	AGGTCTTTACCCTGACATGAA	21
SPRING-B10	24(143)	22[136]	ACAGGAAGGCAAACAAGAGAATCGTATTATAGTCAGAAGC	40
SPRING-B11	10(124)	12[131]	AAAGGGAATCGTCAAATGCCTTAGGCA	26
SPRING-B11	10(156)	11[167]	TATATACGAGAATGACCATAA	21
SPRING-B11	11(136)	9[143]	TAAACAGTTCAGAAATCGGTCGCTGAGGCTGGTGAAT	37
SPRING-B11	21(131)	23[124]	TAAATTAAGCGGAAAGCCCGAGCCTG	25
SPRING-B11	22(167)	23[156]	GGTCTTTACCCTGACTATGAA	21
SPRING-B11	24(143)	22[136]	ACAGGAAGGCAAACAAGAGAATCGATTATAGTCAGAAGCA	40
Spring-B12	10[124]	12[131]	AAAGGGAATCGTCCAAATGCTAGGCA	26
Spring-B12	10[156]	11[167]	TATATAACGACAATGACCATA	21
Spring-B12	11[136]	9[143]	TTAAACAGTTCAGAATCGGTCGCTGAGGCTGGTGAAT	37
Spring-B12	21[131]	23[124]	TAATTAAGCGGAAAGCCCGAGCCTG	25
Spring-B12	22[167]	23[156]	GGTCTTTACCCTGACTATGAA	21
Spring-B12	24[143]	22[136]	ACAGGAAGGCAAACAAGAGAATCGATTATAGTCAGAAGCA	40
SPRING-B13	10[124]	12[131]	AAAGGGAATCGTCCAAATGCTAGGCA	26
SPRING-B13	10[156]	11[167]	TATATAACGAGAATCGACCATA	21
SPRING-B13	11[136]	9[143]	TTAAACAGTTCAGAATCGGTCGCTGAGGCTGGTGAAT	37
SPRING-B13	21[131]	23[124]	TAATTAGCGGATAAGCCCGAGCCTG	25
SPRING-B13	22[167]	23[156]	GTCTTTACCCTGACTAATGAA	21
SPRING-B13	24[143]	22[136]	ACAGGAAGGCAAACAAGAGAATCGTTATAGTCAGAAGCAA	40
SPRING-B14	10[124]	12[131]	AAAGGGAATCGTCTCAAAATGCAGGCA	26
SPRING-B14	10[156]	11[167]	TATATAAACGAGAATGACCAT	21
SPRING-B14	11[136]	9[143]	TTTAAACAGTTCAGATCGGTGCTGAGGCTGGTGAAT	37
SPRING-B14	21[131]	23[124]	TAATTAGCGGATAAGCCCGAGCCTG	25
SPRING-B14	22[167]	23[156]	GTCTTTACCCTGACTAATGAA	21
SPRING-B14	24[143]	22[136]	ACAGGAAGGCAAACAAGAGAATCGTTATAGTCAGAAGCAA	40
SPRING-B15	10(124)	12[131]	AAAGGGAATCGTCTCAAATGCAGGCA	26
SPRING-B15	10(156)	11[167]	TATATAAACGAGAATGACCAT	21
SPRING-B15	11(136)	9[143]	TTTAAACAGTTCAGATCGGTCGCTGAGGCTGGTGAAT	37
SPRING-B15	21(131)	23[124]	TAATTGCGGATTAAGCCCGAGCCTG	25
SPRING-B15	22(167)	23[156]	TCTTTACCCTGACTATATGAA	21
SPRING-B15	24(143)	22[136]	ACAGGAAGGCAAACAAGAGAATCGTATAGTCAGAAGCAAA	40
SPRING-B16	10(124)	12[131]	AAAGGGAATCGTCCTCAAATGAGGCA	26
SPRING-B16	10(156)	11[167]	TATATAAAACCAGAATGACCA	21
SPRING-B16	11[136]	9[143]	CTTTAAACAGTTCAGTCGGTCGCTGAGGCTGGTGAAT	37
SPRING-B16	21[131]	23[124]	TAATTGCGGATTAAGCCCGAGCCTG	25
SPRING-B16	22[167]	23[156]	TCTTTACCCTGACTATATGAA	21
SPRING-B16	24[143]	22[136]	ACAGGAAGGCAAACAAGAGAATCGTATAGTCAGAAGCAAA	40

Figure S18. Cont.

SPRING-B17	10[124]	12[131]	AAAGGGAATCGTCCTCAAATGAGGCA	26
SPRING-B17	10[156]	11[167]	TATATAAAACGAGAATGACCA	21
SPRING-B17	11[136]	9[143]	CTTTAAACAGTTCAGTCGGTCGCTGAGGCTGGTGAAT	37
SPRING-B17	21[131]	23[124]	TAATTCGGATTGAAGCCCGAGCCTG	25
SPRING-B17	22[167]	23[156]	CTTTACCCTGACTATTATGAA	21
SPRING-B17	24[143]	22[136]	ACAGGAAGGCAAACAAGAGAATCGATAGTCAGAAGCAAAG	40
SPRING-B18	10[124]	12[131]	AAAGGGAATCGTCCCTCAAATAGGCA	26
SPRING-B18	10[156]	11[167]	TATATGAAAAACGAGAATGACC	21
SPRING-B18	11[136]	9(143]	GCTTTAAACAGTTCATCGGTCGCTGAGGCTGGTGAAT	37
SPRING-B18	21[131]	23[124]	TAATTCGGATTGAAGCCCGAGCCTG	25
SPRING-B18	22[167]	23[156]	CTTTACCCTGACTATTATGAA	21
SPRING-B18	24[143]	22[136]	ACAGGAAGGCAAACAAGAGAATCGATAGTCAGAAGCAAAG	40

Figure S18. DNA origami sequences used in this work.

#### References

- 1. Smith, S.B.; Cui, Y.; Bustamante, C. Overstretching B-DNA: The elastic response of individual double-stranded and single-stranded DNA molecules. *Science* **1996**, *271*, 795–799.
- 2. Saenger, W. Principles of Nucleic Acid Structure; Springer-Verlag: Berlin, Germany, 1984.
- 3. Cumming, G.; Fidler, F.; Vaux, D.L. Error bars in experimental biology. J. Cell. Biol. 2007, 177, 7–11.
- 4. Woo, S.; Rothemund, P.W.K. Programmable molecular recognition based on the geometry of DNA nanostructures. *Nat. Chem.* **2011**, *3*, 620–627.

 $\bigcirc$  2015 by the authors; licensee MDPI, Basel, Switzerland. This article is an open access article distributed under the terms and conditions of the Creative Commons Attribution license (http://creativecommons.org/licenses/by/4.0/).