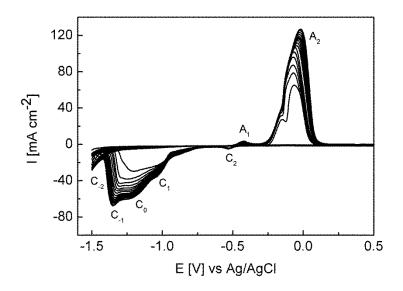




## Galvanic Replacement of Electrochemically Restructured Copper Electrodes with Gold and its Electrocatalytic Activity for Nitrate Ion Reduction



**Figure S1.** Repetitive cyclic voltammograms (20 cycles), recorded at a Cu foil electrode in 1 M NaOH at  $10 \text{ mV s}^{-1}$ .


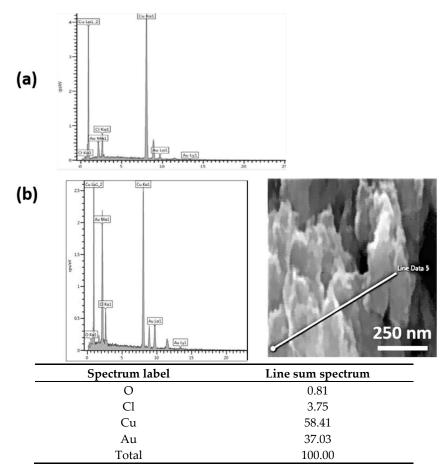


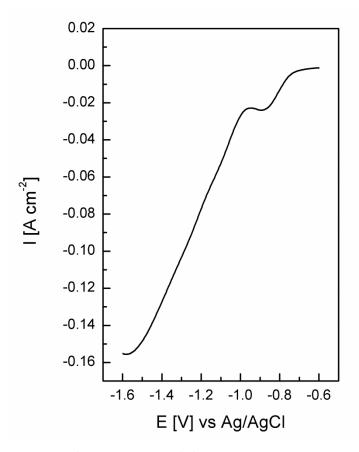
Figure S2. Scanning electron microscopy (SEM) image of an unmodified Cu electrode.

Nanomaterials **2018**, *8*, 756 2 of 3




**Figure S3.** (a) EDX spectrum for a restructured Cu foil galvanically replaced with gold via immersion in an aqueous solution of HAuCl<sub>4</sub> for 3 min, and (b) a line spectrum taken through a deposit on the surface which indicates a high concentration of gold.

Nanomaterials **2018**, *8*, 756 3 of 3



**Figure S4.** Linear sweep voltammogram recorded at  $100 \text{ mV s}^{-1}$  in 1 M NaOH in the presence of  $0.1 \text{ M KNO}_3$  at a Cu foil electrode galvanically replaced with gold via immersion in an aqueous solution of HAuCl<sub>4</sub> for 3 min.



**Figure S5.** SEM image of a Cu foil electrode galvanically replaced with gold via immersion in an aqueous solution of HAuCl<sub>4</sub> for 3 min.