



Article

Simultaneous Characterization of Relaxation, Creep, Dissipation, and Hysteresis by Fractional-Order Constitutive Models

Jun-Sheng Duan 1,*,† Di-Chen Hu 1,† and Yang-Quan Chen 2,† D

- School of Sciences, Shanghai Institute of Technology, Shanghai 201418, China; 196181105@mail.sit.edu.cn
- MESA Lab, University of California, Merced, 5200 North Lake Road, Merced, CA 95343, USA; ychen53@ucmerced.edu
- * Correspondence: duanjs@sit.edu.cn; Tel.: +86-021-6087-7330
- † These authors contributed equally to this work.

Abstract: We considered relaxation, creep, dissipation, and hysteresis resulting from a six-parameter fractional constitutive model and its particular cases. The storage modulus, loss modulus, and loss factor, as well as their characteristics based on the thermodynamic requirements, were investigated. It was proved that for the fractional Maxwell model, the storage modulus increases monotonically, while the loss modulus has symmetrical peaks for its curve against the logarithmic scale $\log(\omega)$, and for the fractional Zener model, the storage modulus monotonically increases while the loss modulus and the loss factor have symmetrical peaks for their curves against the logarithmic scale $\log(\omega)$. The peak values and corresponding stationary points were analytically given. The relaxation modulus and the creep compliance for the six-parameter fractional constitutive model were given in terms of the Mittag–Leffler functions. Finally, the stress–strain hysteresis loops were simulated by making use of the derived creep compliance for the fractional Zener model. These results show that the fractional constitutive models could characterize the relaxation, creep, dissipation, and hysteresis phenomena of viscoelastic bodies, and fractional orders α and β could be used to model real-world physical properties well.

Keywords: constitutive model; fractional calculus; fractional derivative; creep compliance; hysteresis; relaxation modulus; dissipation



Citation: Duan, J.-S.; Hu, D.-C.; Chen, Y.-Q. Simultaneous Characterization of Relaxation, Creep, Dissipation, and Hysteresis by Fractional-Order Constitutive Models. Fractal Fract. 2021, 5, 36. https:// doi.org/10.3390/fractalfract5020036

Academic Editor: Somayeh Mashayekhi and William Oates

Received: 26 March 2021 Accepted: 16 April 2021 Published: 20 April 2021

Publisher's Note: MDPI stays neutral with regard to jurisdictional claims in published maps and institutional affiliations.



Copyright: © 2021 by the authors. Licensee MDPI, Basel, Switzerland. This article is an open access article distributed under the terms and conditions of the Creative Commons Attribution (CC BY) license (https://creativecommons.org/licenses/by/4.0/).

1. Introduction

Theories and applications of fractional calculus have attracted much attention and acquired rapid developments during the last several decades because fractional calculus is appropriate for representing the memory and hereditary properties of materials and processes. Oldham and Spanier [1] completed the first monograph in 1974, and Ross [2] contributed the first proceedings in 1975. To date, the number of monographs and proceedings specializing in fractional calculus and its applications has gone up to several dozens; e.g., [3–15]. The application areas of fractional calculus include rheology [16], non-Newtonian fluid dynamics [17–19], viscoelastic theory [9,20–23], anomalous diffusion [1,24–30], control theory [7,31–35], hysteresis phenomena [36], dynamical systems [12,37–41], and so on.

The applications of fractional calculus to viscoelasticity were promoted by the wide use of viscoelastic materials in damping design and shock absorption. Scott-Blair [42,43] presented a fractional constitutive relation $\sigma(t) = E \, \epsilon^{(\alpha)}(t)$, where $0 < \alpha < 1$ and E and E are material constants for a viscoelastic material that is an intermediate between a pure elastic solid (Hooke model) and a pure viscous fluid (Newton model). In [9,44], this relation was called the Scott-Blair model. Macromolecule materials, such as butyl and polybutadiene, are typical viscoelastic bodies whose constitutive relations can be modeled by using fractional derivatives [45]. Fractional constitutive models, such as the fractional

Fractal Fract. **2021**, 5, 36 2 of 19

Maxwell, Kelvin–Voigt, and Zener models, were suggested by replacing the classical Newton element with the Scott-Blair element [9,23,45–50], i.e., substituting the integer-order derivatives into the fractional-order derivatives. In [51], viscoelastic dampers were simulated by using the Maxwell and Kelvin–Voigt fractional models. In [52], a fractional integral form and differential form were compared for the the standard solid model.

In [53], a fractional five-parameter model was proposed, and it was compatible with the high-frequency metadata. In [54], a fractional six-parameter model was proposed to include all of the four types of viscoelasticity. In [55], energy storage and energy dissipation for the fractional equations were discussed. In [49,56–59], distributed-order derivatives were introduced to model viscoelastic constitutive equations.

Suppose that f(t) is a piecewise continuous function defined on $(0, +\infty)$ and is integrable on each finite subinterval. Then, the Riemann–Liouville fractional integral of order λ is defined as

$$I_t^{\lambda} f(t) = \int_0^t \frac{(t-\tau)^{\lambda-1}}{\Gamma(\lambda)} f(\tau) d\tau, \ t > 0, \tag{1}$$

for $\lambda > 0$, and $I_t^{\lambda} f(t) = f(t)$ for $\lambda = 0$, where $\Gamma(\cdot)$ is the Gamma function. The Riemann–Liouville fractional derivative of order α is defined, when it exists, as

$$D_t^{\alpha} f(t) = \frac{d^m}{dt^m} (I_t^{m-\alpha} f(t)), \ t > 0, \ m-1 < \alpha \le m, \ m \in \mathbb{N}^+.$$
 (2)

The functions that we considered are causal, viz., identically equal to zero when t < 0. We use the Laplace transform with a lower limit of integral 0^- ,

$$\bar{f}(s) = \mathcal{L}[f(t)] = \int_{0^{-}}^{\infty} e^{-st} f(t) dt, \operatorname{Re}(s) > c.$$
(3)

So, the Laplace transform of the Riemann-Liouville fractional derivative satisfies

$$\mathcal{L}[D_t^{\alpha} f(t)] = s^{\alpha} \bar{f}(s). \tag{4}$$

We note that the initial conditions at $t = 0^+$ will not appear in the Laplace transform of the constitutive relation of the stress and strain on the assumption that the contributions from the initial conditions are canceled if the Laplace transform with the starting point $t = 0^+$ is used [9].

The Mittag–Leffler functions are significant in fractional models. These types of functions have the definition [7,60,61]

$$E_{\lambda,\mu}(z) = \sum_{k=0}^{\infty} \frac{z^k}{\Gamma(\lambda k + \mu)}, \ \lambda > 0, \ \mu > 0.$$
 (5)

The following Laplace transform formula holds:

$$\mathcal{L}\left[t^{\lambda k + \mu - 1} E_{\lambda, \mu}^{(k)}(-c t^{\lambda})\right] = \frac{k! s^{\lambda - \mu}}{(s^{\lambda} + c)^{k + 1}}, \ \lambda > 0, \ \mu > 0.$$
 (6)

Dissipation and hysteresis phenomena exist broadly in mechanical systems [9,49,62–64]. Energy dissipation was considered in some fractional constitutive equations in [9,49,53,55,65]. In [36], fractional-order models were proposed to describe the broadband hysteresis of a piezo-electric actuator by looking into the relationship between the input voltage and the output displacement. Simulations and experiments were performed to validate the effectiveness of the fractional-order model.

The purpose of this work is to consider dissipation, creep, relaxation, and hysteresis for a six-parameter fractional constitutive model and its particular cases. In the next section, we consider the storage modulus, loss modulus, and loss factor, as well as their characteristics for different fractional constitutive models based on the thermodynamic

Fractal Fract. 2021, 5, 36 3 of 19

requirements. For the fractional Maxwell model, we prove that the storage modulus increases monotonically, while the loss modulus has symmetrical peaks for its curve against the logarithmic scale $\log(\omega)$. For the fractional Zener model, we demonstrate that the storage modulus monotonically increases, while the loss modulus and the loss factor have symmetrical peaks for their curves against the logarithmic scale $\log(\omega)$. In Section 3, the relaxation, creep, and hysteresis for the six-parameter fractional constitutive model are considered by making use of the Mittag–Leffler functions.

2. Fractional Models and Thermodynamic Requirements

We consider the six-parameter fractional constitutive equation

$$\sigma(t) + aD_t^{\alpha}\sigma(t) = b_0\epsilon(t) + b_1D_t^{\alpha}\epsilon(t) + b_2D_t^{\beta}\epsilon(t), \tag{7}$$

where the coefficients and the orders are subject to the constraints

$$a \ge 0$$
, $b_k \ge 0$ $(k = 0, 1, 2)$, $ab_0 \le b_1$, b_0 , b_1 and b_2 are not all zeros, (8)

$$0 < \alpha \le \beta \le 1. \tag{9}$$

The creep compliance and relaxation modulus of a six-parameter model similar to that in Equation (7) were considered by using the complex inversion formula of the Laplace transform, and the results were expressed by infinite integrals. In this article, we focus on the thermodynamic requirements in this section and the Mittag–Leffler function expressions of the creep compliance and relaxation modulus in the next section for the six-parameter model (7). Based on these results, the storage modulus, loss modulus, and loss factor are investigated and hysteresis loops are simulated. Operating the Laplace transform for Equation (7) leads to

$$(1 + as^{\alpha})\bar{\sigma}(s) = (b_0 + b_1 s^{\alpha} + b_2 s^{\beta})\bar{\epsilon}(s). \tag{10}$$

The complex modulus is defined as

$$G^*(\omega) = \frac{\bar{\sigma}(i\omega)}{\bar{\epsilon}(i\omega)} = \frac{b_0 + b_1(i\omega)^{\alpha} + b_2(i\omega)^{\beta}}{1 + a(i\omega)^{\alpha}}.$$
 (11)

The storage modulus G_s and loss modulus G_l are defined as the treal part and the imaginary part of the complex modulus

$$G^*(\omega) = G_s(\omega) + iG_I(\omega). \tag{12}$$

The loss factor is defined as

$$\zeta(\omega) = \frac{G_l(\omega)}{G_s(\omega)}. (13)$$

The loss factor is a measure of the damping ability of a linear viscoelastic material. We note that the loss factor is also called loss tangent [9]. The storage modulus G_s and loss modulus G_l are also denoted as G' and G'' in [9,52,66].

For a constitutive equation of real viscoelastic materials, thermodynamic requirements must be satisfied. It is known from thermodynamics that the internal work and the dissipated energy must be positive. We can satisfy the thermodynamic restrictions by ensuring that both the storage modulus and the loss modulus are positive for all frequencies [65], i.e.,

$$G_s(\omega) \ge 0 \text{ and } G_l(\omega) \ge 0 \text{ for all } \omega > 0.$$
 (14)

Fractal Fract. 2021, 5, 36 4 of 19

Inserting the formula $i^{\lambda} = \cos(\frac{\pi\lambda}{2}) + i\sin(\frac{\pi\lambda}{2})$ into Equation (11) and separating the real part from the imaginary part, we obtain the loss modulus and the storage modulus:

$$G_{l}(\omega) = \frac{1}{\Delta} \left[(b_{1} - ab_{0}) \sin(\frac{\pi\alpha}{2}) \omega^{\alpha} + b_{2} \sin(\frac{\pi\beta}{2}) \omega^{\beta} + ab_{2} \sin(\frac{\pi(\beta - \alpha)}{2}) \omega^{\alpha + \beta} \right], \quad (15)$$

$$G_s(\omega) = \frac{1}{\Delta} \left[b_0 + (b_1 + ab_0) \cos(\frac{\pi \alpha}{2}) \omega^{\alpha} + b_2 \cos(\frac{\pi \beta}{2}) \omega^{\beta} + ab_1 \omega^{2\alpha} + ab_2 \cos(\frac{\pi (\beta - \alpha)}{2}) \omega^{\alpha + \beta} \right], \tag{16}$$

where

$$\Delta = 1 + 2a\cos(\frac{\pi\alpha}{2})\omega^{\alpha} + a^2\omega^{2\alpha}.$$
 (17)

By using Equations (15) and (16), the following proposition can be directly checked.

Proposition 1. *Under the assumptions in (8) and (9), Equation (7) satisfies the thermodynamic requirements.*

The model (7) covers common special cases, including the classical integer-order equations. We firstly list five integer-order equations, as well as their loss and storage moduli and loss factors.

Hook model $(a = b_1 = b_2 = 0)$:

$$\sigma(t) = b_0 \epsilon(t), \tag{18}$$

$$G_1 = 0, G_s = b_0, \zeta = 0.$$
 (19)

Newton model ($a = b_0 = b_2 = 0$, $\alpha = 1$):

$$\sigma(t) = b_1 \dot{\epsilon}(t),\tag{20}$$

$$G_1 = b_1 \omega, G_s = 0, \zeta = \infty.$$
 (21)

Kelvin–Voigt model ($a = b_2 = 0$, $\alpha = 1$):

$$\sigma(t) = b_0 \epsilon(t) + b_1 \dot{\epsilon}(t), \tag{22}$$

$$G_1 = b_1 \omega, G_s = b_0, \zeta = (b_1/b_0)\omega.$$
 (23)

Maxwell model ($b_0 = b_2 = 0$, $\alpha = 1$):

$$\sigma(t) + a\dot{\sigma}(t) = b_1 \dot{\epsilon}(t), \tag{24}$$

$$G_l = \frac{b_1 \omega}{1 + a^2 \omega^2}, G_s = \frac{a b_1 \omega^2}{1 + a^2 \omega^2}, \zeta = \frac{1}{a \omega}.$$
 (25)

Here G_s increases monotonically from 0 to b_1/a , G_l has a symmetrical peak for plot with respect to the logarithmic scale $\log(\omega)$.

Zener model ($b_2 = 0$, $\alpha = 1$):

$$\sigma(t) + a\dot{\sigma}(t) = b_0 \epsilon(t) + b_1 \dot{\epsilon}(t), \tag{26}$$

$$G_{l} = \frac{(b_{1} - ab_{0})\omega}{1 + a^{2}\omega^{2}}, G_{s} = \frac{b_{0} + ab_{1}\omega^{2}}{1 + a^{2}\omega^{2}}, \zeta = \frac{(b_{1} - ab_{0})\omega}{b_{0} + ab_{1}\omega^{2}}.$$
 (27)

Here, G_s increases monotonically from b_0 to b_1/a , and G_l and ζ have symmetrical peaks for their plots with respect to the logarithmic scale $\log(\omega)$.

Next, we consider the fractional cases.

Fractal Fract. 2021, 5, 36 5 of 19

Fractional Scott-Blair model ($a = b_0 = b_2 = 0$):

$$\sigma(t) = b_1 D_t^{\alpha} \epsilon(t), \tag{28}$$

$$G_l(\omega) = b_1 \sin(\frac{\pi \alpha}{2})\omega^{\alpha}, G_s(\omega) = b_1 \cos(\frac{\pi \alpha}{2})\omega^{\alpha}, \zeta = \tan\frac{\pi \alpha}{2}.$$
 (29)

The loss modulus and the storage modulus have the same power law with respect to the frequency ω , and the loss factor is independent of ω .

Fractional Kelvin–Voigt model ($a = b_2 = 0$):

$$\sigma(t) = b_0 \epsilon(t) + b_1 D_t^{\alpha} \epsilon(t), \tag{30}$$

$$G_l(\omega) = b_1 \sin(\frac{\pi \alpha}{2})\omega^{\alpha},$$
 (31)

$$G_s(\omega) = b_0 + b_1 \cos(\frac{\pi \alpha}{2})\omega^{\alpha},$$
 (32)

$$\zeta(\omega) = \frac{b_1 \sin(\frac{\pi\alpha}{2})\omega^{\alpha}}{b_0 + b_1 \cos(\frac{\pi\alpha}{2})\omega^{\alpha}}.$$
 (33)

The two moduli G_l and G_s increase in their power law with respect to ω ; $\zeta(\omega)$ monotonically increases on $[0, +\infty)$ and satisfies

$$\zeta(0) = 0, \ \zeta(+\infty) = \tan\frac{\pi\alpha}{2}.\tag{34}$$

Before considering new models, we give the following lemma.

Lemma 1. The function

$$f(\omega) = \frac{\omega^{\alpha}}{c_0 + c_1 \omega^{\alpha} + c_2 \omega^{2\alpha}}, c_0, c_2 > 0, c_1 \ge 0, 0 < \alpha \le 1, \omega \ge 0,$$
 (35)

has the unique stationary point

$$\omega_* = (c_0/c_2)^{1/(2\alpha)},\tag{36}$$

and the peak value

$$f(\omega_*) = \frac{1}{c_1 + 2\sqrt{c_0 c_2}},\tag{37}$$

and $f(\omega)$ increases monotonically on $[0, \omega_*]$ and decreases monotonically on $[\omega_*, +\infty)$. For any positive real number p, the following equation holds:

$$f(\omega_* p^{-1}) = f(\omega_* p). \tag{38}$$

Proof. From the derivative

$$f'(\omega) = \frac{\alpha \omega^{\alpha - 1} \left(c_0 - c_2 \omega^{2\alpha} \right)}{\left(c_0 + c_1 \omega^{\alpha} + c_2 \omega^{2\alpha} \right)^2},$$

we have the stationary point ω_* , the peak value $f(\omega_*)$ in Equation (37), and the monotonicity on the intervals $[0, \omega_*]$ and $[\omega_*, +\infty)$.

For Equation (38), first, by direct substitution, it is easy to verify that

$$c_0 p^{2\alpha} + c_2 \omega_*^{2\alpha} = c_0 + c_2 (\omega_* p)^{2\alpha}. \tag{39}$$

Next, we have

Fractal Fract. 2021, 5, 36 6 of 19

$$f(\omega_* p^{-1}) = \frac{\omega_*^{\alpha} p^{-\alpha}}{c_0 + c_1 \omega_*^{\alpha} p^{-\alpha} + c_2 \omega_*^{2\alpha} p^{-2\alpha}}$$
$$= \frac{(\omega_* p)^{\alpha}}{c_0 p^{2\alpha} + c_1 (\omega_* p)^{\alpha} + c_2 \omega_*^{2\alpha}}.$$

By the relation (39), the Equation (38) is obtained. \Box

Fractional Maxwell model ($b_0 = b_2 = 0$):

$$\sigma(t) + aD_t^{\alpha}\sigma(t) = b_1 D_t^{\alpha}\varepsilon(t), \tag{40}$$

$$G_l(\omega) = \frac{b_1 \sin(\frac{\pi\alpha}{2})\omega^{\alpha}}{1 + 2a\cos(\frac{\pi\alpha}{2})\omega^{\alpha} + a^2\omega^{2\alpha}},$$
(41)

$$G_{s}(\omega) = \frac{b_{1}\cos(\frac{\pi\alpha}{2})\omega^{\alpha} + ab_{1}\omega^{2\alpha}}{1 + 2a\cos(\frac{\pi\alpha}{2})\omega^{\alpha} + a^{2}\omega^{2\alpha}},$$
(42)

$$\zeta(\omega) = \frac{b_1 \sin(\frac{\pi \alpha}{2})}{b_1 \cos(\frac{\pi \alpha}{2}) + ab_1 \omega^{\alpha}}.$$
(43)

The loss factor $\zeta(\omega)$ monotonically decreases on $[0, +\infty)$ and satisfies

$$\zeta(0) = \tan\frac{\pi\alpha}{2}, \ \zeta(+\infty) = 0. \tag{44}$$

For the storage and loss moduli, we give the following proposition.

Proposition 2. For the fractional Maxwell model (40), the storage modulus $G_s(\omega)$ increases monotonically on the interval $[0, +\infty)$ and satisfies

$$G_s(0) = 0, G_s(+\infty) = b_1/a,$$
 (45)

the loss modulus $G_1(\omega)$ has the unique stationary point

$$\omega_l = (1/a)^{1/\alpha},\tag{46}$$

and the peak value

$$G_{lmax} = G_l(\omega_l) = \frac{b_1}{2a} \tan(\frac{\pi \alpha}{4}), \tag{47}$$

has symmetrical peaks for its curve against the logarithmic scale $log(\omega)$.

Proof. From the derivative

$$G'_{s}(\omega) = \frac{\alpha b_{1} \omega^{\alpha-1} \left(\cos\left(\frac{\pi \alpha}{2}\right) + 2a\omega^{\alpha} + a^{2}\cos\left(\frac{\pi \alpha}{2}\right)\omega^{2\alpha}\right)}{\left(1 + 2a\cos\left(\frac{\pi \alpha}{2}\right)\omega^{\alpha} + a^{2}\omega^{2\alpha}\right)^{2}},$$

we know that the storage modulus $G_s(\omega)$ increases monotonically on the interval $[0, +\infty)$. Equation (45) is direct from (42). The results for the loss modulus come from Lemma 1. \square

Fractional Zener model ($b_2 = 0$):

$$\sigma(t) + aD^{\alpha}\sigma(t) = b_0 \epsilon(t) + b_1 D^{\alpha}\epsilon(t), \tag{48}$$

Fractal Fract. **2021**, *5*, 36 7 of 19

$$G_{I}(\omega) = \frac{(b_{1} - ab_{0})\sin(\frac{\pi\alpha}{2})\omega^{\alpha}}{1 + 2a\cos(\frac{\pi\alpha}{2})\omega^{\alpha} + a^{2}\omega^{2\alpha}},$$
(49)

$$G_s(\omega) = \frac{b_0 + (b_1 + ab_0)\cos(\frac{\pi\alpha}{2})\omega^{\alpha} + ab_1\omega^{2\alpha}}{1 + 2a\cos(\frac{\pi\alpha}{2})\omega^{\alpha} + a^2\omega^{2\alpha}},$$
 (50)

$$\zeta(\omega) = \frac{(b_1 - ab_0)\sin(\frac{\pi\alpha}{2})\omega^{\alpha}}{b_0 + (b_1 + ab_0)\cos(\frac{\pi\alpha}{2})\omega^{\alpha} + ab_1\omega^{2\alpha}}.$$
 (51)

First, we notice that when $\alpha = 0$, the model becomes the Hook model, and there is no energy dissipation. For the special case $ab_0 = b_1$, i.e., the coefficients satisfy the proportional relation $1/b_0 = a/b_1$, the model stores an invariant energy and has no energy dissipation like a Hook model,

$$G_l(\omega) = 0, G_s(\omega) = b_0. \tag{52}$$

In the following, we always assume that $0 < \alpha \le 1$ and $b_1 > ab_0$.

Proposition 3. For the fractional Zener model (48), (i) the storage modulus $G_s(\omega)$ monotonically increases on the interval $[0, +\infty)$ with the limits

$$G_s(0) = b_0, \ G_s(+\infty) = b_1/a;$$
 (53)

(ii) the loss modulus $G_l(\omega)$ has the unique stationary point

$$\omega_l = (1/a)^{1/\alpha},\tag{54}$$

and the peak value

$$G_{lmax} = G_l(\omega_l) = \frac{b_1 - ab_0}{2a} \tan(\frac{\pi\alpha}{4}); \tag{55}$$

(iii) the loss factor ζ has the unique stationary point

$$\omega_f = \left(\frac{b_0}{ab_1}\right)^{1/(2\alpha)},\tag{56}$$

and the peak value

$$\zeta_{max} = \zeta(\omega_f) = \frac{(b_1 - ab_0)\sin(\frac{\pi\alpha}{2})}{(b_1 + ab_0)\cos(\frac{\pi\alpha}{2}) + 2\sqrt{ab_0b_1}};$$
(57)

(iv) the graphs of the loss modulus and the loss factor against the logarithmic scale $\log(\omega)$ have symmetrical peaks, the stationary points of the loss modulus and the loss factor satisfy the inequality

$$\omega_f < \omega_l,$$
 (58)

the peak values of the loss modulus and loss factor increase monotonically with increasing α and satisfy the inequalities

$$G_{lmax} \le \frac{b_1 - ab_0}{2a}, \ \zeta_{max} \le \frac{b_1 - ab_0}{2\sqrt{ab_0b_1}},$$
 (59)

where either of the equal signs holds only if $\alpha = 1$, and the two peak values satisfy the relation

$$\frac{a}{b_1}G_{lmax} < \zeta_{max} < \frac{1}{b_0}G_{lmax}. (60)$$

Proof. (i) It is easy to check that the derivative $G'_s(\omega) \geq 0$. This means that $G_s(\omega)$ is monotonically increasing on the interval $[0, +\infty)$. The limits in Equation (53) are directly from (50). (ii) and (iii) result from Lemma 1. (iv) From Equation (38) in Lemma 1, we know that the graphs of the loss modulus and the loss factor against the logarithmic

Fractal Fract. 2021, 5, 36 8 of 19

scale $\log(\omega)$ have symmetrical peaks. By the hypothesis $b_1 > ab_0$, we have $b_0/(ab_1) < 1/a^2$. This leads to the inequality $\omega_f < \omega_l$, referring to Equations (54) and (56). From Equations (55) and (57), the peak values G_{lmax} and ζ_{max} increase monotonically with increasing α and satisfy the inequalities in (59). Since $b_1 + ab_0 > 2\sqrt{ab_0b_1}$, we have from (57) that

$$\frac{b_1-ab_0}{b_1+ab_0}\tan(\frac{\pi\alpha}{4})<\zeta_{max}<\frac{b_1-ab_0}{2\sqrt{ab_0b_1}}\tan(\frac{\pi\alpha}{4}).$$

This is equivalent to

$$\frac{2a}{b_1+ab_0}G_{lmax}<\zeta_{max}<\sqrt{\frac{a}{b_0b_1}}G_{lmax},$$

by using (55). Finally, (60) is obtained by using the inequality $b_1 > ab_0$. \square

In Figures 1 and 2, we plot the storage modulus, the loss modulus, and the loss factor against ω for two groups of different parameter values. In Figure 1, $\zeta_{max} < G_{lmax}$, while in Figure 2, $\zeta_{max} > G_{lmax}$.

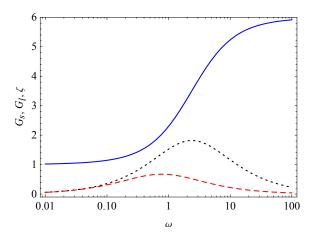


Figure 1. Curves of G_s (solid line), G_l (dotted line), and ζ (dashed line) versus ω for a = 0.5, $b_0 = 1$, $b_1 = 3$, and $\alpha = 0.8$ in the fractional Zener model (48).

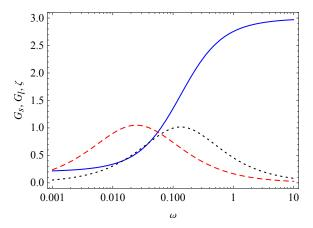


Figure 2. Curves of G_s (solid line), G_l (dotted line), and ζ (dashed line) versus ω for a = 5, $b_0 = 0.2$, $b_1 = 15$, and $\alpha = 0.8$ in the fractional Zener model (48).

The effects in the order α on the storage modulus G_s and the loss factor ζ are shown in Figures 3 and 4, respectively. The increase of order α makes the curves of $G_s \sim \omega$ become steeper, but α does not affect the limits $G_s(0)$ and $G_s(+\infty)$. The increase in order α enhances the peaks of the curves of $\zeta \sim \omega$. The plot of $G_l \sim \omega$ is similar to that of $\zeta \sim \omega$.

Fractal Fract. 2021, 5, 36 9 of 19

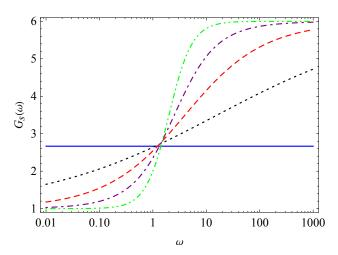


Figure 3. Curves of $G_s \sim \omega$ for a = 0.5, $b_0 = 1$, and $b_1 = 3$ and for $\alpha = 0$ (solid line), 0.25 (dotted line), 0.5 (dashed line), 0.75 (dotted-dashed line), and 1 (dotted-dashed line) in the fractional Zener model (48).

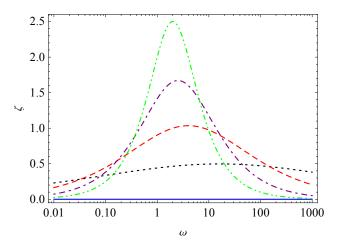


Figure 4. Curves of $\zeta \sim \omega$ for a = 0.5, $b_0 = 1$, and $b_1 = 3$ and for $\alpha = 0$ (solid line), 0.25 (dotted line), 0.5 (dashed line), 0.75 (dotted-dash line), and 1 (dotted-dashed line) in the fractional Zener model (48).

The following models involve the term of the fractional derivative of order β , and we assume that $\alpha < \beta$.

Fractional four-parameter model ($b_0 = b_1 = 0$):

$$\sigma(t) + aD_t^{\alpha}\sigma(t) = b_2 D_t^{\beta}\epsilon(t), \tag{61}$$

$$G_l(\omega) = \frac{b_2 \sin(\frac{\pi\beta}{2})\omega^{\beta} + ab_2 \sin(\frac{\pi(\beta-\alpha)}{2})\omega^{\alpha+\beta}}{1 + 2a\cos(\frac{\pi\alpha}{2})\omega^{\alpha} + a^2\omega^{2\alpha}},$$
 (62)

$$G_s(\omega) = \frac{b_2 \cos(\frac{\pi\beta}{2})\omega^{\beta} + ab_2 \cos(\frac{\pi(\beta-\alpha)}{2})\omega^{\alpha+\beta}}{1 + 2a\cos(\frac{\pi\alpha}{2})\omega^{\alpha} + a^2\omega^{2\alpha}},$$
 (63)

$$G_{I}(\omega) = \frac{b_{2}\sin(\frac{\pi\beta}{2})\omega^{\beta} + ab_{2}\sin(\frac{\pi(\beta-\alpha)}{2})\omega^{\alpha+\beta}}{1 + 2a\cos(\frac{\pi\alpha}{2})\omega^{\alpha} + a^{2}\omega^{2\alpha}},$$

$$G_{S}(\omega) = \frac{b_{2}\cos(\frac{\pi\beta}{2})\omega^{\beta} + ab_{2}\cos(\frac{\pi(\beta-\alpha)}{2})\omega^{\alpha+\beta}}{1 + 2a\cos(\frac{\pi\alpha}{2})\omega^{\alpha} + a^{2}\omega^{2\alpha}},$$

$$\zeta(\omega) = \frac{\sin(\frac{\pi\beta}{2}) + a\sin(\frac{\pi(\beta-\alpha)}{2})\omega^{\alpha}}{\cos(\frac{\pi\beta}{2}) + a\cos(\frac{\pi(\beta-\alpha)}{2})\omega^{\alpha}}.$$
(62)

Fractal Fract. 2021, 5, 36 10 of 19

By combining their derivatives, the following assertions can be yielded: $G_l(\omega)$ and $G_s(\omega)$ increase monotonically on $[0, +\infty)$ with limits

$$G_1(0) = 0, G_1(+\infty) = +\infty,$$
 (65)

$$G_s(0) = 0, G_s(+\infty) = +\infty,$$
 (66)

and $\zeta(\omega)$ decreases monotonically on $[0, +\infty)$ with the limits

$$\zeta(0) = \tan \frac{\pi \beta}{2}, \ \zeta(+\infty) = \tan \frac{\pi(\beta - \alpha)}{2}.$$
 (67)

Three monotonic curves of G_s , G_l , and ζ versus ω are plotted in Figure 5.

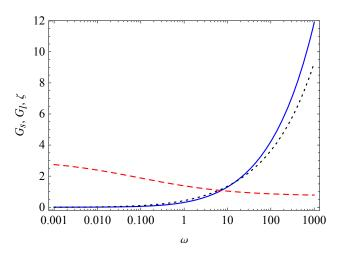


Figure 5. Curves of G_s (solid line), G_l (dotted line), and ζ (dashed line) versus ω for a=1, $b_2=1$, $\alpha=0.4$, and $\beta=0.8$ in the fractional four-parameter model (61).

Fractional five-parameter model ($b_0 = 0$):

$$\sigma(t) + aD_t^{\alpha}\sigma(t) = b_1 D_t^{\alpha}\epsilon(t) + b_2 D_t^{\beta}\epsilon(t), \tag{68}$$

$$G_{l}(\omega) = \frac{b_{1}\sin(\frac{\pi\alpha}{2})\omega^{\alpha} + b_{2}\sin(\frac{\pi\beta}{2})\omega^{\beta} + ab_{2}\sin(\frac{\pi(\beta-\alpha)}{2})\omega^{\alpha+\beta}}{1 + 2a\cos(\frac{\pi\alpha}{2})\omega^{\alpha} + a^{2}\omega^{2\alpha}},$$
 (69)

$$G_s(\omega) = \frac{b_1 \cos(\frac{\pi\alpha}{2})\omega^{\alpha} + b_2 \cos(\frac{\pi\beta}{2})\omega^{\beta} + ab_1\omega^{2\alpha} + ab_2 \cos(\frac{\pi(\beta-\alpha)}{2})\omega^{\alpha+\beta}}{1 + 2a\cos(\frac{\pi\alpha}{2})\omega^{\alpha} + a^2\omega^{2\alpha}}, \quad (70)$$

$$\zeta(\omega) = \frac{b_1 \sin(\frac{\pi\alpha}{2}) + b_2 \sin(\frac{\pi\beta}{2})\omega^{\beta-\alpha} + ab_2 \sin(\frac{\pi(\beta-\alpha)}{2})\omega^{\beta}}{b_1 \cos(\frac{\pi\alpha}{2}) + b_2 \cos(\frac{\pi\beta}{2})\omega^{\beta-\alpha} + ab_1\omega^{\alpha} + ab_2 \cos(\frac{\pi(\beta-\alpha)}{2})\omega^{\beta}}.$$
 (71)

By examining their derivatives, we can conclude that $G_s(\omega)$ increases monotonically on $[0, +\infty)$ with the limits

$$G_s(0) = 0, G_s(+\infty) = +\infty;$$
 (72)

 $G_l(\omega)$ satisfies $G_l(0) = 0$ and increases monotonically to $+\infty$ when ω is large enough; and $\zeta(\omega)$ satisfies

$$\zeta(0) = \tan\frac{\pi\alpha}{2}, \ \zeta(+\infty) = \tan\frac{\pi(\beta - \alpha)}{2},$$
 (73)

and decreases monotonically when ω is large enough.

From Equation (73), the linear-logarithmic curve of $\zeta \sim \omega$ does not have symmetrical peaks if $2\alpha \neq \beta$. In Figures 6 and 7, curves of G_s , G_l , and ζ versus ω are plotted, where the

Fractal Fract. **2021**, *5*, 36

orders α and β affect the limits of ζ as $\omega \to 0$ or $+\infty$, but do not affect the limits of G_s and G_l . In order to further examine the effects of the orders α and β on the loss factor ζ , we plot the curves of ζ versus ω for different order values in Figures 8 and 9. The asymmetrical peaks of the loss factor ζ are tuned by the two orders α and β .

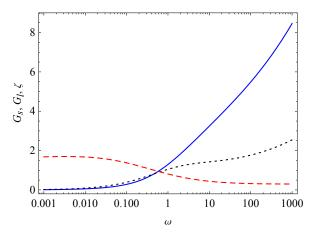


Figure 6. Curves of G_s (solid line), G_l (dotted line), and ζ (dashed line) versus ω for a=1, $b_1=1$, $b_2=2$, $\alpha=0.6$, and $\beta=0.8$ in the fractional five-parameter model (68).

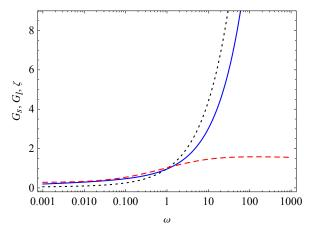


Figure 7. Curves of G_s (solid line), G_l (dotted line), and ζ (dashed line) versus ω for a=1, $b_1=1$, $b_2=2$, $\alpha=0.2$, and $\beta=0.8$ in the fractional five-parameter model (68).

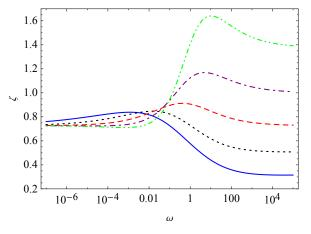


Figure 8. Curves of $\zeta \sim \omega$ for a=1, $b_1=1$, $b_2=2$, and $\alpha=0.4$ and for $\beta=0.6$ (solid line), 0.7 (dotted line), 0.8 (dashed line), 0.9 (dotted–dashed line), and 1 (dotted–dashed line) in the fractional five-parameter model (68).

Fractal Fract. **2021**, *5*, 36

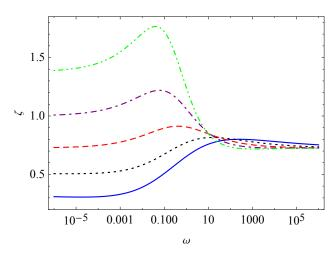


Figure 9. Curves of $\zeta \sim \omega$ for a=1, $b_1=1$, $b_2=2$, and $\beta - \alpha = 0.4$ and for $\alpha = 0.2$ (solid line), 0.3 (dotted line), 0.4 (dashed line), 0.5 (dotted–dashed line), and 0.6 (dotted–dashed line) in the fractional five-parameter model (68).

We noticed that the two fractional derivative terms on the right-hand side of the constitutive equation lead to an asymmetrical loss factor peak. In [53], a five-parameter fractional derivative model, which also includes two fractional derivative terms with respect to the strain, but different from those of (68), was presented to describe this phenomenon.

Fractional six-parameter model (7):

By checking the signs of the derivatives, we have the following results for the general six-parameter model (7). $G_s(\omega)$ increases monotonically on $[0, +\infty)$ with limits

$$G_s(0) = b_0, G_s(+\infty) = +\infty.$$
 (74)

 $G_l(\omega)$ satisfies $G_l(0)=0$ and increases monotonically to $+\infty$ when ω is large enough. $\zeta(\omega)$ satisfies

$$\zeta(0) = 0, \ \zeta(+\infty) = \tan\frac{\pi(\beta - \alpha)}{2}.\tag{75}$$

In Figures 10 and 11, curves of G_s , G_l , and ζ versus ω in the fractional six-parameter model (7) are plotted, where α distinctly affects the trends of ζ as $\omega \to \infty$. Compared with the fractional five-parameter model (68), here, $G_s(0) > 0$ and $\zeta(0) = 0$, which are different from those in Equations (72) and (73).

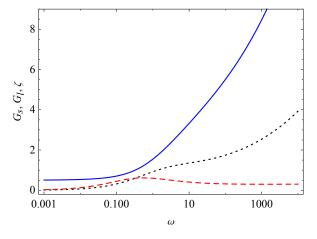


Figure 10. Curves of G_s (solid line), G_l (dotted line), and ζ (dashed line) versus ω for a=1, $b_0=0.5$, $b_1=1$, $b_2=2$, $\alpha=0.6$, and $\beta=0.8$ in the fractional six-parameter model (7).

Fractal Fract. 2021, 5, 36 13 of 19

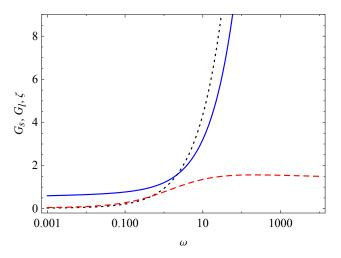


Figure 11. Curves of G_s (solid line), G_l (dotted line), and ζ (dashed line) versus ω for a = 1, $b_0 = 0.5$, $b_1 = 1$, $b_2 = 2$, $\alpha = 0.2$, and $\beta = 0.8$ in the fractional six-parameter model (7).

3. Relaxation, Creep, and Hysteresis

The relaxation modulus and creep compliance are two important material functions describing the mechanical characteristics of viscoelastic materials. The relaxation modulus R(t) is the behavior of stress relaxing with time under a suddenly applied unit strain $\epsilon(t) = H(t)$, where H(t) is the Heaviside unit-step function. Creep compliance C(t) is the strain response to an instantaneously applied stress $\sigma(t) = H(t)$. Both the material functions are nonnegative. Furthermore, for $0 < t < +\infty$, R(t) is decreasing and C(t) is increasing.

Inserting $\bar{\epsilon}(s) = 1/s$ into Equation (10), we obtain the relaxation modulus in the Laplace domain:

$$\bar{R}(s) = \frac{b_0 + b_1 s^{\alpha} + b_2 s^{\beta}}{s(1 + as^{\alpha})}.$$
(76)

If a = 0, i.e., the model (7) degenerates into the following five-parameter model,

$$\sigma(t) = b_0 \epsilon(t) + b_1 D_t^{\alpha} \epsilon(t) + b_2 D_t^{\beta} \epsilon(t), \tag{77}$$

then the relaxation modulus is

$$R(t) = b_0 H(t) + \frac{b_1 t^{-\alpha}}{\Gamma(1-\alpha)} + \frac{b_2 t^{-\beta}}{\Gamma(1-\beta)}.$$
 (78)

If a > 0, we rewrite Equation (76) as

$$\bar{R}(s) = \frac{a^{-1}b_0s^{-1} + a^{-1}b_1s^{\alpha - 1} + a^{-1}b_2s^{\beta - 1}}{a^{-1} + s^{\alpha}}.$$
(79)

By Formula (6), the inverse Laplace transform yields the relaxation modulus in terms of the Mittag–Leffler functions

$$R(t) = a^{-1}b_0t^{\alpha}E_{\alpha,\alpha+1}(-a^{-1}t^{\alpha}) + a^{-1}b_1E_{\alpha,1}(-a^{-1}t^{\alpha}) + a^{-1}b_2t^{\alpha-\beta}E_{\alpha,\alpha+1-\beta}(-a^{-1}t^{\alpha}).$$
(80)

The relaxation moduli R(t) in Equations (78) and (80) are plotted in Figures 12 and 13, respectively. The appearance of the fractional derivative term with respect to stress accelerates the relaxation of stress by comparing the two figures. In addition, the variation in the order tunes the relaxing rate.

Fractal Fract. 2021, 5, 36 14 of 19

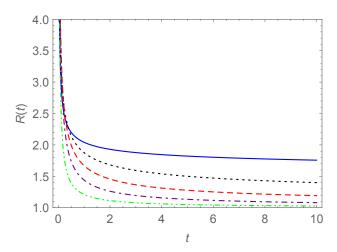


Figure 12. Curves of the relaxation modulus R(t) in Equation (78) for $b_0 = b_1 = b_2 = 1$, $\beta = 0.9$, and $\alpha = 0.1$ (solid line), 0.3 (dotted line), 0.5 (dashed line), 0.7 (dotted-dashed line), and 0.9 (dotted-dotted-dashed line).

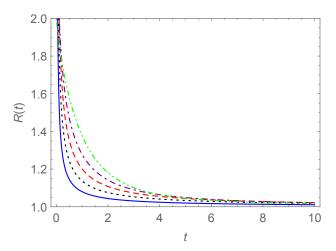


Figure 13. Curves of the relaxation modulus R(t) in Equation (80) for $a = b_0 = b_1 = b_2 = 1$, $\beta = 0.9$, and $\alpha = 0.1$ (solid line), 0.3 (dotted line), 0.5 (dashed line), 0.7 (dotted-dashed line), and 0.9 (dotted-dashed line).

In a similar manner, letting $\bar{\sigma}(s)=1/s$ in Equation (10), we obtain the creep compliance in the Laplace domain:

$$\bar{C}(s) = \frac{1 + as^{\alpha}}{s(b_0 + b_1 s^{\alpha} + b_2 s^{\beta})}.$$
(81)

We give the creep compliance C(t) by discriminating the following three cases.

Case I. $b_2 = b_1 = 0$

In this case, it is necessary that $b_0 > 0$ and a = 0 from the condition (8). The model degenerates into a Hook spring $\sigma(t) = b_0 \epsilon(t)$, and the creep compliance is

$$C(t) = \frac{1}{b_0} H(t). {(82)}$$

In fact, there is no "creep".

Case II. $b_2 = 0$ and $b_1 \neq 0$

Fractal Fract. 2021, 5, 36 15 of 19

This case corresponds to the fractional Zener model (48). Rewriting Equation (81) as

$$\bar{C}(s) = \frac{1 + as^{\alpha}}{s(b_0 + b_1 s^{\alpha})} = \frac{s^{-1} + as^{\alpha - 1}}{b_1(s^{\alpha} + \frac{b_0}{b_1})},$$
(83)

and applying the inverse Laplace transform using Formula (6), we derive the creep compliance in terms of the Mittag–Leffler functions:

$$C(t) = \frac{1}{b_1} t^{\alpha} E_{\alpha,\alpha+1} \left(-\frac{b_0}{b_1} t^{\alpha} \right) + \frac{a}{b_1} E_{\alpha,1} \left(-\frac{b_0}{b_1} t^{\alpha} \right). \tag{84}$$

In Figure 14, the curves of the creep compliance C(t) in Equation (84) are plotted for different values of α . Apart from an initial period, the creep compliance C(t) increases with the rising α .

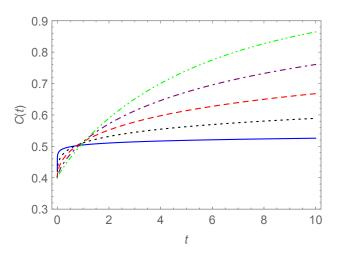


Figure 14. Curves of the creep compliance C(t) in Equation (84) for a = 2, $b_0 = 1$, $b_1 = 5$, and $\alpha = 0.1$ (solid line), 0.3 (dotted line), 0.5 (dashed line), 0.7 (dotted-dashed line), and 0.9 (dotted-dotted-dashed line).

Case III. $b_2 \neq 0$

Rewriting Equation (81) as

$$\bar{C}(s) = \sum_{k=0}^{\infty} \frac{(-b_0)^k}{b_2^{k+1}} \frac{s^{-1-\alpha-\alpha k} + as^{-1-\alpha k}}{(\frac{b_1}{b_2} + s^{\beta-\alpha})^{k+1}},$$
(85)

and operating the inverse Laplace transform using Formula (6), we have the creep compliance:

$$C(t) = \sum_{k=0}^{\infty} \frac{(-b_0/b_2)^k}{b_2 k!} t^{\beta k + \beta} \left[E_{\beta - \alpha, 1 + \alpha k + \beta}^{(k)} \left(-\frac{b_1}{b_2} t^{\beta - \alpha} \right) + a t^{-\alpha} E_{\beta - \alpha, 1 + \alpha k - \alpha + \beta}^{(k)} \left(-\frac{b_1}{b_2} t^{\beta - \alpha} \right) \right].$$
(86)

Here, the creep compliance is expressed as a series in which the Mittag–Leffler functions and their derivatives are involved.

In terms of the creep compliance C(t) and the relaxation modulus R(t), the strain and the stress have the expressions

$$\epsilon(t) = C(t) * \dot{\sigma}(t), \ \sigma(t) = R(t) * \dot{\epsilon}(t),$$
 (87)

respectively, where * denotes the convolution.

Fractal Fract. 2021, 5, 36 16 of 19

Making use of the creep compliance C(t) and Formula (87), we may simulate the hysteresis phenomena. We consider the strain response to the sinusoidal stress loading $\sigma(t) = \sin(t)$. From (87), the strain response is

$$\epsilon(t) = C(t) * \cos(t).$$
 (88)

For the numerical simulation here, we use the fractional Zener model and its creep compliance in Equation (84). Taking a=0.5, $b_0=1$, $b_1=3$, and four different values of α (0.25, 0.5, 0.75, and 1), the stress–strain hysteresis loops are depicted in Figure 15, where t serves as the parameter varying from 0 to 8π . For comparison, the coordinate ranges are the same in the four subfigures.

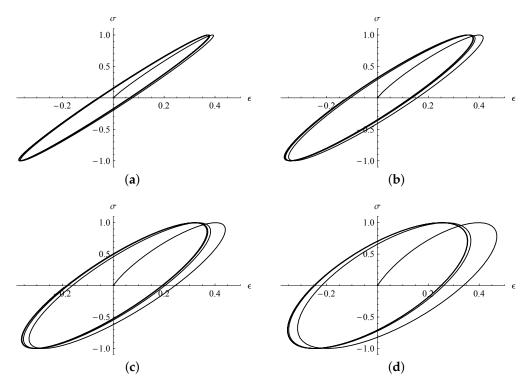


Figure 15. Stress–strain hysteresis loops for a = 0.5, $b_0 = 1$, and $b_1 = 3$ and for $\alpha = 0.25$ (a), 0.5 (b), 0.75 (c), and 1 (d) in the fractional Zener model.

The unloading curve falls to the right side of the loading curve to form the hysteresis loops. In other words, the fluctuations of the strain fall behind those of the stress. With increasing α , the hysteresis loops grow fat and encircle a larger area, which means that the ability of dissipation of the model is raised.

4. Conclusions

We considered dissipation, creep, relaxation, and hysteresis resulting from a six-parameter fractional constitutive model and its particular cases. In Section 2, we considered the storage modulus, loss modulus, and loss factor, as well as their characteristics for different fractional constitutive models based on the thermodynamic requirements. We proved that for the fractional Maxwell model, the storage modulus G_s increases monotonically, while the loss modulus G_l has symmetrical peaks for its curve against the logarithmic scale $\log(\omega)$, and for the fractional Zener model, the storage modulus G_s monotonically increases, while the loss modulus G_l and the loss factor ζ have symmetrical peaks for their curves against the logarithmic scale $\log(\omega)$. The peak values and corresponding stationary points were accurately given. A series of results for the fractional Zener model were presented in Proposition 3. In Section 3, we derived the relaxation modulus and

Fractal Fract. **2021**, 5, 36 17 of 19

the creep compliance for the six-parameter fractional constitutive model in terms of the Mittag–Leffler functions. Then, the stress–strain hysteresis loops were simulated by making use of the derived creep compliance for the fractional Zener model. These results show that the fractional constitutive models could simulate the relaxation, creep, dissipation, and hysteresis phenomena of viscoelastic bodies, and the tuning of the fractional orders α and β could model the physical properties well.

Author Contributions: Conceptualization, J.-S.D. and Y.-Q.C.; Data curation, D.-C.H.; Formal analysis, J.-S.D. and Y.-Q.C.; Funding acquisition, J.-S.D.; Methodology, J.-S.D.; Software, D.-C.H.; Validation, J.-S.D. and Y.-Q.C.; Visualization, D.-C.H.; Writing—original draft, J.-S.D.; Writing—review and editing, J.-S.D., D.-C.H., and Y.-Q.C. All authors have read and agreed to the published version of the manuscript.

Funding: This research was funded by the National Natural Science Foundation of China (No. 11772203).

Institutional Review Board Statement: Not applicable.

Informed Consent Statement: Not applicable.

Data Availability Statement: Not applicable.

Acknowledgments: The authors show their appreciation for the valuable comments from the reviewers on the manuscript.

Conflicts of Interest: The authors declare no conflict of interest.

References

- 1. Oldham, K.B.; Spanier, J. The Fractional Calculus; Academic: New York, NY, USA, 1974.
- 2. Ross, B. (Ed.) Fractional Calculus and Its Applications (Lecture Notes in Mathematics 457); Springer: Berlin/Heidelberg, Germany, 1975.
- 3. Gorenflo, R.; Vessella, S. Abel Integral Equations; Springer: Berlin/Heidelberg, Germany, 1991.
- 4. Miller, K.S.; Ross, B. An Introduction to the Fractional Calculus and Fractional Differential Equations; Wiley: New York, NY, USA, 1993.
- 5. Kiryakova, V. Generalized Fractional Calculus and Applications (Pitman Res. Notes in Math. Ser., Vol. 301); Longman Scientific & Technical and John Wiley & Sons, Inc.: Harlow, UK; New York, NY, USA, 1994.
- 6. Carpinteri, A.; Mainardi, F. (Eds.) Fractals and Fractional Calculus in Continuum Mechanics; Springer: Wien, Austria; New York, NY, USA, 1997.
- 7. Podlubny, I. Fractional Differential Equations; Academic: San Diego, CA, USA, 1999.
- 8. Kilbas, A.A.; Srivastava, H.M.; Trujillo, J.J. *Theory and Applications of Fractional Differential Equations*; Elsevier: Amsterdam, The Netherlands, 2006.
- 9. Mainardi, F. Fractional Calculus and Waves in Linear Viscoelasticity; Imperial College: London, UK, 2010.
- 10. Diethelm, K. The Analysis of Fractional Differential Equations; Springer: Berlin/Heidelberg, Germany, 2010.
- 11. Monje, C.A.; Chen, Y.Q.; Vinagre, B.M.; Xue, D.; Feliu, V. Fractional-Order Systems and Controls, Fundamentals and Applications; Springer: London, UK, 2010.
- 12. Klafter, J.; Lim, S.C.; Metzler, R. (Eds.) Fractional Dynamics: Recent Advances; World Scientific: Singapore, 2011.
- 13. Băleanu, D.; Diethelm, K.; Scalas, E.; Trujillo, J.J. Fractional Calculus Models and Numerical Methods. Series on Complexity, Nonlinearity and Chaos; World Scientific: Boston, MA, USA, 2012.
- 14. Jiao, Z.; Chen, Y.; Podlubny, I. *Distributed-Order Dynamic Systems–Stability, Simulation, Applications and Perspectives*; Springer: London, UK, 2012.
- 15. Li, C.; Zeng, F. Numerical Methods for Fractional Calculus; CRC Press: Boca Raton, FL, USA, 2015.
- 16. Scott-Blair, G.W. The role of psychophysics in rheology. J. Colloid Sci. 1947, 2, 21–32. [CrossRef]
- 17. Tan, W.; Xu, M. Plane surface suddenly set in motion in a viscoelastic fluid with fractional Maxwell model. *Acta Mech. Sin.* **2002**, *18*, 342–349.
- 18. Yang, P.; Lam, Y.C.; Zhu, K.Q. Constitutive equation with fractional derivatives for the generalized UCM model. *J. Non-Newton. Fluid Mech.* **2010**, *165*, 88–97. [CrossRef]
- 19. Wang, X.; Xu, H.; Qi, H. Numerical analysis for rotating electro-osmotic flow of fractional Maxwell fluids. *Appl. Math. Lett.* **2020**, 103, No. 106179. [CrossRef]
- 20. Gerasimov, A.N. A generalization of linear laws of deformation and its application to inner friction problems. *Prikl. Mat. Mekh.* **1948**, *12*, 251–259.
- 21. Koeller, R.C. Applications of fractional calculus to the theory of viscoelasticity. *J. Appl. Mech.* 1984, 51, 299–307. [CrossRef]
- 22. Koeller, R.C. Polynomial operators, Stieltjes convolution, and fractional calculus in hereditary mechanics. *Acta Mech.* **1986**, 58, 251–264. [CrossRef]

Fractal Fract. **2021**, *5*, 36

23. Schiessel, H.; Metzler, R.; Blumen, A.; Nonnenmacher, T.F. Generalized viscoelastic models: Their fractional equations with solutions. *J. Phys. A Math. Gen.* **1995**, *28*, 6567–6584. [CrossRef]

- 24. Nigmatullin, R.R. The realization of the generalized transfer equation in a medium with fractal geometry. *Phys. Stat. Sol. B* **1986**, 133, 425–430. [CrossRef]
- 25. Schneider, W.R.; Wyss, W. Fractional diffusion and wave equations. J. Math. Phys. 1989, 30, 134-144. [CrossRef]
- 26. Metzler, R.; Glockle, W.G.; Nonnenmacher, T.F. Fractional model equation for anomalous diffusion. *Physica A* **1994**, 211, 13–24. [CrossRef]
- 27. Metzler, R.; Klafter, J. The random walk's guide to anomalous diffusion: A fractional dynamics approach. *Phys. Rep.* **2000**, 339, 1–77. [CrossRef]
- 28. Duan, J.S.; Xu, M.Y. Concentration distribution of fractional anomalous diffusion caused by an instantaneous point source. *Appl. Math. Mech. (Engl. Ed.)* **2003**, *24*, 1302–1308.
- 29. Jiang, X.; Xu, M.; Qi, H. The fractional diffusion model with an absorption term and modified Fick's law for non-local transport processes. *Nonlinear Anal. Real World Appl.* **2010**, *11*, 262–269. [CrossRef]
- 30. Qi, H.; Jiang, X. Solutions of the space-time fractional Cattaneo diffusion equation. Physica A 2011, 390, 1876–1883. [CrossRef]
- 31. Bagley, R.L.; Calico, R.A. Fractional order state equations for the control of viscoelastically damped structures. *J. Guid. Control Dyn.* **1991**, *14*, 304–311. [CrossRef]
- 32. Makroglou, A.; Miller, R.K.; Skaar, S. Computational results for a feedback control for a rotating viscoelastic beam. *J. Guid. Control Dyn.* **1994**, 17, 84–90. [CrossRef]
- 33. Chen, Y.; Moore, K.L. Analytical stability bound for a class of delayed fractional-order dynamic systems. *Nonlinear Dyn.* **2002**, 29, 191–200. [CrossRef]
- 34. Chen, Y.Q.; Xue, D.; Dou, H. Fractional calculus and biomimetic control. In Proceedings of the 2004 IEEE International Conference on Robotics and Biomimetics, Shengyang, China, 22–25 August 2004; pp. 901–906.
- 35. Li, Y.; Chen, Y.Q.; Podlubny, I. Mittag-Leffler stability of fractional order nonlinear dynamic systems. *Automatica* **2009**, 45, 1965–1969. [CrossRef]
- 36. Ding, C.; Cao, J.; Chen, Y.Q. Fractional-order model and experimental verification for broadband hysteresis in piezoelectric actuators. *Nonlinear Dyn.* **2019**, *98*, 3143–3153. [CrossRef]
- 37. Sokolov, I.M.; Klafter, J.; Blumen, A. Fractional kinetics. Phys. Today 2002, 55, 48–54. [CrossRef]
- 38. Li, C.P.; Deng, W.H.; Xu, D. Chaos synchronization of the Chua system with a fractional order. *Physica A* **2006**, *360*, 171–185. [CrossRef]
- 39. Wang, Z.H.; Hu, H.Y. Stability of a linear oscillator with damping force of the fractional-order derivative. *Sci. China Ser. G* **2010**, 53, 345–352. [CrossRef]
- 40. Li, C.; Ma, Y. Fractional dynamical system and its linearization theorem. Nonlinear Dyn. 2013, 71, 621–633. [CrossRef]
- 41. Wu, G.C.; Baleanu, D.; Xie, H.P.; Chen, F.L. Chaos synchronization of fractional chaotic maps based on the stability condition. *Physica A* **2016**, *460*, 374–383. [CrossRef]
- 42. Scott-Blair, G.W. Analytical and integrative aspects of the stress-strain-time problem. *J. Sci. Instrum.* **1944**, 21, 80–84. [CrossRef]
- 43. Scott-Blair, G.W. Survey of General and Applied Rheology; Pitman: London, UK, 1949.
- 44. Bland, D.R. The Theory of Linear Viscoelasticity; Pergamon: Oxford, UK, 1960.
- 45. Bagley, R.L.; Torvik, P.J. A theoretical basis for the application of fractional calculus to viscoelasticity. *J. Rheol.* **1983**, 27, 201–210. [CrossRef]
- 46. Rogers, L. Operators and fractional derivatives for viscoelastic constituitive equations. J. Rheol. 1983, 27, 351–372. [CrossRef]
- 47. Pritz, T. Analysis of four-parameter fractional derivative model of real solid materials. J. Sound Vib. 1996, 195, 103–115. [CrossRef]
- 48. Mainardi, F.; Spada, G. Creep, relaxation and viscosity properties for basic fractional models in rheology. *Eur. Phys. J. Spec. Top.* **2011**, 193, 133–160. [CrossRef]
- 49. Atanacković, T.M.; Pilipović, S.; Stanković, B.; Zorica, D. Fractional Calculus with Applications in Mechanics; Wiley: New York, NY, USA, 2014.
- 50. Duan, J.S.; Qiu, X. The periodic solution of Stokes' second problem for viscoelastic fluids as characterized by a fractional constitutive equation. *J. Non-Newton. Fluid Mech.* **2014**, 205, 11–15. [CrossRef]
- 51. Lewandowski, R.; Chorazyczewski, B. Identification of the parameters of the Kelvin-Voigt and the Maxwell fractional models, used to modeling of viscoelastic dampers. *Comput. Struct.* **2010**, *88*, 1–17. [CrossRef]
- 52. Friedrich, C. Mechanical stress relaxation in polymers: Fractional integral model versus fractional differential model. *J. Non-Newton. Fluid Mech.* **1993**, 46, 307–314. [CrossRef]
- 53. Pritz, T. Five-parameter fractional derivative model for polymeric dampling materials. J. Sound Vib. 2003, 265, 935–952. [CrossRef]
- 54. Yang, S.M.; Duan, J.S. Response analysis of six-parameter fractional constitutive model. Phys. Scr. 2021, 96, 025220. [CrossRef]
- 55. Colombaro, I.; Giusti, A.; Vitali, S. Storage and dissipation of energy in Prabhakar viscoelasticity. *Mathematics* **2018**, *6*, 15. [CrossRef]
- 56. Caputo, M. Distributed order differential equations modelling dielectric induction and diffusion. *Fract. Calc. Appl. Anal.* **2001**, 4, 421–442.
- 57. Duan, J.S.; Chen, Y.Q. Mechanical response and simulation for constitutive equations with distributed order derivatives. *Int. J. Model. Simul. Sci. Comput.* **2017**, *8*, 1750040. [CrossRef]

Fractal Fract. 2021, 5, 36 19 of 19

58. Duan, J.S.; Qiu, X. Stokes' second problem of viscoelastic fluids with constitutive equation of distributed-order derivative. *Appl. Math. Comput.* **2018**, *331*, 130–139. [CrossRef]

- Duan, J.S.; Chen, L. Oscillatory shear flow between two parallel plates for viscoelastic constitutive model of distributed-order derivative. Int. J. Numer. Methods Heat Fluid Flow 2020, 30, 1137–1148. [CrossRef]
- Mainardi, F.; Gorenflo, R. On Mittag-Leffler-type functions in fractional evolution processes. J. Comput. Appl. Math. 2000, 118, 283–299. [CrossRef]
- 61. Gorenflo, R.; Kilbas, A.A.; Mainardi, F.; Rogosin, S. *Mittag-Leffler Functions, Related Topics and Applications*, 2nd ed.; Springer: Berlin/Heidelberg, Germany, 2020.
- 62. Deng, L.; Seethaler, R.J.; Chen, Y.Q.; Yang, P.; Cheng, Q. Modified Elman neural network based neural adaptive inverse control of rate-dependent hysteresis. In Proceedings of the 2016 International Joint Conference on Neural Networks (IJCNN), Vancouver, BC, Canada, 24–29 July 2016; pp. 2366–2373.
- 63. Li, Z.; Zeng, J.; Chen, Y.; Ma, G.; Liu, G. Adaptive control of a piezo-positioning mechanism with hysteresis and input saturation using time delay estimation. *IEEE Access* **2020**, *8*, 176062–176072. [CrossRef]
- 64. Pei, J.S.; Carboni, B.; Lacarbonara, W. Mem-models as building blocks for simulation and identification of hysteretic systems. *Nonlinear Dyn.* **2020**, *100*, 973–998. [CrossRef]
- 65. Bagley, R.L.; Torvik, P.J. On the fractional calculus model of viscoelastic behavior. J. Rheol. 1986, 30, 133–155. [CrossRef]
- 66. Palade, L.I.; Verney, V.; Attané, P. A modified fractional model to describe the entire viscoelastic behavior of polybutadienes from flow to glassy regime. *Rheol. Acta* **1996**, *35*, 265–273. [CrossRef]