

MDPI

Article

Comparison of Entropy Calculation Methods for Ransomware Encrypted File Identification

Simon R. Davies ** Richard Macfarlane ** and William J. Buchanan **

Blockpass ID Lab, School of Computing, Edinburgh Napier University, Edinburgh EH10 5DT, UK * Correspondence: s.davies@napier.ac.uk

Abstract: Ransomware is a malicious class of software that utilises encryption to implement an attack on system availability. The target's data remains encrypted and is held captive by the attacker until a ransom demand is met. A common approach used by many crypto-ransomware detection techniques is to monitor file system activity and attempt to identify encrypted files being written to disk, often using a file's entropy as an indicator of encryption. However, often in the description of these techniques, little or no discussion is made as to why a particular entropy calculation technique is selected or any justification given as to why one technique is selected over the alternatives. The Shannon method of entropy calculation is the most commonly-used technique when it comes to file encryption identification in crypto-ransomware detection techniques. Overall, correctly encrypted data should be indistinguishable from random data, so apart from the standard mathematical entropy calculations such as Chi-Square (χ^2), Shannon Entropy and Serial Correlation, the test suites used to validate the output from pseudo-random number generators would also be suited to perform this analysis. The hypothesis being that there is a fundamental difference between different entropy methods and that the best methods may be used to better detect ransomware encrypted files. The paper compares the accuracy of 53 distinct tests in being able to differentiate between encrypted data and other file types. The testing is broken down into two phases, the first phase is used to identify potential candidate tests, and a second phase where these candidates are thoroughly evaluated. To ensure that the tests were sufficiently robust, the NapierOne dataset is used. This dataset contains thousands of examples of the most commonly used file types, as well as examples of files that have been encrypted by crypto-ransomware. During the second phase of testing, 11 candidate entropy calculation techniques were tested against more than 270,000 individual files—resulting in nearly three million separate calculations. The overall accuracy of each of the individual test's ability to differentiate between files encrypted using crypto-ransomware and other file types is then evaluated and each test is compared using this metric in an attempt to identify the entropy method most suited for encrypted file identification. An investigation was also undertaken to determine if a hybrid approach, where the results of multiple tests are combined, to discover if an improvement in accuracy could be achieved.

Keywords: entropy; randomness; crypto-ransomware; mixed file dataset; PRNG

check for **updates**

Citation: Davies, S.R.; Macfarlane, R.; Buchanan, W.J. Comparison of Entropy Calculation Methods for Ransomware Encrypted File Identification. *Entropy* **2022**, *24*, 1503. https://doi.org/10.3390/e24101503

Academic Editor: Raúl Alcaraz

Received: 26 September 2022 Accepted: 20 October 2022 Published: 21 October 2022

Publisher's Note: MDPI stays neutral with regard to jurisdictional claims in published maps and institutional affiliations.



Copyright: © 2022 by the authors. Licensee MDPI, Basel, Switzerland. This article is an open access article distributed under the terms and conditions of the Creative Commons Attribution (CC BY) license (https://creativecommons.org/licenses/by/4.0/).

1. Introduction

Ransomware infection remains a current and significant threat to both individuals and organisations [1], reinforcing the need for organisations to constantly improve their resilience to such attacks [2]. The research community thus continues to develop robust and effective mitigation techniques. Despite this, recent reports [3] indicate that an increasing number of organisations are succumbing to such attacks and ultimately paying the requested ransom to regain control of their data and affected infrastructures.

Although there are countless strains of ransomware, they mainly fall into two main types. These are crypto-ransomware and locker ransomware. Crypto-ransomware encrypts valuable files on a computer so that they become unusable. Cyber Criminals that leverage

Entropy **2022**, 24, 1503 2 of 24

crypto-ransomware attacks generate income by restricting access to these files until the victim pays a ransom. Unlike crypto-ransomware, Locker ransomware does not encrypt files. Instead goes one step further, and it locks the victim out of their device. In these types of attacks, cybercriminals will demand a ransom to unlock the device. In both types of attack, users can be left without any option other than payment to recover their files. Over time ransomware attacks have become more sophisticated, performing tasks such as ex-filtrating data and attempting lateral movement to infect other machines. In this paper, we will focus solely on the encryption actions undertaken by crypto-ransomware.

A reoccurring theme within many crypto-ransomware detection techniques is the concept of randomness and file entropy. Researchers assert that a good indicator [4–7] of crypto-ransomware activity is the generation of files whose contents appears to be random and contain no distinguishable structure. It is agreed that Well-encrypted data should be indistinguishable from random data. A problem with this approach is that the contents of the files created as a consequence of archiving or compression, also tend to have high entropy values, thus interfering with the above assumption. Some modern file formats, such as the new Microsoft Office documents, also employ compression as part of the file format, also increasing their overall entropy. Overall, Shannon entropy appears to be the technique of choice, when researchers wish to determine the randomness of an action or result. An attribute of files encrypted by crypto-ransomware is that while the majority of the contents of the encrypted file contains the encrypted version of the victims file, the file normally also contains extra information relating to the crypto-ransomware strain and how the file was encrypted. This extra information can include check sums, encrypted keys and offset values and generally appears at the start or the end of the file. This extra information could affect the overall entropy profile of the file.

While there exist many techniques available—both purely mathematical, as well as statistical—to determine the entropy or randomness of a file's contents; in the majority of cases, there is often no discussion in the research into why a specific entropy technique was used over its alternatives. The most common technique used in crypto-ransomware detection systems is to identify files with random content using the Shannon entropy calculation. The closer a file's overall entropy value is to eight bits, the higher the confidence that its contents are encrypted and subsequently—possibly—the consequence of a cryptoransomware infection. Other techniques that have been used apart from Shannon entropy are Chi-square, Kullback-Liebler distance, serial byte correlation and Monte Carlo [8].

This paper describes the work performed by the authors in firstly identifying alternative file randomness measurement techniques and then subsequently compares their effectiveness. The work is specifically aimed at measuring the effectiveness of these techniques in being able to correctly distinguish between crypto-ransomware encrypted files and other files that generally have a high entropy value, such as with archived or compressed files. When performing this type of research, achieving convincing and reproducible results [7], is highly dependent on the size, scope and quality of the underlying dataset used. It has been found that seeming successful lab experiments using preselected datasets subsequently perform poorly in real-world evaluations [9]. To address this point, the paper uses the NapierOne [10,11] dataset, due to its broad and comprehensive collection of modern common data types. This dataset also contains large numbers of examples of high entropy files including encrypted, compressed and archived files.

The overall research is broken down into two phases. During the first phase, all of the 53 identified randomness tests were executed against a subset of the NapierOne data set. Techniques that exhibited a reasonably-high accuracy were then selected for inclusion in the second phase. During the second phase of tests, the candidates identified in phase one were re-executed, but against the full NapierOne dataset. This resulted in each randomness test being executed on 5000 examples of each of the 54 data distinct types contained within the dataset. It results in performing nearly three million separate entropy calculations on the NapierOne dataset in an attempt to determine which, if any, of the identified randomness calculations is best suited for crypto-ransomware detection. A subsequent

Entropy 2022, 24, 1503 3 of 24

investigation was also performed to determine if a hybrid solution of combining separate entropy calculation results could be used to improve the detection accuracy.

The hypothesis of this paper is that there is a fundamental difference between different entropy methods and that the best methods can be used to better detect ransomware encrypted files.

The contributions of this paper being:

- The main contribution of this paper is in initially assessing the commonly used entropy measurement methods, and use these to create a short-list of contenders that are assessed on a commonly used data set, for a range of success rate measurements against ransomware/encryption detection.
- Analyse a large and varied selection of entropy calculation methods in order to determine if any of the techniques are able to accurately distinguish between files generated by a crypto-ransomware and other common high entropy files such as compressed or archive file types.
- No other published research covers this extensive scope of entropy calculation analysis, using a standard data set, and thus provides a core contribution to crypto-ransomware detection research.

The remainder of the paper is structured as follows. In Section 2, we discuss some of the major uses of statistics in identifying crypto-ransomware infection, as well as previous works which leveraged this approach. In Section 3, we provide a brief description of the tests performed during the research and how the experiments were broken down into two phases. Section 4 explains the methodology used in the experiments and the recorded results. In Section 5, we discuss the consequences of the findings with respect to the development of anti-ransomware techniques, and we provide some recommendations for crypto-ransomware detection approaches moving forwards. Finally, in Section 5, we discuss the main findings and conclusions gained from this research together with possible limitations in using this approach and suggest further research that could be conducted based on the findings from these experiments.

2. Related Work

Many crypto-ransomware detection methods use a metric calculated from the file being written to disk as an indicator as to whether the contents of the file are encrypted or not. This calculation is normally used in combination with other identified indicators [6,7] to determine if the file being written to disk is the result of a crypto-ransomware attack. Once an attack has been identified, the system can then decide on an appropriate response, such as retaining copies of the encryption keys [12,13], informing the users and/or terminating the processes [14,15] that initiated the write. This calculation may be performed directly on the file being written or alternatively the difference between the calculated value of the file being read and subsequently written.

Since its discovery in 1948 [16], Shannon entropy has been successfully applied in many fields of research. The majority of its application is in the determination of information, or conversely uncertainty inherent in a variable. Within the field of malware research and more specifically crypto-ransomware research, this technique has been applied in various contexts. For example, in the measurement of randomness in the behaviour of the crypto-ransomware code such as in the use of system calls (API's) [17] or in the content of files generated by these programs. Files with a simple format in their structure and contents, such as plain text files, tend to have higher predictability and hence lower entropy than files that have been compressed or encrypted. This difference in entropy can be used as an indicator to identify when encrypted files, or more specifically high entropy files, are being written to disk. Significant research has been performed into cryptoransomware detection using the Shannon entropy calculation [6,13–15,17–29], resulting in many interesting detection techniques and tools. However, some researchers do comment on the unsuitability of this technique when analysing typically higher entropy files [7,30] such as with archive and compressed files.

Entropy 2022, 24, 1503 4 of 24

While Shannon's entropy has been the technique of choice in the majority of reviewed research, some researchers have used alternative techniques to identify the randomness of a file's contents. These alternative techniques include: chi-square calculation [18,31–35]; the Kullback-Liebler [30] technique; and Serial byte correlation [8,36]. In the majority of research though, no specific reason is often provided as to why the specific entropy calculation is selected and also it is common that the evaluation was performed on an undefined dataset of limited scope and variety of file types.

Apart from these *pure* mathematical techniques where the randomness of the data is determined from a single calculation, there also exist alternative approaches, such as in the test suites that have been developed to validate pseudo-random number generation (PRNG) programs. The aim of random number generators is to produce a series of numbers that do not display any distinguishable patterns in their appearance or generation. The output of these random number generators should thus have very high entropy, which would then lend the suites used to test the outputs of these generators suitable to also test the contents of encrypted files. There exist many test suites currently available to test the output of random number generators, the most significant being: NIST SP 800-22 [37], the Chinese equivalent to the NIST test GM/T 0005-2012 [38,39], FIPS-2-140 [37,40], DieHarder [41,42] and the TESTU01 [43,44] libraries.

3. Methodology

The main focus of this paper is to compare multiple entropy evaluation techniques using a large and varied dataset, in an attempt to determine which tests, if any, exhibit the highest accuracy in differentiating between crypto-ransomware encrypted files from other common file types. The NapierOne data set [10,11] was selected as it fulfils the requirement that the test dataset contains a large selection of commonly used file types including multiple examples of compressed, archive and encrypted formats. During the provisional research, it was identified that some of the randomness tests took a significant amount of time to complete, so it was decided to divide this research into two phases. Firstly, in the qualification phase - all the identified tests were executed on a smaller subset of files, taken from the NapierOne dataset. This research is aimed at using randomness identification techniques to differentiate between crypto-ransomware encrypted files and other file types. The specific file types used to populate the Phase 1 data subset were selected according to the formats that typically are well-known for having higher entropy [7,14]. Tests that produced a true positive rate of above 80% and were completed within a reasonable amount of time, and were then selected to participate in the more extensive second phase of testing. The reasoning for this, was that there was little point in testing further, techniques that are either slow to execute or provide unreliable results.

3.1. Proposed Tests

The following tests and test suites were considered as part of the first phase of testing. Tests that performed well with regards to accuracy and performance were later executed in Phase 2 of the tests.

3.1.1. NIST SP-800 22

The NIST SP800-22 specification [37,40,45] from 2010 describes a suite of tests whose intended use is to evaluate the quality of random number generators [21]. The suite consists of 15 distinct tests, and which analyse various structural aspects of a byte sequence. These tests are commonly employed as a benchmark for distinguishing compressed and encrypted content (e.g., [18,31]). Each test analyses a particular property of the sequence, and subsequently applies a test-specific decision rule to determine whether the result of the analysis suggests randomness, or not.

Since the tests only consider the output values and not the implemented methods for generation, some researchers argue that the tests contained within this suite are not useful [27], arguing that the evaluation of pseudo-random generators and sequences should

Entropy **2022**, 24, 1503 5 of 24

be based on cryptanalytic principles. Implementation validation should be focused on algorithmic correctness, not the randomness of the output. However, it was decided to still incorporate these tests into our evaluation due to their universal acceptance and use within the field of randomness testing. In January 2022, NIST confirmed [46] that the test suite will be reviewed and possibly updated in the future.

The specific NIST tests used during the first phase of testing are:

Frequency (Monobit) Test. Determine whether the number of ones and zeros in an entire sequence is approximately the same as would be expected for a truly random sequence.

Frequency Test within a Block. Determine whether the frequency of ones in an M-bit block is approximately $\frac{M}{2}$, as would be expected under an assumption of randomness.

Runs Test. Test the total number of runs in the sequence, where a run is an uninterrupted sequence of identical bits. The purpose of the Runs test is to determine whether the number of runs of ones and zeros of various lengths is as-expected for a random sequence. In particular, this test determines whether the oscillation between such zeros and ones is too fast or too slow.

Test for the Longest Run of Ones in a Block. Determine whether the length of the longest run of ones within the tested sequence is consistent with the length of the longest run of ones that would be expected in a random sequence.

Binary Matrix Rank Test. Check for linear dependence among fixed-length sub-strings of the original sequence. Note that this test also appears in the DIEHARD suite of tests [47,48]. **Discrete Fourier Transform (Spectral) Test.** Detect periodic features (i.e., repetitive patterns that are near each other) in the tested sequence that would indicate a deviation from the assumption of randomness. The intention is to detect whether the number of peaks exceeding the 95% threshold is significantly different than 5%.

Non-overlapping Template Matching Test. Count the number of occurrences of prespecified target strings and identifying too many occurrences of a given non-periodic (aperiodic) pattern. An example of an 68-bit aperiodic pattern being 0 1 1 1 1 1 1 1.

Overlapping Template Matching Test. Similar to the previous test, this test also looks for occurrences of pre-specified target strings. When a match is found, this test moves the test window by one byte, whereas the previous test moves the test widow to the end of the matching sequence.

Maurer's Universal Statistical Test. This is the number of bits between matching patterns (a measure that is related to the length of a compressed sequence). The purpose of the test is to detect whether or not the sequence can be significantly compressed without loss of information. A significantly compressible sequence is considered to be non-random.

Linear Complexity Test. This tests the length of a linear feedback shift register (LFSR). The linear complexity of a sequence equals to the length of the smallest linear feedback shift register (LFSR) that generates the given sequence. Random sequences are characterised by longer LFSR's. An LFSR that is too short implies non-randomness.

Serial Test. Test the frequency of all possible overlapping *m*-bit patterns across the entire sequence.

Approximate Entropy Test. Similar to the previous test, this tests the frequency of all possible overlapping m-bit patterns across the entire sequence. The purpose of the test is to compare the frequency of overlapping blocks of two consecutive/adjacent lengths (m and m+1) against the expected result for a random sequence.

Cumulative Sums (Cusum) Test. The focus of this test is the maximal excursion (from zero) of the random walk defined by the cumulative sum of adjusted (-1, +1) digits in the sequence. For a random sequence, the excursions of the random walk should be near zero. **Random Excursions Test.** Test the number of cycles having exactly K visits in a cumulative sum random walk. This test is to determine if the number of visits to a particular state within a cycle deviates from what one would expect for a random sequence.

Random Excursions Variant Test. Test the total number of times that a particular state is visited in a cumulative sum random walk. The purpose of this test is to detect deviations from the expected number of visits to various states in the random walk.

Entropy 2022, 24, 1503 6 of 24

3.1.2. Dieharder2

This test suite from 2006 is a public licensed implementation [41,42] of the tests developed by Marsagla [47] as part of the original Diehard test suit [49]. To aid readability of the paper the descriptions of the *Dieharder2* tests have been placed in the appendix A.

3.1.3. PractRand

Is a C++ library for convenient random number generation based on a variety of high-quality algorithms; and also a C++ library of statistical tests for RNGs [43,50–52]. It includes a standard battery of tests, in the tradition of Diehard, that can detect bias in a wide variety of RNGs quickly.

3.1.4. Mathematical Tests

Shannon Entropy File entropy refers to a specific measure of randomness. One such measure is called *Shannon Entropy* [16] and is used to express information content. This value is essentially a measure of the predictability of any specific byte in the file, based on preceding bytes [53]. It is basically a measure of the *randomness* of the data in a file—measured in a scale of zero to eight (eight bits in a byte). Typical text files that contain only alphanumeric characters and no formatting will have a lower value, whereas encrypted or compressed files will have a value closer to 8 [54].

Another way to consider entropy is that it is a measure of the predictability or randomness of data. A file with a highly predictable structure or a bit pattern that repeats frequently has low entropy. Such files would be considered to have low information content (or low information density). Files in which the next byte value is relatively independent of the previous byte value would be considered to have high entropy. Such files would be thought to have high information content [55,56].

The maximum possible entropy per byte is eight bits of entropy per byte signifying that it is completely random. The generally accepted formula for entropy (H) [16], is shown in Equation (1) and were calculated using the ent [57] program:

$$H(X) = -\sum_{i=1}^{n} P(x_i) \log_2 P(x_i)$$
 (1)

where

H is the entropy (measured in bits) *n* number of bytes in the sample

 $P(x_i)$ probability of byte *i* appearing in the stream of bytes.

The negative sign ensures that the result is always positive or zero.

 X^2 **Chi-square.** The chi-square (X^2) test is a popular statistical test generally used to determine if an observed distribution is statistically similar to an expected distribution [58]. In the case of perfectly random data on the file system, we would expect an equal occurrence of each byte value. In the case of crypto-ransomware detection, where the files are encrypted, we use equal frequencies of byte values for the expected distribution, and use the formula presented in Equation (2), to check if the observed distribution is similar [57,59]:

$$x^2 = \sum_{i=0}^{255} \frac{(O_i - E_i)^2}{E_i} \tag{2}$$

where

 x^2 = chi squared

 O_i = Observed value

 E_i = Expected value

Monte Carlo. This is a technique of approximating the value of a function where calculating the actual value is difficult or impossible. It uses random sampling to define constraints

Entropy 2022, 24, 1503 7 of 24

on the value and then makes a sort of *best guess* [60]. The underlying concept is to use randomness to solve problems that might be deterministic in principle. Monte Carlo values are calculated using the formula presented in Equation (3) and were calculated using the ent [57] program.

$$E(X) \approx \frac{1}{N} \sum_{n=1}^{N} x_n \tag{3}$$

where

E = Result of approximation x_n = Randomly chosen value

Arithmetic Mean. The mean is the average or the most common value in a collection of numbers and is calculated by adding all the numbers in a given data set and then dividing it by the total number of members of that data set. The formula used to calculate this value is presented in Equation (4) and were calculated using the ent [57] program.

$$M = \frac{S}{T} \tag{4}$$

where

M = Arithmetic Mean

S = Sum of Observations

T = Sum of Observations

Serial Byte Correlation Coefficient. A lightweight statistical test that looks at the relationship between consecutive numbers. This quantity measures the extent to which each byte in the file depends upon the previous byte. Tests the correlation between bytes written to a file, expecting a low value for encrypted files [8]. For random sequences, this value (which can be positive or negative) will, of course, be close to zero. The Serial Correlation Coefficient of a sequence is calculated using the formula given by Knuth [61]. For a sequence of numbers U_0 , U_1 , U_2 ,....., U_{n-1} , the Serial Byte Correlation Coefficient is defined as shown in Equation (5) and was calculated using the ent [57] program:

$$C = \frac{n(U_0U_1 + U_1U_2 + \dots + U_{n-2}U_{n-1} + U_{n-1}U_0) - (U_0 + U_1 + \dots + U_{n-1})^2}{n(U_0^2 + U_1^2 + \dots + U_{n-1}^2) - (U_0 + U_1 + \dots + U_{n-1})^2}$$
(5)

Kullback-Liebler(KL). KL divergence, which is closely related to relative entropy, information divergence, and information for discrimination, is a non-symmetric measure of the difference between two probability distributions and has been suggested as a good test [30], especially when considering high entropy files that are not encrypted. The equation for this calculation is shown in Equation (6).

$$D(px \parallel qx) = \sum_{i=1}^{n} log\left(\frac{px(x_i)}{qx(x_i)}\right) \times px(x_i)$$
 (6)

where

 $D(px \parallel qx)$ is the relative entropy n is the number of bytes in the sample p(x) first probability distribution q(x) second probability distribution

3.1.5. Other Tests Considered

TESTU01 A popular [43] software library implemented in the ANSI C language and offers a collection of utilities for the empirical statistical testing of uniform random number generators (RNGs) including several pre-configured groups of tests called SmallCrush,

Entropy 2022, 24, 1503 8 of 24

Crush and BigCrush [44]. A significant amount of effort was spent attempting to utilise this library to perform statistical analysis on bitstreams, unfortunately without success as the sourced package for this library would not compile on the authors' platform.

FIPS-2-140 [37,40] Is reported to be a more robust methodology than SP 800-22 test suite [18] but no actual implementation of the tests could be sourced [27].

GM/T 0005-2012 [38,39] The current Chinese standard GM/T 0005-2012 contains a very similar set of tests to the NIST SP-800 22 tests and it is expected that the newer version GM/T 0005-2021 will also be the same. Actual coded examples of these tests were unable to be sourced [27].

3.2. Experimental Overview

The main focus of this paper is aimed at testing techniques that can successfully differentiate between encrypted files and other common high entropy files. For each test performed, a specific threshold will be defined. If the outcome of the test performed is within the defined threshold then the tested file will be classified as encrypted, otherwise, if the results fall outside the threshold, the file will then be classified as unencrypted. No further classification attempts will be made. A basic outline of the experimental steps performed is illustrated in Figure 1.

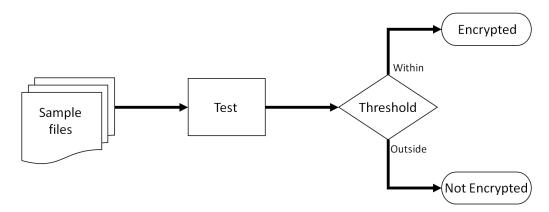


Figure 1. Experiment overview.

3.3. Classification

When classifying the file types, there are four possible outcomes, which are presented in Table 1.

Table 1. Possible classification outcomes.

Classification	Description
True Positive (TP)	Correctly classified encrypted file
True Negative (TN)	Correctly classified non-encrypted file
False Positive (FP)	Classified normal file as an encrypted file
False Negative (FN)	Failed to classified encrypted file

The proposed model uses these classification values to determine the overall accuracy of the test [62]. The formula to compute the Accuracy (*ACC*) is shown in Equation (7).

$$ACC = \frac{TP + TN}{TP + TN + FP + FN} \tag{7}$$

The main success of the test will be judged using the calculated accuracy value, however the following values will also be calculated for completeness.

Entropy **2022**, 24, 1503 9 of 24

Recall Shown in Equation (8), is used to calculate how often the test correctly predicted the result.

 $REC = \frac{TP}{TP + FN} \tag{8}$

Precision Shown in Equation (9), is used to calculate how often the test is correct.

$$P = \frac{TP}{TP + FP} \tag{9}$$

F1 Shown in Equation (10), is used to calculate how balanced the test is between the precision and the recall values.

$$F1 = 2 * \frac{Precision \times Recall}{Precision + Recall}$$
 (10)

4. Implementation and Evaluation

To perform a comprehensive realistic reliable test, the NapierOne data set was used [10,11]. Using this dataset allowed each of the identified tests to be performed on large collections of many of the most common modern data types currently in use today. The data set contains 5000 examples of each of the data types used during testing.

Unlike the research performed by Casino [18] where a small subset of SP 800-22 tests was selected for analysis, in this research all the tests present in the NIST, Dieharder2 and PracRand test suites as well as the mathematical tests described in Section 3.1.4 were evaluated.

As more than 50 possible randomness tests have been identified as candidate techniques for differentiating between encrypted and compressed files, it was decided to divide the comparison testing into two phases. In the first phase, all the identified tests will be run against a subset of the data set. During this phase, tests that exhibit promising results were identified and were selected to be re-executed in the second phase of testing.

4.1. Phase one Testing, Qualification

In the initial testing phase, all the candidate tests were executed against a subset of the main NapierOne dataset. File types that tend to have relatively high entropy values [7,55] such as compressed archives, or document formats that utilise compression (e.g., DOCX), were specifically selected to be included in this phase one data subset. The rationale is, that as this research is intended to identify techniques that were able to differentiate between high entropy files and encrypted files, it would be advantageous to identify potentially accurate tests early. However, some specific tests were permitted to proceed to the second phase despite their poor performance. The intent being, that due to these test being widely used within crypto-ransomware detection systems, the progression of these test would results in findings that would be more beneficial to the research community. 20 files of each file type were selected from the NapierOne data set to create the dataset used during the phase 1 testing. An overview of the dataset used, together with the size of each subset, is shown in Table 2.

While it is normally quite straightforward to use entropy to differentiate between encrypted files and other more common lower entropy file types when analysing the Shannon entropy values for the files contained in the phase one dataset, it can be seen that this approach could be quite problematic as the files in this dataset all have high entropy values (the maximum being 8). Just relying on the calculated Shannon entropy value to distinguish between encrypted and non-encrypted files would thus be a difficult task generating a lot of false positives and negatives. The entropy distribution for the file types in this dataset is shown in Figure 2. When examining this figure it can be seen that the average Shannon entropy of this dataset is, as designed, relatively high.

Entropy 2022, 24, 1503 10 of 24

Table 2. Provisional Test Data Set.

Туре	Dataset Size (MB)	Description
DOCX	3.9	Document files
PPTX	73.4	Document files
XLSX	16.6	Document files
PDF	24.3	Document files
JPG	1085.0	Images files
PNG	2.0	Images files
WEBP	2.4	Images files
MP4	30.6	Media files
7ZIP	131.6	7zip compressed files
ZIP	131.4	WinZip compressed files
GZ	131.6	gzip compressed files
Dharma	28.1	Ransomware encrypted files
NotPetya	26.9	Ransomware encrypted files
Phobos	28.1	Ransomware encrypted files
Sodinokibi	25.9	Ransomware encrypted files

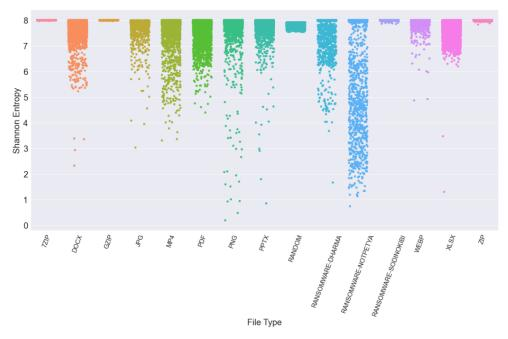


Figure 2. Shannon entropy plot.

The resulting value calculated from the execution of the test must be within the threshold, for the file to be classified as encrypted and outside the threshold for the file to be classified as unencrypted. The thresholds used for each of the tests are shown in Table 3. For a test to be considered a candidate for qualification to the second phase of testing, it was decided that it needed to meet two criteria. Firstly it must have a classification accuracy of 80% or above when deciding if the file is encrypted or not. The test must also achieve this accuracy for 85% of the entire data set. If the test has a lower accuracy than this, then it is considered not a viable detection technique. The reasoning for this is that there is little purpose in testing further any techniques that already exhibit a low accuracy. Secondly, it must have sufficient performance to allow it to be used in real-world situations. Even if the technique under investigation, is extremely accurate, if it takes a significant amount of time to produce a result, it would prove prohibitive for it to be used and real-time detection

Entropy 2022, 24, 1503 11 of 24

systems. The throughput speed of the test will be measured and recorded as processed megabytes per second, or throughput (MB/s).

Table 3. Individual Test Thresholds.

Test	Threshold	Description
SP-800 22	0.01	Probability greater than [45]
Dieharder2	0.5	Probability greater than [41]
Shannon Entropy	7.95	Bit value greater than [30]
Chi-Square	0.01	Probability greater than [57]
Monte Carlo	0.015	Within range $+/-\pi$ [57]
Mean	0.85	+/- 127.5 [57]
Serial Correlation	0.0011	Correlation less than [57]
Kullback-Liebler	0.01	Greater than [30]
PractRand	0.01	Greater than [50]

4.2. Results from Phase One Testing

During the first round of testing, 53 distinct tests were performed against a dataset of 320 files, providing nearly 17,000 results. The accuracy of each test performed was then calculated and recorded. The results for each test against each data type are shown in Figure 3. Tests that were 100% accurate in differentiating between crypto-ransomware encrypted and non-encrypted files are represented in the diagram as a green block, if the test had an accuracy of between 80% and 100%, they are represented as an orange block, and tests that had an accuracy below 80% are represented as a red block. Tests that contained many instances of low accuracy were subsequently relegated and not considered in the phase 2 tests.

The performance of the tests was also recorded and these results are presented in Figure 4. The columns of Figures 3 and 4 are aligned so it is possible to view these diagrams together to gain a better overall understanding of the results.

The accuracy of the tests performed was then reviewed and the overall time taken for the completion of the test was also taken into consideration. Using these criteria, 42 of the original tests were rejected, resulting in 11 tests being selected for deeper examination in Phase 2 of the testing. Despite some of the tests exhibiting poor accuracy results, it was decided to also include several of the purely mathematical calculation tests, in the second phase of testing anyway. This was due to the fact that they have been used, or mentioned frequently, in other research and the authors thought that a robust evaluation of these calculations would provide a useful reference. A full list of the tests performed and if they qualified for the second phase of testing is presented in Table 4.

Entropy **2022**, 24, 1503

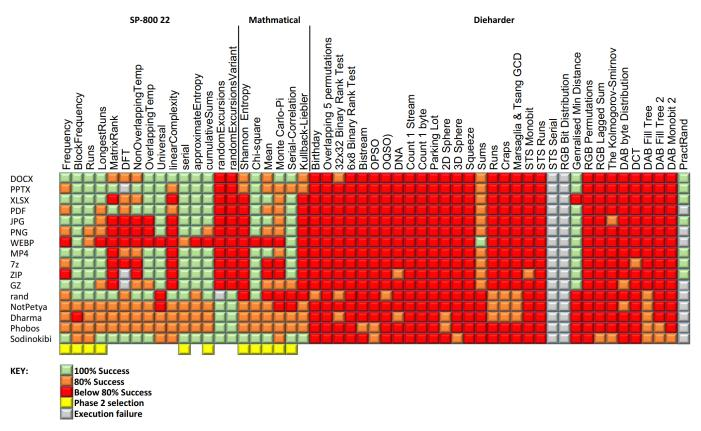


Figure 3. Phase 1 accuracy results.

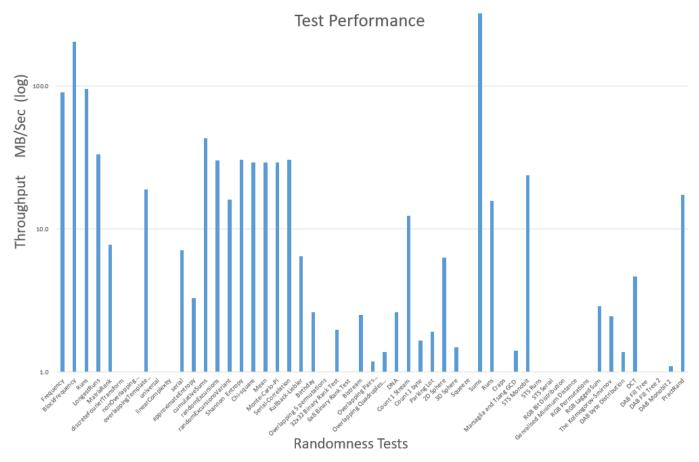


Figure 4. Phase 1 timings.

Entropy **2022**, 24, 1503

Table 4. Test selection.

Test	Qualified	Comments
Frequency	Yes	
BlockFrequency	Yes	Tasta suslicial dua
Runs	Yes	Tests qualified due
LongestRuns	Yes	to their & perfor- mance and accu-
SP-800 Serial	Yes	
CumulativeSums	Yes	racy.
Chi-square	Yes	
Serial ByteCorrelation	Yes	
Shannon Entropy	Yes	Accepted due to their overall use
Mean	Yes	Accepted due to their overall use
Monte Carlo-Pi	Yes	
ApproximateEntropy	No	
MatrixRank	No	
DiscreteFourierTransform	No	
NonOverlappingTemplate	No	
OverlappingTemplate	No	
Universal	No	
LinearComplexity	No	
RandomExcursions	No	
RandomExcursionsVariant	No	
Kullback-Liebler	No	
Birthday	No	Rejected due to
Overlapping 5 permutations	No	low performance
32×32 Binary Rank Test	No	and/or lack of
6 × 8 Binary Rank Test	No	accuracy
Bistream	No	
OPSO	No	
OQSO	No	
DNA	No	
Count 1 Stream	No	
Count 1 byte	No	
Parking Lot	No	
2D Sphere	No	
3D Sphere	No No	
Squeeze	No	
Sums	No Na	
Runs	No No	
Craps Marsaglia and Tsana CCD	No No	
Marsaglia and Tsang GCD	No No	
STS Monobit STS Runs	No No	
STS Serial	No	
RGB Bit Distribution	No	
Genralised Minimum Distance	No	
RGB Permutations	No	
RGB Lagged Sum	No	
The Kolmogorov–Smirnov	No	
DAB byte Distribution	No	
DCT	No	
DAB Fill Tree	No	
DAB Fill Tree 2	No	
DAB Monobit 2	No	
PractRand	No	
	- 10	

Entropy **2022**, 24, 1503 14 of 24

4.3. Phase Two Testing

The tests identified from the first phase of testing will then be run against 5000 example files for each of the file types present in the NapierOne data set. The file type contained within this data set is shown in Table 5.

Table	5.	Napie	One	file	types.
--------------	----	-------	-----	------	--------

Type	Type	Туре	Туре
7ZIP	EPUB	MP3	SVG
APK	EXE	MP4	TIF
BIN	GIF	ODS	TXT
BMP	GIF	OXPS	WEBP
CSS	GZIP	PDF	XLS
CSV	HTML	PNG	XLSX
DOC	ICS	PS	XML
DOCX	JS	PPT	ZIP
DWG	JPG	PPTX	ZLIB
ELF	JSON	RAND	
EPS	MKV	RAR	

As well as running the selected tests against the standard common file types present in the NapierOne dataset, the tests will also be executed against 5000 example files that have been encrypted by each of the following 12 crypto-ransomware strains: BlackMatter, Conti, DarkSide, Dharma, GandCrab, HelloKitty, Maze, Netwalker, NotPetya, Phobos, Ryuk and Sodinokibi (see Table A1. Most modern crypto-ransomware strains implement hybrid crypto systems [63] where a combination of symmetric and asymmetric encryption is used. In the most modern ransowmare strains a separate symmetric key is generated for each file that is encrypted. The reason for this is that symmetric encryption is significantly quicker than asymmetric encryption, thus allowing the crypto-ransomware to complete its task faster, ideally before the crypto-ransomware is detected. Once the file has been encrypted, the symmetric key used in the encryption is then itself encrypted using the attacker's public, asymmetric key. There is some variation between the different cryptoransomware strains relating to the symmetric encryption algorithm used, and due to this, the entropy experiments attempted to use a sample of the most common victim file encryption techniques.

While both Dharma, HelloKitty and Ryuk use AES, Dharma uses CFB mode [63,64] and Ryuk uses CBC mode [65,66]. The AES mode used by HelloKitty is unknown [67]. Net-Walker [63,68], NotPetya [69], GandCrab [70] and Sodinokibi [63] use a standard Salsa20 encryption algorithm and BlackMatter and Darkside use a custom Salsa20 matrix [71]. Finally the Maze crypto-ransomware uses ChaCha [63,72] and Conti switched from originally using AES to now also use ChaCha [73]. Care was taken in the selection of the crypto-ransomware stains selected for testing, so that there were several examples present in the dataset of all the encryption algorithms most often used by crypto-ransomware.

4.4. Results from Phase Two Testing

During this phase the entire NapierOne dataset was used, resulting in 5000 example files for each of the 42 main data types being tested (Table 5). Additionally, included in the test data set were examples of files that had been encrypted by 12 seperate cryptoransomware strains (BalckMatter, Conti, DarkSide, Dharma, GandCrab, HelloKitty, Maze, Netwalker, NotPetya, Phobos, Ryuk and Sodinokibi). 5000 encrypted example files for each of these crypto-ransomware strains were also included in the test dataset. This resulted in a total test dataset of 270,000 distinct files. Each of the 11 tests selected from phase one was then re-executed against this enlarged dataset, resulting in a total of nearly three million calculations.

Entropy **2022**, 24, 1503 15 of 24

The results of these calculations were then recorded and the classification accuracy for each test, broken down by file type, was calculated. The test's precision, recall and F1 values were calculated on a per-test basis and the results are shown in Table 6. While the accuracy calculation results when performed on file types with a lower entropy are presented in Table 7. The results for the calculations on file types with higher entropy are presented in Table 8. To aid readability the highest accuracy results have been highlighted in green.

Table 6. Individual Test Performance Metrics.

	Accuracy	Recall	Precision	F1
BlockFrequency	0.90	0.71	0.86	0.78
Frequency	0.89	0.77	0.78	0.77
Sums	0.92	0.75	0.91	0.82
Longest Runs	0.89	0.78	0.77	0.78
Runs	0.92	0.76	0.89	0.82
Sp-800 Serial	0.93	0.73	0.97	0.83
Sĥannon	0.75	0.86	0.50	0.63
Chi-Square	0.90	0.74	0.86	0.79
Mean	0.86	0.77	0.70	0.73
Monte Carlo	0.82	0.58	0.64	0.61
Serial Byte	0.81	0.23	0.91	0.37

Table 7. Accuracy Results from phase two tests, lower entropy file types.

	$^{Bloc_k}_{Frequenc_y}$	$\mathit{Frequency}$	Sums	Longest	Runs	SP-800 Serial	S_{hannon}	ch_i	Mea n	Monte Carlo	Serial Byte
bin	1.00	1.00	1.00	1.00	1.00	1.00	1.00	1.00	1.00	1.00	1.00
CSS	0.64	0.85	0.90	0.88	0.92	0.99	1.00	0.98	1.00	1.00	1.00
CSV	0.93	0.98	0.99	0.99	0.99	1.00	1.00	1.00	1.00	1.00	1.00
dll	1.00	0.98	1.00	0.94	0.98	1.00	0.85	0.99	0.99	0.96	0.99
doc	1.00	1.00	1.00	1.00	1.00	1.00	1.00	1.00	1.00	0.99	1.00
elf	1.00	1.00	1.00	1.00	1.00	1.00	1.00	1.00	1.00	1.00	1.00
eps	1.00	1.00	1.00	1.00	1.00	1.00	1.00	1.00	1.00	1.00	1.00
exe	1.00	0.98	1.00	0.99	1.00	1.00	0.95	1.00	0.97	0.97	1.00
html	1.00	1.00	1.00	1.00	1.00	1.00	1.00	1.00	1.00	1.00	1.00
ics	1.00	1.00	1.00	1.00	1.00	1.00	1.00	1.00	1.00	1.00	1.00
JAVASCRIPT	0.68	0.80	0.82	0.95	0.84	0.99	1.00	1.00	1.00	1.00	1.00
json	0.72	0.71	0.90	0.95	0.94	0.99	1.00	1.00	1.00	1.00	1.00
powershell	0.93	0.97	0.98	0.99	0.98	1.00	1.00	1.00	1.00	1.00	1.00
svg	0.99	1.00	1.00	0.99	1.00	1.00	1.00	1.00	1.00	1.00	1.00
txt	0.88	0.94	0.96	0.95	0.94	0.98	1.00	1.00	1.00	1.00	1.00
xls	1.00	1.00	1.00	1.00	1.00	1.00	1.00	1.00	1.00	1.00	1.00
xml	0.31	0.44	0.65	0.98	0.48	1.00	1.00	1.00	1.00	1.00	1.00

For the lower entropy file type, the purely mathematical calculations appear to perform better than the test suite tests, while for the higher entropy file types it can be seen that no technique was ideally suited to differentiating between crypto-ransomware encrypted files and compressed files, it was noticed that some tests performed better than others. For this testing it can be seen that the most consistently accurate tests were: block frequency, sums and SP-800 Serial correlation from the test suite and Chi-square as a purely mathematical calculation. These findings tend to agree with [8] that Shannon entropy is not a particularly good indicator of encryption when testing archived files, rather a more robust mathematical technique appears to be Chi-Square.

Entropy 2022, 24, 1503 16 of 24

It can also be noted that the Serial Byte Correlation Coefficient tests had an extremely high accuracy in identifying compressed files with almost 100% TN rate on all the compressed file formats. After observing this characteristic some further testing was performed. An evaluation was made to determine if the use of a combination of a purely mathematical calculation together with the results of the Serial Byte Correlation Coefficient calculation, could be used to improve the overall classification accuracy. Using these two techniques in a collaborative approach. In essence, the Serial Byte Correlation Coefficient calculation would be used to determine if the file was an archive and thus improve the TN rate and reduce the FP rate of the purely mathematical calculation.

Table 8. Accuracy Results from phase two tests, high entropy file types.

	$^{Bloc_k}_{Frequency}$	$F_{requency}$	Sums	Longest	Runs	SP-800 Serial	Sh_{annon}	ch_i	Mean	Monte Carlo	Serial Byte
7zip	1.00	0.77	0.99	0.93	0.95	1.00	0.00	0.99	0.05	0.14	1.00
APK	1.00	0.98	1.00	0.98	1.00	1.00	0.77	1.00	0.87	0.82	1.00
bmp	1.00	0.99	1.00	1.00	1.00	1.00	1.00	1.00	0.99	0.99	1.00
docx	1.00	0.98	1.00	0.99	1.00	1.00	0.87	1.00	0.95	0.91	1.00
dwg	1.00	1.00	1.00	1.00	1.00	1.00	1.00	1.00	0.99	0.99	1.00
epub	1.00	0.88	1.00	0.94	0.96	1.00	0.29	1.00	0.73	0.53	1.00
gif	1.00	0.95	0.99	0.79	0.98	1.00	0.77	1.00	0.98	0.98	0.98
gz	1.00	0.98	1.00	0.75	0.99	1.00	0.00	0.98	0.83	0.92	0.95
jpg	1.00	0.85	1.00	0.92	0.94	1.00	0.52	1.00	0.89	0.88	0.99
mkv	1.00 1.00	1.00	1.00	0.99	1.00	1.00	0.27	1.00	0.96	0.90	1.00
mp3	1.00	0.99	1.00 1.00	1.00 0.93	1.00 1.00	1.00 1.00	0.50 0.59	1.00 1.00	0.97 0.90	0.96 0.86	1.00 1.00
mp4 ods	1.00	0.97	1.00	0.93	0.98	1.00	0.39	1.00	0.90	0.86	1.00
	1.00	0.91	1.00	0.99	1.00	1.00	0.47	1.00	0.77	0.74	0.97
oxps pdf	1.00	0.95	1.00	0.79	1.00	1.00	0.24	1.00	0.77	0.89	0.97
•	1.00	0.93	0.97	0.85	0.92	0.99	0.35	1.00	0.92	0.79	0.99
png ppt	1.00	0.99	1.00	1.00	1.00	1.00	0.92	1.00	0.09	0.79	1.00
pptx	1.00	0.97	1.00	1.00	1.00	1.00	0.54	1.00	0.83	0.81	1.00
RANSOMWARE-BLACKMATTER	0.74	0.75	0.73	0.78	0.75	0.71	0.91	0.62	0.77	0.54	0.15
RANSOMWARE-CONTI	0.81	0.84	0.82	0.86	0.84	0.82	0.96	0.83	0.86	0.63	0.22
RANSOMWARE-DARKSIDE	0.95	0.95	0.93	0.94	0.94	0.93	0.98	0.93	0.93	0.70	0.31
RANSOMWARE-DHARMA	0.50	0.86	0.82	0.87	0.86	0.77	0.87	0.82	0.81	0.62	0.23
RANSOMWARE-GANDCRAB	0.92	0.97	0.95	0.97	0.97	0.94	0.99	0.96	0.94	0.72	0.33
RANSOMWARE-HELLOKITTY	0.04	0.09	0.04	0.13	0.04	0.01	0.45	0.01	0.15	0.15	0.01
RANSOMWARE-MAZE	1.00	1.00	0.99	1.00	1.00	0.99	1.00	0.99	0.97	0.73	0.37
RANSOMWARE-NETWALKER	0.09	0.14	0.09	0.18	0.10	0.07	0.45	0.08	0.18	0.15	0.02
RANSOMWARE-NOTPETYA	0.76	0.77	0.75	0.79	0.77	0.75	0.84	0.76	0.78	0.59	0.22
RANSOMWARE-PHOBOS	0.73	0.87	0.85	0.87	0.87	0.85	0.87	0.86	0.84	0.62	0.24
RANSOMWARE-RYUK	0.99	1.00	0.98	1.00	1.00	0.98	1.00	0.99	0.97	0.74	0.36
RANSOMWARE-SODINOKIBI	1.00	1.00	0.99	1.00	1.00	0.99	1.00	0.99	0.97	0.74	0.36
rar	1.00	0.98	1.00	0.61	0.98	0.99	0.00	0.97	0.89	0.96	0.96
tar	1.00	1.00	1.00	1.00	1.00	1.00	0.83	1.00	0.96	0.89	1.00
tif	1.00	1.00	1.00	1.00	1.00	1.00	0.90	1.00	1.00	1.00	1.00
webp	0.88	0.28	0.67	0.21	0.56	0.78	0.15	0.63	0.40	0.55	0.93
xlsx	1.00	0.98	1.00	0.99	1.00	1.00	0.77	1.00	0.95	0.93	1.00
zip	1.00	0.75	0.99	0.95	0.97	1.00	0.00	1.00	0.08	0.20	1.00
zlib	1.00	0.98	1.00	0.75	0.99	0.99	0.00	0.98	0.82	0.92	0.95

Firstly, the primary entropy value was calculated, using one of the pure mathematical techniques such as Shannon, Chi-Square or Monte Carlo. Then the Serial Byte Correlation

Entropy **2022**, 24, 1503 17 of 24

Coefficient was calculated on the same file to determine if the file was an archive. If the Serial Byte Correlation Coefficient test confirmed that the file was actually an archive then any decision made by the first calculation, that the file is encrypted, is reversed and the conclusion of the combined test is that the file is not encrypted. However, if the Serial Byte Correlation Coefficient calculation confirms that the file is not an archive then any decision made by the pure mathematical test, that the file is encrypted, is upheld. This should have the effect of reducing the FP results for the primary calculation on archive files, thus raising the overall accuracy. Table 9 shows the results of this calculation combination test, while it can be seen that the accuracy has been improved over the generic calculations, they are still well below the figures generated by some of the selected SP-800 tests.

	Accuracy	Recall	Precision	F1
Shannon	0.79	0.86	0.55	0.67
Chi-Square	0.91	0.74	0.86	0.79
Mean	0.89	0.77	0.76	0.76
Monte Carlo	0.84	0.58	0.71	0.64

Figure 5 demonstrates that it is unfortunately not feasible to use just the serial correlation calculation results in isolation, as this technique did not work well at identifying crypto-ransomware encrypted files. The blue dots in the scatter plot represent all the files in the entire dataset, while the red dots represent the encrypted files. It can be seen that while there is a tendency for encrypted files to have a serial correlation close to zero, it is obvious that this is not always the case.

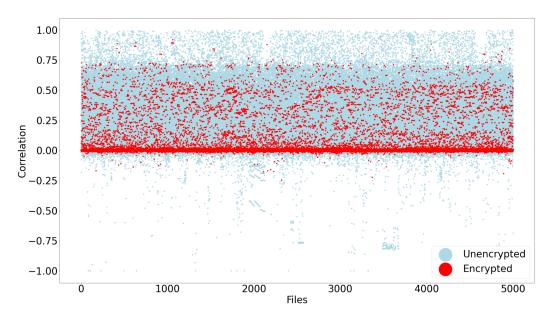


Figure 5. Scatter plot for serial byte correlation coefficient results.

The final technique evaluated was to combine the five pure mathematical calculations: Shannon, Chi-Square, Mean, Monte Carlo and Serial Byte Correlation Coefficient. The values for each of these techniques was calculated and then a majority voting approach was adopted. If three or more of these calculations concluded that the file was encrypted, then this was the result given, otherwise, the file is deemed to be unencrypted. Unfortunately, this approach had very little impact on detection accuracy.

Entropy 2022, 24, 1503 18 of 24

5. Conclusions

From the research performed and the results achieved, it is clear that the use of pure mathematical techniques such as Shannon entropy, Chi-square and Monte Carlo calculations as an indicator for crypto-ransomware encrypted files is not ideal. Especially when applying these calculations to a broad and modern data set, such as NapierOne, it can be seen that these calculations struggle to differentiate consistently between encrypted files and other high entropy files such as compressed or archived files. However, of the purely mathematical calculations tested, then the results from the Chi-Square calculation appear to produce the highest accuracy.

For certain file types, for example, the files created from the execution of the NetWalker crypto-ransomware, all the techniques tested, were unable to successfully identify even 50% of the files as being encrypted. This is interesting as this crypto-ransomware uses the Salsa20 symmetric encryption algorithm, which is the same encryption algorithm used by both the NotPetya and Sodinokibi crypto-ransomware strains.

In certain circumstances, a higher detection accuracy of crypto-ransomware encrypted files was achieved, by using a combination of pure mathematical calculations together with the results produced by the serial byte correlation coefficient calculation. Another interesting discovery was that no tests from the DieHarder2 test suite were accurate enough for the identification of crypto-ransomware encrypted files and no test from this suite qualified the phase 2 test round. Even though the documentation for the Dieharder2 test suite state that some of the tests were similar to the test found in the SP 800-22 test suite, the results did not reflect this.

To the best of the authors' knowledge, a comprehensive test incorporating both pure mathematical calculations as well as statistical test suite analyses when applied to cryptoransomware encryption identification has not been performed, and it is hoped that the results from this investigation would prove useful to crypto-ransomware researchers when designing their detection techniques and systems.

5.1. Limitations

Using an entropy value as an indication of crypto-ransomware infection has been a common feature in ransomware detection systems for many years, however, some previous research [7], and more recently [74], have investigated techniques that could be used by crypto-ransomware developers to avoid creating files with an elevated entropy value and thus avoid detection using these techniques. One suggested approach is to further encode the encrypted files in a way as to reduce their overall entropy value, by for example, using base64 encoding. However, despite this theoretical mitigation technique, cryptoransomware techniques are still being proposed that utilise entropy calculations as part of their design [21,75–78].

The authors of these entropy reduction technique [7,74] state in their papers that they are currently theoretical techniques that could be used by ransomware, but to date, the authors have not encountered any crypto-ransomware strain that have employed them, suggesting that the entropy calculation detection avoidance techniques remain theoretical. This does not mean that these techniques will not be deployed in the future so one area of research would be to update the detection techniques so that they can identify these entropy reducing methods and then adapt their entropy calculation to take this in to account.

5.2. Future Work

There exist techniques that can be used to reduce the overall entropy of a file generated by crypto-ransomware [7,74] so one area of research would be to investigate methods to detect if these techniques have been employed, and if so, then modify the entropy calculation to take this into account.

Some interesting outcomes from this research which could be investigated further are why all the techniques struggled in identifying files generated by the NetWalker cryptoransomware despite it using the same symmetric encryption algorithm as other tested

Entropy 2022, 24, 1503 19 of 24

crypto-ransomware. Furthermore, why were the tests from the DieHarder2 test suite not effective in performing this crypto-ransomware encryption classification? Finally, further investigation into the definition of the threshold for Chi-Square calculation may be performed to determine if modification of this could improve the overall accuracy of the crypto-ransomware encrypted file identification calculation.

Author Contributions: S.R.D.: Conceptualization, methodology, software, validation, formal analysis, investigation, resources, data curation, writing—original draft preparation, writing—review and editing, visualization, project administration. R.M.: Conceptualization, validation, formal analysis, writing—review and editing, supervision. W.J.B.: Validation, formal analysis, writing—review and editing, supervision. All authors have read and agreed to the published version of the manuscript.

Funding: This research received no external funding.

Informed Consent Statement: Not applicable.

Data Availability Statement: www.napierone.com.

Conflicts of Interest: The authors declare no conflict of interest.

Appendix A. Dieharder2 Test Description

This test suite from 2006 is a public licensed implementation [41,42] of the tests developed by Marsagla [47] as part of the original Diehard test suit [49].

Test 0—Birthday Test. Choose random points on a large interval. The spacing between the points should be asymptotically exponentially distributed. The name is based on the birthday paradox [79,80].

Test 1—Overlapping 5-Permutations Test. Analyse sequences of five consecutive random numbers. The 120 possible orderings should occur with statistically equal probability [42] Test 2—32×32 Binary Rank Test. Select 1024 bits from the random number sequence random numbers to form a matrix over 0,1, then determine the rank of the matrix. Count the ranks

Test $3-6\times8$ Binary Rank Test. Similar to the previous test, but in this test selects 48 bits from the random number sequence of random numbers to form a matrix over 0,1, then determine the rank of the matrix. Count the ranks.

Test 4—Bitstream Test. The file under test is viewed as a stream of bits. Consider an alphabet with two "letters" of, 0 and 1 and define the stream of bits as a succession of 20-letter "words", overlapping. The bitstream test counts the number of missing 20-letter (20-bit) words in a string of 2^{21} overlapping 20-letter words. There are 2^{20} possible 20-letter words. For a truly random string of $2^{21} + 19$ bits, the number of missing words j should be normally distributed with mean 141,909 and sigma 428.

Test 5—Overlapping Pairs Sparse Occupancy (OPSO). Generate a long sequence of random floats on (0,1). Add sequences of 100 consecutive floats. The sums should be normally distributed with characteristic mean and variance. The test considers 2-letter words from an alphabet of 1024 letters. Each letter is determined by a specified ten bits from a 32-bit integer in the sequence to be tested. OPSO generates 2²¹ (overlapping) 2-letter words and counts the number of missing words that do not appear in the entire sequence [42].

Test 6—Overlapping Quadruples Sparse Occupancy

(OQSO) Test. Similar to the OPSD test, except this test considers 4 letter words from an alphabet of 32 letters.

Test 7—DNA Test. Again similar to the previous two tests, except this test considers an alphabet of 4 letters: C,G,A,T, determined by two designated bits in the sequence of random integers being tested.

Test 8—Count the 1's (stream) Test. Consider the file under test as a stream of bytes (four per 32-bit integer). Each byte can contain from 0 to 8 1's. Now let the stream of bytes provide a string of overlapping 5-letter words, each "letter" taking values A,B,C,D or E. There are 5⁵ possible 5-letter words, and from a string of 256,000 (overlapping) 5-letter words, counts are made on the frequencies for each word.

Entropy 2022, 24, 1503 20 of 24

Test 9—Count the 1's Test (byte). This is similar to the previous test, except the calculations are performed on specific bytes [42].

Test 10—Parking Lot Test. This tests the distribution of attempts to randomly park a square car of length 1 on a 100×100 parking lot without crashing. A square is successfully parked if it does not overlap an existing successfully parked one. After 12,000 tries, the number of successfully parked squares should follow a certain normal distribution.

Test 11—Minimum Distance (2D Circle) Test. Randomly place 8000 points in a circle with a diameter of 10,000 points, then find the minimum distance between the pairs. The square of this distance should be exponentially distributed with a certain mean.

Test 12—3D Sphere (Minimum Distance) Test. Randomly place 4000 points in a cube of edge 1000. At each point, centre a sphere large enough to reach the next closest point. Then the volume of the smallest such sphere is (very close to) exponentially distributed with a mean of $120\pi/3$. Thus, the radius cubed is exponential with mean of 30.

Test 13—Squeeze Test. Random integers are floated to get uniforms on [0,1). Starting with $k = 2^{31}$, the test finds j, the number of iterations necessary to reduce k to 1, using the reduction k = ceiling($k \times U$), with U provided by floating integers from the file being tested. **Test 14—Sums Test.** Integers are floated to get a sequence U(1),U(2),... of uniform [0,1) variables. Then overlapping sums, S(1)=U(1)+...+U(100), S2=U(2)+...+U(101),... are formed. The S's are virtually normal with a certain covariance matrix.

Test 15—Runs Test. This test counts runs up, and runs down, in a sequence of uniform [0,1) variables, obtained by floating the 32-bit integers in the specified file. The covariance matrices for the runs-up and runs-down are well known, leading to chi-square tests for quadratic forms in the weak inverses of the covariance matrices. Runs are counted for sequences of length 10,000.

Test 16—Craps Test. This test plays 200,000 games of craps and then finds the number of wins and the number of throws necessary to end each game. The number of wins should be (very close to) a normal with a mean 200,000p and a variance 200,000p(1-p), with p = 244/495. Throws necessary to complete the game can vary from 1 to infinity, but counts for all>21 are lumped with 21. A chi-square test is made on the no.-of-throws cell counts. Each 32-bit integer from the test file provides the value for the throw of a die, by floating to [0,1), multiplying by 6 and taking 1 plus the integer part of the result.

Test 17—Marsaglia and Tsang GCD Test. Randomness tests are conducted over two outputs of the greatest common divisor operation, namely the number of required iterations and the value of greatest common divisor. The Kolmogorov–Smirnov, Anderson-Darling, Jarque-Bera, and Chi-Square tests are applied as goodness-of-fit tests when the test is conducted over the number of required iterations.

Test 100—STS Monobit Test. Counts the bits that are in unity in a long string of random units.

Test 101—STS Runs Test. Counts the total number of 0 runs + total number of 1 runs across a sample of bits.

Test 102—STS Serial Test. Accumulates the frequencies of overlapping n-tuples of bits drawn from a source of random integers. With overlap, the test statistics are more complex. There is considerable covariance in the bit frequencies and a simple chi-square test no longer suffices.

Test 200—RGB Bit Distribution Test. Accumulates the frequencies of all n-tuples of bits in a list of random integers and compares the distribution thus generated with the theoretical (binomial) histogram, forming chi-square and the associated *p*-value.

Test 201—Generalised Minimum Distance Test. This is a more generalised implementation of the 2d circle and 3d sphere tests.

Test 202—RGB Permutations Test. This is a non-overlapping test that simply counts order permutations of random numbers, pulled out n at a time. There are n! permutations and all are equally likely. The samples are independent, so one can do a simple chi-square test on the count vector with n! - 1 degree of freedom. This is an inferior version of the

Entropy 2022, 24, 1503 21 of 24

overlapping permutations tests, which are much more difficult because of the covariance of the overlapping samples.

Test 203—RGB Lagged Sums Test. This tests for the possibility that the input stream has a bit-level correlation after some fixed number of intervening bits.

Test 204 -The Kolmogorov–Smirnov Test. This test generates a vector of tsamples uniform deviates from the input stream and then applies an Anderson-Darling or Kuiper KS test to it to directly test for uniformity.

Test 205—DAB Byte Distribution Test. Extract n independent bytes from each of k consecutive words. Increment indexed counters in each of n tables, then use a basic chi-square fitting test for the *p*-value.

Test 206—DCT (Frequency Analysis) Test. This test performs a Discrete Cosine Transform calculations on blocks of the input stream.

Test 207—DAB Fill Tree Test. This test fills small binary trees of fixed depth with words from the source file. When a word cannot be inserted into the tree, the current count of words in the tree is recorded, along with the position at which the word would have been inserted.

Test 208—DAB Fill Tree 2 Test. Bit version of Fill Tree test.

Test 209—DAB Monobit 2 Test. Determine whether the number of ones and zeros in a sequence is approximately the same as would be expected for a truly random sequence, using multiple block sizes.

Appendix B. Ransomware Strains

Table A1. Ransomware Strains.

Ransomware Samples	Hash
BLACKMATTER	be5bc29f58b868f4ff8cd66b4526535593e515a697bb8951c625bdfed13cccb7
CONTI	d3c75c5bc4ae087d547bd722bd84478ee6baf8c3355b930f26cc19777cd39d4c
DARKSIDE	508dd6f7ed6c143cf5e1ed6a4051dd8ee7b5bf4b7f55e0704d21ba785f2d5add
DHARMA	c2ab289cbd2573572c39cac3f234d77fdf769e48a1715a14feddaea8ae9d9702
GANDCRAB	64d341ecbc52f9d78080bf23559ec1778824979dd19498ee44032ec1d5224ff6
HELLOKITTY	501487b025f25ddf1ca32deb57a2b4db43ccf6635c1edc74b9cff54ce0e5bcfe
MAZE	c2ab289cbd2573572c39cac3f234d77fdf769e48a1715a14feddaea8ae9d9702
NETWALKER	57cf4470348e3b5da0fa3152be84a81a5e2ce5d794976387be290f528fa419fd
NOTPETYA	027cc450ef5f8c5f653329641ec1fed91f694e0d229928963b30f6b0d7d3a74
PHOBOS	a91491f45b851a07f91ba5a200967921bf796d38677786de51a4a8fe5ddeafd2
RYUK	06b323e0b626dc4f051596a39f52c46b35f88ea6f85a56de0fd76ec73c7f3851
SODINOKIBI	06b323e0b626dc4f051596a39f52c46b35f88ea6f85a56de0fd76ec73c7f3851

References

- 1. Sophos. The State of Ransomware in Education 2021; Technical Report April; Sophos: Oxford, UK, 2021.
- 2. Johns, E. Cyber Security Breaches Survey 2020; Technical Report 4; Department for Digital, Culture, Media and Sport: London, UK, 2020. [CrossRef]
- 3. Institute for Security and Technology. *Combating Ransomware Technical Report;* Intel Security Group: San Francisco, CA, USA, 2021; pp. 1–81.
- 4. Genç, Z.A.; Lenzini, G.; Ryan, P.Y. Next Generation Cryptographic Ransomware. In Proceedings of the Nordic Conference on Secure IT Systems, Oslo, Norway, 28–30 November 2018; pp. 385–401. [CrossRef]
- 5. Genç, Z.A.; Lenzini, G.; Ryan, P.Y.A. NoCry: No More Secure Encryption Keys for Cryptographic Ransomware. In Proceedings of the International Workshop on Emerging Technologies for Authorization and Authentication, Luxembourg, 27 September 2019; pp. 69–85. [CrossRef]
- 6. Kharraz, A.; Kirda, E. Redemption: Real-Time Protection Against Ransomware at End-Hosts. In Proceedings of the International Symposium on Research in Attacks, Intrusions, and Defenses, Atlanta, GA, USA, 18–20 September 2017; pp. 98–119. [CrossRef]
- 7. McIntosh, T.; Jang-Jaccard, J.; Watters, P.; Susnjak, T. The Inadequacy of Entropy-Based Ransomware Detection. In Proceedings of the International Conference on Neural Information Processing, Sydney, Australia, 12–15 December 2019; Springer International Publishing: New York, NY, USA, 2019; Volume 1, pp. 181–189. [CrossRef]

Entropy 2022, 24, 1503 22 of 24

8. Pont, J.; Abu Oun, O.; Brierley, C.; Arief, B.; Hernandez-Castro, J. A Roadmap for Improving the Impact of Anti-ransomware Research. In Proceedings of the International Conference on Neural Information Processing, Sydney, Australia, 12–15 December 2019; Springer International Publishing: New York, NY, USA, 2019; pp. 137–154. [CrossRef]

- 9. Rossow, C.; Dietrich, C.J.; Grier, C.; Kreibich, C.; Paxson, V.; Pohlmann, N.; Bos, H.; Van Steen, M. Prudent practices for designing malware experiments: Status quo and outlook. In Proceedings of the IEEE Symposium on Security and Privacy, San Francisco, CA, USA, 20–23 May 2012; pp. 65–79. [CrossRef]
- 10. Davies, S.R.; Macfarlane, R.; Buchanan, W.J. NapierOne. 2021. Available online: https://www.napierone.com (accessed on 19 October 2022).
- 11. Davies, S.R.; Macfarlane, R.; Buchanan, W.J. NapierOne: A modern mixed file data set alternative to Govdocs1. *Forensic Sci. Int. Digit. Investig.* **2022**, *40*, 301330. [CrossRef]
- 12. Kolodenker, E.; Koch, W.; Stringhini, G.; Egele, M. PayBreak: Defense against cryptographic ransomware. In Proceedings of the 2017 ACM Asia Conference on Computer and Communications Security, Abu Dhabi, United Arab Emirates, 2–6 April 2017; pp. 599–611. [CrossRef]
- 13. Lee, K.; Lee, S.Y.; Yim, K. Machine Learning Based File Entropy Analysis for Ransomware Detection in Backup Systems. *IEEE Access* **2019**, *7*, 110205–110215. [CrossRef]
- 14. Scaife, N.; Carter, H.; Traynor, P.; Butler, K.R. CryptoLock (and Drop It): Stopping Ransomware Attacks on User Data. In Proceedings of the 2016 IEEE 36th International Conference on Distributed Computing Systems (ICDCS), Nara, Japan, 27–30 June 2016; pp. 303–312. [CrossRef]
- Singh, A.; Ikuesan, A.; Venter, H. A context-aware trigger mechanism for ransomware forensics. In Proceedings of the 14th International Conference on Cyber Warfare and Security, ICCWS 2019, Stellenbosch, South Africa, 28 February

 –1 March 2019; pp. 629

 –638.
- 16. Shannon, C. A Mathematical Theory of Communication. Bell Syst. Technol. 1948, 27, 379–423. [CrossRef]
- 17. Kim, H.E.; Yoo, D.; Kang, J.S.; Yeom, Y. Dynamic ransomware protection using deterministic random bit generator. In Proceedings of the 2017 IEEE Conference on Applications, Information and Network Security, AINS 2017, Miri, Malaysia, 13–14 November 2017, pp. 64–68. [CrossRef]
- 18. Casino, F.; Choo, K.K.R.; Patsakis, C. HEDGE: Efficient Traffic Classification of Encrypted and Compressed Packets. *IEEE Trans. Inf. Forensics Secur.* **2019**, 14, 2916–2926. [CrossRef]
- 19. Cleary, G. Digital Evidence Detection Using Bytewise Approximate Matching Gabrielle Cleary RD5 Report Edinburgh Napier University School of Computing; Technical Report January; Edinburgh Napier University: Edinburgh, UK, 2018.
- 20. Continella, A.; Guagnelli, A.; Zingaro, G.; De Pasquale, G.; Barenghi, A.; Zanero, S.; Maggi, F. ShieldFS: A self-healing, ransomware-aware file system. In Proceedings of the 32nd Annual Conference on Computer Security Applications, Los Angeles, CA, USA, 5–8 December 2016; pp. 336–347. [CrossRef]
- 21. De Gaspari, F.; Hitaj, D.; Pagnotta, G.; De Carli, L.; Mancini, L.V. Reliable detection of compressed and encrypted data. *Neural Comput. Appl.* **2022**, *34*, 20379–20393. [CrossRef]
- 22. Frei, S.; Schatzmann, D.; Plattner, B.; Trammell, B. Modeling the Security Ecosystem—The Dynamics of (In)Security. *Econ. Inf. Secur. Priv.* **2010**, 79–106. [CrossRef]
- 23. Georgescu, C.; Simion, E. New results concerning the power of NIST randomness tests. *Proc. Rom. Acad. Ser. A-Math. Phys. Tech. Sci. Inf. Sci.* 2017, 18, 381–388.
- 24. Grance, T.; Kent, K.; Kim, B. *Computer Security Incident Handling Guide*; Nist Special Publication: Gaithersburg, MD, USA, 2004; p. 148. [CrossRef]
- 25. Kharraz, A.; Arshad, S.; Mulliner, C.; Robertson, W.; Kirda, E. UNVEIL: A Large-Scale, Automated Approach to Detecting Ransomware. In Proceedings of the Usenix 25th USENIX Security Symposium: Austin, TX, USA, 10–12 August 2016; pp. 757–772.
- Mehnaz, S.; Mudgerikar, A.; Bertino, E. RWGuard: A Real-Time Detection System Against Cryptographic Ransomware. In International Symposium on Research in Attacks, Intrusions, and Defenses; Springer International Publishing: Crete, Greece, 2018; Volume 1, pp. 114–136. [CrossRef]
- 27. Rev, S.P.; Proposal, D. NIST SP 800-22 and GM / T 0005-2012 Tests: Clearly Obsolete, Possibly Harmful A Systemic Problem: Security Is Not Considered; Technical Report, Pdshield; IACR Cryptol. ePrint Arch.: Oxford, UK, 2022.
- 28. Silva, J.A.; López, L.I.B.; Caraguay, Á.L.V.; Hernández-álvarez, M. A survey on situational awareness of ransomware attacks-detection and prevention parameters. *Remote. Sens.* **2019**, *11*, 1168. [CrossRef]
- 29. William, E.; Donna, F.; Elaine, M.; Ray, A.; William, T.; Emad, A. *NIST Special Publication 800-63-2 Electronic Authentication Guideline*; Technical Report; NIST: Gaithersburg, MD, USA, 2017. [CrossRef]
- 30. Mbol, F.; Robert, J.M.; Sadighian, A. An Efficient Approach to Detect TorrentLocker Ransomware in Computer Systems. In Proceedings of the 15th International Conference, CANS 2016, Milan, Italy, 14–16 November 2016; pp. 532–541. [CrossRef]
- 31. Choudhury, P.; Kumar, K.R.; Nandi, S.; Athithan, G. An empirical approach towards characterization of encrypted and unencrypted VoIP traffic. *Multimed. Tools Appl.* **2019**, *79*, 603–631. [CrossRef]
- 32. Hahn, D.; Apthorpe, N.; Feamster, N. Detecting Compressed Cleartext Traffic from Consumer Internet of Things Devices. *arXiv* **2018**, arXiv:1805.02722v1.
- 33. Palisse, A.; Durand, A.; Le Bouder, H.; Le Guernic, C.; Lanet, J.L. Data aware defense (DaD): Towards a generic and practical ransomware countermeasure. *Lect. Notes Comput. Sci.* **2017**, *10674*, 192–208. [CrossRef]

Entropy 2022, 24, 1503 23 of 24

34. Ryan, H. Evaluating File Format Endangerment Levels and Factors. Ph.D. Thesis, University of North Carolina: Chapel Hill, NC, USA, 2014.

- 35. Wang, R.; Shoshitaishvili, Y.; Kruegel, C.; Vigna, G. Steal this movie—Automatically bypassing DRM protection in streaming media services. In Proceedings of the 22nd USENIX Security Symposium, Berkeley, CA, USA, 14–16 August 2013; pp. 687–702.
- 36. Weston, P.J.; Wolthusen, S.D. Forensic entropy analysis of microsoft windows storage volumes. SAIEE Afr. Res. J. 2014, 105, 21–28. [CrossRef]
- 37. NIST. *Cryptographic Module Validation Program* | *CSRC*; NIST: Gaithersburg, MD, USA, 2021. Available online: https://csrc.nist.gov/projects/cryptographic-module-validation-program (accessed on 19 October 2022).
- 38. *GM/T* 0005-2012; SCA. Randomness Test Specification. Cryptography Industry Standard of the P.R. China: March 2012. Available online: https://www.chinesestandard.net/ (accessed on 19 October 2022).
- 39. Zheng, W. GM/T 0005-2012: PDF in English. 2012. Available online: https://www.chinesestandard.net/PDF.aspx/GMT0005-2012 (accessed on 19 October 2022).
- 40. U.S. Department of Commerce. *Federal Information Processing Standards Publication 140-3*; Technical Report; U.S. Department of Commerce: Gaithersburg, MD, USA, 2019. [CrossRef]
- 41. Brown, R.G. Die Harder; Technical Report; Duke University Physics Department: Durham, UK, 2006.
- 42. Cedar101. Dieharder Tests. Available online: https://en.wikipedia.org/wiki/Diehard_tests (accessed on 5 May 2022).
- 43. Álvarez, R.; Martínez, F.; Zamora, A. Improving the Statistical Qualities of Pseudo Random Number Generators. *Symmetry* **2022**, 14, 269. [CrossRef]
- 44. L'ecuyer, P.; Simard, R. TestU01: A C library for empirical testing of random number generators. *ACM Trans. Math. Softw.* **2007**, 33, 1–40. [CrossRef]
- 45. Rukhin, A.; Soto, J.; Nechvatal, J. A Statistical Test Suite for Random and Pseudorandom Number Generators for Cryptographic Applications; National Institute of Standards and Technology: Gaithersburg, MD, USA, 2010; Volume 22.
- 46. NIST. Proposal to Revise SP 800-22 Rev. 1a | CSRC. 2022. Available online: https://csrc.nist.gov/News/2022/proposal-to-revise-sp-800-22-rev-1a (accessed on 19 October 2022).
- 47. Marsaglia, G. DIEHARD Statistical Tests. Available online: https://web.archive.org/web/20160125103112/http:/stat.fsu.edu/pub/diehard (accessed on 19 October 2022).
- 48. Sýs, M.; Říha, Z. Faster randomness testing with the NIST statistical test suite. Lect. Notes Comput. Sci. 2014, 8804, 272–284. [CrossRef]
- 49. JeffTompson. hGitHub-jeffTompson/DiehardCDROM: A Re-Creation of the Original Diehard Random Number CD-ROM. Available online: https://github.com/jeffThompson/DiehardCDROM (accessed on 25 April 2022).
- 50. Doty-Humphrey, C. PractRand. Available online: http://pracrand.sourceforge.net/ (accessed on 3 May 2022).
- 51. Gevorkyan, M.N.; Demidova, A.V.; Korol'kova, A.V.; Kulyabov, D.S. A Practical Approach to Testing Random Number Generators in Computer Algebra Systems. *Comput. Math. Phys.* **2020**, *60*, 65–73. [CrossRef]
- 52. O'Neill, M. PCG, A Family of Better Random Number Generators | PCG, A Better Random Number Generator. Available online: https://www.pcg-random.org/index.html (accessed on 12 March 2022).
- 53. Rosetta. Entropy. 2020. Available online: http://rosettacode.org/wiki/Entropy (accessed on 12 October 2022).
- 54. VandenBrink, R. Using File Entropy to Identify "Ransomwared" Files. 2016. Available online: https://isc.sans.edu/forums/diary/Using+File+Entropy+to+Identify+Ransomwared+Files/21351/ (accessed on 12 October 2022).
- 55. Hall, G.A. Sliding Window Measurement for File Type Identification. Available online: https://www.researchgate.net/publication/237601448_Sliding_Window_Measurement_for_File_Type_Identification (accessed on 12 October 2022).
- 56. Schneier, B. *Applied Cryptograph, Second Edition: Protocols, Algorithms and Source Code in C*; John Wiley & Sons, Inc.: Wiley, NJ, USA, 1996; p. 251. ISBN 9780471117094.
- 57. Walker, J. Pseudorandom Number Sequence Test Program. 2008. Available online: https://www.fourmilab.ch/random/(accessed on 19 October 2022).
- 58. Karl Pearson, F.R.S. X. On the criterion that a given system of deviations from the probable in the case of a correlated system of variables is such that it can be reasonably supposed to have arisen from random sampling. *J. Sci.* **2009**, *50*, 157–175. [CrossRef]
- 59. Pont, J.; Hernandez-Castro, J. Why Current Statistical Approaches to Ransomware Detection Fail. In Proceedings of the International Conference on Information Security, 23rd Information Security Conference, Bali, Indonesia, 16–18 December 2020; pp. 199–218. [CrossRef]
- 60. Mol, M. Monte Carlo Methods-Rosetta Code. Available online: http://rosettacode.org/wiki/Monte_Carlo_methods (accessed on 19 October 2022).
- 61. Knuth, D.E. *The Art of Computer Programming. Volume 2, Seminumerical Algorithms*, 3rd ed.; Addison Wesley: Boston, MA, USA: 1997; p. 72.
- 62. Ting, K.M., Confusion Matrix. In *Encyclopedia of Machine Learning and Data Mining*; Springer: Boston, MA, USA, 2017; p. 260. [CrossRef]
- 63. Yuste, J.; Pastrana, S. Avaddon ransomware: An in-depth analysis and decryption of infected systems. *Comput. Secur.* **2021**, 109, 102388. [CrossRef]

Entropy 2022, 24, 1503 24 of 24

64. Arntz, P. Threat Spotlight: CrySIS, aka Dharma Ransomware, Causing a Crisis for Businesses | Malwarebytes Labs. 2019. Available online: https://www.malwarebytes.com/blog/news/2019/05/threat-spotlight-crysis-aka-dharma-ransomware-causing-a-crisis-for-businesses (accessed on 19 October 2022).

- 65. Hanel, A. What Is Ryuk Ransomware? The Complete Breakdown. 2019. Available online: https://www.crowdstrike.com/blog/big-game-hunting-with-ryuk-another-lucrative-targeted-ransomware/ (accessed on 19 October 2022).
- 66. Ploszek, R.; Švec, P.; Debnár, P. Analysis of encryption schemes in modern ransomware. *Rad Hrvat. Akad. Znan. Umjet. Mat. Znan.* **2021**, 25, 1–13. [CrossRef]
- 67. Walter, J. HelloKitty Ransomware Lacks Stealth, However, Still Strikes Home-SentinelLabs. 2021. Available online: https://www.sentinelone.com/labs/hellokitty-ransomware-lacks-stealth-but-still-strikes-home/ (accessed on 19 October 2022).
- 68. Walter, J. NetWalker Ransomware: No Respite, No English Required-SentinelLabs. 2020. Available online: https://www.sentinelone.com/labs/netwalker-ransomware-no-respite-no-english-required/ (accessed on 19 October 2022).
- 69. Stood, K.; Hurley, S. NotPetya Ransomware Attack [Technical Analysis]. 2017. Available online: https://www.crowdstrike.com/blog/petrwrap-ransomware-technical-analysis-triple-threat-file-encryption-mft-encryption-credential-theft (accessed on 19 October 2022).
- 70. Mundo, A. GandCrab Ransomware Puts the Pinch on Victims | McAfee Blog. Available online: https://www.hstoday.us/subject-matter-areas/cybersecurity/gandcrab-ransomware-puts-the-pinch-on-victims/ (accessed on 19 October 2022).
- 71. Threat Actor Profile—"BlackMatter" Ransomware. 2021. Available online: https://www.avertium.com/blog/blackmatter-threat-actor-profile (accessed on 19 October 2022).
- 72. Mundo, A. Ransomware Maze | McAfee Blog. 2020. Available online: https://www.mcafee.com/blogs/other-blogs/mcafee-labs/ransomware-maze/ (accessed on 19 October 2022).
- 73. Weizman, I.; Pirozzi, A. Conti Unpacked | Understanding Ransomware Development As a Response to Detection-SentinelLabs. 2021. Available online: https://assets.sentinelone.com/sentinellabs/conti-ransomware-unpacked (accessed on 19 October 2022).
- 74. Lee, J.; Lee, K. A Method for Neutralizing Entropy Measurement-Based Ransomware Detection Technologies Using Encoding Algorithms. *Entropy* **2022**, 24, 239. [CrossRef]
- 75. De Gaspari, F.; Hitaj, D.; Pagnotta, G.; De Carli, L.; Mancini, L.V. Evading behavioral classifiers: A comprehensive analysis on evading ransomware detection techniques. *Neural Comput. Appl.* **2022**, *34*, 12077–12096. [CrossRef]
- Joshi, Y.S.; Mahajan, H.; Joshi, S.N.; Gupta, K.P.; Agarkar, A.A. Signature-less ransomware detection and mitigation. J. Comput. Virol. Hacking Tech. 2021, 17, 299–306. [CrossRef]
- 77. Kim, G.Y.; Paik, J.Y.; Kim, Y.; Cho, E.S. Byte Frequency Based Indicators for Crypto-Ransomware Detection from Empirical Analysis. *J. Comput. Sci. Technol.* **2022**, *37*, 423–442. [CrossRef]
- 78. Jiao, J.; Zhao, H.; Liu, Y. Analysis and Detection of Android Ransomware for Custom Encryption. In Proceedings of the 2021 IEEE 4th International Conference on Computer and Communication Engineering Technology, CCET 2021, Beijing, China, 13–15 August 2021; pp. 220–225. [CrossRef]
- 79. AyBeeEll. Birthday Problem-Wikipedia. Available online: https://en.wikipedia.org/wiki/Birthday_problem (accessed on 19 October 2022).
- 80. Naylor, G.C. The Birthday Problem. Teach. Stat. 1981, 3, 30. [CrossRef]