

Review

Diels-Alder Reactions of 12-Hydroxy-9(10→20)-5aH-abeoabieta-1(10),8(9),12(13)-triene-11,14-dione

George Majetich *, Yong Zhang, Xinrong Tian, Ge Zou, Yang Li, Yangyang Wang, Shougang Hu and Eric Huddleston

Department of Chemistry, University of Georgia, Athens, GA, 30602, USA

* Author to whom correspondence should be addressed; E-Mail: majetich@uga.edu; Tel.: +1-706-542-1966; Fax: +1-706-542-9454.

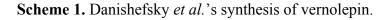
Received: 1 March 2013; in revised form: 14 May 2013 / Accepted: 30 May 2013 / Published: 14 June 2013

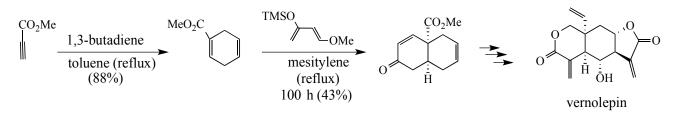
Abstract: 12-Hydroxy-9(10 \rightarrow 20)-5aH-abeo-abieta-1(10),8(9),12(13)-triene-11,14-dione (quinone 2) served as the dienophile in numerous intermolecular Diels-Alder reactions. These cycloadditions were conducted either thermally (including microwave heating) or with Lewis acid activation. While most dienes reacted with quinone 2 in good chemical yield, others were incompatible under the experimental conditions used.

Keywords: Diels-Alder reaction; cascade process; one-pot reaction; Lewis acid catalysis

1. Introduction

In a Fall 1974 invited lecture before the Pittsburgh Section of the ACS, Professor Samuel Danishefsky stated, reporting on his group's progress toward a synthesis of vernolepin, that: "A synthesis cannot be considered truly elegant if it does not contain at least one Diels-Alder reaction." The transformations being cited are shown in Scheme 1 and are discussed in [1].

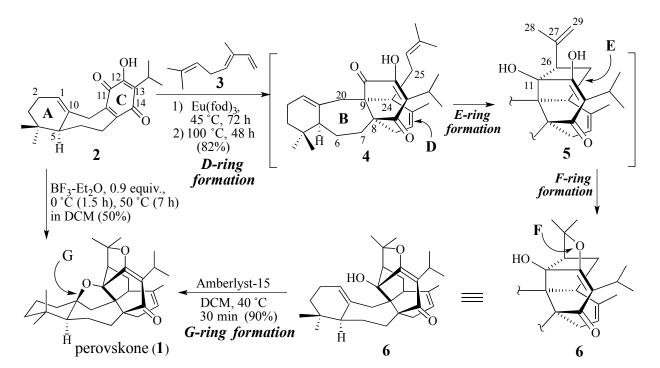




Since its discovery in 1928 by Otto Diels and Kurt Alder [2], the cycloaddition of a diene with a dienophile has become a powerful method to construct a cyclohexene ring, thanks to its remarkable regioselectivity, syn stereospecificity, and the capability to create as many as four chiral centers in a single transformation [3,4]. The past fifty years have seen Diels-Alder reactions expand from making cyclohexene rings, either inter- or intramolecularly [5–7], to a useful means to prepare six-membered ring heterocycles via the *hetero*-Diels-Alder reaction [8–13], and as a practical way to prepare complex polycyclic frameworks via the *homo*-Diels-Alder reaction [14,15], and for creating asymmetry [16–18]. This explosion of activity is reflected in the large number of books and reviews focused on the advancements made in Diels-Alder reactions [19–25].

One way for chemists to devise the most efficient synthetic route possible for a given compound is to recognize when two or more transformations can be achieved under the same reaction conditions without isolation of the intermediate product(s) [26–32]. Indeed, the more sequential transformations that can occur, the fewer the steps needed to achieve a given total synthesis, and hence the more efficient the synthesis is. Such transformations have been widely studied and are described in the literature either as a cascade, [33] domino, [34] tandem, [35] consecutive, [36] or as an one-pot reaction. It is not surprising that Diels-Alder reactions are particularly useful for multiple bond formations.

In 1994 we achieved a 16-step synthesis of the triterpene (\pm)-perovskone (1) [37] that featured a cascade process in which three rings and five stereocenters of the product were created in a single operation (Scheme 2) [38].



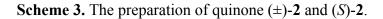
Scheme 2. The cascade-based total synthesis of perovskone.

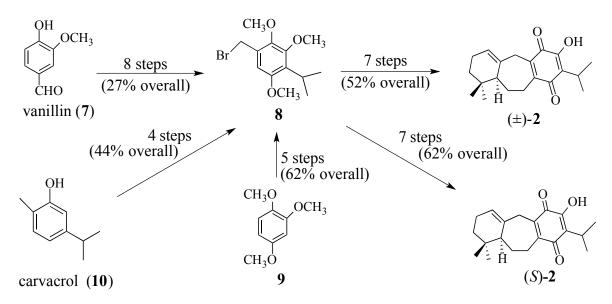
Treatment of racemic benzoquinone **2** and trans- α -ocimene (**3**) with the mild Lewis acid *tris*-(6,6,7,7,8,8,8-heptafluoro-2,2-dimethyl-3,5-octanedionato)europium, *i.e.*, Eu(fod)₃, [39–41] at 45 °C for 72 h, followed by heating at 110 °C for 48 h, produced tertiary alcohol **6** in 82% yield. The first step in the formation of **6** is a Diels-Alder reaction which created the D-ring with the requisite

relative configurations at C-8, C-9, and C-24 (cf. adduct 4). The use of ocimene as the diene component also facilitated the formation of the C-11, C-26 σ -bond, the C-11 chiral center as a result of an intramolecular Prins reaction (*i.e.*, 4 \rightarrow 5), and the formation of the heterocyclic F-ring (*i.e.*, 5 \rightarrow 6). Although ring closure of the G-ring did not occur under the conditions used, brief exposure of 6 with the acidic resin Amberlyst-15® produced perovskone in 90% yield.

We recently reported simpler conditions whereby quinone (*S*)-2 reacted with triene **3** to directly provide (+)-perovskone (**1**) in which five bonds, four rings, and six chiral were created in a single operation [42,43]. Please note the mild conditions employed in this one-pot transformation: 0 °C for ninety minutes followed by warming at 50 °C for seven h.

In our initial synthesis of 1 vanillin (7) was converted in eight steps to bromide 8 in 27% overall yield [38]. The subsequent conversion of 8 to quinone (\pm) -2 required seven additional steps and occurred in 52% overall yield (Scheme 3). The use of 1,2,4-trimethoxybenzene (9) [44,45] or carvacrol (10) as the starting material [46] to prepare bromide 8 required fewer steps and gave better overall yield, without the isolation or purification of any intermediates. Since the C-5 chiral center in quinone 2 controls the stereochemistry for each new chiral center produced in the tandem polycyclizations leading to (+)-perovskone, the preparation of quinone 2 in optically active form was essential to prepare (+)-perovskone. Quinone (*S*)-2 was prepared from bromide 8 in seven steps and 62% overall yield [45].





2. Results and Discussion

"Many syntheses only appear as terse communications in journals. Very rarely do chemists discuss the blind alleys and dead ends that were encountered in a synthesis. This is unfortunate for the student who wants to learn about synthesis. I think many students have the mistaken impression that organic chemists conceive a brilliant 'paper' synthesis in 1 h and hand it over to their graduate students who see it through to completion without any problems or difficulties. However, in almost every synthesis there are problems to be overcome and obstacles to be surmounted." [47].

This review summarizes our exploration of the Diels-Alder reactions of 12-hydroxy-9(10 \rightarrow 20)-5aH-abeo-abieta-1(10),8(9),12(13)-triene-11,14-dione, which will henceforth be referred to as simply quinone 2 or quinone (S)-2, for the synthesis of perovskone and related natural products.

2.1. The Perovskone Diels-Alder Reaction

Quinones are excellent dienophiles for Diels-Alder reactions [48,49]. Nevertheless, the Diels-Alder reaction between quinone (S)-2 and any diene presents four fundamental questions that must be answered:

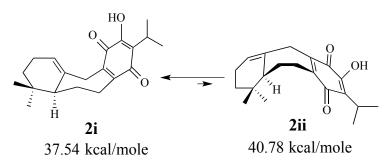
- Will the cycloaddition be facially selective?
- Will the diene component be stable under the Diels-Alder reaction conditions employed?
- Will the Diels-Alder adduct be stable under the Diels-Alder reaction conditions used?
- Will the cycloaddition be regiospecific?

The facial selectivity of the Diels-Alder reaction of quinone 2 is addressed in Section 2.1.1. The three remaining questions are discussed in Section 2.1.2.

2.1.1. Facial Selectivity of Quinone 2

MM3 calculations [50] indicated that the chair cycloheptene conformer **2i** is 3.4 kcal/mole lower in steric energy than the boat conformation **2ii** (Figure 1). The magnitude of this energy difference suggests that the equilibrium between these conformers would strongly favor the cup-shaped conformation. The Diels-Alder reaction featured in our synthesis of (\pm)-perovskone gave only the adduct derived from addition to the α -face of (\pm)-**2**, which established the correct relative configurations at C-8, C-9, and C-24 (cf. adduct **4**).

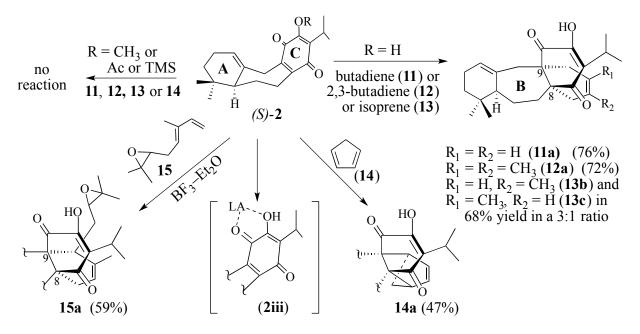
Figure 1. MM3 calculations of two conformations of quinone 2.



2.1.2. Other Dienes Studied

The Diels-Alder reactions of functionalized quinones with functionalized dienes under thermal conditions generally fail [51]. Surprisingly, quinone **2** undergoes Diels-Alder reaction slowly at room temperature with reactive dienes such as 1,3-butadiene (**11**), 2,3-dimethylbuta-1,3-diene (**12**), isoprene (**13**) and cyclopentadiene (**14**), but reacts more rapidly when heated (Scheme 4). Common techniques used to overcome a sluggish Diels-Alder reaction are to carry out the cycloaddition either in the presence of a Lewis acid catalyst [52] or under high pressure [53–55], or a combination of both conditions [56]. Quinone **2** reacts cleanly with epoxide **15**, the result of treating mycrene with *m*-CPBA, over a ten-hour period at 25 °C to produce adduct **15a**, despite the use of BF₃–Et₂O, a much stronger Lewis acid than

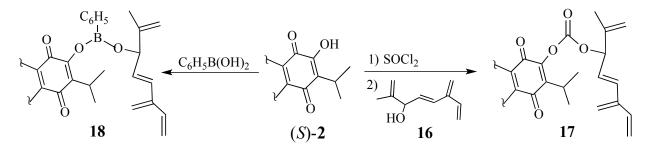
 $Eu(fod)_3$. This result gave us confidence that the Diels-Alder reaction with **3** would be regiospecific. Surprisingly, changing the C-12 hydroxyl group to either a methyl ether, an acetate, or a silyl ether caused the protected dienophiles to resist Diels-Alder reaction with reactive dienes **11–14** even in the presence of Lewis acid catalysts.



Scheme 4. Diels-Alder reactions of (S)-2 with five simple dienes.

The tethering of the dienophile to the diene moiety often facilitates Diels-Alder reactions and ensures the stereochemical outcome of the cycloaddition [56–59]. However, in our hands, linking quinone (S)-2 with allylic alcohol 16, either as a carbonate (cf. 17) or as a phenylboronic acid ester (cf. 18) [60], failed to achieve the desired [4+2]-cycloaddition either thermally or with Lewis acid activation (Scheme 5) [61].

Scheme 5. Intramolecular Diels-Alder reactions to make the triterpene skeleton.

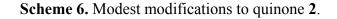


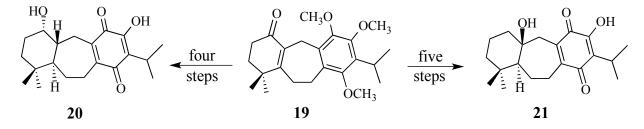
Several important observations were made while studying the Diels-Alder reaction of dienes 11–15. First, most Diels-Alder reactions required at least 10 mol % of the Lewis acid relative to the quinone. We believe that complexation between the Lewis acid and the α -hydroxyl group and the C-11 carbonyl group of 2 (cf. chelate 2iii, Scheme 4) is necessary for the Diels-Alder reaction to occur. This conjecture is supported by the work of Trost and co-workers [62] and Seebach and co-workers [63] who have proposed similar chelates in their Lewis acid-catalyzed Diels-Alder reactions of α -hydroxy- and α -methoxyquinones. Moreover, the effects of Lewis acids on Diels-Alder reactions of quinones, as

well as the Diels-Alder reactions of quinones in water have been theoretically studied and support complexation activation [64–66]. In general, the Diels-Alder reactions were sluggish when carried out at 0 °C or at room temperature. Bidentate Lewis acids which can complex with both the dienophile and the diene moiety worked best. In theory, since the C-12 hydroxyl group of quinone **2** is a vinylogous carboxylic acid, it might catalyze the Diels-Alder reaction. However, simply heating **2** and **3** together at 200 °C gave only a trace amount of the [4+2]-adduct.

2.1.3. Modifications of the Dienophile

Two modified dienophiles were investigated. Although alcohols 20 and 21 were readily available from enone 19, a precursor to quinone 2, these dienophiles were not stable to heating or to the presence of Lewis acids and therefore gave extremely low yields of the desired Diels-Alder adducts (Scheme 6).

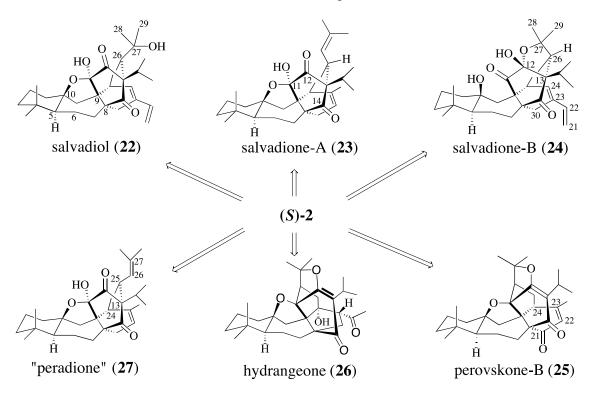




2.2. Studies Directed Toward the Synthesis of Salvadione-B and Salvadiol

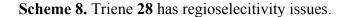
Numerous anti-tumor and other bioactive constituents have been isolated from the various species of plants in the family Lamiaceae [67]. The genus Salvia, which comprises more than 800 species, is the largest genus of the Lamiaceae family. Salvia bucharica, popularly known in Pakistan as "susaudah," is found throughout all of Central Asia [68-70] and is used for treating liver disorders and for its cooling effects. The isolation of salvadiol (22) [71], salvadione-A (23) [72] and salvadione-B (24) [72] from susaudah was reported in 1999 (Scheme 7) [73,74]. In 2011, (+)-perovskone-B (25) [75,76] and (+)-hydrangenone (26) [77] were isolated from *Salvia*. Scrutiny of salvadiol (22) and salvadione-B (23) reveals that these compounds are isomeric, differing only at the chirality of C-26, and whether C-11 or C-12 is a hemi-ketal. Since salvadiol, salvadione-A, and salvadione-B possess many of the salient features of perovskone [78], we were confident that they could be synthesized from quinone (S)-2 via biomimetic cascade reactions. A selective allylic oxidation of the D-ring of perovskone would produce perovskone B, whereas hydrangenone (26) may be derived from 1 by cleaving the D-ring, followed by an aldol condensation. Finally, we believe that the published structure of peradione, elucidated using only NMR experiments [79], is incorrect. We intend to resolve this ambiguity through the synthesis of our proposed structure for "peradione" (cf. 27). Nevertheless, quinone (S)-2 is the key intermediate for the synthesis of salvadiol, salvadione-A, salvadione B, as well as other members of this family of triterpenes such as perovskone-B and hydrangenone. This potential of quinone (S)-2 to serve as a common precursor for several complex natural products has inspired others to also prepare (\pm) -2 via alternative strategies [80].

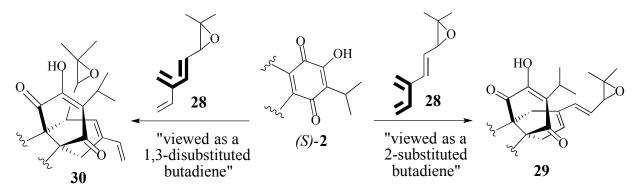
Scheme 7. Six tritepenes.



2.2.1. Epoxide-Based Synthesis of Salvadione-B (24) and Salvadiol (22)

The Diels-Alder reaction of (S)-2 with epoxy triene 28 is the key step in our routes to synthesize both *Salvia* metabolites (Scheme 8).

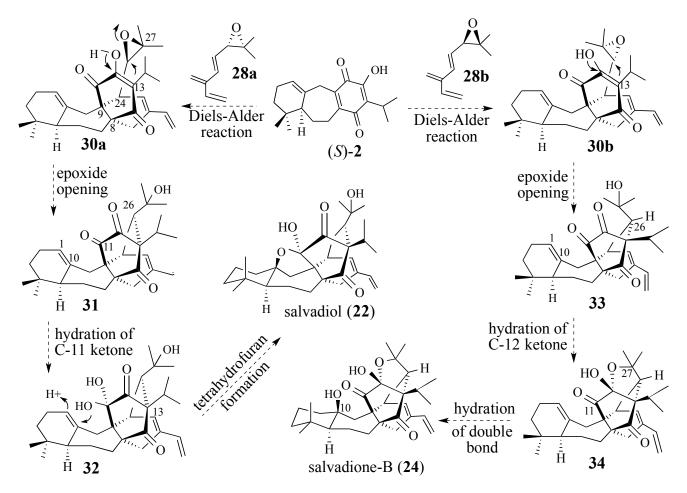




Prior work in our labs has established that cycloadditions to quinone (S)-2 occur only from the α -face and are regiospecific. However, the use of conjugated triene **28** as the diene component raises an interesting, albeit serious, question about the regioselectivity of the Diels-Alder reaction: Will triene **28** react as a 2-substituted butadiene to give adduct **29** or will it react as a 1,3-substituted butadiene? Further analysis reveals that both dienes moieties can adopt an *s*-cisoid conformation; steric interactions neither rule out, nor favor, either possibility. Based on electronic effects, the more substituted butadiene is assumed to be more reactive which would give adduct **30**. However, an epoxide is an electron-withdrawing substitute which might have a negative effect on the reactivity of the 1,3-disubstituted butadiene. These considerations make the regioselectivity of this Diels-Alder reaction difficult to predict and can only be answered experimentally.

After the Diels-Alder reaction (cf. **30a/30b**), three additional transformations were envisioned for the synthesis of **22** and **23** (Scheme 9). Note that epoxy triene **28a** culminates in a synthesis of salvadiol (**22**), whereas its enantiomer **28b** permits a short synthesis of salvadione-B (**24**). For convenience sake we will first focus on our proposed synthesis of salvadiol.

Scheme 9. Epoxide-based retrosynthetic analysis for salvadione-B (24) and salvadiol (22).



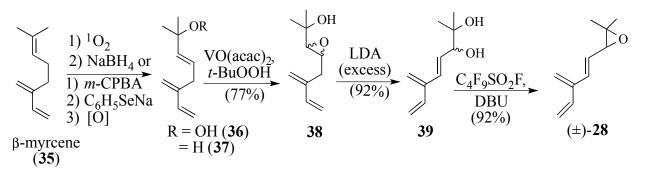
Epoxides are effective alkylating agents for 1,3-diketones [81]. The second step envisioned in our route to salvadiol is the intramolecular opening of the C-26, C-27 epoxide by the latent 1,3-dione moiety present in the Diels-Alder adduct (cf. $30a \rightarrow 31$). Since epoxides open in an *anti* fashion, the formation of the C-13, C-26 carbon–carbon bond sets the requisite stereochemistry at C-13 and at C-26. The intramolecular nature of this reaction dictates that epoxide opening can only occur at the less substituted C-26 position to form a six-membered ring. Hydration of the C-11 carbonyl of 32, followed by the addition of one of the hydoxyl groups of hydrate 32 to the C-1, C-10 trisubstituted double bond would complete a synthesis of salvadiol (22). Our proposed synthesis of salvadione-B (24) parallels the strategy anticipated to synthesize salvadiol, except that epoxide 28b, the enantiomer of 28a, will be used in the Diels-Alder cycloaddition to produce adduct 30b. As before, intramolecular epoxide opening by the 1,3-dione moiety in 30b leads to the formation of tertiary alcohol 33 and fixes the stereochemistry at C-13 and C-26. Scrutiny of models of 33 reveals that the tertiary alcohol at C-27 is

very close to the C-12 carbonyl, thereby permitting the formation of cyclic hemiacetal **34**. Further treatment of **34** with aqueous acid should hydrate the C-1, C-10 double bond to afford salvadione-B (**24**). In intermediate **34** the C-11 carbonyl and the hydroxyl group at C-10 are in the same plane, which precludes an additional tetrahydrofuran ring from forming.

Our cascade-based synthesis of perovskone suggests that the Diels-Alder reaction, the opening of the epoxide moiety by the latent 1,3-dione and the requisite carbonyl, and double bond hydrations may be achieved under Lewis acid-catalyzed conditions in a one-pot operation. If so, the reaction of racemic triene **28** with quinone (*S*)-**2** under such optimized conditions would directly produce salvadione-B and salvadiol. While this cascade-based transformation is a worthy goal, we decided to first prepare these complex triterpenes in a step-wise fashion before advancing a cascade-based strategy. Nevertheless, both strategies require the preparation of epoxy triene (\pm)-**28** and/or optically active epoxides **28a** and **28b** [82,83].

An attractive starting material for synthesizing epoxy triene 28 is β -myrcene (35) which has the complete carbon skeleton of 28 and one of the conjugated diene units (Scheme 10). The reaction of β -myrcene with singlet oxygen, followed by *in situ* reduction of the hydroperoxide **36** with sodium borohydride, provided allylic alcohol 37 in 50% yield [84,85]. We preferred to prepare allylic alcohol 37 on a 5-gram scale by selectively epoxidizing myrcene with *m*-CPBA, followed by opening of the trisubstituted epoxide with sodium phenylselenide and then eliminating the selenoxide intermediate (56% over three steps) [86]. Sharpless has shown that vanadium catalysts can selectively oxidize the double bond of an allylic alcohol, even in the presence of other double bonds [87]. Thus, epoxidation of 37 using VO(acac)₂ produced epoxide 38, which upon treatment with LDA at 0 °C, gave diol 39 in 70% yield over two steps. The stereochemistry of the C-3 secondary alcohol can be introduced via an enantioselective Sharpless epoxidation of 37 [88,89]. Although traditional means of converting the diol 39 into epoxy triene 28 failed [*i.e.*, MsO-, TsO-, or Mitsunobu reactions], perfluorobutanesulfonyl fluoride in the presence of DBU [90] gave epoxy triene 28 in 92% yield. Epoxide 28 was stable in THF, toluene and DCM at temperatures below 50 °C, but polymerized when heated above 50 °C. While 28 is stable to mild europium Lewis acids for more than two days at 25 °C, these conditions did not promote a Diels-Alder reaction with quinone 2. We were disappointed to learn that regardless of the Lewis acid used, or the conditions employed, the hoped for Diels-Alder reaction was not observed.

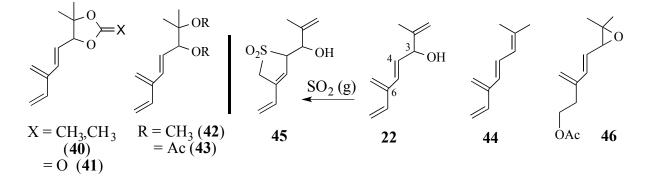
Scheme 10. Preparation of epoxytriene 28.



Derivatives 40–43 were ready prepared from diol 39 but none of these trienes reacted with quinone 2 (Scheme 11). Tetraenes 22 and 44 were prepared and treated with quinone 2 without success.

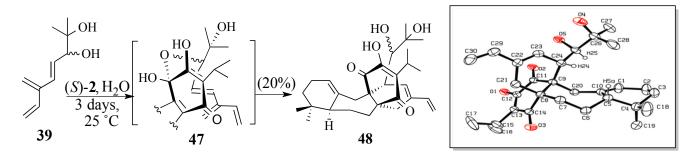
Interestingly, treatment of 22 with SO_2 gave adduct 45 corresponding to the Diels-Alder addition to only the 4,6-diene moiety. Epoxy diene 46 was prepared in which the terminal double bond was masked as an acetate, which could be eliminated later in the synthesis after the Diels-Alder reaction had occurred. Inexplicably, diene 46 failed to undergo either thermal or Lewis acid-catalyzed Diels-Alder reaction with quinone 2.

Scheme 11. Derivatives of triene diol 39.

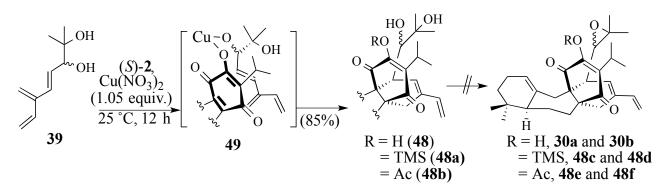


In contrast, triene diol **39** underwent Diels-Alder reaction with quinone **2** using water as the reaction medium [91,92] in a 20% yield of the Diels-Alder adduct **48** (Scheme 12); an X-ray analysis of adduct **48** confirmed the predicted facial and regiospecificity of this cycloaddition [93]. We speculated that the *in situ* formation of hemi-ketal intermediate **47** causes an intermolecular cycloaddition to become an intramolecular one which controls the regiospecificity of the Diels-Alder reaction. Unfortunately, this aqueous cycloaddition could not be optimized because of the poor solubility of quinone **2** in water. The use of water-soluble co-solvents, such as THF or dioxane, did not improve the reaction yield; nor did adding weak bases, such as sodium bicarbonate or sodium hydroxide, to improve the solubility of the quinone [94].

Scheme 12. The aqueous Diels-Alder reaction of triene diol 39.



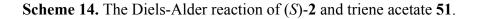
Tethering quinone 2 and triene diol **39** together using a bidentate Lewis acid (cf. **49**, Scheme 13) in trifluoroethanol [95] produced tetracycle **48** in 85% yield. Unfortunately, all attempts to convert diol **48** into epoxides **30a/30b** failed, presumably because of the acidity of the C-12 hydroxyl group. The TMS ether **48a** and acetate **48b** were readily prepared from **48**. However, the diol moieties of **48a** or **48b** could not be converted into epoxides **48c/d** and **48e/f**, respectively. Thus, we concluded that a new strategy was needed to form the C-13, C-26 sigma bond.

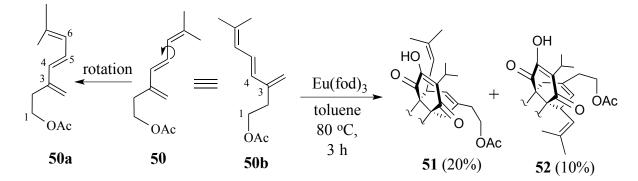




2.2.2. An Alternative Diels-Alder Strategy to Synthesize Salvadione-B (24)

Our revised strategy to prepare salvadione-B used triene acetate **50** in which the electron-withdrawing epoxide was replaced by a double bond (Scheme 14) giving two set of dienes that could take part in the cycloaddition. The presence of a *Z*-methyl substituent as part of the 4,6-diene moiety would reduce its reactivity by hindering the likelihood of the *s*-*cis* conformer **50a**. In contrast, rotation about the C-5, C-6 sigma bond allows the 3,4-diene to easily adopt a *s*-*cis* conformation without severe steric interactions (cf. **50b**).



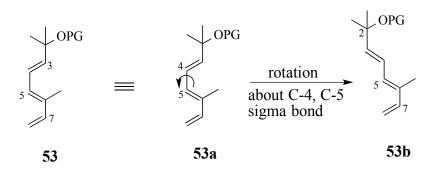


When the reaction between triene acetate **50** and quinone (*S*)-**2** was carried out in toluene at 80 °C for 3 h with a catalytic amount of $Eu(fod)_3$, two major products were produced along with mostly unreacted quinone and triene. The less polar product was identified as the desired Diels-Alder adduct **51** (20%) while the more polar product, which was found to have similar spectra and same molecular weight to the desired adduct, was identified as the regioisomer **52** (10%). Conditions have been optimized so that only adduct **51** is produced in 70% yield. In 2009, cycloaddition adduct **51** was converted to salvadione-B (**24**) both in a stepwise fashion and via two consecutive one-pot operations [73,74].

2.3. Synthesis of (+)-Salvadione-A (23)

(+)-Salvadione-A (23), which has six rings and eight chiral centers, was synthesized from quinone (S)-2 in four steps featuring a facial and regiospecific Diels-Alder reaction.

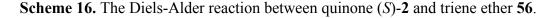
The regiochemical outcome of the Diels-Alder reaction of triene **53** was easy to predict (Scheme 15). Scrutiny of triene **53** indicates that the presence of a Z-methyl substitutent as part of the 3,5-butadiene moiety hampers the formation of *s*-*cis* form **53a** whereas the 5,7-diene moiety does not suffer such a steric effect (cf. **53b**). Hence, the cycloaddition of quinone **2** with triene **53** was expected to involve only the 5,7-diene unit.

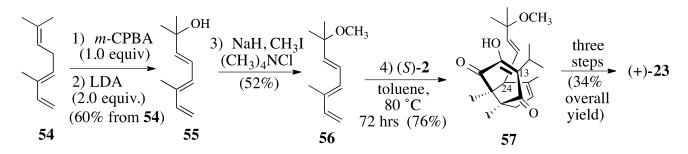


Scheme 15. Comformational analysis of triene acetate 54.

Epoxidation of trans- β -ocimene (54) with *m*-CPBA, followed by treating the intermediate epoxide with excess LDA, gave (3*E*,5*E*)-octa-3,5,7-trien-2-ol (55) in 60% overall yield (Scheme 16). Although tertiary alcohol 55 could be protected as an acetate, this acetate undergoes rapid decomposition at ambient temperature or upon attempted chromatography on silica gel. Methyl ether 56 was prepared in the hope that the methoxy group would be less prone to elimination.

Indeed, triene ether **56** was thermally stable and reacted with quinone (*S*)-**2** at 80 °C over a 72-hour period to afford Diels-Alder adduct **57** in 76% yield. A discussion of the conversion of Diels-Alder adduct **57** to salvadione-A (**23**) can be found elsewhere [43,45].





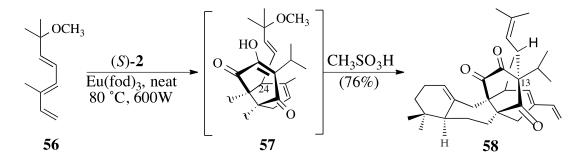
2.3.2. The Microwave-Promoted Diels-Alder Reaction of triene ether 56 and (S)-2

In 1986, Gedye and co-workers reported that hydrolysis reactions and some oxidations benefitted from microwave irradiation [96,97]. Soon afterwards, Giguere and Majetich reported their independent observations that Diels-Alder, Claisen, and ene reactions all demonstrated significant rate enhancements when compared to traditional heating methods [98–101]. A search of the terms "microwaves" and "synthesis" using *SciFinder Scholar* on May 23, 2013 produced a list of 64,739 references that have been published in the past twenty-seven years. It is now commonplace to find

microwave systems in academic, industrial, and hospitals settings for the rapid synthesis of radioisotope-labeled drugs. Thus, it is not surprising that we would investigate the use of microwave irradiation to promote the Diels-Alder reactions of quinone 2.

Initially, we used water as the reaction medium or as a co-solvent because it couples very well with microwave irradiation. For example, the Diels-Alder reaction of triene acetate **50** to form cycloaddition adduct **51** was achieved using microwave heating (cf. Scheme 14). However, further study showed that this Diels-Alder reaction worked best under microwave heating without any solvent. The microwave-promoted Diels-Alder reaction of triene **56** and quinone (*S*)-**2** neat produced Diels-Alder adduct **57** in good yield (Scheme 17). Addition of a catalytic amount of methanesulfonic acid dissolved in THF to the crude Diels-Alder adduct **57** gave a 76% yield of **58** the Diels-Alder/displacement product. Since Teflon reactions vessels were used [a *Milestone Inc.*, Ethos One system], these observations suggest that one of the Diels-Alder components may be absorbing the microwave irradiation and thus thermally promoting the cycloaddition. If true, this may be an example of the long sought for "magical microwave effect." However, we are skeptical of this conclusion and intend to re-investigate this transformation.

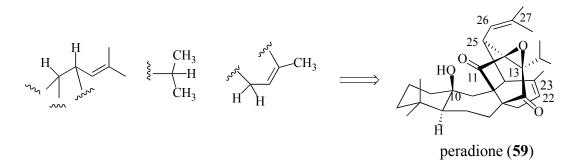
Scheme 17. Tandem microwave-promoted Diels-Alder of 56 and S_N2' displacement.



2.4. Studies Directed toward a Synthesis of "peradione" (27)

In 1993, Ahmad and co-workers isolated the triterpene peradione (**59**) from *Perovskia abrotanoides*, another widely-used Pakistani medicinal plant (Scheme 18) [79]. The structure of this compound was elucidated by extensive spectroscopic studies and the following conclusions were made: (1) the molecular formula of peradione is $C_{30}H_{42}O_4$; (2) ¹³C-NMR analysis indicated the presence of seven methyl groups, seven methylene units, six methines, and ten quaternary carbon atoms; (3) two ketones are present; (4) two double bonds are present, (5) five tertiary methyl groups are present; (6) two secondary methyl groups are present; and (7) three oxygen-bonded quaternary carbons (δ 70.1, 90.5, and 100.4) are present. In addition, ¹³C decoupled HMQC [Heteronuclear Multiple Quantum Coherence], 2D-COSY [Correlation Spectroscopy], HMBC [Heteronuclear Multiple Bond Coherence] and HOHAHA [Homonuclear Hartmann-Hahn] experiments indicated the presence of three structural subunits (shown below). Based on this information, peradione was assigned structure **59**.

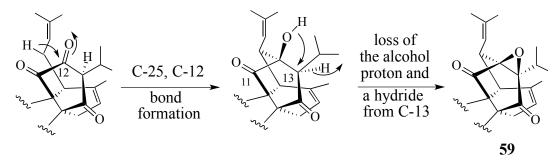
Scheme 18. Key subunits of peradione based on NMR analysis.



2.4.1. A Wrong Structural Assignment

While modern spectroscopic techniques have greatly facilitated structural determination, errors do occur. For example, it is very difficult to make a Dreiding molecular model of the structure corresponding to compound **59**, and its proposed biogenetic pathway requires a highly unlikely epoxidation sequence (Scheme 19). The researchers who assigned peradione this structure and suggested the biogenetic pathway were informed of our misgivings. To date, despite repeated requests, we have been denied copies of their NMR data or an authentic sample of peradione (**59**) to carry out our own structure determination.

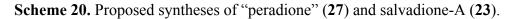


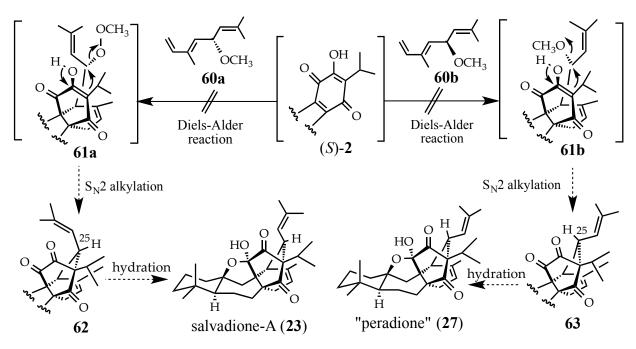


Our proposed structure for "peradione" (*i.e.*, **27**, Scheme 7) benefits from the isolation of salvadione A in 1999 and its characterization by single-crystal X-ray diffraction analysis [33]. Comparison of the ¹³C-NMR data of peradione with that of perovskone (**1**), salvadione-A (**23**), savadione-B (**24**), and salvadiol (**22**) reveals many similiaries. Most of the differences in these compounds lie in the connectivities of C-25 with either C-12 or C-13, and the oxidation state of C-11 or C-12. The published structure for peradione (cf. **59**) has a C-11 carbonyl, a C-12, C-13-epoxide, and a tertiary alcohol at C-10. This structure is based on the interpretation that the δ 70.1, 90.5, and 100.4 quaternary carbons atoms are bonded to oxygen. We believe that these signals better correspond to a hemiacetal linking C-10 and C-11 (δ 90.5 and 100.4, respectively) and that the δ 70.1 signal corresponds to a quaternary carbon bearing the isopropyl group and positioned between the two ketones. We therefore believe that peradione is actually the C-25 epimer of salvadione-A (**23**). This belief allows us to suggest an expedient route to synthesize salvadione-A and validate our proposed structure for "peradione".

2.4.2. A Displacement-Based Strategy to Prepare Salvadione-A (23) and Our Proposed Structure for Peradione (27)

We believed that the Diels-Alder reaction of quinone (*S*)-2 with methyl ether **60a** would occur at temperatures comparable to those used in our stepwise salvadione-A (**23**) synthesis (Scheme 16). The addition of Lewis acid to crude Diels-Alder adduct **61a** would also promote the subsequent intramolecular S_N 2-alkylation (cf. **62**, Scheme 20), and may aid in the sequential hydrations of the C-11 carbonyl and tetrahydrofuran formation. Ideally, the use of methyl ether **60b** will produce cycloaddition adduct **61b**, followed by the S_N 2-alkylation to produce trione **63** which should culminate in a synthesis of "peradione" (**27**).





(\pm)-Ether **60** was prepared via a Williamson ether synthesis from 2,6-dimethyl-2,5,7-octatrien-4-ol, a constituent of two narcissus varieties [102]. Unfortunately, in our hands, ether **60** was extremely sensitive and decomposed faster than it reacted in Diels-Alder fashion. Although conceptually attractive, this strategy to prepare salvadione-A (**23**) and "peradione" (**27**) was abandoned.

3. Conclusions

We have found that quinone (S)-2 undergoes Diels-Alder reactions which has facilitated the efficient syntheses of perovskone (1), salvadione-A (23) and salvadione-B (24). Unfortunately, the Diels-Alder reactions studied to prepare salvadiol (22) and "peradione" (27) failed because the diene component rapidly decomposed under the experimental conditions investigated. Nevertheless, we are confident these natural products will one day be synthesized using quinone (S)-2 and feature other Diels-Alder reactions of more stable dienes. We also believe that the genus *Salvia* will continue to yield new triterpenes structurally related to the perovskones and/or the salvadiones; thereby increasing the likelihood that quinone (S)-2 may be featured in future synthetic work.

Acknowledgments

This research was supported in part by the National Science Foundation (CHE-0010128).

Conflict of Interest

The authors declare no conflict of interest.

References and Notes

- 1. Danishefsky, S.; Schuda, P.F.; Kitahara, T.; Etheredge, S.J. The Total Synthesis of dl-Vernolepin and dl-Vernomenin. *J. Am. Chem. Soc.* **1977**, *99*, 6066–6075.
- Diels, O.; Alder, K. Synthesen in der hydroaromatischen Reihe. Justus Libigs Ann. Chem. 1928, 460, 98–122.
- 3. Smith, M.B. Organic Synthesis, 3rd ed.; Wavefunction, Inc.: Irvine, CA, USA, 2010; pp. 1013–1075.
- 4. Smith, M.B.; March, J. March's Advanced Organic Chemistry. Reactions, Mechanisms and Structure, 6th ed.; Wiley-Interscience: New York, NY, USA, 2007; pp. 1194–1218.
- 5. Briegar, G.; Bennett, J.N. The Intramolecular Diels-Alder Reaction. *Chem. Rev.* **1980**, *80*, 63–97.
- 6. Taber, D.F. Intramolecular Diels-Alder and Alder Ene Reactions; Springer-Verlag: Berlin, Germany, 1984.
- 7. Ciganek, E. The intramolecular Diels-Alder reaction. Org. React. 1984, 32, 1–374.
- 8. Bolger, D.L.; Weinred, S.M. *Hetero Diels-Alder Methodology in Organic Synthesis*; Academic Press: San Diego, CA, USA, 1987.
- 9. Shen, J.; Tan, C.-H. Brönsted-acid and Brönsted-base catalyzed Diels-Alder reactions. *Org. Biomol. Chem.* **2007**, *6*, 3229–3236.
- 10. Danishefsky, S.; Kerwin, Jr., J.F.; Kobayashi, S. Lewis acid catalyzed cyclocondensations of functionalized dienes with aldehydes. *J. Am. Chem. Soc.* **1982**, *104*, 358–360.
- 11. Heintzelman, G.R.; Weinreb, S.M. Imino Diels-Alder-Based construction of a piperidine a-ring unit for total synthesis of the marine hepatoxin cylindrospermopsin. *J. Org. Chem.* **1996**, *61*, 4594–4499.
- 12. Memeo, M.G.; Quadrelli, P. Iminium ions as dienophiles in Aza-Diels-Alder reactions: A closer look. *Chem.-A Eur. J.* **2012**, *18*, 12554–12582.
- 13. Majumdar, K.C.; Taher, A.; Nandi, R.K. Synthesis of heterocycles by domino-Knoevenagelhetero-Diels-Alder reactions. *Tetrahedron* **2012**, *68*, 5693–5718.
- 14. Gosselin, P.; Bonfand, E.; Hayes, P.; Retoux, R.; Maignan, C. Asymmetric intermolecular Diels-Alder reactions of enantiopure sulfinyl-homo- and -hetero-dienes: Preliminary results. *Tetrahedron: Asymmetry* **1994**, *5*, 781–784.
- 15. Ullman, E.F. Diels-Alder reaction of an unconjugated diene. Chem. Ind. (London) 1958, 1173–1174.
- 16. Taschner, M.J. Asymmetric Diels-Alder Reactions. In Organic Synthesis: Theory and Applications, Vol. 1; Hudlicky, T., Ed.; Jai Press: Greenwich, CT, USA, 1989; pp. 1–102.
- 17. Kagan, H.B.; Riant, O. Catalytic Asymmetric Diels-Alder Reactions. Chem. Rev. 1992, 92, 1007–1019.

- Pellissier, H. Asymmetric hetero-Diels-Alder reactions of carbonyl compounds. *Tetrahedron* 2009, 65, 2839–2877.
- 19. Fringuelli, F.; Taticchi, A. *The Diels-Alder Reaction. Selected Practical Methods*; Wiley-Interscience: New York, NY, USA, 2002.
- 20. Cycloaddition Reactions in Organic Synthesis; Kobayashi, S., Jorgensen, K.A., Eds.; Wiley-VCH Verlag: New York, NY, USA, 2002.
- 21. Fringuelli, F.; Taticchi, A. *Dienes in the Diels-Alder Reaction*; Wiley & Sons: New York, NY, USA, 1990.
- 22. Ohba, M. Synthesis of natural products via intramolecular oxazole-olefin Diels-Alder reaction. *Trends Org. Chem.* **2010**, *14*, 1–12.
- 23. Sapeta, K.; Leobold, T.P.; Kerr, M.A. Synthesis of highly substituted indoles via Diels-Alder/Plieninger indolization sequence: Applications in total synthesis. *Synlett* **2011**, *11*, 1495–1514.
- 24. Brocksom, T.J.; Donatoni, M.C.; Marciana P.U.; Viera, Y.W. The Diels-Alder reaction at the beginning of the twenty-first century. *Quimica Nova* **2010**, *33*, 2211–2218.
- 25. Shea, K.M. Diels-Alder Reaction. In *Name Reactions for Carbocyclic Ring Formation*; Li, J.J., Ed.; Wiley: Hoboken, NJ, USA, 2010; pp. 275–308.
- For recent reviews of tandem reactions in organic synthesis, see ref. 26–32: Fustero, S.; Sanchez-Rosello, M.; del Pozo, C. Asymmetric tandem reactions: New synthetic strategies. *Pure Appl. Chem.* 2010, 82, 669–677.
- 27. Grondal, C.; Jeanty, M.; Ender, D. Organocatalytic cascade reactions as a new tool in total synthesis. *Nat. Chem.* **2010**, *2*, 167–178.
- 28. Li, X.-W.; Wang, Z.-Y.; Zheng, L.-Y. Recent progress on the application of tandem reactions in organic synthesis. *Youji Huaxue* **2006**, *26*, 1144–1149.
- 29. McCarrol, A.J.; Walton, J.C. Programming organic molecules: Design and management of organic syntheses through free-radical cascade processes. *Angew. Chem. Int. Ed.* **2001**, *40*, 2224–2248.
- 30. Tietze, L.F. Domino reactions in organic synthesis. Chem. Rev. 1996, 96, 115–136.
- 31. Bunce, R.A. Recent advances in the use of tandem reactions for organic synthesis. *Tetrahedron* **1995**, *51*, 13103–13159.
- 32. Ho, T.-L. Tandem Organic Reactions; Wiley-Interscience: New York, NY, USA, 1992.
- 33. A *cascade*-Diels-Alder reaction is a one-pot reaction involving at least two Diels-Alder reactions occurring in sequence, independent of any nascent functionality, see: Kraus, G.A.; Tashner, M.J. Timed Diels-Alder Reactions. *J. Am. Chem. Soc.* **1980**, *102*, 1974–1977.
- 34. A domino-Diels-Alder reaction is a reaction in which two or more Diels-Alder reactions take place in a one-pot reaction in which the subsequent Diels-Alder reaction occurs as consequence of the functionality generated by the initial Diels-Alder, see: Paquette, L.; Wyvratt, M.; Berk, H.; Moerck, R. Domino Diels-Alder reactions. 6. Domino Diels-Alder cycloadditions to 9,10-dihydrofulvalene and 11, 12-dihydrosesquifulvalene. A synthetic tool for the elaboration of polycondensed alicyclic systems. J. Am. Chem. Soc. 1978, 100, 5845–5855.
- 35. A *tandem*-Diels-Alder reaction refers to two operating units that are distinct but take place at the same time, see: Chen, C.-L.; Sparks, S.M.; Martin, S.F. *C*-Aryl Glycosides via Tandem Intramolecular Benzyne–Furan Cycloadditions. Total Synthesis of Vineomycinone B₂ Methyl Ester. *J. Am. Chem. Soc.* **2006**, *128*, 13696–13697.

- 36. A *consecutive*-Diels-Alder reaction is a one-pot process in which the initial Diels-Alder reaction does not promote the second Diels-Alder reaction, thus requiring a change in the reaction conditions or the addition or reagents, see: Swarbrick, T.; Marko, I.; Kennard, L. Tandem pericyclic reactions. Novel and efficient methodology for the rapid assembly of complex polycyclic systems. *Tetrahedron Lett.* **1991**, *32*, 2549–2552.
- Parvez, A.; Choudhary, M.I.; Akhter, F.; Noorwala, M.; Mohammad, F.V.; Hasan, N.M.; Zamir, T.; Ahmad, V.U. Perovskone: a triterpene with a novel carbon skeleton from *Perovskia abrotanoides. J. Org. Chem.* **1992**, *57*, 4339–4340.
- 38. Majetich, G.; Zhang, Y. Concise Synthesis of (±)-Perovskone. J. Am. Chem. Soc. 1994, 116, 4979–4980.
- 39. Gandhi, R.P.; Ishar, M.; P.S.; Wali, A. Diels-Alder addition to cyclopentadiene to allenic esters: catalysis by lanthanide complexes. *J. Chem. Soc., Chem. Commun.* **1988**, 1074–1075.
- 40. Lamy-Schelkens, H.; Giomi, D.; Ghosez, L. Stereochemical variations in the Diels-Alder reactions of siloxydienes with *N*,*N*-dimethyl acrylamide. A remarkable influence of the Lewis acid catalyst. *Tetrahedron Lett.* **1989**, 5887–5890.
- 41. Castellino, S.; Sims, J.J. The total synthesis of (±)-kawain via a hetero-Diels-Alder cycloaddition. *Tetrahedron Lett.* **1984**, *25*, 4059–4062.
- 42. Majetich, G.; Zhang, Y.; Tian, X.; Britton, J.E.; Li, Y.; Phillips, R. Synthesis of (±)- and (+)-perovskone. *Tetrahedron* 2011, 67, 10129–10146.
- 43. Li, Y.I. Stereoselective synthesis of (+)-Perovskone and (+)-Salvadione-A. II. Total synthesis of (±)-komaroviquinone and studies toward the synthesis of (+)-Komaroviquinone. III. The regiochemistry of the *o*-claisen rearrangement of *bis*-(Allyloxy)-polycyclic aromatics. IV. The use of β-bromodimethylalkoxysulonium Ions for olefin epoxidation. Ph.D. thesis, University of Georgia, Athens, GA, USA, 2006.
- 44. Britton, J.E. Studies directed toward the synthesis of (+)-perovskone. M.Sc thesis, University of Georgia, Athens, GA, USA, 2002.
- 45. For the first use of (*S*)-2, see: Majetich, G.; Wang, Y.; Li, Y.; Vohs, J.K.; Robinson, G.H. A Synthesis of (+)-Salvadione-A. *Org. Lett.* 2003, *5*, 3847–3850. For a detailed discussion of the preparation of (*S*)-2 see reference 42.
- 46. Majetich, G.; Grove, J.L. Total synthesis of (+)-19-deoxyicetexone, (-)-icetexone and (+)-5-*epi*-icetexone. *Org. Lett.* **2009**, *11*, 2904–2907.
- 47. Lindberg, T. *Strategies and Tactics in Organic Synthesis*; Academic Press Inc.: Orlando, FL, USA, 1984; p. xiii.
- 48. Benchikn le-Hocine, M.; Do Khac, D.; Fetizon, M.; Guir, F.; Guo, Y.; Prange, T. A new method for preparing taxane derivatives. *Tetrahedron Lett.* **1992**, *33*, 1443–1446.
- Engler, T.A.; Sampath, N.; Naganathan, S.; Vander Velde, D.; Takusagawa, F.; Yohannes, D. A new general synthetic approach to diterpenes: Application to syntheses of (±)-taxodione and (±)-royleanone. J. Org. Chem. 1989, 54, 5712–5727.
- 50. Allinger, N.L.; Yuh, Y.; Lii, J.-H. The MM3 force field for hydrocarbons. J. Am. Chem. Soc. 1989, 111, 8551–8582.

- Hollinshead, D.M.; Howell, S.C.; Ley, S.V.; Mahon, M.; Ratcliffe, N.M.; Worthington, P.A. The Diels-Alder route to drimane related sesquiterpenes. Synthesis of cinnamolide, Polygodial, Isodrimeninol, Drimenin, And warburganal. J. Chem. Soc., Perkin Trans. 1 1983, 1579–1586.
- 52. Yates, D.; Eaton, P.E. Acceleration of the Diels-Alder reaction by aluminum chloride. J. Am. Chem. Soc. 1960, 82, 4436–4437.
- 53. Jurczak, J.; Tkacz, M. Stereochemistry of Diels-Alder reactions at high pressure. 4. Asymmetric induction in high-pressure cycloadditions of (*R*)-(–)-menthyl glyoxylate and symmetric 1,3-dienes. *J. Org. Chem.* **1979**, 3347–3352.
- 54. Dauben, W.G.; Bunce, R.A. Organic reactions at high pressure. Asymmetric induction in the Diels-Alder reaction of *p*-benzoquinone with chiral 2,4-pentadienoic acid derivatives. *Tetrahedron Lett.* **1982**, 4875–4878.
- 55. Takeshita, A.H.; Liu, J.F.; Kato, N. High-pressure Diels-Alder reaction of [60] fullerene with several tropones. Characterization of the 1:1-cycloadducts. *J. Chem. Soc. Perkin 1*, **1994**, 1433–1437.
- 56. Bols, M.; Skrydstrup, T. Silicon-Tethered Reactions. Chem. Rev. 1995, 95, 1253–1277.
- 57. Fensterbank, L.; Malacria, M.; Sieburth, S.M. Intramolecular reactions of temporarily silicontethered molecules. *Synthesis* **1997**, 813–854.
- 58. Gauthier, D.R.; Zandi, K.S.; Shea, K.J. Disposable tethers in synthetic organic chemistry. *Tetrahedron* **1998**, *54*, 2289–2292.
- 59. Shea, K.J.; Fruscella, W.M.; Carr, R.C.; Burke, L.D.; Cooper, D.K. Synthesis of Bridgehead Enol Lactones via Type 2 Intramolecular Diels-Alder cycloaddition. New intermediates for steeocontrolled organic synthesis. *J. Am. Chem. Soc.* **1987**, *109*, 447–452.
- 60. Batey, R.A.; Tadani, A.V.; Lough, A.J. Alkenylboronate tethered intramolecular Diels-Alder reactions. J. Am. Chem. Soc. 1999, 121, 450–451.
- Stoltz and Greene have attempted to synthesize salvadione-A via a clever tandem Claisen rearrangement / Cope rearrangement / intramolecular Diels-Alder reaction strategy, see: Greene, B.B. Progress toward the total synthesis of salvadione-A and related diterpenoids. M.Sc thesis, California Institute of Technology, Pasadena, CA, USA, 2004.
- 62. Trost, B.M.; Ippen, J.; Vladuchick, W.C. The regioselectivity of the catalyzed and uncatalyzed Diels-Alder reaction. *J. Am. Chem. Soc.* **1977**, *99*, 8116–8118.
- 63. For the formation of a chelate of *o*-methoxyquinones with titanium-based Lewis acids, see: Seebach, D.; Taschner, M. Preparation of α -thiolated carbonyl compounds. *Chem. Ber.* **1976**, *109*, 1601–1616.
- 64. Domingo, L.R.; Saez, J.A. Understanding the mechanism of polar Diels-Alder reactions. *Org. Biomol. Chem.* **2009**, *7*, 3576–3583.
- 65. Soto-Delgado, J.; Domingo, L.R.; Contreras, R. Understanding the influence of Lewis acids in the regioselectivity of the Diels-Alder reactions of 2-methoxy-5-methyl-1,4-benzoquinone: A DFT study. *J. Mol. Struct. (Theochem.)* **2009**, *902*, 103–108.
- Soto-Delgado, J.; Aizman, A.; Contreras, R.; Domingo, L.R. On the catalytic effect of water in the intramolecular Diels-Alder reaction of quinone systems: A theoretical Study. *Molecules* 2012, 17, 13687–13703.
- 67. Fujita, E.; Node, M. Diterpenoids of *Rabdosia Species*. Prog. Chem. Org. Nat. Prod. **1986**, 46, 77–157.
- 68. Nasir, E.; Ali, S.I. Flora of Pakistan; Fakhri Printing Press: Karachi, Pakistan, 1986, Volume 56; p. 156.

- 69. Chopra, R.N.; Nayar, S.L.; Chopra, I.C. *Glossary of Indian Medicinal Plants*; CSIR: New Delhi, India, 1956; p. 189.
- 70. Kirtikar, K.R.; Basu, B.D. Indian Medicinal Plants; Indian Press: Allahabad, India, 1918; p. 1031.
- 71. Ahmad, V.U.; Zahid, M.; Ali, M.S.; Choudhary, M.I.; Akhtar, F.; Ali, Z.; Iqbal, M.Z. Salvadiol: A novel triterpenoid from *Salvia bucharica*. *Tetrahedron Lett.* **1999**, *40*, 7561–7564.
- Ahmad, V.U.; Zahid, M.; Ali, M.S.; Jassbi, A.R.; Abbas, M.; Clardy, J.; Lobkovsky, E.; Tareen, R.B.; Iqbal, M.Z. Salvadiones-A and -B: Two terpenoids having novel carbon skeleta from *Salvia bucharica*. J. Org. Chem. **1999**, 64, 8465–8467.
- 73. For a stepwise-based synthesis of salvadione-B, see: Majetich, G.; Zou, G.; Hu, S. Synthesis of (+)-Salvadione-B. *Org. Lett.* Submitted.
- 74. For a two-pot cascade-based synthesis of salvadione-B, see: Majetich, G.; Zou, G. A Cascade-based Synthesis of (+)-Salvadione-B. *Org. Lett.* Submitted.
- Farimani, M.M.; Bahadori, M.B.; Taheri, S.; Ebrahimi, S.N.; Zimmermann, S.; Brun, R.; Amin, G.; Hamburger, M. Triterpenoids with Rare Carbon Skeletons from *Salvia hydrangea:* Antiprotozoal Activity and Absolute Configurations. *J. Nat. Prod.* 2011, 74, 2200–2205.
- 76. Perovskone-B has been synthesized by G. Majetich and G. Zou, University of Georgia, (unpublished results).
- Farimani, M.M.; Taheri, S.; Ebrahimi, S.N.; Bahadori, M.B.; Khavasi, H.R.; Zimmermann, S.; Brun, R.; Hamburger, M. Hydrangenone, a new isoprenoid with an unprecedented skeleton from *Salvia hydrangea. Org. Lett.* 2012, *14*, 166–169.
- 78. On a biogenetic basis, triterpenes 1, 22, 23, 24, 25, 26 and 27 should be regarded as "pseudo-triterpenes" since they are not derived from squalene but are the result of the coupling of a mono- and diterpene.
- Ahmad, V.U.; Parvez, A.; Hassan, N.M. Isolation and structure determination of peradione A. Novel triterpene with a rearranged perovskane skeleton from *Perovskia abrotanoides*. *Tetrahedron Lett.* 1993, 34, 5337–5340.
- 80. Maier, M.E.; Bayer, A. A formal total synthesis of Salvadione. Eur. J. Org. Chem. 2006, 4034–4043.
- House, H.O. Modern Synthetic Reactions, 2nd ed.; Benjamin, Inc.: Menlo Park, CA, USA, 1972; p. 534.
- 82. Dr. Yangyang Wang, who synthesized (+)-salvadione-A (23), died in child-birth in 2005.
- 83. Zou, G. The Total Synthesis of Salvia Terpenes: (+)-Grandione, (–)-Brussonol, (–)-Salviasperanol and (+)-Salvadione-B. Ph.D. thesis, University of Georgia, Athens, GA, USA, 2009.
- 84. Kenney, R.L.; Fisher, G.S. Photosensitized oxidation of Myrcene. J. Am. Chem. Soc. 1959, 81, 4288–4291.
- 85. Matsumoto, M.; Kondo, K. Sensitized photooxygenation of linear monoterpenes bearing conjugated double bonds. J. Org. Chem. 1975, 40, 2259–2260.
- 86. Reich, H.J.; Reich, I.L.; Renga, J.M. Organoselenium chemistry. α-Phenylseleno carbonyl compounds as precursors for α,β-unsaturated ketones and esters. *J. Am. Chem. Soc.* **1973**, *95*, 5813–5815.
- 87. Sharpless, K.B.; Michaelson, R.C. High Stereo- and regioselectivities in the transition metal catalyzed epoxidation of olefinic alcohols by *tert*-Butyl hydroperoxide. *J. Am. Chem. Soc.* **1973**, *95*, 6136–6137.

- 88. Gao, Y.; Hanson, R.M.; Klunder, J.M.; Ko, S.Y.; Masamune, H.; Sharpless, K.B. Catalytic asymmetric epoxidation and kinetic resolution: Modified procedures including *in Situ* derivatization. *J. Am. Chem. Soc.* **1987**, *109*, 5765–5780.
- 89. Scettri, A.; Bonadies, F.; Lattanzi, A. Asymmetric oxidation with Furylhydroperoxides. *Tetrahedron Asymm.* **1996**, *7*, 629–632.
- 90. Klar, U.; Neef, G.; Vorbrüggen, H. Perfluorobutanesulfonyl Fluoride—1,8-Diazabicyclo-[5.4.0]undec-7-ene. *Tetrahedron Lett.* **1996**, *37*, 7497–7498.
- 91. Rideout, D.C.; Breslow, R. Hydrophobic acceleration of Diels-Alder Reactions. J. Am. Chem. Soc. 1980, 102, 7816–7817.
- 92. Grieco, P.A.; Garner, P.; He, Z.-M. Micellar catalysis in the aqueous intermolecular Diels-Alder Reaction: Rate acceleration and enhanced selectivity. *Tetrahedron Lett.* **1983**, *24*, 1897–1900.
- 93. Crystal data for C₃₀H₄₂O₅; MW = 482.64, monoclinic, C2/c, a = 30.544(10) Å, b = 13.568(4) Å, c = 13.581(4) Å, B = 106.248(5) °, V = 5403(3) Å³, Z = 8, T = 293(2) K, μ (Mo K α) = 0.71073 Å, D_{calcd} = 1.187 g/cm³, R(1) = 0.0608 for 3502 observed independent reflections (I > 2 σ (I)). All non-hydrogen atoms were refined anisotrpically. Hydrogen atoms were treated as idealized contributions.
- 94. Pai, C.K.; Smith, M.B. Rate enhancement in dilute salt solutions of aqueous ethanol: The Diels-Alder Reaction. J. Org. Chem. 1995, 60, 3731–3735.
- 95. Smith, M.B.; Fay, J.N.; Son, Y.C. Rate enhancement in ethanolic aqueous buffer. The Diels-Alder reaction. *Chem. Lett.* **1992**, *12*, 2451–2454.
- 96. Gedye, R.; Smith, F.; Westaway, K.; Ali, H.; Baldisera, L. The use of microwave ovens for rapid organic synthesis. *Tetrahedron Lett.* **1986**, *27*, 279–282.
- 97. Gedye, R.N.; Smith, F.E.; Westaway, K. The rapid synthesis of organic compounds in microwave ovens. *Can. J. Chem.* **1987**, *66*, 17–26.
- 98. Giguere, R.J.; Bray, T.; Duncan, S.M.; Majetich, G. Application of Commercial Microwave Ovens to Organic Synthesis. *Tetrahedron Lett.* **1986**, *27*, 4995–4998
- 99. Giguere, R.J.; Namen, A.; Lopez, B.O.; Arepally, A.; Ramos, D.E.; Majetich, G.; Defauw, J. Studies on Tandem Ene / Intramolecular Diels-Alder Reactions. *Tetrahedron Lett.* **1987**, *28*, 6553–6556.
- 100. Majetich, G.; Wheless, K. Microwave Heating in Organic Chemistry: An Update. In *Microwave Enhanced Chemistry, Fundamentals, Sample Preparation and Applications*; Kingston, H.M., Haswell, S.J., Eds.; ACS: Washington, DC, USA, 1997; pp. 455–501.
- 101. Majetich, G.; Hicks, R. The Use of Microwave Heating in Undergraduate Organic Laboratories. In *Microwave Enhanced Chemistry, Fundamentals, Sample Preparation and Applications*; Kingston, H.M., Haswell, S.J., Eds.; ACS: Washington, DC, USA, 1997; pp. 507–522.
- 102. van Dort, H.M.; Jägers, P.P.; Heide, R.T.; van der Weerdt, A.J.A. Narcissus trevithian and Narcississ geranium: Analysis and Synthesis of Compounds. J. Agric. Food Chem. 1993, 41, 2063–2075.

© 2013 by the authors; licensee MDPI, Basel, Switzerland. This article is an open access article distributed under the terms and conditions of the Creative Commons Attribution license (http://creativecommons.org/licenses/by/3.0/).