Supplementary Information

Figure S1. ¹H-NMR spectrum of compound **1**.

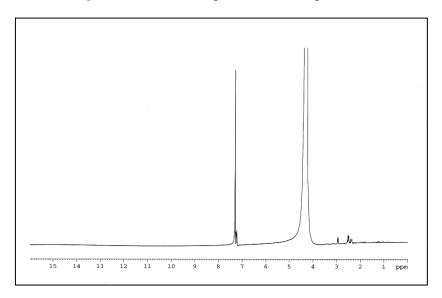


Figure S2. ¹H-NMR spectrum of compound **2**.

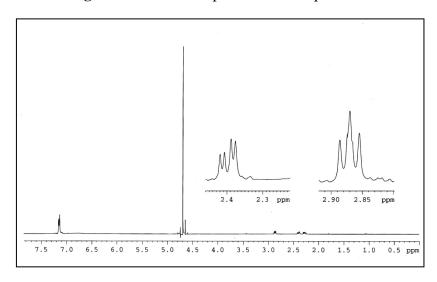


Figure S3. ¹H-NMR spectrum of compound **3**.

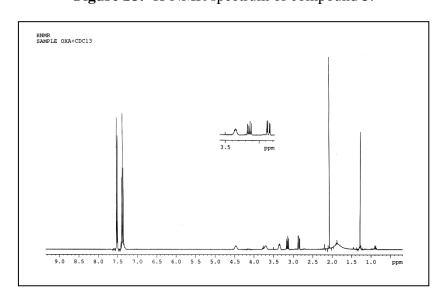


Figure S4. ¹H-NMR spectrum of compound 4.

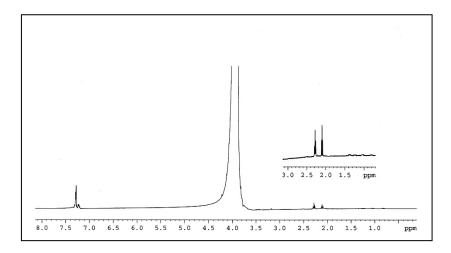


Figure S5. ¹H-NMR spectrum of compound **5**.

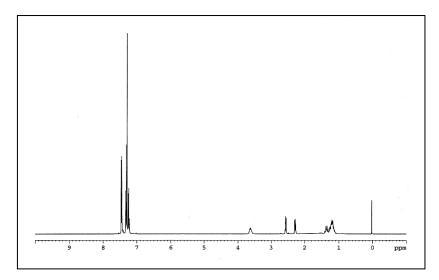
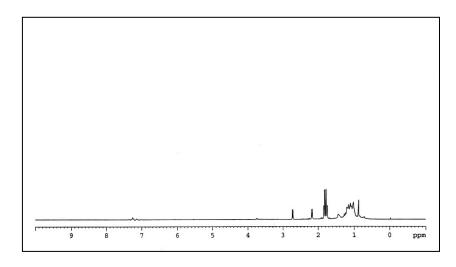


Figure S6. ¹H-NMR spectrum of compound **6**.



© 2013 by the authors; licensee MDPI, Basel, Switzerland. This article is an open access article distributed under the terms and conditions of the Creative Commons Attribution license (http://creativecommons.org/licenses/by/3.0/).