



Article

### A Comparative Analysis of Social Entrepreneurship and Entrepreneurship: An Examination of International Co-Authorship Networks

Karin Kurata <sup>1</sup>, Shuto Miyashita <sup>2</sup>, Shintaro Sengoku <sup>2</sup>, Kota Kodama <sup>3</sup> and Yeong Joo Lim <sup>4</sup>,\*

- Course of Information Systems Engineering, National Institute of Technology, Tsuruoka College, 104 Sawada, Inooka, Tsuruoka-city 997-8511, Yamagata, Japan; k.kurata@tsuruoka-nct.ac.jp
- School of Environment and Society, Tokyo Institute of Technology, 2-12-1 Okayama, Meguro, Tokyo 152-8550, Japan; miyashita.s.ae@m.titech.ac.jp (S.M.); sengoku.s.aa@m.titech.ac.jp (S.S.)
- School of Data Science, Nagoya City University, 1 Yamanohata, Mizuho-cho, Mizuho-ku, Nagoya 467-8601, Aichi, Japan; kkodama@fc.ritsumei.ac.jp
- College of Business Administration, Ritsumeikan University, 2-150 Iwakura-cho, Ibaraki-city 567-8570, Osaka, Japan
- \* Correspondence: lim40@fc.ritsumei.ac.jp; Tel.: +81-0726652393

Abstract: This study aimed to identify the boundaries between social entrepreneurship and entrepreneurship research through conducting a comparative analysis of international co-authorship networks. Analyzing 29,510 papers published in the Web of Science database from 1999 to 2021, this study utilized bibliometric analysis to examine international co-authorship networks, the strength of international co-authorship, and the top collaborative and collaborating countries. The results found that based on quantitative analysis, social entrepreneurship research focuses more on local challenges and less on international collaboration as compared to entrepreneurship research. Moreover, the findings reveal the involvement of developed countries in the international co-authorship for social entrepreneurship research field. This study sheds light on the characteristics of social entrepreneurship research, which focuses on local and regional challenges. Contrastingly, entrepreneurship research focuses on the globalized field while sharing information and technology. These insights could benefit researchers, practitioners, and educators in prioritizing globalization in entrepreneurship and localization in social entrepreneurship.

**Keywords:** social entrepreneurship; entrepreneurship; bibliometric analysis; social network analysis; co-authorship analysis

#### 1. Introduction

"Social entrepreneurship is the field in which entrepreneurs tailor their activities to be directly tied with the ultimate goal of creating social value" [1]. In recent years, there has been growing interest among researchers in the literature on social entrepreneurship [2–16]. Unlike traditional entrepreneurship, social entrepreneurs prioritize creating social value rather than monetary benefits [17–20]. Social entrepreneurship aims to address societal challenges and meet fundamental human needs through innovative resource integration. For instance, microcredit organizations (e.g., Grameen Bank) provide people with insufficient funds the working capital needed to start a business [9]. Moreover, Sekem in Egypt shares similar features with Grameen Bank in terms of creatively mobilizing resources which they do not own. Sekem was founded by Dr. Ibrahim Abouleish in 1977 [21]. Sekem has reduced pesticide use in Egyptian cotton fields by 90% and created institutions such as schools, universities, adult educational centers, and medical centers [21]. Based on the discussion above, this provides an example of how social entrepreneurship takes social challenges and mitigates them through developing social and economic value [21]. Both social entrepreneurship and entrepreneurship have been extensively explored by researchers,



Citation: Kurata, K.; Miyashita, S.; Sengoku, S.; Kodama, K.; Lim, Y.J. A Comparative Analysis of Social Entrepreneurship and Entrepreneurship: An Examination of International Co-Authorship Networks. Sustainability 2023, 15, 15873. https://doi.org/10.3390/ su152215873

Academic Editor: Piotr Prus

Received: 23 September 2023 Revised: 2 November 2023 Accepted: 7 November 2023 Published: 12 November 2023



Copyright: © 2023 by the authors. Licensee MDPI, Basel, Switzerland. This article is an open access article distributed under the terms and conditions of the Creative Commons Attribution (CC BY) license (https://creativecommons.org/licenses/by/4.0/).

yet the boundaries between them are a controversial topic [3,21-25]. The definition of entrepreneurship is fragmented [3], and since social entrepreneurship is still in the early stage of development, this same fragmentation is evident in the literature. Furthermore, the social entrepreneurship and entrepreneurship research fields share a close relationship. Economic value is inseparable from social value [22], which poses challenges for researchers in differentiating and identifying the similarities and differences between them. To mitigate this challenge, previous studies have conducted bibliometric analysis to investigate the research fields of social entrepreneurship and entrepreneurship separately [12,26–32]. A previous study found the most influential publication using bibliographic coupling analysis and developed its network. Bibliographic coupling can identify the number of citations that two publications share in their reference lists [12]. Another study conducted co-citation analysis on entrepreneurship publications to identify the relationships between key ideas in a scientific publication. The results identified highly cited publications and the chronological flow of theory in the field of entrepreneurship research from the years 1962 to 2013 [31]. Building on these works, the current study will highlight regional aspects to specifically explain how the international co-authorship structures of these two research fields are different and similar to each other.

#### 2. Literature Review

Table 1 presents the definition of social entrepreneurship. A previous study identified that one of the aims of social entrepreneurship is to act as a catalyst for social change [17]. Also, a previous study stated that creating social value is the main trait distinguishing social entrepreneurship from entrepreneurship [12]. Moreover, social entrepreneurship is also known to share characteristics with not-for-profit organizations. This is also implied for-profit organizations with a social mission or hybrid organizations which mix social and entrepreneurial practices and objectives [33]. From a practical point of view, researchers have been focusing on the aspects of the combination and mobilization of resources [34], including approaches to accessing and utilizing resources [35]. The discussion above demonstrates that social entrepreneurship shares an underlying drive for social entrepreneurship to create social value rather than personal and shareholder wealth, and related activity is characterized as innovation or the creation of something new rather than the replication of existing practices [2]. The current study will define social entrepreneurship as "a set of creative and effective activities, focusing strategically on addressing social market failure and creating new opportunities for systematic increase in social value" [12]. Table 2 presents a definition of entrepreneurship. Entrepreneurship can be defined as the development of productivity [36], pursuit of opportunity, business creation, uncertainty, and profit seeking [37]. Similarly, commercial entrepreneurship pursues the creation of profit for economic growth, which results in the creation of wealth and private gain [2,38]. In this study, we consider commercial entrepreneurship as a subset of entrepreneurship, without separating these two concepts.

**Table 1.** Definition of social entrepreneurship.

Social Entrepreneurship		
Catalyst for social change	[2,12,17,21,36,39,40]	
Social value development	[12,21]	
Characteristic as non-profit organization (NPO)	[17,33,41]	
Mitigate social challenge by mobilizing resources	[16,33–35]	

**Table 2.** Definition of entrepreneurship.

Entrepreneurship		
Development of productivity	[21,36]	
Commercial activities	[22,36,42]	
Development of economic value	[15,17,21,22,43]	

Sustainability **2023**, 15, 15873 3 of 22

#### 2.1. Similarities and Differences between Social Entrepreneurship and Entrepreneurship

Both social entrepreneurship and entrepreneurship aim to create social and economic value. However, social entrepreneurship specifically focuses on the generation of social value [1,12,44–46]. Moreover, while social entrepreneurship emerged as a subfield of entrepreneurship [47], they share some similarities. However, entrepreneurship primarily focuses on stakeholders and access to financial opportunities provided by private investors, which can be more challenging for social entrepreneurship [36]. Social entrepreneurship aims to remain financially self-sufficient [1] due to the lack of access to financial resources. Entrepreneurship is attractive to investors such as the government for creating employment opportunities, developing productive growth, and delivering high-quality commercialization [36]. Consequently, social entrepreneurship often faces difficulties in accessing the same capital markets as commercially oriented entrepreneurship since performance measurement with financial indicators, among other measures, is rarely available [2]. Previous studies have explored the definitional and conceptual aspects of social entrepreneurship [15,48] regarding comparative analyses between social entrepreneurship and entrepreneurship in educational [49], theory [2,50], and financial risk management [51]. Against this background, we address two major conceptual limitations.

#### 2.2. Conceptual Aspects of Social Entrepreneurship and Entrepreneurship

Previous studies have provided initial insights into social entrepreneurship [12,26–30], entrepreneurship [31], and the entrepreneurship ecosystem [32] using bibliometric analysis. These studies have identified the most influential authors and journals [12] through conducting co-authorship [26,52] and international co-authorship analyses [26,28]. For instance, a previous study that conducted bibliometric analysis on institutional collaboration in the social entrepreneurship research field found that almost half of the cases identified took place in England from the years 2005 to 2017 [26]. A previous study also conducted a study on chronological change in the theory of entrepreneurship through co-citation analysis. One study found that six different theories supporting and changing the scientific structure of entrepreneurship have been introduced from 1962 to 2013 [27]. A previous study discussed the significance of conducting comparative analysis while utilizing bibliometric analysis to study tourism and hospitality [53]. This study found that co-citation and co-author analyses are useful in revealing the relationships between scholar; however, they limit the contribution of identifying the relationships between different fields and areas [53]. Therefore, it is important to understand the significance of the research field of social entrepreneurship within the broader field of entrepreneurship. However, no study has quantitatively analyzed both research fields simultaneously. This study advances our understanding by identifying the characteristics of entrepreneurship and social entrepreneurship.

#### 2.3. Geographic Aspects of Social Entrepreneurship and Entrepreneurship

Comparative analyses have revealed that social entrepreneurship faces financial challenges, since financial incentives are rarely available [2], given that its aim is to be financially independent [1]. Moreover, social entrepreneurship is established through the involvement of community and volunteers [2]. Robust networks are critical in allowing social entrepreneurs to gain resources including funding, staff, and so on [2]. In doing so, trust, reputation, and skill in dealing with key players' needs are important [2]. Therefore, social entrepreneurship must consider the needs and challenges specific to local contexts, which can differ from the approach adopted by entrepreneurial activities. For instance, many social innovations have been created in a locally embedded context [3]. Based on the discussion above, it is implied that previous studies considered the regional aspects of entrepreneurship [54–56] and social entrepreneurship [57,58] separately. For instance, a previous study found that the configuration, efficiency, and sustainability of a regional ecosystem that improves economic development through entrepreneurship is the result of actors in a specific location [55]. Moreover, a previous study analyzed how geographic area

Sustainability **2023**, 15, 15873 4 of 22

influences the types of social networks in which social entrepreneurship is embedded [58]. They found that social entrepreneurs who seek more embedded community relationships are likely to find that their ventures are most effective when applied to their community rather than broadly to other geographic locales [58]. These observations highlight the regional characteristics of social entrepreneurship and its significance in comparison to entrepreneurship. However, to the best of the authors' knowledge, no study has quantitatively analyzed the differences and similarities between social entrepreneurship and entrepreneurship research from a regional perspective. Therefore, we referenced the methodology used in studies in the fields of "Steel structure" and "Greek construction project" [59,60] to examine the differences and similarities in international co-authorship networks.

#### 2.4. Research Question Development

The current study conducted a comparative analysis of the social entrepreneurship and entrepreneurship research fields from the perspective of international co-authorship networks. The research questions are as follows:

- RQ1: What are the differences and similarities between the social entrepreneurship and entrepreneurship research fields based on the characteristics of international co-authorship networks?
- RQ2: Which international collaboration methodology is more prevalent between the entrepreneurship and social entrepreneurship research fields?
- RQ3: Which are the most collaborative and collaborating countries in the research field of social entrepreneurship and entrepreneurship?

#### 3. Methods

#### 3.1. Bibliometric Analysis

We conducted a bibliometric analysis to analyze the basic information of articles, such as author, journal, keywords, and citations, to investigate the development process of the research field [12,27]. Since bibliometric analysis is based on a quantitative approach, it allows us to view the research field objectively, whereas conventional studies utilize literature reviews that mainly adopt a subjective perspective [61]. Bibliometric analysis includes a variety of approaches, such as bibliographic coupling analysis [12], cocitation analysis [6,12,30], and co-word analysis [30]. We conducted co-authorship analysis alongside bibliometric analysis while adopting the approach of social network analysis. Co-authorship is defined as interactions taken within a social context among multiple scientists that facilitate the sharing of meaning and accomplishing tasks with respect to a mutually shared goal [59]. The frequency and quality of communication allow us to identify the knowledge-sharing activities of different researchers when publishing a paper together [59]. Moreover, social network analysis identifies how problems are mitigated, how organizations are structured, how phenomena evolve, and how individuals and organizations prosper after achieving their aims [62]. The reason for adopting co-authorship analysis was to identify the strength of international collaboration through identifying authors' collaboration activity between countries.

#### 3.2. Data Collection

The flow of the analysis is shown in Figure 1. First, we extracted bibliographic data from social entrepreneurship and entrepreneurship research from the Web of Science database. The search keywords were TS = ("social entrepreneurship") and TS = ("entrepreneurship" NOT "social entrepreneurship"). This study examined articles published in English between 1999 and 2021. Finally, the search returned 1894 publications on social entrepreneurship and 27,616 publications on entrepreneurship. In total, 29,510 publications were extracted for data analysis.

Sustainability **2023**, 15, 15873 5 of 22

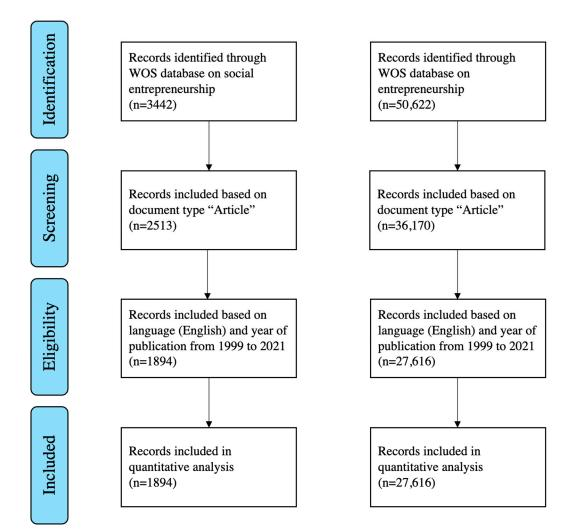


Figure 1. Data extraction process.

#### 3.3. Background Information

#### 3.3.1. Annual Trends of Publication

First, we visualized the annual trends of publications to identify the research field development process and understand the peaks in publications, which demonstrate the areas of interest of scholars in conducting research.

#### 3.3.2. International Co-Authorship Network Development

Second, we visualized international co-authorship networks using bibliometric analysis. Bibliometrics analysis is typically utilized to represent how author, publication, and journal are related to one another [63]. Analyzing connectivity patterns between countries in international co-authorship networks allowed us to assess field-specific community structures [64]. In this study, we adopted VOSviewer (version 1.6.19). This is a bibliographic network visualization software developed by van Eck and Waltman. VOSviewer has been widely used for constructing and viewing bibliometric maps [63,65]. The size of a node represents the weight of an item [66]. The higher the weight, the larger the circle visualized in the network. For instance, the weight of the current study represents the number of papers published by institutions from more than two countries. The distance between nodes represents the relatedness of countries [66]. Relatedness demonstrates the frequency with which countries engage in international collaboration. As the setting for visualizing international co-authorship networks, we selected countries as the unit of analysis, full counting for the counting method, and deselected the function to ignore documents with a number of authors. We selected a default setting for the thresholds with the minimum

Sustainability **2023**, 15, 15873 6 of 22

number of documents of an author set at 5 and the minimum number of citations of an author at 0. Finally, 65 countries met the thresholds for social entrepreneurship research, and 120 countries conducting entrepreneurship research were selected to visualize the international co-authorship network.

#### 3.4. Methodology

#### 3.4.1. Identifying the Characteristics of Co-Authorship Networks

To identify the characteristics of international co-authorship networks, we utilized three measures: degree, closeness, and betweenness centralization. For RQ1, we developed an adjacency matrix utilizing the bibliometrix package (version 4.1.3) in R (version 4.3.1). R is one of the most effective statistical software environments with an open source platform [67]. The bibliometrix package is a tool used to conduct quantitative research for bibliometric analysis [68]. We developed an adjacency matrix by simplifying the network with no weight and loop. Then, we defined the network as the maximum connected component, while excluding the isolated vertex to maintain consistency in the calculation of centralization. Finally, we calculated the degree centralization, closeness centralization, and betweenness centralization to identify network characteristics while utilizing the igraph package (version 1.5.1) in R to input the adjacency matrix for data analysis. The igraph package provides functions which allow us to build and analyze networks [69]. igraph is known to be specialized in conducting exploratory network analysis [70]. Centralization refers to a network measured by each node's deviation in centrality to indicate its tendency [71,72]. Notably, one influential node can impact the centralization value. Therefore, centralization can only represent the predisposition of a network. The degree centralization expresses the deviation of a node's degree centrality in a network [73]. Therefore, a higher degree centralization indicates that there are one or more nodes with a high degree centrality [73]. Closeness centralization identifies the tendencies of nodes with different degrees of closeness centrality [74]. Therefore, higher closeness centralization does not imply that all the nodes in the networks have high closeness centrality but rather represents the deviation of each node in the networks. Betweenness centralization identifies how a network is concentrated on each node with betweenness centrality [73]. Betweenness centralization was also considered as the indicator in analyzing the flow of information between networks through identifying the relationships between nodes [75].

#### 3.4.2. Identification of Strong International Co-Authorship

For RQ2, to identify a stronger international co-authorship network between social entrepreneurship and entrepreneurship research, we utilized two measurements: average distance and density. The current study referred to a previous study which compared co-authorship networks between the individual, institutional, and national levels regarding "steel structure" [59]. We developed an adjacency matrix using the bibliometrix package and simplifying the network with no loop and weight. Then, we defined the network while extracting the maximum number of connected components and excluding isolated vertices. Finally, we calculated the average distance and density using the igraph package in R. The average distance indicates how close a randomly chosen country is to another country by steps. For example, if there is an average distance of 3, this implies that by reaching three other countries on average, one country can reach any other targeted country [59]. Therefore, when a network's average distance is shorter, it is more likely that countries in the network will be able to more easily collaborate with each other. Density indicates the actual connections among all potential connections between each node [71]. The current study identified the network with the maximum number of connected components while eliminating the isolated nodes in the network. A previous study utilized density to compare co-authorship networks regarding steel structures at the individual, institutional, and national levels [59]. Moreover, another study compared communication flow during group sessions to measure the degree of active discussion with and without a moderator in the group to foster communication between team members [59]. This study utilized

Sustainability **2023**, 15, 15873 7 of 22

density to measure whether social entrepreneurship or entrepreneurship research has a strong international co-authorship network.

#### 3.4.3. Identifying the Top Collaborative and Collaborating Countries

For RQ3, we identified the most collaborative and collaborating countries based on international co-authorship networks. Collaborative countries have a high number of connections in international co-authorship studies. Conversely, collaborating countries conduct a high number of international co-authorship studies. Comparing the most collaborative and collaborating countries in each research field allows for examining which countries are focused on conducting international co-authorship studies in terms of number of collaborations and number of connections between each country. The current study was based on a previous study that identified the most collaborative and collaborating countries [59]. In this study, we extracted the data through VOSviewer. To calculate the top collaborative and collaborating countries, we selected countries as the unit of analysis, full counting for the counting method, and deselected the function to ignore documents with a number of authors. We selected the minimum number threshold of documents produced by a country as 1 and the minimum number of citations of a country as 0. All in all, 103 countries met the thresholds for social entrepreneurship research, and 168 countries for entrepreneurship research. The current study followed the interpretation of a previous study that regarded the total link strength as the number of collaborations conducted by a country and the weight link as the number of connections that a country possesses. Moreover, a previous study identified the top collaborative countries in the international co-authorship network of the "steel structure" research field [59]. Identifying collaborative and collaborating countries allowed us to identify the countries that are leading in this research field.

#### 4. Results

4.1. Background Information

Annual Trends of Publication

The annual trends of the publications for social entrepreneurship and entrepreneurship research are presented in Figure 2. The starting year for this study was 1999 based on when the first article on the topic of social entrepreneurship extracted from the Web of Science database was published [76]. We visualized the annual publication trends based on the data extracted from a library called bibliometrix in R. The procedure was as follows. First, we inserted the bibliographic information into R. Second, the bibliographic file was converted and imported using the convert2df function. Lastly, we conducted a descriptive analysis with the biblioAnalysis function to calculate and utilize the summary function to summarize the results. Social entrepreneurship research first received scholarly interest in 2016. Entrepreneurship research has also gradually increased their number of publications over the 19 years since 1999. From 2018 onwards, the number of publications rapidly increased.

#### 4.2. International Co-Authorship Network Development

#### 4.2.1. Social Entrepreneurship

Figure 3 presents the international co-authorship network for social entrepreneurship, which consists of 65 countries in nine clusters. Table A1 represents country which belong to each clusters are listed with the number of connection that each country own in the network is shown. All the clusters contain countries from different continents, cultures, and languages, implying that the relatedness of the research topic encouraged researchers to conduct international co-authorship. For instance, cluster 2 (green) consists of 12 countries in Oceania, East Asia, Europe, South Asia, Southeast Asia, and Southeastern Europe, demonstrating the connection between developed countries and developing countries in conducting international collaboration studies on social entrepreneurship. From a subjective perspective, the co-authorship network for social entrepreneurship research is

widely distributed, and the distance between countries is relatively longer compared to the international co-authorship network for entrepreneurship.

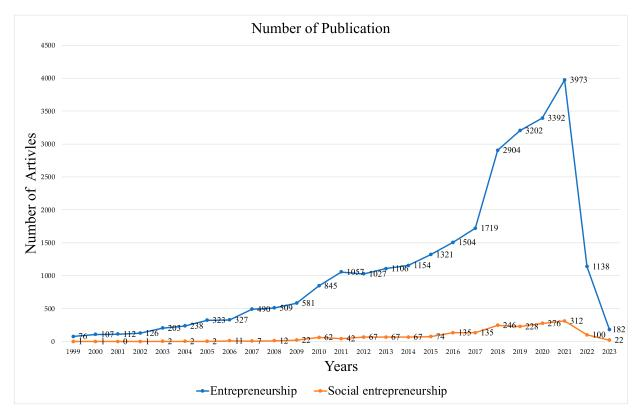


Figure 2. Trends in number of publications.

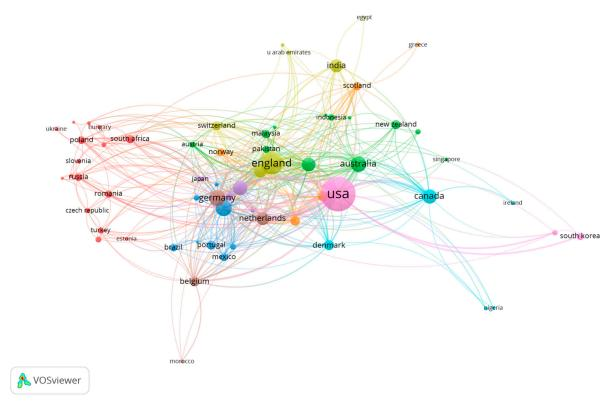


Figure 3. International co-authorship network of social entrepreneurship (1999–2021).

Sustainability **2023**, 15, 15873 9 of 22

#### 4.2.2. Entrepreneurship

Figure 4 presents the international co-authorship network for entrepreneurship. Table A2 represents country which belong to each clusters are listed with the number of connection that each country own in the network is shown. The network consists of 120 countries in 10 clusters. The characteristics of connection between developed and developing countries collaborating internationally are distinctively visualized. Few clusters contain countries that are geographically closer to one other. For instance, consider cluster 3 (blue) from Africa, cluster 4 (yellow) from South America, cluster 5 (purple), and cluster 6 (light blue) from Europe. This unique collaboration could be owing to the relatedness of the research topics they share in conducting international co-authorship studies. From a subjective perspective, the co-authorship network in the entrepreneurship research field is centralized compared with that in the social entrepreneurship research field. Additionally, the distance between nodes seems to be shorter compared to social entrepreneurship's international co-authorship network, implying that entrepreneurship involves stronger international collaboration.

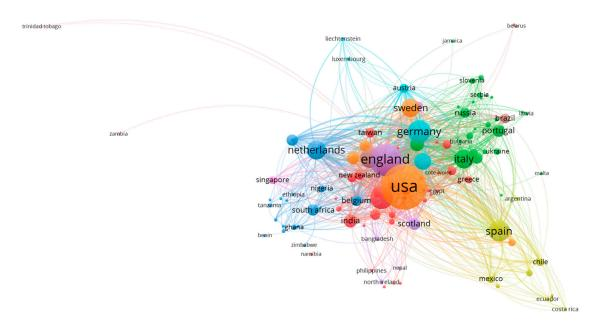


Figure 4. International co-authorship network of entrepreneurship (1999–2021).

#### 4.3. International Co-Authorship Network Analysis

🤼 VOSviewer

Table 3 presents the results for RQ1. We identified three categories of centralization, including degree, closeness, and betweenness centralization. The degree of degree centralization is greater in entrepreneurship research. This implies that more than one country has a higher degree of connection with other countries in conducting co-authorship studies compared with the social entrepreneurship research field. Moreover, entrepreneurship research fields have higher degree of closeness centralization. This implies that there is more than one node in the entrepreneurship research field that has a closer connection to multiple countries compared to the social entrepreneurship research field. This suggests that it is easier to collaborate internationally in the entrepreneurship research field. Finally, betweenness centralization represents how one or more countries mediate subgroups in the international co-authorship network. Betweenness centralization is greater in the social entrepreneurship research field than the entrepreneurship research field, which suggests that there is more than one country in the social entrepreneurship research field that is an active mediator of subgroups compared to the entrepreneurship research field.

<b>Table 3.</b> International co-authorship network structure for social entrepreneurship and entrepre
--

Measures	Social Entrepreneurship	Entrepreneurship
Degree centralization	0.454467	0.597905
Closeness centralization	0.474295	0.587200
Betweenness centralization	0.210264	0.145042

#### 4.4. Identification of Strong International Co-Authorship

To quantitatively analyze strong international co-authorship in the social entrepreneurship and entrepreneurship networks for RQ2, the average distance and density were measured to determine the relationship between the nodes. Average distance indicates the speed and flow of information from sender to receiver. As shown in Table 4, entrepreneurship has a shorter average distance than social entrepreneurship. This indicates that international co-authorship networks for entrepreneurship research require fewer than two countries to reach any other country in the network on average. However, the social entrepreneurship research field requires more than two countries to mediate these relationships before reaching the targeted country. Density is greater in the entrepreneurship research field, which indicates that there is a higher degree of connectivity in entrepreneurship networks than in social entrepreneurship networks. Moreover, a higher density implies frequent information sharing and communication among countries. Therefore, this study found that the entrepreneurship research field conducts more international co-authorship studies.

**Table 4.** Strong international co-authorship for social entrepreneurship and entrepreneurship.

Measures	Social Entrepreneurship	Entrepreneurship
Average Distance	2.244845	1.975059
Density	0.108033	0.165609

#### 4.5. Identifying the Top Collaborative Countries

Table 5 presents the top collaborative countries, which include countries with the highest number of connections with other countries in conducting international co-authorship, to answer RQ3. Appendix B represents a network with the lists of country which belong to each clusters and the number of connection that each country own in the network to calculate the collaborative country for RQ3 is presented. In The most collaborative country in the entrepreneurship research field was England, which had connections with 120 countries, followed by the USA and Germany, with 115 and 88 countries, respectively. The most collaborative countries in social entrepreneurship research were the USA, which had connections with 55 countries in conducting international co-authorship, and England and Germany, with 54 and 39 countries, respectively.

#### 4.6. Identifying the Top Collaborating Countries

Table 6 presents the top collaborating countries and describes how many times each country conducted an international co-authorship study to answer RQ3. Appendix B represents a network with the lists of country which belong to each clusters and the number of connection that each country own in the network to calculate the collaborating country for RQ3 is presented. The international co-authorship network which was developed through conducting RQ3 is represented in the Appendix B. For entrepreneurship, the country with the highest number of international co-authorship studies conducted was the USA (4547 times), followed by England and Germany (3822 times and 1892 times, respectively). Entrepreneurship research was mainly led by countries from North America, Northwest Europe, Europe, Oceania, Western Europe, East Asia, Southern Europe, Southwestern Europe, Northern Europe, and South Asia. Countries from South America were not included in the top 20 collaborating countries in the entrepreneurship research field. For

social entrepreneurship, the country that conducted the highest number of international co-authorship studies was the USA at 309 times, followed by England and Germany at 253 and 128 times, respectively. There were a number of developed countries among the top 20 collaborating countries. This implies that the study of social entrepreneurship has been mainly led by developed countries.

**Table 5.** Top collaborative countries: country name and number of collaborators (left: social entrepreneurship, right: entrepreneurship).

	Social Entrepre	eneurship		Entreprene	urship
	Country	Number of Collaborators		Country	Number of Collaborators
1	USA	55	1	England	120
2	England	54	2	USA	115
3	Germany	39	3	Germany	88
4	Netherlands	37	4	Canada	86
5	France	35	5	Italy	84
6	Spain	33	6	France	82
7	Australia	32	7	Spain	80
8	China	30	8	China	78
9	Canada	27	9	Australia	76
10	Belgium	26	10	Netherlands	75
10	Finland	26	11	Finland	70
10	Switzerland	26	12	Sweden	65
13	Austria	24	13	Poland	63
14	Italy	23	14	Denmark	62
15	Scotland	21	15	Scotland	61
16	Denmark	20	16	India	60
16	Sweden	20	16	Portugal	60
18	Norway	19	18	Belgium	59
18	Poland	19	18	Switzerland	59
20	Mexico	18	20	South Africa	58

**Table 6.** Top collaborating countries: country name and number of collaborations (left: social entrepreneurship, right: entrepreneurship).

	Social Entrepre	eneurship		Entreprene	urship
	Country	Country Number of Collaborators		Country	Number of Collaborators
1	USA	309	1	USA	4547
2	England	253	2	England	3822
3	Germany	128	3	Germany	1892
4	France	116	4	Netherlands	1469
5	Netherlands	105	5	France	1403
6	Australia	93	6	Canada	1335
6	China	93	7	China	1334
8	Spain	89	8	Italy	1262
9	Canada	80	9	Spain	1240
10	Italy	77	10	Sweden	1207
11	Finland	74	11	Australia	1194
12	Belgium	73	12	Denmark	762
13	Denmark	56	13	Finland	741
14	Sweden	54	14	Belgium	703
15	Switzerland	52	15	Switzerland	692
16	Austria	51	16	Scotland	588
17	Scotland	47	17	Austria	486
18	India	43	18	Norway	438
19	Colombia	36	19	Portugal	397
19	Norway	36	20	India	348

#### 5. Discussion

#### 5.1. Theoretical Implications

Considering different degrees of international co-authorship in entrepreneurship and social entrepreneurship research, a previous study found that social entrepreneurship was focused on regional economic growth during the global financial crisis in Korea in the early 2000s [77]. Similarly, social entrepreneurship for the Regional Comprehensive Economic Partnership (RCEP) in Southeast Asia was found to be an effective means of promoting sustainable development based on empirical analysis [78]. These findings suggest that social entrepreneurship is suitable for developing regional economies. On the other hand, a previous study on entrepreneurship as an independent variable [79] and a moderating variable [80] found that it has a positive and significant influence on regional economic development. However, entrepreneurship has been linked to globalization as a prerequisite for entrepreneurial success [81]. According to Prashantham et al. (2018), globalization facilitates technology entrepreneurship through fostering opportunity with innovation [81]. From the perspective of international entrepreneurship, it is known that when a firm effectively responds to the challenges of internationalization, it positively influences performance [82]. The discussion above indicates that both social entrepreneurship and entrepreneurship contribute to mitigating regional challenges and developing economic value. However, globalization is known to contribute to effective monetization and large-scale economy growth for entrepreneurship [83]. On the other hand, acquiring knowledge regarding local community and societal problems is significant in social entrepreneurship for value creation [49]. Therefore, following the findings for RQ1 and RQ2, entrepreneurship and globalization are inseparable, and social entrepreneurship has the most access to localization.

#### 5.2. Practical Implications

Previous studies which utilized bibliometric analysis mainly focused on analyzing social entrepreneurship and entrepreneurship separately. A previous study found that microcredit organizations were able to provide opportunities for people who were suffering from poverty in a developing country [9]. Moreover, a previous study stated that one characteristic of social entrepreneurship is the aim to seek embeddedness and create close relationships with one's community [58]. This study advances the understanding of the boundary between social entrepreneurship and entrepreneurship research in three new ways. For RQ1, while conducting bibliometric analysis simultaneously for comparison, we identified the differences and similarities between the entrepreneurship and social entrepreneurship research fields. Results for degree, closeness, and betweenness centralization revealed that entrepreneurship research has more nodes that possess a higher number of connections and fosters a closer relationship with other countries compared to the social entrepreneurship research field. Regarding betweenness centralization, social entrepreneurship research has a higher degree of connections, indicating a higher tendency to be a mediator of subgroups within the network. Second, for RQ2, we found that entrepreneurship research leads to stronger international collaboration efforts compared to social entrepreneurship, following a previous study which stated that globalization allows entrepreneurship to be successful [81]. After calculating average distance and density, the findings indicated that entrepreneurship international co-authorship networks have a shorter average distance and higher density. Therefore, the current study revealed that the entrepreneurship research field has stronger international co-authorship efforts than social entrepreneurship. Third, to examine RQ3, this study determined the most collaborative and collaborating countries in the social entrepreneurship and entrepreneurship research fields. The results indicate that both research fields are primarily led by developed nations. This is owing to social entrepreneurship's focus on regional challenges, which limits international collaboration for disseminating research globally. This discussion validates the findings of previous studies, which revealed that social entrepreneurship is effective in addressing regional challenges. In practical terms, when initiating a project within the social

entrepreneurship research field, it is important to focus on local and regional challenges. On the other hand, when conducting programs within the field of entrepreneurship, it is important to invite entrepreneurs who have the experience in collaborating with other entrepreneurs and institutions from different countries to share their experience of interacting with people from different countries to solve challenges together while gaining a new perspective. Lastly, based on the results for RQ1, it was revealed that social entrepreneurship research has a higher degree of betweenness centralization, implying that regional challenges in social entrepreneurship are more difficult to transfer from one country to another compared to technology and knowledge transfer in the entrepreneurship research field. This is because they have complex and different historical backgrounds which are deeply connected with regional challenges. However, collaborating internationally while focusing on regional challenges can mitigate such challenges in innovative ways though attracting the attention of investors from different countries and disseminating solutions globally. The analysis of RQ2 revealed that social entrepreneurship research has relatively weaker international co-authorship compared to entrepreneurship research. This indicates that social entrepreneurship research and activities are mainly conducted by people in communities, regions, and countries. Therefore, to effectively mitigate the challenges of social entrepreneurship, it is important to engage with the community and people who are affected by the challenges in each region. According to the analysis conducted for RQ3, developed countries had the highest number of international co-authorships in both the social entrepreneurship and entrepreneurship research field. Therefore, to foster social entrepreneurship, it is important to foster international co-authorship among researchers and practitioners in developing countries to promote active research.

#### 6. Conclusions

This study aimed at identifying the boundaries between social entrepreneurship and entrepreneurship through a comparative analysis of international co-authorship networks. We extracted bibliographic information from the Web of Science and conducted a bibliometric analysis using VOSviewer and the R programming language. The number of publications in the fields of social entrepreneurship and entrepreneurship dramatically increased after 2018. The visualization of international co-authorship networks implied that entrepreneurship research has centralized networks, while social entrepreneurship research has decentralized networks. We further analyzed the degree centralization, betweenness centralization, and closeness centralization using the R programming language. Consistent with previous findings, the current study found that social entrepreneurship is rooted in both regional and local challenges. Moreover, this study is the first to quantitatively confirm that social entrepreneurship research engages less in international collaboration compared to entrepreneurship research. Furthermore, the analysis conducted for RQ3 revealed that international co-authorship in social entrepreneurship and entrepreneurship research is primarily conducted by developed countries. This implies that despite its focus on local challenges, social entrepreneurship involves collaboration with developed and developing countries to combat social issues. Based on the results, in social entrepreneurship education, it is more appropriate to focus on topics related to the local community, to which students feel more attached. However, in entrepreneurship education, it is appropriate to choose case studies and guest speakers who are successful in the global field and explain how ideas can be developed in a collaborative effort by communicating with people from different backgrounds and cultures to develop and foster innovation. This study has four limitations. First, there is a disparity in the number of articles between the research fields of social entrepreneurship and entrepreneurship, with entrepreneurship research being more extensive. Second, the current study only used the Web of Science database, which limits the inclusion of relevant publications from other databases, such as Scopus. Moreover, only articles published in English were considered, excluding publications in other languages [84], due to the lack of the authors' ability to understand articles other than those written in English in detail. Third, the current study conducted a bibliometric analysis with data extracted

from different networks. To Lastly, there may be projects in the social entrepreneurship and entrepreneurship research fields that were not included in our analysis as they did not become academic articles. Furthermore, the research objective established for the current study was focused on quantitatively identifying the differences and similarities between social entrepreneurship and entrepreneurship from regional aspects via an international co-authorship analysis. The current study was able to identify that the regional aspects of social entrepreneurship and entrepreneurship are in line with the results of previous studies [77,78,81,83]. However, future analyses should broaden the data extraction methodology and incorporate case studies to analyze international collaborations within social entrepreneurship and entrepreneurship phenomena.

**Author Contributions:** Conceptualization, K.K. (Karin Kurata), Y.J.L., K.K. (Kota Kodama), and S.S; methodology, S.M. and K.K. (Kota Kodama); software, K.K. (Karin Kurata) and S.M.; validation, S.M., S.S., and K.K. (Kota Kodama); formal analysis, Y.J.L. and K.K. (Kota Kodama); data curation, K.K. (Karin Kurata) and S.M.; writing—original draft preparation, K.K. (Karin Kurata); writing—review and editing, Y.J.L. and K.K. (Kota Kodama); visualization, K.K. (Karin Kurata) and S.M.; supervision, Y.J.L. and K.K (Kota Kodama); project administration, Y.J.L. All authors have read and agreed to the published version of the manuscript.

**Funding:** This research was funded by [Grants-in-Aid for Scientific Research] grant number [20H01546] and [Grant-in-Aid for Early-Career Scientists] grant number [22K13466]. The funding sources did not participate in the study design, data collection, analysis, interpretation, report writing, or the decision to submit this article for publication.

Institutional Review Board Statement: Not applicable.

**Informed Consent Statement:** Not applicable.

Data Availability Statement: Data sharing not applicable.

Conflicts of Interest: The authors declare no conflict of interest.

## Appendix A. Network Data Extracted for International Co-Authorship Network Development

**Table A1.** Top countries by cluster for number of connections to form international co-authorship (social entrepreneurship).

Cluster 1 (Red)				Cluster 2 (Green)			Cluster 3 (Blue)			
Rank	Country	Weight	Rank	Country	Weight	Rank	Country	Weight		
1	Poland	19	1	Australia	30	1	Spain	29		
2	Russia	14	2	China	27	2	Colombia	16		
3	Croatia	12	3	Austria	21	3	Chile	15		
4	South Africa	11	4	New Zealand	12	3	Mexico	15		
5	Czech Republic	10	4	Pakistan	12	5	Saudi Arabia	12		
6	Lithuania	9	6	Malaysia	10	6	Portugal	11		
6	Turkey	9	7	North Macedonia	9	7	Brazil	10		
8	Estonia	8	8	Wales	7	8	Ecuador	8		
9	Romania	7	9	Philippines	6					
10	Iran	6	10	Vietnam	5					
10	Slovakia	6	11	Indonesia	4					
12	Hungary	5	12	Singapore	3					
13	Kazakhstan	4		0 1						
13	Slovenia	4								
15	Latvia	2								
15	Ukraine	2								

Table A1. Cont.

Cluster 4 (Yellow)				Cluster 5 (Purple)			Cluster 6 (Light Blue)		
Rank	Country	Weight	Rank	Country	Weight	Rank	Country	Weight	
1	England	47	1	Italy	23	1	Canada	24	
2	France	30	2	Taiwan	12	2	Denmark	19	
3	Switzerland	22	3	Bangladesh	9	3	Nigeria	4	
4	India	14	3	Japan	9	3	Uganda	4	
5	UAE	7	5	Thailand	5	5	Ireland	2	
6	Lebanon	4							
7	Egypt	2							
	Cluster 7 (O	range)		Cluster 8 (Brown)			Cluster 9 (Pink)		
Rank	Country	Weight	Rank	Country	Weight	Rank	Country	Weight	
1	Finland	22	1	Germany	37	1	USA	46	
2	Scotland	20	2	Netherlands	29	2	Israel	6	
3	Sweden	19	3	Belgium	24	3	South Korea	3	
4	Norway	17	4	Morocco	4				
5	Greece	2							

**Table A2.** Top countries by cluster for number of connections to form international co-authorship (entrepreneurship).

	Cluster 1 (Red)			Cluster 2 (Green)			Cluster 3 (Blue)	
Rank	Country	Weight	Rank	Country	Weight	Rank	Country	Weight
1	Australia	76	1	Italy	80	1	Netherlands	73
2	China	74	2	Finland	68	2	Belgium	59
3	India	58	3	Poland	63	3	Switzerland	58
4	Malaysia	55	4	Portugal	58	4	South Africa	56
4	Turkey	55	5	Russia	55	5	Ghana	35
6	New Zealand	51	6	Czech Republic	43	6	Nigeria	34
6	UAE	51	7	Hungary	41	7	Kenya	23
8	Pakistan	46	8	Romania	38	7	Tanzania	23
9	Saudi Arabia	43	9	Lithuania	35	9	Uganda	20
10	Greece	41	10	Croatia	33	10	Ethiopia	16
10	Iran	41	11	Slovenia	32	11	Cameroon	12
10	Japan	41	12	Slovakia	28	12	Malawi	11
13	South Korea	38	13	Estonia	27	13	Rwanda	10
14	Taiwan	37	13	Ukraine	27	14	Botswana	8
15	Egypt	35	15	Serbia	26	15	Zimbabwe	7
16	Indonesia	34	16	Bosnia and Herzegovina	23	16	Democratic Republic of Congo	6
16	Thailand	34	17	Iceland	22	17	Benin	5
18	Vietnam	32	17	Morocco	22			
19	Oman	30	19	Latvia	18			
20	Cyprus	28	20	Albania	1 <i>7</i>			
21	North Macedonia	25	20	Bulgaria	1 <i>7</i>			
22	Qatar	24	22	Kosovo	12			
22	Tunisia	24	23	Jamaica	9			
24	Kazakhstan	23	23	Macedonia	9			
25	Philippines	22	23	Malta	9			
26	Lebanon	16	26	Azerbaijan	8			
27	Bahrain	15	27	Georgia	6			
27	Jordan	15	27	Montenegro	6			
29	Kuwait	12		O				
29	Sri Lanka	12						
31	Iraq	11						
32	Brunei	10						

Table A2. Cont.

	Cluster 1 (Red)			Cluster 2 (Green)			Cluster 3 (Blue)	
Rank	Country	Weight	Rank	Country	Weight	Rank	Country	Weight
33	Kyrgyzstan	8						
34	Afghanistan	7						
34	Fiji	7						
36	Cote Ivoire	6						
36	Palestine	6						
36	Senegal	6						
36	Yemen	6						
40	Namibia	3						
	Cluster 4 (Yellow)			Cluster 5 (Purple)			Cluster 6 (Light Blue)	
Rank	Country	Weight	Rank	Country	Weight	Rank	Country	Weight
1	Spain	74	1	England	106	1	Germany	85
2	Chile	40	2	Scotland	60	2	France	76
3	Mexico	39	3	Ireland	53	3	Austria	56
4	Colombia	33	4	Wales	47	4	Liechtenstein	17
4	Peru	33	5	Bangladesh	33	4	Luxembourg	17
6	Argentina	22	6	Nepal	13			
7	Ecuador	17	6	North Ireland	13			
8	Costa Rica	12						
9	Venezuela	8						
10	Cuba	7						
10	Uruguay	7						
	Cluster 7 (Orange)			Cluster 8 (Brown)			Cluster 9 (Color)	
Rank	Country	Weight	Rank	Country	Weight	Rank	Country	Weight
1	USA	101	1	Canada	84	1	Singapore	43
2	Sweden	64	2	Brazil	39	2	Zambia	6
3	Denmark	62	3	Cambodia	8			
4	Norway	44	4	Belarus	7			
5	Israel	26						
	Cluster 10 (color)							
Rank	Country	Weight						
1	Trinidad and Tobago	6						

# Appendix B. Network Data Extracted in Analyzing the Top Collaborative and Top Collaborating Countries for RQ3

**Table A3.** Top countries by cluster for number of connections to form international co-authorship (social entrepreneurship).

Cluster 1			Cluster 2			Cluster 3		
Rank	Country	Weight	Rank	Country	Weight	Rank	Country	Weight
1	Austria	24	1	Russia	14	1	China	30
2	Poland	19	2	Portugal	11	2	Switzerland	26
3	Croatia	16	3	Brazil	10	3	Saudi Arabia	14
4	New Zealand	14	3	Czech Republic	10	4	Pakistan	13
5	Lithuania	11	5	Turkey	9	5	Taiwan	12
6	Hungary	8	6	Estonia	8	6	Malaysia	11
7	Serbia	6	7	Romania	7	7	UAE	8
8	Albania	5	8	Iran	6	8	Lebanon	6
9	Ethiopia	3	8	Slovakia	6	9	Jordan	4

Table A3. Cont.

	Cluster 1			Cluster 2			Cluster 3	
Rank	Country	Weight	Rank	Country	Weight	Rank	Country	Weight
10	Latvia	2	10	Slovenia	5	10	Uzbekistan	3
10	Monaco	2	11	Kazakhstan	4	11	Iraq	2
10	Ukraine	2	12	Montenegro	1	12	Brunei	1
	Bosnia and		12	Workeriegro	1	12	Dianei	-
13	Herzegovina	1						
	Cluster 4			Cluster 5			Cluster 6	
Rank	Country	Weight	Rank	Country	Weight	Rank	Country	Weight
1	Netherlands	37	1	Spain	33	1	Italy	23
2	Canada	27	2	Mexico	18	2	Sweden	20
3	Norway	19	3	Colombia	17	3	Bangladesh	10
4	Tanzania	8	3	South Africa	13	3	Japan	10
5	Nigeria	6	5	Ecuador	9	5	Oman	5
5	Uganda	6	5	Iceland	9	5	Thailand	5
7	Kenya	5	7	Bolivia	2	7	Ghana	4
8	Malawi	4	7	Nicaragua	2	,	Griaria	-
-			7	Zimbabwe				
8	Qatar	4			2			
10	Ireland	3	10	Botswana	1			
11	Cameroon	1					<b></b>	
	Cluster 7			Cluster 8			Cluster 9	
Rank	Country	Weight	Rank	Country	Weight	Rank	Country	Weight
1	USA	55	1	England	54	1	India	16
2	Israel	6	2	Chile	16	2	Bahrain	4
3	South Korea	3	3	Cuba	2	2	Tunisia	4
4	Benin	1	4	Gambia	1	3	Egypt	3
4	Costa Rica	1	4	North Ireland	1	5	Cyprus	2
4	Kuwait	1					-71	
	Cluster 10			Cluster 11			Cluster 12	
Rank	Country	Weight	Rank	Country	Weight	Rank	Country	Weight
1	Germany	39	1	Australia	32	1	North Macedonia	9
2	France	35	2	Vietnam	5	2	Wales	7
3	Finland	26	3	Singapore	3	3	Philippines	6
4	Liechtenstein	6	4	Cambodia	2	4	Indonesia	4
5	Armenia	3	1	Camboala	_	1	Haoresia	-
	Cluster 13			Cluster 14			Cluster 15	
Rank	Country	Weight	Rank	Country	Weight	Rank	Country	Weigh
1	Belgium	26	1	Denmark	20	1	Scotland	21
2	Morocco	5	2	Zambia	2	2	Greece	2
3	Peru	2			_	<del>-</del>		_
	Cluster 16			Cluster 17				
Rank	Country	Weight	Rank	Country	Weight			
Nank								

**Table A4.** Top countries by cluster for number of connections to form international co-authorship (entrepreneurship).

	(	entrepreneu	ırship).					
	Cluster 1			Cluster 2			Cluster 3	
Rank	Country	Weight	Rank	Country	Weight	Rank	Country	Weight
1	China	78	1	Switzerland	59	1	Poland	63
2	Australia	76	2	South Africa	58	2	Russia	56
3	Malaysia	56	3	Hungary	42	3	Turkey	55
4	UAE	52	4	Ghana	38	4	Czech Republic	43
5	Pakistan	46	5	Nigeria	35	5	Romania	39
6	Saudi Arabia	44	6	Tanzania	24	6	Lithuania	35
7	South Korea	40	7	Kenya	23	7	Croatia	33
7	Taiwan	40	7	Morocco	23	8	Slovenia	32
9	Indonesia	34	7	Uganda	23	9	Slovakia	28
9	Thailand	34	10	Ethiopia	18	9	Ukraine	28
11	Vietnam	32	11	Cameroon	13	11	Estonia	27
12	North Macedonia	25	12	Malawi	12	12	Serbia	26
				Maiawi			Bosnia and	
13	Kazakhstan	23	13	Azerbaijan	8	13	Herzegovina	23
14	Philippines	22	13	Botswana	8	14	Iceland	22
15	Bahrain	15	13	Mali	8	15	Latvia	18
15	Jordan	15	13	Zimbabwe	8	16	Albania	17
17	Kuwait	12	17	Democratic Republic of Congo	7	16	Bulgaria	17
17	Sri Lanka	12	18	Benin	5	18	Kosovo	12
19	Iraq	11	18	Burundi	5	19	Macedonia	9
20	Brunei	10	20	Uzbekistan	4	19	Malta	9
20	Rwanda	10	21	Cape Verde	3	21	Georgia	6
22	Kyrgyzstan	9	21	Niger	3	21	Montenegro	6
23	Afghanistan	7	23	Eswatini	2	23	Moldova	3
23		7	23	Republic of Congo	2	24		1
25 25	Fiji		23	Sierra Leone	2	2 <del>4</del>	Syria	1
	Senegal	6			1			
25 27	Yemen	6	26	Togo	1			
27	Mongolia	5						
28	Haiti	3						
29	Bhutan	2						
29	Sudan	2						
31	North Korea	1		C1				
	Cluster 4			Cluster 5			Cluster 6	
Rank	Country	Weight	Rank	Country	Weight	Rank	Country	Weight
1	Spain	80	1	Greece	42	1	Finland	70
2	Ireland	54	1	Iran	42	2	India	60
3	Chile	41	3	Japan	41	3	Bangladesh	33
4	Mexico	40	4	Egypt	36	4	Nepal	13
5	Peru	34	5	Oman	30	4	North Ireland	13
6	Colombia	33	6	Cyprus	29	6	Namibia	3
7	Argentina	23	7	Qatar	24	7	Grenada	1
8	Ecuador	18	7	Tunisia	24	7	Somalia	1
9	Costa Rica	12	9	Lebanon	17	-		-
10	Venezuela	8	10	Libya	7			
11	Cuba	7	11	Cote Ivoire	6			
11		7	11	Palestine				
11	Uruguay				6			
13 14	Panama	5	13	Curacao	3			
14	NIICaraoi1a	4						

14

15

16 16 Nicaragua

Bolivia

Andorra

El Salvador

4

2

1

1

Table A4. Cont.

	Cluster 7			Cluster 8			Cluster 9	
Rank	Country	Weight	Rank	Country	Weight	Rank	Country	Weight
1	France	82	1	Canada	86	1	Germany	88
2	Scotland	61	2	New Zealand	53	2	Netherlands	75
3	Israel	26	3	Jamaica	10	3	Austria	56
4	Monaco	3	4	Barbados	3	4	Liechtenstein	17
5	Algeria	2	5	Chad	2	5	Armenia	5
6	Madagascar	1	6	Tonga	1			
6	Paraguay	1						
	Cluster 10			Cluster 11			Cluster 12	
Rank	Country	Weight	Rank	Country	Weight	Rank	Country	Weight
1	Italy	84	1	England	120	1	USA	115
2	Portugal	60	2	Trinidad and Tobago	6	2	Guatemala	2
3	Norway	45	3	Mauritius	2	3	Burkina Faso	1
4	Mozambique	4	4	Tajikistan	1	3	Seychelles	1
5	San Marino	1						
	Cluster 13			Cluster 14			Cluster 15	
Rank	Country	Weight	Rank	Country	Weight	Rank	Country	Weight
1	Sweden	65	1	Brazil	39	1	Belgium	59
2	Denmark	62	2	Cambodia	8	2	Wales	47
3	Singapore	43	3	Belarus	7	3	Luxembourg	17
4	Zambia	6						
	Cluster 16			Cluster 17			Cluster 18	
Rank	Country	Weight	Rank	Country	Weight	Rank	Country	Weight
1	New Caledonia	3	1	Guinea	0	1	Guyana	0
1	Palau	3					,	
	Cluster 19			Cluster 20			Cluster 21	
Rank	Country	Weight	Rank	Country	Weight	Rank	Country	Weigh
1	Laos	0	1	Papua New Guinea	0	1	Swaziland	0
	Cluster 22							
Rank	Country	Weight	-					
1	Honduras	3	-					

#### References

- 1. Abu-Saifan, S. Social Entrepreneurship: Definition and Boundaries. Technol. Innov. Manag. Rev. 2012, 40, 22–27. [CrossRef]
- 2. Austin, J.; Stevenson, H.; Wei–Skillern, J. Social and Commercial Entrepreneurship: Same, Different, or Both? *Entrep. Theory Pract.* **2006**, *30*, 1–22. [CrossRef]
- 3. Dacin, M.T.; Dacin, P.A.; Tracey, P. Social Entrepreneurship: A Critique and Future Directions. *Organ. Sci.* **2011**, 22, 1203–1213. [CrossRef]
- 4. Phillips, W.; Lee, H.; Ghobadian, A.; O'Regan, N.; James, P. Social Innovation and Social Entrepreneurship: A Systematic Review. *Group Organ. Manag.* 2015, 40, 428–461. [CrossRef]
- 5. Nicholls, A. The Legitimacy of Social Entrepreneurship: Reflexive Isomorphism in a Pre-Paradigmatic Field. *Entrep. Theory Pract.* **2010**, *34*, 611–633. [CrossRef]
- 6. Hota, P.K.; Subramanian, B.; Narayanamurthy, G. Mapping the Intellectual Structure of Social Entrepreneurship Research: A Citation/Co-Citation Analysis. *J. Bus. Ethics* **2020**, *166*, 89–114. [CrossRef]
- 7. Kannampuzha, M.; Hockerts, K. Organizational Social Entrepreneurship: Scale Development and Validation. *Soc. Enterp. J.* **2019**, 15, 290–319. [CrossRef]
- 8. Meyskens, M.; Robb–Post, C.; Stamp, J.A.; Carsrud, A.L.; Reynolds, P.D. Social Ventures from a Resource-Based Perspective: An Exploratory Study Assessing Global Ashoka Fellows. *Entrep. Theory Pract.* **2010**, *34*, 661–680. [CrossRef]
- 9. Miller, T.L.; Grimes, M.G.; McMullen, J.S.; Vogus, T.J. Venturing for Others with Heart and Head: How Compassion Encourages Social Entrepreneurship. *Acad. Manag. Rev.* **2012**, *37*, 616–640. [CrossRef]

Sustainability **2023**, 15, 15873 20 of 22

10. Miller, T.L.; Wesley, C.L. Assessing Mission and Resources for Social Change: An Organizational Identity Perspective on Social Venture Capitalists' Decision Criteria. *Entrep. Theory Pract.* **2010**, *34*, 705–733. [CrossRef]

- 11. Saebi, T.; Foss, N.J.; Linder, S. Social Entrepreneurship Research: Past Achievements and Future Promises. *J. Manag.* **2019**, 45, 70–95. [CrossRef]
- 12. Phan Tan, L. Mapping the Social Entrepreneurship Research: Bibliographic Coupling, Co-Citation and Co-Word Analyses. *Cogent Bus. Manag.* **2021**, *8*, 1896885. [CrossRef]
- 13. Meyskens, M.; Carsrud, A.L.; Cardozo, R.N. The Symbiosis of Entities in the Social Engagement Network: The Role of Social Ventures. *Entrep. Reg. Dev.* **2010**, 22, 425–455. [CrossRef]
- 14. Weerawardena, J.; Mort, G.S. Investigating Social Entrepreneurship: A Multidimensional Model. *J. World Bus.* **2006**, *41*, 21–35. [CrossRef]
- 15. Zahra, S.A.; Gedajlovic, E.; Neubaum, D.O.; Shulman, J.M. A Typology of Social Entrepreneurs: Motives, Search Processes and Ethical Challenges. *J. Bus. Ventur.* **2009**, 24, 519–532. [CrossRef]
- 16. Zahra, S.A.; Rawhouser, H.N.; Bhawe, N.; Neubaum, D.O.; Hayton, J.C. Globalization of Social Entrepreneurship Opportunities. *Strateg. Entrep. J.* **2008**, *2*, 117–131. [CrossRef]
- 17. Gupta, P.; Chauhan, S.; Paul, J.; Jaiswal, M.P. Social Entrepreneurship Research: A Review and Future Research Agenda. *J. Bus. Res.* **2020**, *113*, 209–229. [CrossRef]
- 18. Brieger, S.A.; De Clercq, D.; Meynhardt, T. Doing Good, Feeling Good? Entrepreneurs' Social Value Creation Beliefs and Work-Related Well-Being. *J. Bus. Ethics* **2021**, *172*, 707–725. [CrossRef]
- 19. Chell, E.; Nicolopoulou, K.; Karataş-Özkan, M. Social Entrepreneurship and Enterprise: International and Innovation Perspectives. *Entrep. Reg. Dev.* **2010**, 22, 485–493. [CrossRef]
- 20. Lorenzo-Afable, D.; Lips-Wiersma, M.; Singh, S. A Narrative Synthesis of The Empirical Literature on Social Value Creation in Social Entrepreneurship: Gaps and Opportunities for Future Research and Action. *J. Soc. Entrep.* **2023**, 1–32. [CrossRef]
- 21. Mair, J.; Martí, I. Social Entrepreneurship Research: A Source of Explanation, Prediction, and Delight. *J. World Bus.* **2006**, *41*, 36–44. [CrossRef]
- 22. Wang, W. Toward Economic Growth and Value Creation Through Social Entrepreneurship: Modelling the Mediating Role of Innovation. *Front. Psychol.* **2022**, *13*, 914700. [CrossRef] [PubMed]
- 23. Lortie, J.; Cox, K.C. On the Boundaries of Social Entrepreneurship: A Review of Relationships with Related Research Domains. *Int. Entrep. Manag. J.* **2018**, *14*, 639–648. [CrossRef]
- 24. Estrin, S.; Mickiewicz, T.; Stephan, U. Human Capital in Social and Commercial Entrepreneurship. *J. Bus. Ventur.* **2016**, *31*, 449–467. [CrossRef]
- 25. Wu, Y.J.; Wu, T.; Arno Sharpe, J. Consensus on the Definition of Social Entrepreneurship: A Content Analysis Approach. *Manag. Decis.* **2020**, *58*, 2593–2619. [CrossRef]
- 26. Dionisio, M. The Evolution of Social Entrepreneurship Research: A Bibliometric Analysis. *Soc. Enterp. J.* **2019**, *15*, 22–45. [CrossRef]
- 27. Ferreira, J.J.; Fernandes, C.I.; Peres-Ortiz, M.; Alves, H. Conceptualizing Social Entrepreneurship: Perspectives from the Literature. *Int. Rev. Public Nonprofit Mark.* **2017**, 14, 73–93. [CrossRef]
- 28. Granados, M.L.; Hlupic, V.; Coakes, E.; Mohamed, S. Social Enterprise and Social Entrepreneurship Research and Theory: A Bibliometric Analysis from 1991 to 2010. *Soc. Enterp. J.* **2011**, 7, 198–218. [CrossRef]
- 29. Kraus, S.; Filser, M.; O'Dwyer, M.; Shaw, E. Social Entrepreneurship: An Exploratory Citation Analysis. *Rev. Manag. Sci.* **2014**, *8*, 275–292. [CrossRef]
- 30. Tan Luc, P.; Xuan Lan, P.; Nhat Hanh Le, A.; Thanh Trang, B. A Co-Citation and Co-Word Analysis of Social Entrepreneurship Research. *J. Soc. Entrep.* **2022**, *13*, 324–339. [CrossRef]
- 31. Ferreira, J.J.M.; Fernandes, C.I.; Kraus, S. Entrepreneurship Research: Mapping Intellectual Structures and Research Trends. *Rev. Manag. Sci.* **2019**, *13*, 181–205. [CrossRef]
- 32. Malecki, E.J. Entrepreneurship and Entrepreneurial Ecosystems. Geogr. Compass. 2018, 12, e12359. [CrossRef]
- 33. Belz, F.M.; Binder, J.K. Sustainable Entrepreneurship: A Convergent Process Model. *Bus. Strategy Environ.* **2017**, *26*, 1–17. [CrossRef]
- 34. Rahdari, A.; Sepasi, S.; Moradi, M. Achieving Sustainability through Schumpeterian Social Entrepreneurship: The Role of Social Enterprises. *J. Clean. Prod.* **2016**, *137*, 347–360. [CrossRef]
- 35. Drencheva, A.; Stephan, U.; Patterson, M.G. Whom to Ask for Feedback: Insights for Resource Mobilization From Social Entrepreneurship. *Bus. Soc.* **2022**, *61*, 1725–1772. [CrossRef]
- 36. Cagarman, K.; Kratzer, J.; Von Arnim, L.H.; Fajga, K.; Gieseke, M.J. Social Entrepreneurship on Its Way to Significance: The Case of Germany. *Sustainability* **2020**, *12*, 8954. [CrossRef]
- 37. Prince, S.; Chapman, S.; Cassey, P. The Definition of Entrepreneurship: Is It Less Complex than We Think? *Int. J. Entrep. Behav. Res.* **2021**, 27, 26–47. [CrossRef]
- 38. Pathak, S.; Muralidharan, E. Contextualizing Emotional Intelligence for Commercial and Social Entrepreneurship. *Small Bus. Econ.* **2023**, 1–20. [CrossRef]
- 39. Mair, J.; Battilana, J.; Cardenas, J. Organizing for Society: A Typology of Social Entrepreneuring Models. *J. Bus. Ethics* **2012**, *111*, 353–373. [CrossRef]

Sustainability **2023**, 15, 15873 21 of 22

- 40. Pless, N.M. Social Entrepreneurship in Theory and Practice—An Introduction. J. Bus. Ethics 2012, 111, 317–320. [CrossRef]
- 41. Lasprogata, G.A.; Cotten, M.N. Contemplating "Enterprise": The Business and Legal Challenges of Social Entrepreneurship. *Am. Bus. Law J.* **2003**, *41*, 67–114. [CrossRef]
- 42. Lu, R.; Lu, Q.; Lv, D.; Huang, Y.; Li, S.; Jian, Z.; Reve, T. The Evolution Process of Entrepreneurship Studies in the 21st Century: Research Insights from Top Business and Economics Journals. *J. Econ. Surv.* **2020**, *34*, 922–951. [CrossRef]
- 43. Martínez-Fierro, S.; Biedma-Ferrer, J.M.; Ruiz-Navarro, J. Entrepreneurship and Strategies for Economic Development. *Small Bus. Econ.* **2016**, 47, 835–851. [CrossRef]
- 44. Sullivan Mort, G.; Weerawardena, J.; Carnegie, K. Social Entrepreneurship: Towards Conceptualisation. *Int. J. Nonprofit Volunt. Sect. Mark.* **2003**, *8*, 76–88. [CrossRef]
- 45. Waddock, S.A.; Post, J.E. Social Entrepreneurs and Catalytic Change. Public Adm. Rev. 1991, 51, 393–401. [CrossRef]
- 46. Alegre, I.; Kislenko, S.; Berbegal-Mirabent, J. Organized Chaos: Mapping the Definitions of Social Entrepreneurship. *J. Soc. Entrep.* **2017**, *8*, 248–264. [CrossRef]
- 47. Certo, S.T.; Miller, T. Social Entrepreneurship: Key Issues and Concepts. Bus. Horiz. 2008, 51, 267–271. [CrossRef]
- 48. Santos, F.M. A Positive Theory of Social Entrepreneurship. J. Bus. Ethics 2012, 111, 335–351. [CrossRef]
- 49. Solomon, G.T.; Alabduljader, N.; Ramani, R.S. Knowledge Management and Social Entrepreneurship Education: Lessons Learned from an Exploratory Two-Country Study. *J. Knowl. Manag.* **2019**, *23*, 1984–2006. [CrossRef]
- 50. Shaw, E.; Carter, S. Social Entrepreneurship: Theoretical Antecedents and Empirical Analysis of Entrepreneurial Processes and Outcomes. *J. Small Bus. Enterp. Dev.* **2007**, *14*, 418–434. [CrossRef]
- 51. Popkova, E.G.; Sergi, B.S. Dataset Modelling of the Financial Risk Management of Social Entrepreneurship in Emerging Economies. *Risks* **2021**, *9*, 211. [CrossRef]
- 52. Teixeira, A.A.C. Mapping the (in) Visible College(s) in the Field of Entrepreneurship. Scientometrics 2011, 89, 1–36. [CrossRef]
- 53. Cao, A.; Shi, F.; Bai, B. A Comparative Review of Hospitality and Tourism Innovation Research in Academic and Trade Journals. *Int. J. Contemp. Hosp. Manag.* **2022**, *34*, 3790–3813. [CrossRef]
- 54. Xu, B.; Yu, H.; Li, L. The Impact of Entrepreneurship on Regional Economic Growth: A Perspective of Spatial Heterogeneity. *Entrep. Reg. Dev.* **2021**, *33*, 309–331. [CrossRef]
- 55. Huggins, R.; Thompson, P. Human Agency, Entrepreneurship and Regional Development: A Behavioural Perspective on Economic Evolution and Innovative Transformation. *Entrep. Reg. Dev.* **2020**, *32*, 573–589. [CrossRef]
- Müller, S. A Progress Review of Entrepreneurship and Regional Development: What Are the Remaining Gaps? Eur. Plan. Stud. 2016, 24, 1133–1158. [CrossRef]
- 57. Kachlami, H.; Yazdanfar, D.; Öhman, P. Regional Demand and Supply Factors of Social Entrepreneurship. *Int. J. Entrep. Behav. Res.* **2018**, 24, 714–733. [CrossRef]
- 58. Smith, B.R.; Stevens, C.E. Different Types of Social Entrepreneurship: The Role of Geography and Embeddedness on the Measurement and Scaling of Social Value. *Entrep. Reg. Dev.* **2010**, 22, 575–598. [CrossRef]
- 59. Abbasi, A.; Hossain, L.; Uddin, S.; Rasmussen, K.J.R. Evolutionary Dynamics of Scientific Collaboration Networks: Multi-Levels and Cross-Time Analysis. *Scientometrics* **2011**, *89*, 687–710. [CrossRef]
- 60. Badi, S.; Diamantidou, D. A Social Network Perspective of Building Information Modelling in Greek Construction Projects. *Archit. Eng. Des. Manag.* **2017**, *13*, 406–422. [CrossRef]
- 61. Zupic, I.; Cater, T. Bibliometric Methods in Management and Organization. Organ. Res. Methods 2015, 18, 429–472. [CrossRef]
- 62. Abbasi, A.; Altmann, J.; Hossain, L. Identifying the Effects of Co-Authorship Networks on the Performance of Scholars: A Correlation and Regression Analysis of Performance Measures and Social Network Analysis Measures. *J. Informetr.* **2011**, *5*, 594–607. [CrossRef]
- 63. Cobo, M.J.; López-Herrera, A.G.; Herrera-Viedma, E.; Herrera, F. Science Mapping Software Tools: Review, Analysis, and Cooperative Study among Tools. *J. Am. Soc. Inf. Sci. Technol.* **2011**, *62*, 1382–1402. [CrossRef]
- 64. Velden, T.; Haque, A.; Lagoze, C. A New Approach to Analyzing Patterns of Collaboration in Co-Authorship Networks: Mesoscopic Analysis and Interpretation. *Scientometrics* **2010**, *85*, 219–242. [CrossRef]
- 65. Van Eck, N.J.; Waltman, L. Software Survey: VOSviewer, a Computer Program for Bibliometric Mapping. *Scientometrics* **2010**, *84*, 523–538. [CrossRef]
- 66. Ali, F.; Park, E.; Kwon, J.; Chae, B. 30 Years of Contemporary Hospitality Management: Uncovering the Bibliometrics and Topical Trends. *Int. J. Contemp. Hosp. Manag.* **2019**, *31*, 2641–2665. [CrossRef]
- 67. Rodríguez-Soler, R.; Uribe-Toril, J.; De Pablo Valenciano, J. Worldwide Trends in the Scientific Production on Rural Depopulation, a Bibliometric Analysis Using Bibliometrix R-Tool. *Land Use Policy* **2020**, *97*, 104787. [CrossRef]
- 68. Aria, M.; Cuccurullo, C. Bibliometrix: An R-Tool for Comprehensive Science Mapping Analysis. *J. Informetr.* **2017**, *11*, 959–975. [CrossRef]
- 69. Hartvigsen, G. Using R to Build and Assess Network Models in Biology. Math. Model. Nat. Phenom. 2011, 6, 61–75. [CrossRef]
- 70. Adhikari, S.; Dabbs, B. Social Network Analysis in R: A Software Review. J. Educ. Behav. Stat. 2018, 43, 225–253. [CrossRef]
- 71. Wang, C.; Guo, F.; Wu, Q. The Influence of Academic Advisors on Academic Network of Physics Doctoral Students: Empirical Evidence Based on Scientometrics Analysis. *Scientometrics* **2021**, *126*, 4899–4925. [CrossRef]
- 72. Krnc, M.; Škrekovski, R. Group Centralization of Network Indices. Discrete Appl. Math. 2015, 186, 147–157. [CrossRef]

Sustainability **2023**, 15, 15873 22 of 22

73. Phang, C.W.; Zhang, C.; Sutanto, J. The Influence of User Interaction and Participation in Social Media on the Consumption Intention of Niche Products. *Inf. Manag.* **2013**, *50*, 661–672. [CrossRef]

- 74. Heirman, W.; Angelopoulos, S.; Wegge, D.; Vandebosch, H.; Eggermont, S.; Walrave, M. Cyberbullying-Entrenched or Cyberbully-Free Classrooms? A Class Network and Class Composition Approach. *J. Comput.-Mediat. Commun.* **2015**, *20*, 260–277. [CrossRef]
- 75. Sharma, A.; Kumar, V.; Yan, J.; Borah, S.B.; Adhikary, A. Understanding the Structural Characteristics of a Firm's Whole Buyer–Supplier Network and Its Impact on International Business Performance. *J. Int. Bus. Stud.* **2019**, *50*, 365–392. [CrossRef]
- 76. De Leeuw, E. Healthy Cities: Urban Social Entrepreneurship for Health. Health Promot. Int. 1999, 14, 261–270. [CrossRef]
- 77. Doh, S. Social Entrepreneurship and Regional Economic Development: The Case of Social Enterprise in South Korea. *Sustainability* **2020**, *12*, 8843. [CrossRef]
- 78. Al-Qudah, A.A.; Al-Okaily, M.; Alqudah, H. The Relationship between Social Entrepreneurship and Sustainable Development from Economic Growth Perspective: 15 'RCEP' Countries. *J. Sustain. Financ. Investig.* **2022**, *12*, 44–61. [CrossRef]
- 79. Szerb, L.; Lafuente, E.; Horváth, K.; Páger, B. The Relevance of Quantity and Quality Entrepreneurship for Regional Performance: The Moderating Role of the Entrepreneurial Ecosystem. *Reg. Stud.* **2019**, *53*, 1308–1320. [CrossRef]
- 80. Qian, H.; Jung, H. Solving the Knowledge Filter Puzzle: Absorptive Capacity, Entrepreneurship and Regional Development. *Small Bus. Econ.* **2017**, *48*, 99–114. [CrossRef]
- 81. Prashantham, S.; Eranova, M.; Couper, C. Globalization, Entrepreneurship and Paradox Thinking. *Asia Pac. J. Manag.* **2018**, 35, 1–9. [CrossRef]
- 82. Jafari-Sadeghi, V.; Nkongolo-Bakenda, J.-M.; Dana, L.-P.; Anderson, R.B.; Biancone, P.P. Home Country Institutional Context and Entrepreneurial Internationalization: The Significance of Human Capital Attributes. *J. Int. Entrep.* **2020**, *18*, 165–195. [CrossRef]
- 83. Nambisan, S.; Siegel, D.; Kenney, M. On Open Innovation, Platforms, and Entrepreneurship. *Strateg. Entrep. J.* **2018**, 12, 354–368. [CrossRef]
- 84. Hicks, D.; Wouters, P.; Waltman, L.; de Rijcke, S.; Rafols, I. Bibliometrics: The Leiden Manifesto for research metrics. *Nature* **2015**, 520, 429–431. [CrossRef]

**Disclaimer/Publisher's Note:** The statements, opinions and data contained in all publications are solely those of the individual author(s) and contributor(s) and not of MDPI and/or the editor(s). MDPI and/or the editor(s) disclaim responsibility for any injury to people or property resulting from any ideas, methods, instructions or products referred to in the content.