



Blaire M. Kleiman¹, Suzanne Koptur^{2,*} and Krishnaswamy Jayachandran³

- ¹ Department of Earth and Environment, Agroecology Program, Institute of Environment, International Center for Tropical Botany, Florida International University, 11200 SW 8th St, Miami, FL 33199, USA; bkleiman@fiu.edu
- ² Department of Biology, Plant Ecology Lab, Institute of Environment, International Center for Tropical Botany, Florida International University, 11200 SW 8th St, Miami, FL 33199, USA
- ³ Department of Earth and Environment, Agroecology Program, Institute of Environment,
- Florida International University, 11200 SW 8th St, Miami, FL 33199, USA; jayachan@fiu.edu Correspondence: kopturs@fiu.edu; Tel.: +1-305-984-0539

Simple Summary: There is an urgent pollinator decline crisis across the globe, with fewer pollinators and yet increasing agricultural reliance on them to produce food and fiber crops for growing populations. Habitat loss and chemical eradication of unwanted plants has limited the floral resources for pollinators, and in farms with only one crop, there are limited resources solely during the flowering season. Weeds, or unwanted vegetation, are often the only remaining floral resource for pollinators, yet they are compulsively removed using chemicals. This article examines how weedy floral resources affect pollinators in a mango farm, *Mangifera indica*, a pollinator-dependent crop in South Florida, and how fruit yield is affected by either leaving weeds or removing them.

Abstract: Agriculture is dependent on insect pollination, yet in areas of intensive production agriculture, there is often a decline in plant and insect diversity. As native habitats and plants are replaced, often only the weeds or unwanted vegetation persist. This study compared insect diversity on mango, *Mangifera indica*, a tropical fruit tree dependent on insect pollination, when weeds were present in cultivation versus when they were removed mechanically. The pollinating insects on both weeds and mango trees were examined as well as fruit set and yield in both the weed-free and weedy treatment in South Florida. There were significantly more pollinators and key pollinator families on the weedy mango trees, as well as significantly greater fruit yield in the weedy treatment compared to the weed-free treatment. Utilizing weeds, especially native species, as insectary plants can help ensure sufficient pollination of mango and increase biodiversity across crop monocropping systems.

Keywords: weeds; insects; mango; pollinators

1. Introduction

Cultivated crops are often subject to insect–plant interactions for high yield. There has been a growing interest in environmentally and ecologically sound agriculture using beneficial insects rather than pesticides to produce food and fiber without harmful chemicals in produce and the environment [1,2]. Ecological intensification is the use of biological regulation to manage agroecosystems at various scales [3]. Natural ecosystems can inspire cropping system designs [4], and these approaches may have greatest impact in high-input farming systems [5,6]. Ecological replacement, substituting biodiversity for synthetic inputs, can enhance ecosystem services with similar crop output [6]. The presence of non-crop plants in planted floral strips may be useful in this approach, as a recent meta-analysis has shown [7]. Weeds may also provide resources that attract and maintain populations of beneficial insects, such as pollinators. Weeds—wild plants growing where they are not wanted—are seen as detrimental to crop production in agriculture by pulling resources away from the crop. This lack of weeds diminishes beneficial insects through the loss of floral and prey resources [8]. The benefits of using insectary plants



Citation: Kleiman, B.M.; Koptur, S.; Jayachandran, K. Weeds Enhance Pollinator Diversity and Fruit Yield in Mango. *Insects* **2021**, *12*, 1114. https://doi.org/10.3390/ insects12121114

Academic Editors: Michelle T. Fountain and Ignazio Floris

Received: 1 November 2021 Accepted: 9 December 2021 Published: 13 December 2021

Publisher's Note: MDPI stays neutral with regard to jurisdictional claims in published maps and institutional affiliations.



Copyright: © 2021 by the authors. Licensee MDPI, Basel, Switzerland. This article is an open access article distributed under the terms and conditions of the Creative Commons Attribution (CC BY) license (https:// creativecommons.org/licenses/by/ 4.0/). in farms is well known [9,10]; however, using weeds as such in tropical fruit production dependent on pollination is relatively unexplored. Previous work has shown increased success of beneficial insects in the presence of weeds, as these insects use nectar or pollen during their adult life stage to increase life span and fecundity [11]. Pollinator populations may be bolstered in the presence of weeds, and some have been shown to be dependent on them [12,13]. This study examined how leaving, rather than removing, weeds in a mango farm affected pollinators and fruit set of this popular tropical fruit cultivated in southern Florida.

Pollinators are especially important in crops that require pollination by insects [14,15], such as mango, which is known to benefit from the presence of a diversity of weeds. Many tropical crops may be most susceptible to pollination failure from habitat loss [16,17]. Almost 35% of crops depend on pollinators globally, with pollination of at least 63 crops vulnerable to negative effects of agricultural intensification, which may reduce the diversity and abundance of pollinators [18]. The global annual economic value of insect pollination is upward of USD \$173 billion worldwide [19]. Pollination by bees and other animals increases the size, quality, and stability of yields for 70% of leading economically important crops around the world [16], including mango [20]. Because native species pollinate many of these crops effectively, conserving habitats for wild pollinators within agricultural landscapes can help promote pollination services for most of the world's crops [21].

There is a pollinator crisis in areas of intensive human land use and landscape simplification, including farmlands [22]. Insects have shown marked population declines over the past 30 years, with the average decline of terrestrial insect abundance at about 9% per decade [23]. Decline in pollinators is intertwined with habitat simplification through the expansion of monoculture practices [24] and increased applications of pesticides and fertilizers [25,26]. Pollinator abundance increases with flower abundance, vegetation height, and floral diversity [27]. The conservation of plant diversity safeguards native pollinator diversity as well as overall biodiversity and ecosystem services [28]. Mass flowering plants can act as "pollinator hogs", which can reduce the pollination success of adjacent co-flowering neighbors by drawing pollinators from these plants [29,30]. However, massflowering plants can also act as magnets, producing pollination "spillover effects" through increased pollinator movements to adjacent co-flowering taxa, potentially either increasing pollination [31] or impacting it through the transfer of mixed-species pollen [32]. The presence of flower diversity before and during crop flowering facilitates pollination of the hyperabundant crop flower resource [20,33]. For a pollinator-dependent crop, creation of flowering areas can be profitable, improving production within existing areas and reducing the need for agricultural expansion, contributing to the conservation of biodiversity within a region, and increasing the habitat and resources for insects within farms [34].

Weeds have the potential to increase biodiversity of native pollinators by providing alternative floral resources for beneficial insects and encouraging them to remain in an area between crop flowering events [14,35,36]. Pollinators can use weeds as alternative resources before, during, and after the bloom of a crop, and increase crop yields if given these resources [37]. Weeds are an essential pollen and nectar resource for insects because of their continuous flowering phenology and their high species richness, which contributes directly to the pollen diversity dietary needs of insects [28]. Pollinators are healthiest, with at least 15 flowering species providing a season-long food supply [38], and weeds can provide this floral diversity. Arable weeds have specific functional traits that make them tolerant to farmlands, such as soil disturbances and fertilization, making a large overlap in the weedy potential of non-weed species.

Effective insect pollination is essential for good fruit set and yield in mango (*Mangifera indica* L., Anacardiaceae) [39]. Mango flowers are unspecialized, enabling pollination by most insects that are critical for fruit yield [40]. Nectar production for the attraction of insects indicates entomophilous pollination, and mango does not show adaptations for wind pollination [41]. Managed pollinators are unsuitable [42] or insufficient when acting alone [20,43,44]; honeybees are generally not attracted to mango flowers [45,46], and hand

pollination is not economically viable [47]. Pollination is highly dependent on a diverse assemblage of flying visitors, which is strongly negatively affected by distance to natural habitat [46]. Small patches of native flora, planted in nonproductive margins of large mango orchards, enhance the abundance and diversity of mango flower visitors in South Africa, ameliorating the negative effects of isolation from natural habitat and pesticide use [34]. These increases were associated with significantly higher mango production, including the Keitt variety. Two co-flowering species can compete with or facilitate each other for flower visitors, although some studies suggest that facilitation is more likely between plants with unequal flower abundance [29] or that attractive species may facilitate less attractive species, as is the case with mango [20,33].

The insect orders Diptera, Hymenoptera, Lepidoptera, and Coleoptera are the most common insect visitors to mango flowers and carry mango pollen [39,41]. Most pollinators of mango belong to order Hymenoptera, but Diptera (flies) have been suggested as the dominant pollinators in Israel [39]. Dipteran species are good pollinators of more than 550 species of flowering plants, and the family Calliphoridae (blowflies) are the suspected main pollinators of mango in India [48]. Additionally, *Chrysomya, Lucilia,* and *Musca* sp. (Diptera) were reported as mango pollinators because of their visiting frequency and abundance [48]. Flower flies (Syrphidae) are also good pollinators of mango [49], as they transport pollen for long distances and reproduce rapidly [50]. The introduction of three pollinators—the honeybee, the bumblebee (*Bombus terrestris*), and the housefly—resulted in much higher yield of mango vs. caged pollinator-free trees [39]. Common blow flies may also serve as effective mango pollinators and are less likely than honeybees to abandon the mango orchard for more attractive blooms, in Israel as well as in the United States [39].

The aim of this study was to examine if weeds can increase biodiversity of pollinators and ultimately benefit Mango (*Mangifera indica*) crop cultivation. We asked the following questions:

- 1. How do the abundance and diversity of insect species (potential pollinators) differ on mango in the presence or absence of weeds?
- 2. What is the impact of weeds on mango fruit yield?

If weeds benefit mango trees, we anticipate a higher abundance and diversity of pollinating insects on the mango trees where weeds have been left to grow (weedy treatment) in comparison to mango trees that have been cleared of all weeds (weed-free treatment). Perhaps this enhanced pollinator abundance will increase fruit production.

2. Materials and Methods

2.1. Site Description

The field experiment was installed at a conventional mango farm (20 acres), variety "Keitt", within the major agricultural area of Homestead, Florida ($25^{\circ}29'42.9''$ N $80^{\circ}29'30''$ W). Trees were evenly spaced in 20×20 feet intervals. Distance between rows was approximately 20 feet. Two treatments were applied to the trees: weedy vs. weed-free. Three sections of 10 trees were assigned per treatment, with buffer rows and trees surrounding the treatments (Figure 1). For the weedy treatment, unadulterated weed growth was allowed between the trees, and weed species identified. All were in the same area of the site as per maintenance requirements of the farmer. For the weed-free treatment, weeds were removed around the crop, using a mower and string trimmer, a tool for cutting grasses, small weeds, and vegetation. All weed specimens within the weedy treatment were vouchered and identified.

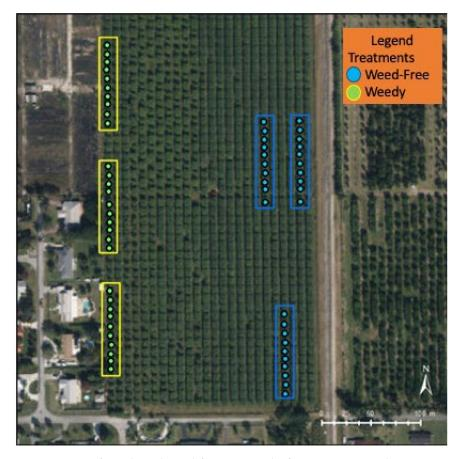


Figure 1. Map of weedy and weed-free trees on the farm in Homestead, FL, USA.

2.2. Farm Maintenance

The mango cultivation area of this farm is made up of 24 rows with 47 mature mango trees each and a mix of Tommy, Keitt, Kent, and Florida Red varieties. The weed treatment was placed in row 24 (Figure 1), with buffer trees separating the sections, due to restrictions in field maintenance of separating the treatment across multiple rows. The 3 weed-free sections were assigned to 10 trees each in rows 2, 4, and 6.

The management practices used at the study site are ecologically oriented and minimal for a large conventional farm compared to other mango farmers in the area, and no insecticides are used by the grower to allow balanced insect biological control of pests. Similarly, mango farmers in the United States are limited in what chemicals they can apply to trees compared to those in other countries; for example, the use of Topsin to treat mango malformation is outlawed in the US [51]. The major chemicals applied to the trees by the grower were fungicides to kill anthracnose, bacterial, and fungal pathogens. Before fruiting, micronutrients were added to all the trees as well as cow manure instead of synthetic fertilizers. Mowing occurred in the farm as needed (outside of the weedy treatment) with a sickle bar mower beneath the trees, rather than herbicidal eradication of weeds.

2.3. Field Data Collection

Observations and collections of insects were made from the mango trees in both treatments. Insects interacting with the crop *M. indica* were recorded and collected weekly for six months including the major 8-week blooming period of mango. Five-minute watches were made recording insect interactions, observing, and collecting specimens on each of the 30 mango trees in both treatments totaling 7500 min of observations across the 25 weeks. Timed focal point observations were conducted weekly before, during, and after the peak

mango flowering season (from November until May), similar to methods outlined in Carvalheiro et al. 2012 [34].

The timing of observations per treatment per day was changed for each data collection day by alternating the order each tree was visited, to have a breadth of observations across the day. Close focusing binoculars were used to observe specimens in the upper canopy of the mango trees if needed. In each watch period per tree, all insects and flower visitors were recorded and collected for identification. Each insect specimen was collected if novel or if sight identification was not possible. Additionally, specimens were collected if they displayed notable behavior such as pollinating flowers using an insect aspirator, collection bag, or net. Specimens collected from the field were immediately placed into a plastic bag that were kept cool and stored in a freezer (0 °C) until further identification. Voucher specimens were pinned or stored in ethanol in vials and are maintained in the authors' collection; they will eventually be deposited in the Florida State Collection of Arthropods. There were two flushes of inflorescences on the mango trees during this season, allowing insects to be collected from mango flowers from 12/05/2019-05/08/2020.

2.4. Statistical Analyses

Statistical analyses were performed with SPSS software. Descriptive information is presented to describe the variables of interest overall and by treatment. These include means, standard deviations, frequencies, and proportions. To compare means between treatments, a two-sample t test was used, and to compare proportion, chi-square test was used to see if the observed distribution of insects differed from the expected distribution. Statistical analyses of effect of treatment on insects compared between the weedy and no-weed treatment, as well as these effects on fruit yield, was performed using a general linear model by applying multivariate analysis of variance (MANOVA) with insect/fruit yield measures as the dependent variable (multiple Y's) as a function of treatment while adjusting for tree age. Multivariate tests such as Pillai's Trace, Wilk's Lamba, Hotelling's Trace, and Roy's Largest Root examined overall model significance, followed by further analyses using simplified F-test comparison adjusting for multiplicity. All differences or associations were considered significant at the alpha level of 0.05 after the adjustment for multiplicity where appropriate.

2.5. Fruit Yield

Fruit counts per tree were performed visually when nearly mature fruit were set on the tree as well as counted when harvested by the grower. Visual fruit yield counts were performed after bloom and all fruit had been pollinated and set (number of unripe fruits per tree, circa 6 weeks after the end of flowering ceased, as in Carvalheiro et al., 2012 [34]. For each visual count, two different observers' counts were averaged. A marker for the starting point of observation was placed on the ground, and an observer used a hand clicker counter and moved around the tree counting each individual mango fruit. Early fruit set is only an indication of pollination efficiency but may not be a good indicator of pollination quality and, hence, of final crop production and economic value [34]. Therefore, we also obtained information on final production as pounds of commercially suitable mangoes directly from the farmer. Fruit was harvested green for the Asian market early in the season in May and July. Harvest of mango is performed manually by pickers; therefore, a count was to be taken as each tree was picked.

3. Results

This was part of a larger study in which all insects associated with mango and weeds were collected. There were 3786 total records of flower visitors observed and/or collected during this study.

3.1. Flower Visitors of Mango

When comparing arthropod numbers on mango trees in both treatments, there was a significant effect of treatment (weeds) on the number of individual visitors to mango flowers (F = 31.109, df = 1, 57, p < 0.0001; Figure 2) determined by multivariate generalized linear model analysis, Table 1). There were significantly more insects feeding in mango flowers in the weedy treatment than the weed-free treatment (Table 1, F = 45.93, df = 1, 56, p < 0.0001).

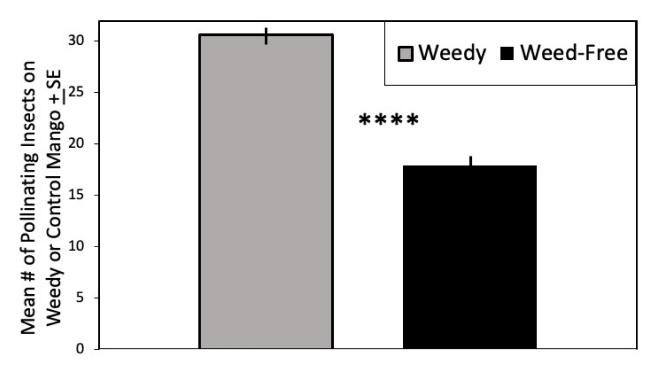


Figure 2. Mean Number of pollinating insects on mango by treatment \pm SE. Significant difference indicated above each table. **** $p \leq 0.0001$.

Table 1. Pollinators and fruit yield on mango trees growing with or without weeds. Significant differences as shown by GLM Multivariate ANOVA (MANOVA) have *p* values in bold.

Туре	Mean	Std Deviation	Ν	Std Error	F	Df	p Value
Pollinators					31.109	1,57	< 0.0001
Weedy	30.47	1.93	30	0.35			
Weed-Free	18.10	3.24	30	0.59			
Feeding in Flower					45.934	1,56	< 0.0001
Weedy	25.90	8.93	30	1.62			
Weed-Free	10.62	8.46	29	1.57			
Harvested Fruit					181.317	1,57	< 0.0001
Weedy	179.37	65.34	30	11.88			
Weed-Free	37.67	14.63	30	2.66			
Counted Fruit					89.344	1,57	< 0.0001
Weedy	236.14	99.84	30	18.15			
Weed-Free	47.52	37.96	30	6.90			

There were significantly more Hymenoptera on weedy mango trees (Table 2, F = 80.07, df = 56, p < 0.001) (Figure 3).

ORDER	Mean	Std Dev	Ν	Std Error	F	Df	р
DIPTERA					3.792	1, 56	0.057
Weedy	65.77	10.59	30	1.93			
Weed-Free	59.34	14.94	29	2.77			
HYMENOPTER	A				80.07	1,56	< 0.0001
Weedy	19.87	5.19	30	0.94			
Weed-Free	9.79	3.39	29	0.63			
LEPIDOPTERA					0.001	1, 56	0.970
Weedy	7.50	2.64	30	0.48			
Weed-Free	7.59	4.40	29	0.82			
COLEOPTERA					10.588	1,56	0.002
Weedy	2.47	1.31	30	0.24			
Weed-Free	0.55	0.83	29	0.15			
THYSANOPTER	RA				8.208	1, 56	0.006
Weedy	6.10	2.19	30	0.40			
Weed-Free	7.66	2.24	29	0.42			

Table 2. Insect orders on mango with or without weeds. Significant differences as shown by GLM Multivariate ANOVA (MANOVA) have *p* values in bold.





Figure 3. Honeybees (Apis mellifera) on Bidens alba, a common native weed in Florida.

Additionally, flies were abundant flower visitors, and there were (nearly significantly) more on weedy mango trees than weed-free ones (Table 2, F = 3.79, df = 1, 56, p = 0.057; Figure 4). There were significantly more thrips (Table 2, Thysanoptera F = 8.208, df = 1, 56, p = 0.06) on the weed-free mango trees than the weedy treatment trees. There was a significant difference in beetles (Coleoptera) F = 10.59, df = 1, 56, p = 0.002, with more feeding in the mango flowers with weeds present.



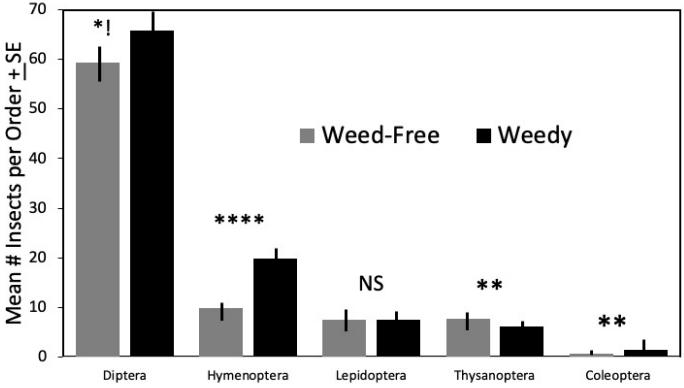


Figure 4. Mean number of insects observed in each order of potential pollinators on mango by treatment \pm SE. Significant difference indicated above each type: NS *p* > 0.05, ** *p* \leq 0.01, **** *p* \leq 0.0001. Diptera *!: *p* = 0.057.

There was no significant difference in the order Lepidoptera (butterflies, skippers, and moths) (Table 2), potential mango pollinator insects, between weedy and non-weedy mango trees [41]. There was, however, a significant difference in the family Lycaenidae, the second largest family of butterflies, including the hairstreaks and blue butterflies, which were significantly greater in number on mango when weeds were present, T = 2.18, df = 48, p = 0.031 (Table 3).

Table 3. Insect families on mango that show significant differences in numbers on mango trees growing with/withoutweeds in Homestead, Florida, USA.

ON MANGO:	Mean	Std Deviation	Ν	Std Error Mean	t	Df	p Value
Apidae					4.08	55	0.000
Weedy	4.17	2.12	30	0.39			
Weed-free	2.04	1.79	27	0.34			
Calliphoridae					2.03	53	0.048
Weedy	4.07	2.14	28	0.41			
Weed-free	3.00	1.75	27	0.34			
Chalcididae					2.61	29	0.003
Weedy	2.10	1.12	20	0.25			
Weed-free	1.18	0.41	11	0.12			
Chironomidae					-2.5	58	0.016
Weedy	4.53	1.65	30	0.30			
Weed-free	6.00	2.75	30	0.50			

ON MANGO:	Mean	Std Deviation	Ν	Std Error Mean	t	Df	p Value
Drosophilidae					-2.68	33	0.011
Weedy	1.28	0.58	18	0.14			
Weed-free	2.06	1.09	17	0.26			
Lycaenidae					2.18	48	0.031
Weedy	2.42	1.17	26	0.23			
Weed-free	1.83	0.64	24	0.13			
Muscidae					3.50	57	0.001
Weedy	8.27	3.81	30	0.70			
Weed-free	5.10	3.09	29	0.57			
Syrphidae					3.34	44	0.002
Weedy	6.78	2.93	27	0.56			
Weed-free	4.57	1.91	30	0.35			
Vespidae					2.2	18	0.041
Weedy	1.94	1.39	16	0.35			
Weed-free	1.13	0.35	8	0.13			

Table 3. Cont.

3.2. Families

Insect family observations were aggregated by individual mango trees from both treatments; the aggregates were compared between the two groups using a t test. Of the total 126 insect families observed on the weed-free and weedy mango trees, 10 families differed significantly on the mango trees when weeds were present or not (Table 3).

The representation of many mango pollinating insect families was significantly greater on mango trees with weeds present: Apidae (bees) T = 4.08, df = 55, p =< 0.001, Calliphoridae (blowflies, Figure 5a) T = 2.03, df = 53, p = 0.048, Muscidae (housefly) T = 3.5, DF = 57, p = 0.001, and Syrphidae (hoverfly) T = 3.34, df = 44. p = 0.002. Calliphoridae is especially an abundant and effective mango pollinator who preferred to visit the mango flowers in the weedy treatment. Flower visiting insects such as Vespidae (wasps), T = 2.2, df = 18, p = 0.041 and Chalcididae (parasitoid wasps), T = 2.61, df = 29, p = 0.003, were also present in greater numbers in the weedy treatment.



Figure 5. Flower visitors on mango blossoms. (a) Blow Fly (Calliphoridae). (b) Ants (Formicidae).

Other insect families had significantly greater numbers on the weed-free mango trees, such as Chironomidae (non-biting midges) T = -2.5, df = 58, p = 0.016 and Drosophilidae (fruit/vinegar/pomace fly) T = -2.68, df = 33, p = 0.011. While these insects were observed visiting flowers in small numbers, they do not serve as key mango pollinators. There was no significant difference in the number of ants (Formicidae: Hymenoptera, Figure 5b) between weedy or weed-free mango trees (F = 3.89, df = 1, 22, p = 0.19).

3.3. Fruit Yield

There were significantly greater counted (F = 181.317, df = 1, 57, p < 0.0001) and harvested (F = 89.344, df = 1,57, p < 0.0001) fruit from trees in the weedy treatment vs. those that were weed-free (Table 1). Age (D. Lyons, pers. comm.) of mango trees was considered as a covariate but was not significant. Fruit count visual surveys by the two observers were averaged per tree, and the harvested count (Figure 6) from the two harvest days added together per tree. There was substantially more fruit when weeds were present vs. the weed-free treatment. Both visual counts of fruit set and harvested counts were significantly higher in the weedy treatment (Figure 7). The mean number of harvested fruit per tree in the weedy treatment was 179 ± 65 versus 38 ± 15 in the weed-free treatment. The mean number of counted fruit in the weedy treatment was 236 ± 100 vs. 48 ± 38 in the weed-free treatment.



Figure 6. Mango "Keitt" harvest.

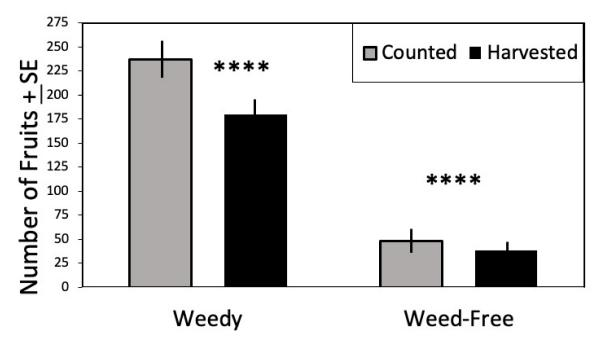


Figure 7. Mean number of mango fruit harvested or counted by treatment \pm SE. Significant difference indicated above each Treatment **** $p \leq 0.0001$.

3.4. Weed Species

Weed species for the weedy treatment were vouchered and identified. Seventy-five different species from 27 families were identified (Table 4). Of these species, 34 were native and 38 non-natives, of which six are classified as Category I invasive species and five are Category II. Invasive exotic plants are termed Cat I invasive (Cat I) when they are altering native plant communities by displacing native species, changing community structures or ecological functions, or hybridizing with natives with documented ecological damage

caused [52]. Cat II invasive exotics have increased in abundance or frequency but have not yet altered Florida plant communities to the extent shown by Cat I species. These species may become Cat I if ecological damage is demonstrated. Data from Florida Exotic Pest Plant Council (FLEPPC) and Atlas of Florida Plant Institute for Systematic Botany [52].

Family	Species	Common Name	Native/Invasive	
	Ruellia blechum	Green Shrimp Plant	Non-native Cat II	
Anacardiaceae	Ruellia ciliatiflora	Hairy Flower Wild Petunia	Non-native	
	Schinus terebinthifolia	Brazilian Pepper tree	Non-native Cat I	
Arecaceae	Not determined	Various indet. palms	Native & non-native	
	Bidens alba	Spanish Needles	Native	
	Conoclinium coelestinum	Blue Mistflower	Native	
Asteraceae	Emilia fosbergii	Florida Tasselflower	Non-native	
Isteraceae	Parthenium hysterophorus	Santa Maria Feverfew	Non-native	
	Conyza canadensis	Canadian Horseweed	Native	
	Ageratum houstonianum	Floss Flower	Non-native	
D	Lepidium virginicum	Virginia Pepperweed	Native	
Brassicaceae	Lepidium densiflorum	Common Pepperweed	Non-native	
Burseraceae	Bursera simaruba	Gumbo Limbo	Native	
Commelinaceae	Commelina diffusa	Climbing Day flower	Non-native	
	Ipomoea hederifolia	Scarlet Morning Glory	Native	
Convolvulaceae	Ipomoea indica	Blue Morning Glory	Native	
Cucurbitaceae	Melothria pendula	Creeping Cucumber	Native	
Cyperaceae	Cyperus croceus	Baldwin's Flatsedge	Native	
	Acalypha ostryifolia	Hophornbeam Copperleaf	Native	
	Acalypha setosa	Copperleaf	Non-native	
	Euphorbia heterophylla	Mexican Fireplant	Native	
Euphorbiaceae	Euphorbia hyssopifolia	Hyssop Spurge	Native	
	Acalypha arvensis	Field Copperleaf	Non-native	
	Poinsettia cyathophora	Wild Poinsettia	Native	
	Euphorbia hirta	Asthma Plant	Native	
	Rhynchosia minima	Least Snout-Bean	Native	
	Crotalaria incana	Shake-shake	Non-native	
	Leucaena leucocephala	White Lead tree	Non-native	
Fabaceae	Desmanthus virgatus	Wild Tantan	Non-native	
	Desmodium incanum	Creeping Beggarweed	Non-native	
	Macroptilium lathyroides	Phasey Bean	Non-native	
	Indigofera spicata	Creeping Indigo	Non-native	
Geraniaceae	Geranium carolinianum	Carolina Geranium	Native	
Lamiaceae	Salvia occidentalis	West Indian Sage	Native	
Malvaceae	Sida ulmifolia	Common Wire Weed	Native	
Moraceae	Ficus aurea	Strangler Fig	Native	
	Jasminum dichotomum	Gold Coast Jasmine	Non-native Cat I	
Oleaceae	Jasminum fluminense	Brazilian Jasmine	Non-native Cat I	
Oxalidaceae	Oxalis debilis	Wood Sorrel	Non-native	
Papaveraceae	Argemone mexicana	Mexican Prickly Poppy	Native	
i upuveruccuc	Fumaria officinalis	Common Fumitory	Non-native	

Table 4. Weed family and species in mango farm in Homestead, Florida, USA.

Family	Species	Common Name	Native/Invasive	
Phyllanthaceae	Phyllanthus amarus	Carry-me Seed	Non-native	
	Paspalum conjugatum	Hilo grass	Native	
	Urochloa maxima	Guinea grass	Non-native Cat II	
	Sporobolus jacquemontii	American Rat's Tail Grass	Non-native Cat I	
	Digitaria ciliaris	Southern Crabgrass	Native	
Decess	Melinis repens	Natal grass	Non-native Cat I	
Poaceae	Stenotaphrum secundatum	St. Augustine grass	Native	
	Sorghum halepense	Johnson grass	Non-native	
	Panicum maximun	Guinea grass	Non-native	
	<i>Cenchrus</i> sp.	Sandbur	Native	
	Neyraudia reynaudiana	Burma Reed	Non-native Cat I	
Psilotaceae	Psilotum nudum	Whisk Fern	Native	
	Spermacoce remota	Woodland False Buttonweed	Native	
	Spermacoce verticillata	shrubby false buttonweed	Non-native Cat II	
Rubiaceae	Richardia brasiliensis	Brazil Pusley	Non-native	
	Richardia scabra	Florida Pusley	Non-native	
	Richardia grandiflora	Large-flower Pusley	Non-native Cat II	
Sapindaceae	Cardiospermum corindum	Soapberry	Native	
Solanaceae	Solanum americanum	American Black Nightshade	Native	
	Pouzolzia zeylanica	Pouzolzia	Non-native	
Urticaceae	Laportea aestuans	West Indian Wood-nettle	Non-native	
	Pilea microphylla	Artillery plant	Native	
Verbenaceae	Lantana camara	Common Lantana	Non-native	
	Cissus verticillata	Possum Grape Vine	Native	
Vitaceae	Ampelopsis cordata	Heartleaf Peppervine	Native	
	Parthenocissus quinquefolia	Virginia Creeper	Non-native	
Zamiaceae	Zamia furfuracea	Cardboard Palm	Non-native	

Table 4. Cont.

4. Discussion

The overall results indicate the successful implementation of weeds as insectary plants to increase pollinators and fruit yield. This could be from the added floral diversity provided by weeds, enticing insects to visit nearby less attractive co-flowering taxa. The added diversity of 75 different weed species (many of which are native flowering herbaceous plants) increased the floral diversity for beneficial insects without negatively competing with the crop. Mango is one of the most widely cultivated tropical fruits worldwide and one of several drought-tolerant plants with minimal nutrition supplementation needs [53]. Its deep taproot and added fruit yield with maturity of the tree allow reduced negative impacts from intercropped herbaceous vegetation, and reliance on pollination means net gains from added floral diversity of weeds and pollinating insects.

Hymenoptera preference of weedy mango flowers indicates that although bees (Apidae) tend to not be attracted to mango [46], if attracted to forage within mango fields, their activity can spill over and contribute to mango pollination. Added habitat diversity, nesting materials, and floral resources with weeds can create favorable habitats for hymenopterans. Diptera abundance and preference of mango flowers, as well as pollen carrying capacity, make them valuable pollinators of mango. Adding resources and diversity through weeds can be an effective strategy to bolster their populations, and in turn fruit yield. Flower strips have been shown to be effective in increasing pollination of crops but not hedgerows [7]. An important difference between the two may be the distance from the crop plants, and weeds below the mango trees can attract beneficial insects in close proximity.

Thrips are a threat to the production of mango, as mango flower thrips feed on petals, anthers, pollen, and floral nectaries, resulting in discoloration, malformation, weakening

of the inflorescence, and reduction of fruit set [54,55]. Thrips also can cause "bronzing" of the fruit surface and can make fruit unsuitable for fresh marketing [56]. Flower thrips have a broad range of hosts, including weeds that provide refuge between mango flowering seasons. Thrips may also act as pollinators, however, and are considered as "pure pollinators" because unlike bees and butterflies, they carry pollen grains of only one plant species [57]. There is evidence of pollen carried by both adult and immature thrips in mango inflorescences and possible synchrony in the population dynamics of these species with mango flowering, and there is possible pollination potential of these species with *Frankliniella gardeniae* reported as a mango visitor [58].

Previous research states that weeds act as a reservoir of thrips, enhancing populations in farms [55]. However, our results indicate the contrary: there are fewer thrips on the weedy mango trees, potentially indicating that the presence of weeds can act as a trap plant, pulling thrips away from the mango trees and inflorescences when they bloom (Table 2). This interaction could also account for the significantly higher fruit yield in the weed treatment, as there were less flower thrips causing damage and reducing fruit set. Further research on mango-thrip synchronicities and weed-mediated interactions should be performed to elucidate their effects on crop production.

There were significantly more beetles (Coleoptera) feeding in the mango flowers with weeds present. Many beetles are herbivores but may also visit flower parts and transport pollen. Beetles are a dominant group of potential visitors and pollinators of more open, unspecialized flowers, such as mango flowers [40]. Cantharidae beetles have been reported to be active on mango blooms in both Israel and Costa Rica [59]. The beetles most frequently recorded in mango flowers in this study were the flower beetles (Scarabidae, *Cetoniinae*) and ladybird beetles (Coccinellidae). The mango flower beetle can be a pest of mango and avocado in South Florida, where large numbers of the beetles destroy the flowers and reduce the number of fruits produced [60]. Their numbers were small (only observed eleven times), and they were observed feeding in mango flowers only for a short period during March. Further investigation into beetles as potential mango pollinators, and their association with weedy flowers, is warranted.

Vespidae (wasps) and Chalcididae (parasitoid wasps) were present in greater numbers in the weedy treatment. These insects have high energy needs and feed in flowers for key resources such as nectar and pollen. Wasp pollination has been observed in Vespidae that act as pollen vectors and both generalist and specialist pollinators, even surpassing bees as pollinators in some cases [61]. Predatory and parasitoid wasps are valuable natural enemies that control insect pest populations and are especially important in agricultural systems. The increased presence of wasps in the weedy treatment, where more floral and prey resources were available, adds both types of ecosystem services to mango cultivation.

There was no significant difference in the number of ants (Formicidae: Hymenoptera) between weedy or weed-free mango trees. Ants have been found to be important in pollination of mango [45,62] and have been found to contribute to 50% of the early fruit set and are not influenced by distance to natural habitat [34]. Ants, however, are not mobile and are more likely to contribute to self rather than to cross-pollination, potentially leading to fruit abortion. We observed no difference in ants on mango trees or in mango flowers between treatments, suggesting that they are not affected by added floral and alternative resources provided by weeds.

Additionally, elimination of herbicide applications in the weedy treatment can reduce a farmer's production costs, chemical use in the adjacent suburban neighborhood, and potential runoff and negative effects of chemicals on surrounding ecosystems. It also leads to a substantial gain in fruit yield in the weed treatment. Each Keitt fruit weighs on average 1.5–2.0 lbs (D. Lyons, pers. comm.). The average current price of a pound of Keitt mango across a spread of outlets, after deducting all marketing and packaging costs, is USD 0.143/lb [34]. As tree density was 30 trees in the weed treatment and implementation of weeds as insectary plants has no costs, it led to a gain of USD 908–1210 for all 30 trees, notwithstanding added gains from elimination of herbicidal applications. As farmers

14 of 18

sell their product per pound and not per mango, weight is a good indicator of economic profit. Because production cost is mainly determined per hectare and is not influenced by volume of crop to be harvested, all increases in volume will have a positive impact on the economics of the crop [34].

However, given the constraints and application of the weed treatment in this experiment within one row of mangos and not spread across the farm, potential confounding abiotic factors such as sunlight/adjacent landscapes could have also impacted fruit yield. Further studies should clarify how field and surrounding weedy vegetation affects insect biodiversity and mango fruit yield, as well as soil abiotic and biotic functions and nutrition. Using other sources of insectary plants, such as sweet alyssum [9], or native herbs such as the Bahama Senna [63] could be an alternative for farmers to garner beneficial insects in South Florida. Additionally, farms in this area are surrounded by an increasingly urbanized landscape, and the relationship among urbanization, pollinator resource distribution, pollinator abundance, and pollination service provision are uncertain [64]. Further, pollen supplementation experiments comparing cross- and self-pollination would help clarify the importance of cross-pollination in mango and the role of insect movement in fruit yield.

Anecdotally, we also observed more small mammals and snakes in the weed treatment compared to the rest of the farm, as well as flies feeding on carrion (the bodies of deceased rodents). As pollinators require distinct and diverse resources throughout their life cycle, including larval habitat and adult food resources, the presence of rat carrion has been found to facilitate pollination services to plants by bolstering the pollinator community across an urban gradient. Rat carrion has been found to increase pollinator abundance more than two-fold, and plants received 11.2% greater pollination service across landscapes and higher viable seed set, especially in densely urban landscapes [64]. Mutualistic species with complex life histories can provide conduits between various levels of ecosystem processes. As blowflies/carrion flies (Calliphoridae) are one of the best pollinators of mango, weedy habitats can potentially serve dual purposes in supplying adult needs for floral resources as well as their larval needs for carrion by supporting small animal populations. Blow flies can be used as effective mango pollinators along with other flies and bees and, at the farm level, are pollinators that are cheap and easy to rear [65]

5. Conclusions

In summary, we found that weeds increase the diversity of pollinating insects on mango flowers, and mangos with weeds growing below produced more fruit than those without weeds. Weeds can provide ground cover that can support insect natural enemies [66,67], pollinators [35,68,69], birds [70], and increase biodiversity at the field and landscape level [71–73]. Conserving the biodiversity of plants and insects needs more focus now than ever, with increasing threats to farms, especially monocultures, in the face of climate change [74]. More biodiverse farms, hosting varied plants and insects, are more resilient and less vulnerable to stressors [74]. Using naturally occurring weeds, which have the potential to act as insectary plants when growing companion plants is not possible (and increasingly more difficult in changing climates), can play an important role in adding to the variety of diets for beneficial insects, aiding in the conservation of plants, and their plant-pollinator networks. Plant-feeding insects are an important cause of crop yield losses worldwide [75–77], and these losses are predicted to increase in response to climate change [78,79]. Weeds, therefore, can provide resources to maintain balanced insect-ecological dynamics, and allow for less chemical use of pesticides and herbicides, and more environmentally sound agriculture in South Florida and other parts of the world.

Overall, the use of weeds in increasing beneficial insects has shown promise [12,80,81]. However, a caveat to their use in agriculture is how to handle invasive weedy species. Selectively removing the noxious FLEPPC Category I invasive plants is recommended to slow their spread in South Florida (a major problem) and allow native flowering weeds to take over [52]. While increasing plant diversity and resources to increase pollination may not always prove a success, studies on specific crops, regions, and weed species can allow

us to learn how these variables affect plant–insect ecological dynamics. Furthermore, with increased pollination and crop yield, economic valuation can allow us to gain insight on the feasibility of implementing this practice in agriculture.

This research has shown that studies are needed to understand not only the behavior of insects in floristically diverse vs. depauperate landscapes, but also how anthropogenic manipulation can affect ecological interactions among crops and pollinators. In attempting to increase pollinators by promoting the presence of weeds, it is inevitable that interactions between weeds and other species will occur, and should be investigated in various crops, as well as monitored in adjacent natural systems. The best management practices moving forward are to quantify the economic ramifications accompanying the increased habitat complexity provided by weeds, and in cases where there are benefits to this approach, to take advantage of the free services they may provide.

Author Contributions: Conceptualization and design, B.M.K., S.K. and K.J.; fieldwork, B.M.K.; methodology, B.M.K. and S.K.; software, B.M.K. and S.K.; validation, B.M.K., S.K. and K.J.; formal analysis, B.M.K. and S.K.; investigation, B.M.K., S.K. and K.J.; resources, B.M.K. and K.J.; data curation, B.M.K. and S.K.; writing—original draft preparation, B.M.K.; writing—review and editing, B.M.K., S.K. and K.J.; visualization, B.M.K. and S.K.; supervision, S.K. and K.J.; project administration, K.J. and S.K.; funding acquisition, B.M.K. and K.J. All authors have read and agreed to the published version of the manuscript.

Funding: This research was funded by USDA-NIFA-HSI, grant number 2015-38422-24075. B.K. also received scholarships and grants from the Torrey Botanical Society, Sigma Xi Society, Kelly Foundation for Tropical Botany, UF IFAS Mango Forum, National Garden Club of America, Florida Federation of Garden Clubs, Deep South Garden Clubs, and the CKE Horticulture award from Garden Club of America.

Institutional Review Board Statement: Not applicable.

Data Availability Statement: Data to be deposited in the FIU Research Data Portal, a publicly accessible repository: https://doi.org/10.34703/gzx1-9v95/SWGODJ.

Acknowledgments: We thank Cara Rockwell for assistance in planning, design, and analysis, Zoran Bursac for data analysis, and Nisrine Toury for field data acquisition and lab work. Thanks to Andrea Salas Primoli for her assistance with conception and design, Daniel Lyons and family for hosting this study on their family farm, and to the family of B.M.K. for assistance with field maintenance.

Conflicts of Interest: The authors declare no conflict of interest. The funders had no role in the design of the study; in the collection, analyses, or interpretation of data; in the writing of the manuscript, or in the decision to publish the results.

References

- 1. Blaauw, B.R.; Isaacs, R. Larger patches of diverse floral resources increase insect pollinator density, diversity, and their pollination of native wildflowers. *Basic Appl. Ecol.* 2014, 15, 701–711. [CrossRef]
- 2. Redhead, J.W.; Powney, G.D.; Woodcock, B.A.; Pywell, R.F. Effects of future agricultural change scenarios on beneficial insects. *J. Environ. Manag.* **2020**, *265*, 110550. [CrossRef] [PubMed]
- 3. Doré, T.; Makowski, D.; Malézieux, E.; Munier-Jolain, N.; Tchamitchian, M.; Tittonell, P. Facing up to the paradigm of ecological intensification in agronomy: Revisiting methods, concepts and knowledge. *Eur. J. Agron.* **2011**, *34*, 197–210. [CrossRef]
- 4. Ewel, J.J. Natural systems as models for the design of sustainable systems of land use. Agrofor. Syst. 1999, 45, 1–21. [CrossRef]
- Kovács-Hostyánszki, A.; Espíndola, A.; Vanbergen, A.J.; Settele, J.; Kremen, C.; Dicks, L.V.; Irwin, R. Ecological intensification to mitigate impacts of conventional intensive land use on pollinators and pollination. *Ecol. Lett.* 2017, 20, 673–689. [CrossRef] [PubMed]
- Kleijn, D.; Bommarco, R.; Fijen, T.P.M.; Garibaldi, L.A.; Potts, S.G.; van der Putten, W.H. Ecological Intensification: Bridging the Gap between Science and Practice. *Trends Ecol. Evol.* 2019, 34, 154–166. [CrossRef]
- Albrecht, M.; Kleijn, D.; Williams, N.M.; Tschumi, M.; Blaauw, B.R.; Bommarco, R.; Campbell, A.J.; Dainese, M.; Drummond, F.A.; Entling, M.H.; et al. The effectiveness of flower strips and hedgerows on pest control, pollination services and crop yield: A quantitative synthesis. *Ecol. Lett.* 2020, 23, 1488–1498. [CrossRef]
- 8. Altieri, M.A.; Nicholls, C.I. Biodiversity and Pest Management in Agroecosystems; CRC Press: Boca Raton, FL, USA, 2018.
- Hogg, B.N.; Bugg, R.L.; Daane, K.M. Attractiveness of common insectary and harvestable floral resources to beneficial insects. *Biol. Control.* 2011, 56, 76–84. [CrossRef]

- 10. Colley, M.R.; Luna, J.M. Relative Attractiveness of Potential Beneficial Insectary Plants to Aphidophagous Hoverflies (Diptera: Syrphidae). *Environ. Èntomol.* 2000, 29, 1054–1059. [CrossRef]
- Norris, R.F.; Kogan, M. Interactions between weeds, arthropod pests, and their natural enemies in managed ecosystems. *Weed Sci.* 2000, 48, 94–158. [CrossRef]
- 12. Kremen, C.; Williams, N.M.; Thorp, R.W. Crop pollination from native bees at risk from agricultural intensification. *Proc. Natl. Acad. Sci. USA* **2002**, *99*, 16812–16816. [CrossRef]
- 13. Kleiman, B.; Koptur, S.; Jayachandran, K. Beneficial Interactions of Weeds and Pollinators to Improve Crop Production. *J. Res. Weed Sci.* 2021, *4*, 151–164.
- 14. Melin, A.; Rouget, M.; Colville, J.F.; Midgley, J.J.; Donaldson, J.S. Assessing the role of dispersed floral resources for managed bees in providing supporting ecosystem services for crop pollination. *PeerJ* **2018**, *6*, e5654. [CrossRef] [PubMed]
- 15. Levin, D.A.; Anderson, W.W. Competition for Pollinators between Simultaneously Flowering Species. *Am. Nat.* **1970**, *104*, 455–467. [CrossRef]
- Ricketts, T.H.; Regetz, J.; Steffan-Dewenter, I.; Cunningham, S.A.; Kremen, C.; Bogdanski, A.; Gemmill-Herren, B.; Greenleaf, S.S.; Klein, A.M.; Mayfield, M.M.; et al. Landscape effects on crop pollination services: Are there general patterns? *Ecol. Lett.* 2008, 11, 499–515. [CrossRef]
- Priess, J.A.; Mimler, M.; Klein, A.-M.; Schwarze, S.; Tscharntke, T.; Steffan-Dewenter, I. Linking deforestation scenarios to pollination services and economic returns in coffee agroforestry systems. *Ecol. Appl.* 2007, 17, 407–417. [CrossRef] [PubMed]
- Klein, A.-M.; Vaissière, B.E.; Cane, J.H.; Steffan-Dewenter, I.; Cunningham, S.A.; Kremen, C.; Tscharntke, T. Importance of pollinators in changing landscapes for world crops. *Proc. R. Soc. B Biol. Sci.* 2007, 274, 303–313. [CrossRef]
- Potts, S.G.; Biesmeijer, J.C.; Kremen, C.; Neumann, P.; Schweiger, O.; Kunin, W.E. Global pollinator declines: Trends, impacts and drivers. *Trends Ecol. Evol.* 2010, 25, 345–353. [CrossRef]
- 20. Carvalheiro, L.G.; Veldtman, R.; Shenkute, A.G.; Tesfay, G.B.; Pirk, C.W.W.; Donaldson, J.S.; Nicolson, S.W. Natural and within-farmland biodiversity enhances crop productivity. *Ecol. Lett.* **2011**, *14*, 251–259. [CrossRef]
- Garibaldi, L.A.; Steffan-Dewenter, I.; Winfree, R.; Aizen, M.A.; Bommarco, R.; Cunningham, S.A.; Kremen, C.; Carvalheiro, L.G.; Harder, L.D.; Afik, O.; et al. Wild Pollinators Enhance Fruit Set of Crops Regardless of Honey Bee Abundance. *Science* 2013, 339, 1608–1611. [CrossRef] [PubMed]
- Dainese, M.; Martin, E.A.; Aizen, M.A.; Albrecht, M.; Bartomeus, I.; Bommarco, R.; Carvalheiro, L.G.; Chaplin-Kramer, R.; Gagic, V.; Garibaldi, L.A.; et al. A global synthesis reveals biodiversity-mediated benefits for crop production. *Sci. Adv.* 2019, *5*, eaax0121. [CrossRef] [PubMed]
- 23. Van Klink, R.; Bowler, D.E.; Gongalsky, K.B.; Swengel, A.B.; Gentile, A.; Chase, J.M. Meta-analysis reveals declines in terrestrial but increases in freshwater insect abundances. *Science* **2020**, *368*, 417–420. [CrossRef] [PubMed]
- 24. Steffan-Dewenter, I.; Potts, S.G.; Packer, L. Pollinator diversity and crop pollination services are at risk. *Trends Ecol. Evol.* **2005**, *20*, 651–652. [CrossRef] [PubMed]
- 25. Nicholls, C.I.; Altieri, M.A. Plant biodiversity enhances bees and other insect pollinators in agroecosystems. A review. *Agron. Sustain. Dev.* **2013**, *33*, 257–274. [CrossRef]
- 26. Vogel, G. Where have all the insects gone? Science 2017, 356, 576–579. [CrossRef]
- 27. Morrison, J.; Izquierdo, J.; Plaza, E.H.; González-Andújar, J.L. The role of field margins in supporting wild bees in Mediterranean cereal agroecosystems: Which biotic and abiotic factors are important? *Agric. Ecosyst. Environ.* **2017**, 247, 216–224. [CrossRef]
- 28. Requier, F.; Odoux, J.-F.; Tamic, T.; Moreau, N.; Henry, M.; Decourtye, A.; Bretagnolle, V. Honey bee diet in intensive farmland habitats reveals an unexpectedly high flower richness and a major role of weeds. *Ecol. Appl.* **2015**, *25*, 881–890. [CrossRef]
- 29. Ghazoul, J. Floral diversity and the facilitation of pollination. J. Ecol. 2006, 94, 295–304. [CrossRef]
- 30. Koptur, S.; Barrios, B. Are flowering palms "Pollinator Hogs"? A field experiment in pine rocklands of southern Florida. *Nat. Areas J.* **2020**, *40*, 142–149. [CrossRef]
- Thomson, J.D. Effects of Stand Composition on Insect Visitation in Two-Species Mixtures of Hieracium. Am. Midl. Nat. 1978, 100, 431–440. [CrossRef]
- 32. Gilpin, A.-M.; Denham, A.J.; Ayre, D.J. Do mass flowering agricultural species affect the pollination of Australian native plants through localised depletion of pollinators or pollinator spillover effects? *Agric. Ecosyst. Environ.* **2019**, 277, 83–94. [CrossRef]
- 33. Winfree, R.; Williams, N.M.; Gaines, H.; Ascher, J.S.; Kremen, C. Wild bee pollinators provide the majority of crop visitation across land-use gradients in New Jersey and Pennsylvania, USA. J. Appl. Ecol. 2008, 45, 793–802. [CrossRef]
- 34. Carvalheiro, L.G.; Seymour, C.L.; Nicolson, S.W.; Veldtman, R.; Clough, Y. Creating patches of native flowers facilitates crop pollination in large agricultural fields: Mango as a case study. *J. Appl. Ecol.* **2012**, *49*, 1373–1383. [CrossRef]
- 35. Bretagnolle, V.; Gaba, S. Weeds for bees? A review. Agron. Sustain. Dev. 2015, 35, 891–909. [CrossRef]

36. Lowenstein, D.M.; Matteson, K.C.; Minor, E.S. Evaluating the dependence of urban pollinators on ornamental, non-native, and 'weedy' floral resources. *Urban Ecosyst.* **2019**, *22*, 293–302. [CrossRef]

- 37. Kearns, C.; Inouye, D. Pollinators, Flowering Plants, and Conservation Biology. *Bioscience* 1997, 47, 297–307. [CrossRef]
- 38. Willmer, P. Pollination and Floral Ecology; Princeton University Press: Princeton, NJ, USA, 2011.
- 39. Dag, A.; Gazit, S. Mango pollinators in Israel. J. Appl. Hortic. 2000, 2, 39–43. [CrossRef]
- 40. Heard, T.A. The role of stingless bees in crop pollination. Annu. Rev. Entomol. 1999, 44, 183–206. [CrossRef]

- 41. Kumar, S.; Joshi, P.C.; Nath, P.; Singh, V.K.; Mansotra, D.K. Role of Insects in Pollination of Mango Trees. *Int. Res. J. Biol. Sci.* 2016, 5, 64.
- Kevan, P.G. Pollinators as bioindicators of the state of the environment: Species, activity and diversity. *Agric. Ecosyst. Environ.* 1999, 74, 373–393. [CrossRef]
- 43. Greenleaf, S.S.; Kremen, C. Wild bee species increase tomato production and respond differently to surrounding land use in Northern California. *Biol. Conserv.* 2006, 133, 81–87. [CrossRef]
- 44. Breeze, T.D.; Bailey, A.P.; Balcombe, K.G.; Potts, S.G. Pollination services in the UK: How important are honeybees? *Agric. Ecosyst. Environ.* **2011**, *142*, 137–143. [CrossRef]
- 45. Free, J.B.; Williams, I.H. Insect pollination of *Anacardium occidentale L., Mangifera indica L., Blighia sapida* Koenig and *Persea americana* Mill. *Trop. Agric.* **1976**, *53*, 125–139.
- 46. Carvalheiro, L.G.; Seymour, C.L.; Veldtman, R.; Nicolson, S.W. Pollination services decline with distance from natural habitat even in biodiversity-rich areas. *J. Appl. Ecol.* **2010**, *47*, 810–820. [CrossRef]
- 47. Allsopp, M.H.; De Lange, W.J.; Veldtman, R. Valuing Insect Pollination Services with Cost of Replacement. *PLoS ONE* 2008, 3, e3128. [CrossRef] [PubMed]
- 48. Bhatia, R.; Gupta, D.; Chandel, J.S.; Sharma, N.K. Relative abundance of insect visitors on flowers of major subtropical fruits in Himachal Pradesh and their effect on fruit set. *Indian J. Agric. Sci.* **1995**, *65*, 907–912.
- 49. Evenhuis, N.L.; Pape, T.; Pont, A.C.; Thompson, F.C. *Biosystematic Database of World Diptera, Version 10.5*; The Catalogue of Life Partnership: Leiden, The Netherlands, 2008.
- 50. Ssymank, A. Vegetation and flower-visiting insects in cultivated landscapes. Bonn Bad Godesb. 2001, 64, 513.
- 51. Muhammad, F.; Ibrahim, M.; Pervez, M.A. Effect of fungicides on mango malformation. *Pak. J. Biol. Sci.* **1999**, *2*, 772–773.
- 52. Florida Exotic Pest Plant Council. List of Invasive Plant Species. Available online: www.fleppc.org (accessed on 12 December 2021).
- Lipan, L.; Carbonell-Pedro, A.; Rodríguez, B.C.; Durán-Zuazo, V.H.; Tarifa, D.F.; García-Tejero, I.F.; Ruiz, B.G.; Tavira, S.C.; Muelas, R.; Sendra, E.; et al. Can Sustained Deficit Irrigation Save Water and Meet the Quality Characteristics of Mango? *Agriculture* 2021, 11, 448. [CrossRef]
- 54. Peña, J.E.; Sharp, J.L.; Wysoki, M. Tropical Fruit Pests and Pollinators Biology, Economic Importance, Natural Enemies, and Control; CABI Pub: Wallingford, UK, 2002.
- 55. AliAkbarpour, H.; Rawi, C.S.M. The Species Composition of Thrips (Insecta: Thysanoptera) Inhabiting Mango Orchards in Pulau Pinang, Malaysia. *Trop. Life Sci. Res.* 2012, 23, 45–61.
- 56. Nault, B.A.; Speese, J., III; Jolly, D.; Groves, R.L. Seasonal patterns of adult thrips dispersal and implications for management in eastern Virginia tomato fields. *Crop. Prot.* 2003, 22, 505–512. [CrossRef]
- 57. Ananthakrishnan, T.N. The role of thrips in pollination. Curr. Sci. 1993, 65, 262–264.
- 58. Retana-Salazar, A.; Rodríguez-Arrieta, A. Potential species of thrips (Insecta: Thysanoptera: Thripidae) in the pollination of mango (*Mangifera indica* L.) in Costa Rica. *Cadiz J. Entomol.* **2015**, *6*, 103–112.
- 59. Jiron, L.F.; Hedström, I. Occurrence of Fruit Flies of the Genera Anastrepha and Ceratitis (Diptera: Tephritidae), and Their Host Plant Availability in Costa Rica. *Fla. Èntomol.* **1988**, *71*, 62–73. [CrossRef]
- 60. Euphoria Sepulcralis (Fabricius) (Insecta: Coleoptera: Scarabaeidae). Available online: https://entnemdept.ufl.edu/creatures/ orn/beetles/euphoria_sepulcralis.htm (accessed on 12 December 2021).
- 61. Suhs, R.B.; Somavilla, A.; Köhler, A.; Putzke, J. Vespids (Hymenoptera, Vespidae) pollen vectors of *Schinus terebinthifolius* Raddi (Anacardiaceae), Santa Cruz do Sul, RS, Brazil. *Braz. J. Biosci.* 2009, 7, 138–143.
- 62. Anderson, D.L.; Sedgley, M.; Short, J.R.T.; Allwood, A.J. Insect pollination of mango in northern Australia. *Aust. J. Agric. Res.* **1982**, *33*, 541–548. [CrossRef]
- 63. Salas, A. Effects of Host-Plant Density on Herbivores and Their Parasitoids: A Field Experiment with a Native Perennial Legume. Master's Thesis, Florida International University, Miami, FL, USA, 2016.
- 64. Cusser, S.; Pechal, J.L.; Haddad, N.M. Carrion increases pollination service across an urban gradient. *Urban Ecosyst.* **2021**, *24*, 243–250. [CrossRef]
- 65. Saeed, S.; Naqqash, M.N.; Jaleel, W.; Saeed, Q.; Ghouri, F. The effect of blow flies (Diptera: Calliphoridae) on the size and weight of mangos (*Mangifera indica* L.). *PeerJ* **2016**, *4*, e2076. [CrossRef]
- 66. Diehl, E.; Wolters, V.; Birkhofer, K. Arable weeds in organically managed wheat fields foster carabid beetles by resource- and structure-mediated effects. *Arthropod Plant Interact.* **2012**, *6*, 75–82. [CrossRef]
- 67. Kleiman, B.; Primoli, A.; Koptur, S.; Jayachandran, K. Weeds, pollinators, and parasitoids—Using weeds for insect manipulation in agriculture. *J. Res. Weed Sci.* 2020, *3*, 382–390.
- 68. Gibson, R.H.; Nelson, I.L.; Hopkins, G.W.; Hamlett, B.J.; Memmott, J. Pollinator webs, plant communities and the conservation of rare plants: Arable weeds as a case study. *J. Appl. Ecol.* **2006**, *43*, 246–257. [CrossRef]
- Blaix, C.; Moonen, A.C.; Dostatny, D.F.; Izquierdo, J.; Le Corff, J.; Morrison, J.; Von Redwitz, C.; Schumacher, M.; Westerman, P.R.; Rew, L. Quantification of regulating ecosystem services provided by weeds in annual cropping systems using a systematic map approach. Weed Res. 2018, 58, 151–164. [CrossRef]
- Thomas, S.R.; Goulson, D.; Holland, J.M. Resource provision for farmland gamebirds: The value of beetle banks. *Ann. Appl. Biol.* 2001, 139, 111–118. [CrossRef]

- Marshall, E.J.P.; Brown, V.K.; Boatman, N.D.; Lutman, P.J.W.; Squire, G.R.; Ward, L.K. The role of weeds in supporting biological diversity within crop fields. *Weed Res.* 2003, 43, 77–89. [CrossRef]
- 72. Franke, A.C.; Lotz, L.A.P.; VAN DER Burg, W.J.; VAN Overbeek, L. The role of arable weed seeds for agroecosystem functioning. *Weed Res.* **2009**, *49*, 131–141. [CrossRef]
- Storkey, J.; Holland, J.M.; Henderson, I.G.; Lutman, P.J.W.; Orson, J.; Baverstock, J.; Pell, J.K. Balancing Food Production and Biodiversity Conservation in Arable Landscapes: Lessons from the Farm4Bio Experiment. *Outlooks Pest Manag.* 2014, 25, 252–256. [CrossRef]
- 74. Altieri, M.A.; Nicholls, C.I.; Henao, A.; Lana, M.A. Agroecology and the design of climate change-resilient farming systems. *Agron. Sustain. Dev.* **2015**, *35*, 869–890. [CrossRef]
- 75. Oerke, E.-C. Crop losses to pests. J. Agric. Sci. 2006, 144, 31-43. [CrossRef]
- Dhaliwal, G.S.; Jindal, V.; Mohindru, B. Crop losses to insect pests: Global and Indian scenario. *Indian J. Entomol.* 2015, 77, 165–168. [CrossRef]
- 77. Savary, S.; Willocquet, L.; Pethybridge, S.J.; Esker, P.D.; McRoberts, N.; Nelson, A.D. The global burden of pathogens and pests on major food crops. *Nat. Ecol. Evol.* **2019**, *3*, 430–439. [CrossRef] [PubMed]
- 78. Capinera, J.L. Relationships between insect pests and weeds: An evolutionary perspective. Weed Sci. 2005, 53, 892–901. [CrossRef]
- 79. Deutsch, C.A.; Tewksbury, J.J.; Tigchelaar, M.; Battisti, D.S.; Merrill, S.C.; Huey, R.B.; Naylor, R.L. Increase in crop losses to insect pests in a warming climate. *Science* 2018, *361*, 916–919. [CrossRef]
- Araj, S.-E.; Shields, M.W.; Wratten, S.D. Weed floral resources and commonly used insectary plants to increase the efficacy of a whitefly parasitoid. *BioControl* 2019, 64, 553–561. [CrossRef]
- 81. Provost, C.; Pedneault, K. The organic vineyard as a balanced ecosystem: Improved organic grape management and impacts on wine quality. *Sci. Hortic.* **2016**, *208*, 43–56. [CrossRef]