



Article Assessment of Chilling Requirement and Threshold Temperature of a Low Chill Pear (*Pyrus communis* L.) Germplasm in the Mediterranean Area

Filippo Ferlito ¹^(D), Mario Di Guardo ²,*^(D), Maria Allegra ¹^(D), Elisabetta Nicolosi ²^(D), Alberto Continella ²^(D), Stefano La Malfa ²^(D), Alessandra Gentile ² and Gaetano Distefano ²^(D)

- ¹ CREA, Research Centre for Olive, Fruit and Citrus Crop, Corso Savoia, 190-95024 Acireale (CT), Italy; filippo.ferlito@crea.gov.it (F.F.); maria.allegra@crea.gov.it (M.A.)
- ² Department of Agriculture, Food and Environment (Di3A), University of Catania, Via Valdisavoia 5, 95123 Catania, Italy; enicolo@unict.it (E.N.); acontine@unict.it (A.C.); slamalfa@unict.it (S.L.M.); gentilea@unict.it (A.G.); distefag@unict.it (G.D.)
- * Correspondence: mario.diguardo@unict.it



Citation: Ferlito, F.; Di Guardo, M.; Allegra, M.; Nicolosi, E.; Continella, A.; La Malfa, S.; Gentile, A.; Distefano, G. Assessment of Chilling Requirement and Threshold Temperature of a Low Chill Pear (*Pyrus communis* L.) Germplasm in the Mediterranean Area. *Horticulturae* 2021, 7, 45. https://doi.org/10.3390/ horticulturae7030045

Academic Editor: Esmaeil Fallahi

Received: 2 February 2021 Accepted: 3 March 2021 Published: 6 March 2021

Publisher's Note: MDPI stays neutral with regard to jurisdictional claims in published maps and institutional affiliations.



Copyright: © 2021 by the authors. Licensee MDPI, Basel, Switzerland. This article is an open access article distributed under the terms and conditions of the Creative Commons Attribution (CC BY) license (https:// creativecommons.org/licenses/by/ 4.0/). Abstract: In temperate climates, bud break and shoot and flower emission of deciduous fruit tree species are regulated by precise chilling and heating requirements. To investigate this aspect, sixtyone accessions of European pear (Pyrus communis L.) collected in Sicily were phenotyped for three consecutive years for harvest date, bud sprouting and blooming to determine both the chilling requirements and the threshold temperature using the Chill Days model. The whole germplasm collection was grown in two different experimental fields located at 10 and 850 m above sea level representing two Mediterranean-type climates in which pear is commonly cultivated. Results revealed a mean threshold temperature of 6.70 and 8.10 °C for the two experimental fields, respectively, with a mean chilling requirement ranging from -103 and -120 days. Through this approach, novel insights were gained on the differences in chilling requirement for early flowering cultivars to overcome dormancy. Furthermore, to better dissect differences in chilling requirement between accessions, the sprouting bud rate of six cultivars was assessed on excised twigs stored at 4 \pm 0.1 °C from 300 to 900 h followed by a period at 25 \pm 0.1 $^{\circ}$ C varying from seven to twenty-eight days. Results of both experiments highlighted that Sicilian pear germplasm is characterized by a low chilling requirement compared to other pear germplasm, making Sicilian local accessions valuable candidates to be used for selecting novel cultivars, coupling their low chilling requirements with other traits of agronomical interest.

Keywords: global warming; bud break; bud sprouting; chill-day model; dormancy

1. Introduction

The Mediterranean area is characterized by a wide range of different microclimates, ranging from arid/semiarid to temperate and humid. In the last decades, several global and regional climate models indicated the Mediterranean scenario as a 'Hot-Spot' for future climate change prevision [1,2]. In this region, several areas are experiencing both a general increase in temperatures and a decrease in rainfall. This trend could influence the biological behavior of plants with direct repercussion on their distribution and alter the physiology and the phenology of many species of agronomical interest [3–7].

Temperature plays a fundamental role in promoting bud dormancy and bud break during winter and spring, respectively. In particular, bud dormancy is broken when the plant undergoes a period at low temperatures, while the vegetative and reproductive restart (bud break) is directly influenced by warm temperature. The cold exposure needed to bud break is called a chilling requirement (CR). This stage is followed by the break of quiescence when plants fulfill their heat requirements (HRs) [8–11]. When CR is not completely

fulfilled, the subsequent flowering is characterized by phenological alteration and a lower and irregular flower intensity, with direct repercussion on fruit yield and quality [12–16]. The tight relation between air temperature and vegetative and reproductive development was assessed by several researchers [17–20]. In particular, Chmielewski and Rötzer [21] reported that a 1 °C increase in temperature determined an anticipation of one-week in bud break. Therefore, the set-up of algorithms modeling the influence of temperature on crop phenology can provide useful information that can be readily translated into agronomical practices [22]. Several models were tested in the open field to assess the CR necessary to break dormancy, with the calculation of the Growing Degree Days (GDD) being the most widely known. The Chill Hour (CH) [23], the Utah (CU) [24], the Dynamic (CP) [12], the North Carolina (NC) [25], the Low Chilling (LC) [26] and the Positive Chill Unit (PC) models are others [27]. Other models are based on the calculation of the Growing Degree Hours (GDHs) [24] for the measurement of the HR. Recently, the Chill Days (CD) model [28] has proved its effectiveness on several fruit tree (pear, olive, cherry) and Mediterranean forest species. The CD model is based on the prediction of both the chill days (Cd) needed to overcome dormancy and the antichill days (Ca) for the subsequent bud break.

In some cases, to validate the models, and to better determine the temperature requirements needed for breaking dormancy, additional analyses were performed on excised twigs stored in growth chamber to precisely quantify the number of cold hours needed for bud sprouting [8,29]. This method is based on the quantification of the regeneration of generative organs on branches subjected to different cold temperatures regimes followed by heat treatments to stimulate bud sprouting. This biological test is the only one that allows the determination of chilling requirements, as already demonstrated for several crops such as peach [30], apple [31] and pear [30].

The identification of the most suitable varieties in a given environment (latitude, altitude, slope exposition, etc.) is a key factor affecting the economic success of pear cultivation as well as many other temperate woody species (see [32] for a review on chilling and heat requirements of stone fruits belonging to genus Prunus). The most widely cultivated pear cultivars were selected during the 19th century and are mostly characterized by a high CR (up to 850 CHs > +7 °C), while the availability of cultivars characterized by low CR (particularly priced for their precocity) is limited. Among the species of the genus Pyrus, Japanese pear [*P. pyrifolia* (Burm.f.) Nakai], cultivation has recently shown a sharp increase in warm-winter countries such as Mexico, South Africa, New Zealand and Brazil, even if, in some areas of these countries, the lack of winter chilling hampered bud break. To overcome this problem, a breeding program based on the hybridization between European pears (*P. communis* both high fruit quality and high CR in winter) and Eastern pears (*P. pyrifolia* lower fruit quality and low CR), has generated cultivars combining optimal fruit quality with low CR (thus adapted to subtropical climate) [33].

The development of novel cultivars characterized by low CR could be of great interest in the Mediterranean basin as well. To this extent, an ex situ pear collection encompassing local varieties, national and international cultivars was established and genetically characterized [34,35]. Sicilian pear germplasm displays a high genetic and phenotypic variability for many traits of agronomical interest such as fruit size, flowering and ripening periods, adaptability to limiting environmental factors and resistance to biotic stresses [34]. Among these, the early flowering cultivars could represent valuable genetic sources for breeding programs aimed at obtaining novel cultivars that can be cultivated at lower latitude and altitude.

The objectives of this paper are to: (1) evaluate the phenological behavior of 61 European pear accessions grown in the open field in two Mediterranean environments characterized by marked differences in terms of pedoclimatic conditions; (2) detect the optimal threshold temperature and chilling requirement for the 61 accessions by analysis using the CD model; (3) assess the chill hours needed to break endodormancy in excised twigs for a subset of selected accessions.

2. Materials and Methods

2.1. Plant Materials, Site Description and Experimental Design

This research was conducted on three consecutive growing seasons from 1 October 2014 to 30 June 2017, in two experimental fields (EF) located in Catania district (Sicily, South Italy), the experimental farm of Catania University (EF1, 10 m a.s.l.) and the Germplasm Bank of 'Parco dell'Etna' located in the field of the Etna volcano (EF2, 850 m a.s.l.). Trees were grafted on the same rootstock and planted in the same year in both EFs. Accessions held in both EFs were clones of the same source tree. In Table 1, for each experimental field, the geographical characteristics, the elevation, the reached Chilling hours (CHs) (Weinberger, 1950) and Chill Units (Richardson et al., 1974), calculated from 1 October to 28 February from 2014 to 2017, are reported. Moreover, the growing degree hours (GDHs) according to Richardson et al. (1974), calculated as the number of hours accumulated between the end of dormancy and the end of fruit set from 1 March to 30 June from 2014 to 2017, are reported.

Table 1. Geolocations and yearly and average data related to the Chill Hours, Chill Units (from 1 October to 28 February) and Growing Degree Hours (from 1 March to 30 June) (±standard deviation) calculated from data of the years 2014–2017 in the experimental field 1 (10 m above sea level) and experimental field 2 (850 m above sea level). Climatic data were provided by the Sicilian Water Observatory (www.osservatorioacque.it (accessed on April 2019).

	Latitude	Longitude	Elevation [m]	Year	Chill Hours (Hours < 7 °C)	Chill Unit	Growing Degree Hours
				2014–2015	365	860	1.135
Experimental field 1	37°24′32.52″	15°03′16.95″	10	2015-2016	345	778	1.105
				2016–2017 Average	$\begin{array}{c} 387\\ 366\pm21 \end{array}$	$\begin{array}{c} 987\\ 875\pm105\end{array}$	$\begin{array}{c} 984 \\ 1075 \pm 80 \end{array}$
				2014-2015	1.237	1.934	690
Experimental field 2	37°37′55.40″	15°01′17.90″	850	2015-2016	1.052	1.913	587
neia 2				2016–2017 Average	$1.298 \\ 1196 \pm 128$	$\begin{array}{c} 2.002\\ 1950\pm47\end{array}$	$563 \\ 613 \pm 67$

In Figure 1, for each EF, the daily maximum, mean and minimum air temperature and rainfall, registered over a period of 30 years (1984–2013) are reported. Both EFs were established in 2007, with plants grafted onto pear seedlings and subjected to standard agronomical practices. The germplasm consisted of 61 cultivars (each of those was planted in triplicates) as already described by Bennici and colleagues [34]; 18 of those were cultivated in both EFs (Supplementary Table S1).

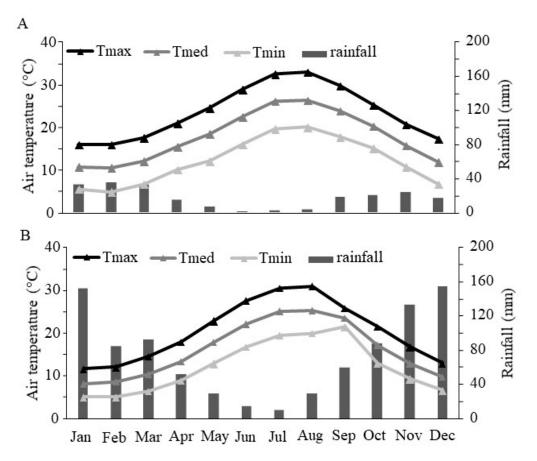


Figure 1. Monthly minimum, mean and maximum air temperatures and rainfall registered in the experimental field 1 (10 m a.s.l) (**A**) and experimental field 2 (850 m a.s.l.) (**B**). Data were calculated over a 30 year period from 1985 to 2014. Daily data over the same period are provided in Supplementary Table S2. Climatic data were provided by the Sicilian Water Observatory (www.osservatorioacque.it (accessed on April 2019)).

2.2. Phenological Monitoring in Open Field

The main phenological growth stage was monitored every four days according to the Biologische Bundesanstalt, Bundessortenamt and Chemical industry—BBCH [36] from the rest period till the end of blooming. Moreover, for each cultivar, the start of harvest was registered.

2.3. Chill Day Model Employment

The Chill Day model (CD) [28] was tested in both EFs. The threshold temperature (TC) and the chilling requirement (CR) values were detected through an iterative process aimed to identify the TC-CR combination that minimizes the root mean square error (RI) between predicted and observed number of days from the end of the previous season (harvest) to bud burst. Analysis was conducted using an in-house R script [37] available upon request (Figure 2). In particular, the CD model accuracy was tested with the root mean square error (RMSE) between predicted and observed dates:

Rmse =
$$\frac{\sqrt{\sum_{i=1}^{n} (dpi - doi)^2}}{N}$$

where *dpi* is the predicted and *doi* is the observed bud-burst date for the ith season, and *N* is the number of seasons.

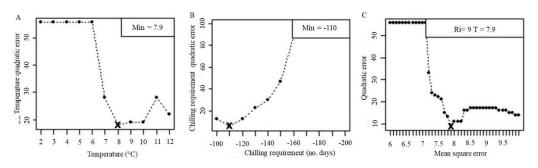


Figure 2. Output of the R script employed for the definition of the best values for the threshold temperature (TC) (**A**) and the chilling requirement (CR) (**B**) found by the iteration that minimizes the root mean square error (RI) (**C**), between predicted and observed number of days from the end of the previous season (harvest) to bud-burst (figures referred to 'Coscia' cultivar).

2.4. Chill Requirements Analysis in Growth Chamber

A total of six cultivars were selected for the assessment of the chilling requirement after storage in a climatic chamber ('Bianchetto', 'Coscia', 'Gentile', 'Muscatello', 'Ucciardone', 'Urzi'). For each cultivar, 40 twigs of about 30 cm were randomly collected in autumn. The number of nodes per twig varied according to the cultivar architecture from a minimum of four to a maximum of 16. Residual leaves were hand-thinned, and the apical bud was excised to facilitate the switch from para-dormancy to endo-dormancy [38]. The axillary buds from a typical node with one central leaf bud and two flower buds were conserved. Cuttings were bundled into four groups, each containing 10 twigs, and wrapped in paper. Bundles were submerged in water and sterilized with benomyl [methyl-(butylcarbamoyl)-2-benzimidazolecarbamate], rinsed for 10 min, placed in sealed plastic bags and stored at 4 ± 0.1 °C for 300, 500, 700, 900 h, respectively [8]. After each chilling interval, the twigs were placed with their basal tip in water and forced in a growth chamber at 25 ± 0.1 °C for 28 days with a photoperiod of 16 h of light. Flower bud-break was assessed at 7 (T7), 14 (T14), 21 (T21) and 28 (T28) days. The bud-break was considered reached when the inflorescence emergence stage (Principal growth stage 5: inflorescence emergence. BBCH stage 53- Bud-burst: green leaf tips and visible flowers) was reached [36].

The end of the endo-dormancy was determined when the bud break exceeded 70% and no further increase was observed [39].

2.5. Statistical Analysis

Data related either to chilling requirements, threshold temperature and twigs were analyzed with IBM SPSS Statistics for Windows, version XXI (IBM Corp., Armonk, NY, USA) for analysis of variance (One-way ANOVA) by testing the significance of each variable. Fisher's LSD pairwise comparison procedure at $p \le 0.05$ level was used to determine significant differences among inflorescence emergence rates observed in excised twigs of six accessions cultivated in the experimental field 2 (850 m a.s.l.) (Supplementary Table S3).

3. Results and Discussion

In this research, 61 accessions from Sicilian pear germplasm were grown in two different pedoclimatic areas representatives of different Mediterranean environments in which *P. communis* L. is usually cultivated (Supplementary Table S1) [40,41]. In EF1, monthly maximum temperatures range between 16 °C and 31 °C, while monthly minimum temperature spans from 11 °C to 25 °C in winter and summer, respectively. The total annual rainfall, based on long-term observations, is 208 mm. Tree fruit crops represent the main agricultural activity that, during the centuries, has been set up in the different environments of the Etna volcano. In fact, thanks to the wide varieties of microclimates that are present at different heights and sides of the volcano, it is possible to cultivate many

different species and with significant differences in the harvesting period as well. Wine grape, citrus and olive are the widespread species, but of peculiar importance are pistachio, nut and prickle pear apple, cherry, hazelnut and chestnut. Such cultivation strongly marks the landscape, the economy, and the culture. Although old genotypes are found on all slopes of the volcano, nowadays pears are largely cultivated in the west side of the volcano. In EF2 a particular climate is characterized by cold and wet winters and mild summers in which rain can occur. In the whole year, precipitation exceeds 900 mm. The mean lowest temperature in winter is 6 °C while in summer the monthly maximum temperature is 30 °C (Figure 1, Supplementary Table S2). This area is strictly related to citrus cultivation. In the last few years, some fruit tree crop species such as peach and apricot cultivars with a low chilling requirement, have been cultivated.

The analyzed accessions were previously characterized both morphologically [42,43] and genetically [34,35] and represent a valuable germplasm source for several traits of agronomical interest, such as ripening and harvesting periods, yield and adaptability with limiting environmental factors, and resistance to biotic stress both for fresh and transformed products, or for their antioxidant power [44,45] An assessment of their cold and warm needs to ensure optimal phenological development was carried out in both EF1 and EF2. The analysis was aimed to better dissect the genotype x environment interaction and to provide useful information to growers and breeders for a rational selection of the cultivar(s) for specific environments. Furthermore, the contemporary analysis of the germplasm in two environments is of great interest for a consistent and predictable investigation of the winter chilling accumulation. This aspect is of particular interest, especially in light of the great variability observed between the years of the observations [46]. The annual harvest dates of the two EFs were assessed and implemented in the CD model [28] to calculate the chilling days (Cd), the antichill days (Ca) and the corresponding chilling requirements and threshold temperature for each cultivar in each EF (Tables 2 and 3). These parameters allowed a precise estimation of the days needed to break the bud eco-dormancy and endodormancy, respectively. An accurate comparison of the performances and reliability of the most widely used models was carried out by Cesaraccio et al. [28]. Among the tested models, the CD model showed a much lower RMSE compared to the others due to a more accurate determination of the dormancy period.

Significant differences between the two EFs were registered in terms of mean Tc and CR (Table 4, Figures 3 and 4). In the EF1, a lower amount of CR (-103 days) and a higher mean TC ($8.1 \degree$ C) compared to EF2 (Chilling requirements = -122 days; Threshold Temperature = $6.7 \degree$ C) were needed for bud break (Table 4). The observed differences in TC between the two EFs can be due, to a certain extent, to differences in the genetic background between the two germplasm collections, but certainly environment played a significant role. In EF1, the mean RMSE was 2.82 and ranged between 1.94 and 3.17. In EF2 values ranged between 1.94 and 3.08.

Table 2. Main phenological stages employed in the Chill Day model for the pears cultivated at the experimental field 1 (10 m a.s.l.). Rows were ordered according to the bud sprouting data. For each accession, harvest date, Chill Days, chilling requirement, antichill days, bud sprouting date, threshold temperatures and root mean square error are reported. Chill days, threshold temperatures and root mean square error are presented both for the three years tested and as average values. Harvest date refers to the previous year compared to the sprouting bud. Accessions in bold were planted in both experimental fields. Chilling requirement and bud sprouting are expressed as doy (day of the year).

Cultivar	Harvest- Day of	Chill	Days (Cd) (No. of	Days)	Chilling Requirement (C _R) (doy)	Anti-Chill Days (Ca) (No. Days)	Bud Sprouting (doy)	Thres	hold Tem	(T _C) (°C)	Root Mean Square Error (RMSE)				
	the Year	2014– 2015	2015– 2016	2016– 2017	Average				2014– 2015	2015– 2016	2016– 2017	Average	2014– 2015	2015– 2016	2016– 2017	Average
Azzone	227	-100	-119	-100	-106	333	103	71	11	8	7	8.7	3.32	2.86	2.65	2.94
Gentile	186	-100	-100	-110	-103	289	148	72	11	7	7	8.3	4.66	2.76	3.53	3.65
Pasqualino	275	-100	-100	-110	-103	13	59	73	11	7	7	8.3	4.98	4.08	4.56	4.54
Virgolese	258	-100	-110	-110	-107	365	72	73	8	8	7	7.7	2.87	4.53	3.55	3.65
Adamo	266	-100	-100	-100	-100	1	72	74	11	7	7	8.3	3.32	2.74	2.65	2.90
Bergamotto	224	-100	-100	-110	-103	327	112	75	11	7	7	8.3	3.32	4.45	5.76	4.51
S. Čaterina	201	-100	-100	-100	-100	301	138	75	11	7	7	8.3	3.36	2.74	2.65	2.92
Spineddu	298	-100	-100	-100	-100	33	42	76	11	7	7	8.3	3.45	5.34	4.87	4.55
Ucciardone	298	-100	-100	-100	-100	33	42	76	11	7	7	8.3	3.89	4.82	4.64	4.55
Cavaliere	248	-100	-100	-110	-103	351	90	77	11	7	7	8.3	4.69	5.08	3.97	4.54
Faccia Bedda	206	-100	-100	-100	-100	2	74	77	11	7	7	8.3	3.00	3.33	4.77	3.70
Muscatello	196	-100	-100	-100	-100	296	145	77	11	7	9	9.0	3.89	5.87	3.94	4.57
S. Giovanni	165	-100	-100	-100	-100	265	176	77	9	11	9	9.7	4.62	3.24	2.98	3.61
Bianchetto	227	-100	-100	-110	-103	330	112	78	11	7	7	8.3	3.36	4.55	5.76	4.56
Iazzolo	227	-100	-100	-110	-103	330	113	79	7	7	7	7.0	2.65	2.72	2.63	2.66
Putiro d'Inverno	298	-100	-100	-110	-103	36	42	79	7	7	7	7.0	4.55	4.33	4.76	4.55
S. Pietro	181	-100	-100	-110	-103	284	159	79	7	7	7	7.0	2.65	2.72	2.63	2.66
Zio pietro	196	-100	-100	-120	-107	303	140	79	11	2	2	5.0	4.58	3.33	5.76	4.56
Urzì	278	-100	-100	-100	-100	13	68	82	7	7	7	7.0	4.92	3.22	5.87	4.67
Butirra	191	-100	-100	-100	-100	291	156	83	9	11	9	9.7	3.02	3.24	3.00	3.09
Faccia donna	206	-100	-100	-100	-100	306	143	85	2	7	7	5.3	1.76	2.55	2.11	2.14
Coscia	206	-100	-100	-110	-103	309	143	88	11	7	7	8.3	4.87	5.43	3.20	4.50
Campana	182	-100	-100	-110	-103	285	169	90	12	7	7	8.7	3.48	2.68	4.66	3.61
Reale	283	-100	-100	-110	-103	21	68	90	7	7	7	7.0	2.65	2.72	2.59	3.65
Regina	248	-110	-100	-110	-107	355	99	90	12	7	7	8.7	4.02	3.75	3.22	3.66

Table 3. Main phenological stages employed in the Chill Day model for the pears cultivated at the Experimental field 2 (850 m a.s.l.). Rows were ordered according to the bud sprouting data. For each accession, harvest date, Chill Days, chilling requirement, antichill days, bud sprouting date, threshold temperatures, root mean square error are reported. Chill days, threshold temperatures and root mean square error are presented both for the three years tested and as average values. Harvest date refers to the previous year compared to the sprouting bud. Accessions in bold were planted in both experimental fields. Chilling requirement and bud sprouting are expressed as doy (day of the year).

	Harvest-	Chill Days (Cd) [No. of Days]			Chilling	Anti-Chill	Bud	Thres	hold Tem	perature	(T _C) (°C)	Root Mean Square Error (R _{MSE})				
Cultivar Day of the Year	2	2014– 2015	2015– 2016	2016– 2017	Average	Requirement (C _R) [doy]	Days (Ca) [No. Days]	Sprouting [doy]	2014– 2015	2015– 2016	2016– 2017	Average	2014– 2015	2015– 2016	2016– 2017	Average
Zuccareddu	247	-149	-100	-100	-116	116	78	76	6	5	5	5.5	2.28	2.14	3.40	2.61
Fracconello	216	-150	-100	-100	-117	117	109	77	5	8	5	6.1	2.28	2.14	3.00	2.48
Gentile	195	-170	-100	-110	-127	127	120	77	6	5	5	5.5	2.45	2.10	2.90	2.48
Reale	297	-180	-100	-100	-127	127	18	77	6	4	8	6.0	2.41	2.12	4.21	2.91
San Cono	195	-150	-100	-100	-117	117	130	77	6	6	7	6.2	2.28	2.14	4.33	2.92
Farcuneddu	155	-150	-100	-100	-117	117	141	79	5	4	10	6.3	2.28	2.12	3.03	2.48
San Pauluzzo	175	-170	-100	-110	-127	127	142	79	7	4	9	6.7	2.37	2.12	2.56	2.35
Alisio	277	-150	-100	-110	-120	120	48	80	5	7	9	7.0	2.28	2.55	2.60	2.48
Bella di Giugno	155	-150	-100	-110	-120	120	170	80	5	4	9	6.0	2.28	2.38	4.22	2.96
Bianchettone	175	-150	-100	-110	-120	151	119	80	5	4	9	6.0	2.28	2.12	3.15	2.52
Cavaliere	262	-170	-100	-100	-123	123	60	80	8	11	10	10.1	2.45	3.36	2.94	2.92
Faccia Bedda	221	-170	-110	-100	-127	127	97	80	8	4	10	5.5	2.45	2.14	3.35	2.65
Iazzuleddu	257	-150	-100	-100	-117	117	71	80	5	4	2	5.4	2.28	2.59	3.90	2.92
Piccola dolce	165	-110	-100	-130	-113	113	167	80	5	5	6	5.3	2.10	2.19	3.15	2.48
San Giovannino	175	-170	-100	-110	-127	127	143	80	7	4	9	6.7	2.37	3.37	2.97	2.90
Ucciardone	313	-170	-100	-100	-123	123	9	80	8	7	7	7.2	2.45	3.39	1.70	2.51
Bianchetto	180	-150	-100	-100	-117	117	149	81	11	11	10	10.5	2.45	3.39	1.72	2.52
Campana	195	-170	-110	-100	-127	127	125	81	5	5	6	5.3	2.00	1.33	2.58	1.97
Pergolesi	257	-100	-100	-110	-103	42	86	81	5	4	9	6.0	2.12	2.12	2.81	2.35
Spineddu	313	-170	-100	-100	-123	123	10	81	8	12	10	10.5	2.45	3.26	3.00	2.90
Virgolese	272	-180	-110	-110	-133	161	13	81	6	4	7	5.5	2.11	2.34	1.55	1.96
Coscia	221	-170	-100	-100	-123	123	103	82	9	11	10	10.0	2.11	2.34	2.42	2.29
Duchessa d'Angiò	205	-140	-100	-100	-113	113	129	82	5	4	9	6.0	2.28	2.14	3.13	2.52
Muscatello	210	-170	-100	-100	-123	92	145	82	9	11	11	10.5	2.41	3.54	3.18	3.04
Paradiso o Confettaro	205	-150	-100	-110	-120	120	122	82	5	4	9	6.0	2.28	2.10	3.18	2.52
Rozzuolo rosato	195	-180	-100	-110	-130	130	122	82	6	4	9	5.3	2.28	3.08	2.09	2.48

Cultivar	Harvest-	Chill Days (Cd) [No. of Days]				Chilling	Anti-Chill	Bud	Thres	hold Tem	perature	(T _C) (°C)	Root Mean Square Error (R _{MSE})				
	Day of the Year	2014– 2015	2015– 2016	2016– 2017	Average	Requirement (C _R) [doy]	Days (Ca) [No. Days]	Sprouting [doy]	2014– 2015	2015– 2016	2016– 2017	Average	2014– 2015	2015– 2016	2016– 2017	Average	
San Giovanni	210	-100	-100	-119	-106	87	150	82	7	7	6	6.7	2.12	2.55	2.90	2.52	
Spadona	190	-180	-100	-110	-130	130	127	82	6	4	9	6.3	2.41	2.53	3.76	2.90	
Tabaccaru	195	-180	-100	-110	-130	191	61	82	6	4	9	6.3	2.41	2.10	1.34	1.95	
Urzì	292	-140	-100	-110	-117	117	38	82	6	7	6.4	6.5	2.65	3.22	1.45	2.44	
Zio pietro	210	-170	-100	-100	-123	123	114	82	8	6	6	6.5	2.45	3.11	2.01	2.52	
Bergamotto	243	-150	-100	-100	-117	101	104	83	9	10	9	9.5	2.28	3.41	1.90	2.53	
Bruttu Beddu	257	-140	-110	-100	-117	117	74	83	5	10	2	5.7	2.28	3.08	2.23	2.53	
Buona Luisa	277	-180	-100	-110	-130	130	41	83	6	4	9	6.3	2.28	2.10	3.15	2.51	
Chiuzza	262	-120	-100	-100	-107	107	79	83	10	2	12	8.0	3.07	1.09	3.41	2.52	
Garibaldi	205	-140	-110	-100	-117	117	126	83	5	10	2	5.7	2.28	3.08	2.63	2.66	
Garofalo	247	-180	-100	-110	-130	130	71	83	6	4	9	6.3	2.41	2.40	4.00	2.94	
Moscatello Maiolino	175	-180	-100	-100	-127	127	118	83	6	4	10	6.7	2.41	2.10	3.05	2.52	
Moscatello nero	195	-180	-100	-110	-130	130	123	83	6	4	9	6.3	2.45	3.39	2.82	2.89	
Pasqualino	308	-140	-100	-100	-113	113	27	83	9	11	10	10.1	2.45	3.36	1.74	2.52	
Piridda	170	-170	-100	-110	-127	127	151	83	8	4	9	7.0	2.45	2.10	3.00	2.52	
Piru Pizzo	200	-170	-100	-110	-127	127	121	83	8	4	9	7.0	2.41	2.10	1.50	1.97	
Pisciazzanu	216	-180	-100	-110	-130	100	132	83	6	4	9	6.3	2.41	2.10	3.05	2.52	
Pistacchino	262	-180	-100	-110	-130	113	73	83	6	4	9	6.3	2.41	2.10	3.48	2.66	
Putiro d'Inverno	308	-170	-100	-100	-123	123	17	83	9	10	11	10.1	2.45	3.36	1.75	2.52	
Putiru d'estate	195	-180	-100	-110	-130	130	123	83	6	4	7	5.7	2.41	2.10	3.04	2.52	
Razzuolo	195	-140	-110	-100	-117	230	23	83	5	10	2	5.5	2.41	2.10	4.19	2.90	
Regina	292	-130	-100	-120	-117	117	39	83	6	6	6	6.0	4.78	2.44	2.03	3.08	
Rosa	247	-180	-100	-110	-130	403	71	83	6	4	8	6.0	2.71	2.35	3.22	2.66	
Savino	195	-180	-100	-110	-130	161	95	83	6	4	9	6.3	2.41	2.10	2.53	2.35	
Catanese	195	-180	-100	-110	-130	191	68	84	6	4	9	6.3	2.41	2.10	3.48	2.66	
Ialofaru	205	-140	-100	-100	-113	113	132	85	5	6	6	5.7	2.28	2.12	1.43	1.94	
Ianculidda	205	-180	-100	-110	-130	130	115	85	6	4	9	6.3	2.41	2.10	3.65	2.72	
Angelico doppio	195	-150	-100	-110	-120	120	110	91	5	4	9	6.0	2.28	2.10	1.52	1.97	

Table 3. Cont.

Table 4. Mean threshold temperatures and chilling requirements, registered in the experimental field 1 (10 m a.s.l) and experimental field 2 (850 m a.s.l.). For each parameter means were compared at pa 0.001 level (***), based on ANOVA.

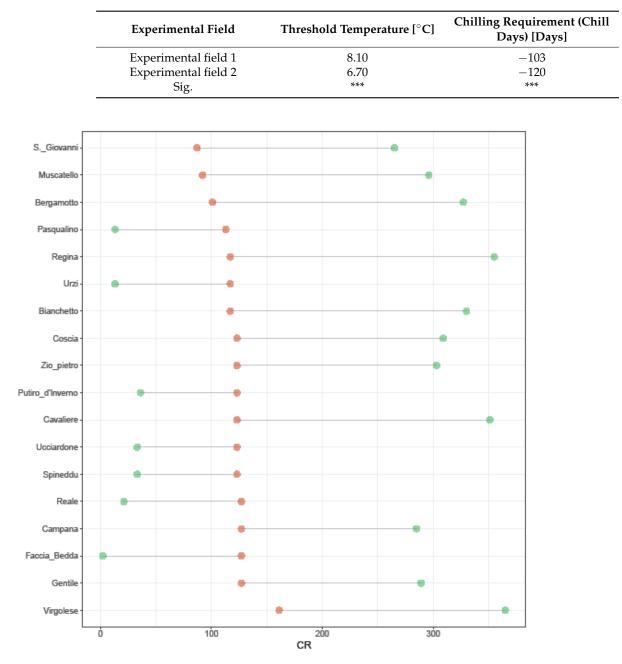


Figure 3. Chilling requirement (CR) of the 18 pear cultivars in both experimental fields (EF1 and EF 2). In green and red the CR values detected in EF1 and EF2, respectively.

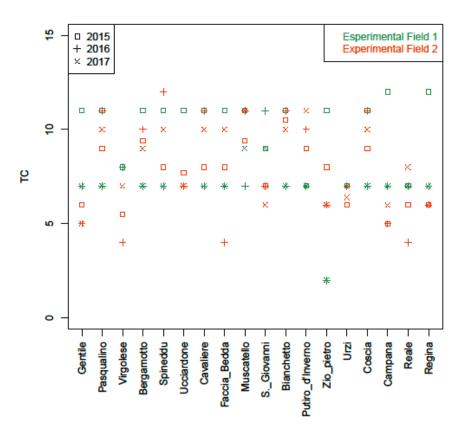


Figure 4. Threshold temperature (TC) expressed in Celsius degrees (°C) of the 18 pear cultivars in both experimental fields (EF1 and EF 2).

In EF1, TC was higher compared to that reported in previous reports for pear and cherry (6–7.5 °C), while results were similar to those detected for kiwi (8°), olive and some woody species (\geq 10 °C) [28,47]. On the other side, the mean CR values were very close to those reported by Cesaraccio et al. [28] for pear.

As for the phenological traits, the length of the quiescence period was strongly influenced by the high variability in harvest date among the studied cultivars [48] (Tables 2 and 3). In fact, harvest date began in the last days of June in both EFs and ended at the end of October in the EF1 and in the first week of November in the EF2. Therefore, in both EFs, the fulfilment of the CR for several early-ripening cultivars was reached in the third week of September or at the beginning of October while, for late-ripening cultivars, the CR was reached later in February (Tables 2 and 3). Among the 18 cultivars grown in both EFs, 'Reale', 'Campana', 'Regina' and 'Coscia' showed an earlier flower bud sprouting in the colder EF2 compared to EF1 (from 11 to three days). Anticipation of the flower bud sprouting in colder environments could be related to an easier fulfilment of the CR as already reported for 'Coscia' (Figure 3) [28,48]. The remaining fourteen cultivars showed flower bud sprouting anticipation in the warmer EF1 (six days on average), with 'Pasqualino' and 'Virgolese' showing the highest precocity (11 days, Figure 3). As for TC, no major differences were detected among the two experimental fields (Figure 4).

Figure 4 reports the registered TC for each season. As far as the EF1, several cultivars showed a strong variability between the first (>10 $^{\circ}$ C) and the third season (7 $^{\circ}$ C). In the EF2, for several cultivars the TCs registered in the first season were lower than those observed for EF1.

As reported in the literature, 'Coscia' is considered a low chilling requirement cultivar and, consequently, it is widely used in different warm winter countries. In our condition, the bud break for this cultivar occurred between the second and the third week of March, 14 days later to that observed in two different areas in Sardinia (Italy), in which the bud break was registered between the end of February and the first week of March [28], but earlier compared to Lleida (Spain) in which bud break was registered at the end of March [49]. 'Spadona' and 'Coscia' are the main pear cultivars grown in the warm climate of Israel, and several agronomical and genetic studies have been carried out to establish the field performance and the genetic control of their bud-break time [50,51]. A cross population obtained by crossing 'Spadona' (low CU-requiring cultivar = 300 CU) and 'Harrow Sweet' (high CU-requiring cultivar = 800 CU) has been used for QTL fine-mapping of vegetative bud break time in European pear [46]. Our results highlighted that more than 80% of the accessions in EF1 showed an evident anticipation of bud break compared to 'Coscia'. Most of these cultivars showed an anticipation ranging from 16 to six days in bud break in EF1 and EF2 respectively, indicating the presence in this germplasm of interesting variability sources for this specific trait.

Table 5 reports the rates of inflorescence emergence in excided twigs of one year after an endodormancy period. After 14 days of observation only the cultivar 'Gentile' exceeded the 70% of sprouting for buds stored for 900 h at 4 \pm 0.1 °C. The threshold of 70% of bud break is often considered the threshold to define the period of endo-dormancy breaking [11]. After 21 day at warm temperature $(25 \,^{\circ}C)$ the highest values of bud sprout were observed on twigs stored for 700 h, while the 900 h did not show the same effectiveness. Among the accessions in analysis, 'Bianchetto', 'Gentile' and 'Muscatello' exceeded 70% of bud sprout under the 700 h cold treatment. 'Gentile' exceeded the bud sprout threshold under 500 and 900 h of cold treatment as well, while bud sprout in 'Muscatello' occurred only at 900 h treatment. After 28 days at 25 $^{\circ}$ C, all accessions reached the 70% of bud sprout after 700 h. These results indicated that for the majority of the studied accessions, a cold exposition of at least 700 h, followed by a 21-day exposure to warmer temperature (25 °C in our conditions), are mandatory for break endodormancy and for sprouting. For all the accessions, the CU requirement was fulfilled after 700–900 h of cold exposition, except for 'Gentile' for which a lower chilling requirement between 500 and 700 h was evidenced. The low chilling requirements of 'Gentile' makes this cultivar an ideal candidate for cultivation in warm climates. The overall results evidenced a general low CU requirement of the analyzed accessions, compared to those reported for other varieties, indicating a CU requirement ranging from 1600 to 1800 hours [39]. In addition to the temperature effect, the two EFs were characterized by a different type of soil. EF2 in particular is characterized by a volcanic ash soil, thus, even though temperatures were lower, and rainfall was higher, plants were more stressed in EF2 compared to EF1.

Table 5. Inflorescence emergence rates observed in excised twigs of six early genotypes cultivated in the experimental field 2 (850 m a.s.l.). Excised twigs (one year old) were stored in climatic chamber for 300, 500, 700 and 900 h at $+4 \pm 0.1$ °C followed by 7 (T7), 14 (T14), 21 (T21) and 28 (T28) days at $+25 \pm 0.1$ °C. Degrees of freedom for the error term (DFE), mean square error (MSE), Fisher's F-test (F), and significance level (Sig.) from one-way ANOVA within cultivars separately for days of storage in climatic chamber at $+25 \pm 0.1$ °C are reported. Inflorescence emergence rates exceeding the 70% (end of endodormancy) are underlined.

Cultivar	Deve		Ho	ours		DEE	MOD	F	u Value
	Days	300	500	700	900	DFE	MSE	F	p Value
	T7	0.0	0.0	0.0	0.0	-	-	-	-
D's substitut	T14	0.0	25.3	30.6	43.6	36	442.12	7.557	< 0.001
Bianchetto	T21	16.4	44.3	<u>72.1</u>	60.2	36	562.04	10.419	< 0.001
	T28	53.4	55.2	100.0	<u>96.7</u>	36	365.39	17.727	-
	T7	0.0	0.0	0.0	0.0	-	-	-	-
Curris	T14	0.0	0.0	0.0	0.0	-	-	-	-
Coscia	T21	0.0	0.0	0.0	0.0	-	-	-	-
	T28	0.0	0.0	<u>100.0</u>	0.0	36	1.402×10^{-28}	$1.78 imes 10^{32}$	< 0.001
	T7	0.0	0.0	0.0	37.0	36	348.69	9.76	< 0.001
Contla	T14	0.0	31.0	62.1	<u>73.9</u>	36	217.40	50.73	< 0.001
Gentile	T21	29.3	<u>80.9</u>	<u>82.1</u>	<u>88.0</u>	36	266.73	25.93	< 0.001
	T28	85.4	<u>80.9</u>	<u>96.1</u>	<u>95.0</u>	36	237.04	2.29	0.095
	T7	0.0	11.2	0.0	5.1	36	72.106	3.86	0.017
M	T14	0.0	0.0	7.5	66.2	36	172.81	72.42	< 0.001
Muscatello	T21	0.0	13.7	7.5	<u>72.8</u>	36	227.77	48.97	< 0.001
	T28	12.4	13.7	<u>90.0</u>	62.8	36	198.272	96.76	< 0.001
	T7	7.3	0.0	0.0	0.0	36	43.06	3.18	0.036
TTestandana	T14	17.3	11.7	10.3	16.4	36	300.04	0.41	0.748
Ucciardone	T21	17.3	49.2	30.3	37.1	36	452.82	3.86	0.017
	T28	31.3	49.2	<u>100.0</u>	62.1	36	905.05	9418	< 0.001
	T7	0.0	0.0	0.0	0.0	-	-	-	-
T Lun	T14	0.0	13.3	0.0	10.1	36	83.38	5.56	0.003
Urzì	T21	0.0B	13.2	21.0	10.1	36	126.46	5.91	0.002
	T28	67.3	21.5	<u>75.2</u>	<u>88.3</u>	36	2030.46	4.16	0.013

4. Conclusions

The CD model adopted in this work showed its effectiveness in detecting site and genotype specific CR and TC. A precise determination of such parameters could allow a more precise identification of the cultivars that well adapt to specific environments, maximizing buds opening and ensuring an optimal development of the flower with positive influence in fruit yield and quality.

The studied accessions were selected by growers during the past centuries both for their good adaptability and fruit quality characteristics. Most of them showed a significant lower chilling requirement compared to that of the reference cultivar 'Coscia'. This trait is of particular interest for areas characterized by mild winters in which the adoption of low chilling varieties could allow the cultivation of temperate species, including pear, contributing to the enlargement of market availability thanks to a wide ripening calendar.

Supplementary Materials: The following are available online at https://www.mdpi.com/2311-7 524/7/3/45/s1, Table S1: List of the studied genotypes during the period 2014–2017 grown in the two s experimental field 1 (10 m a.s.l) and experimental field 2 (850 m a.s.l.). Accessions in bold were planted in both experimental fields. Table S2: Daily minimum, mean and maximum air temperatures and rainfall registered in the experimental field 1 (10 m a.s.l) (A) and experimental field 2 (850 m a.s.l.). Climatic data were provided by the Sicilian Water Observatory (www.osservatorioacque.it (accessed on 20 April 2020)). Table S3: Results of the LSD pairwise comparison procedure at the p prot Significant Difference (LSD). Excised twigs (one year old) were stored in climatic chamber for 300, 500, 700 and 900 h at +4 \pm 0.1 °C followed by 7 (T7), 14 (T14), 21 (T21) and 28 (T28) days at +25 \pm 0.1 °C.

Author Contributions: F.F.: conception and design of the study, acquisition of data, analysis and interpretation of data, collection and assembly of data, drafting and revision of the article, final approval of the version to be submitted; D.G.M.: statistical expertise, analysis and interpretation of data, drafting and revision of the article, final approval of the version to be submitted; M.A.: statistical expertise, acquisition of data, analysis and interpretation of data, revision of the article, final approval of the version to be submitted; E.N.: analysis and interpretation of data, revision of the article, final approval of the version to be submitted; S.L.M.: analysis and interpretation of data, revision of the article, final approval of the version to be submitted; S.L.M.: analysis and interpretation of data, revision of the article, final approval of the version to be submitted; A.G.: analysis and interpretation of data, revision of the article, final approval of the version to be submitted; A.G.: analysis and interpretation of data, revision of the article, final approval of the version to be submitted; A.G.: analysis and interpretation of data, revision of the article, final approval of the version to be submitted; A.G.: analysis and interpretation of data, revision of the study, acquisition of data, analysis and interpretation of data, revision of the study, acquisition of data, analysis and interpretation of data, drafting and revision of the article, final approval of the version to be submitted. All authors have read and agreed to the published version of the manuscript.

Funding: This research received no external funding.

Institutional Review Board Statement: Not applicable.

Informed Consent Statement: Not applicable.

Data Availability Statement: Raw data can be accessed thourgh the following link: http://gofile. me/3aPZV/UldZpGPld (accessed on 6 February 2021).

Conflicts of Interest: The authors declare no conflict of interest.

References

- Giorgi, F.; Whetton, P.H.; Jones, R.G.; Christensen, J.H.; Mearns, L.O.; Hewitson, B.; Vonstorch, H.; Francisco, R.; Jack, C. Emerging patterns of simulated regional climatic changes for the 21st century due to anthropogenic forcings. *Geophys. Res. Lett.* 2001, 28, 3317–3320. [CrossRef]
- Saadi, S.; Todorovic, M.; Tanasijevic, L.; Pereira, L.S.; Pizzigalli, C.; Lionello, P. Climate change and Mediterranean agriculture: Impacts on winter wheat and tomato crop evapotranspiration, irrigation requirements and yield. *Agric. Water Manag.* 2015, 147, 103–115. [CrossRef]
- Cicala, A.; Continella, A.; Ferlito, F. Preliminary Results of Primocane-Fruiting Red Raspberry Cultivars in Sicily. *Acta Hortic.* 2002, 585, 191–195. [CrossRef]
- Parmesan, C. Ecological and Evolutionary Responses to Recent Climate Change. Annu. Rev. Ecol. Evol. Syst. 2006, 37, 637–669. [CrossRef]
- Darbyshire, R.; Webb, L.; Goodwin, I.; Barlow, S. Winter chilling trends for deciduous fruit trees in Australia. *Agric. For. Meteorol.* 2011, 151, 1074–1085. [CrossRef]
- 6. Cocuzza, G.E.M.; Mazzeo, G.; Russo, A.; Giudice, V.L.; Bella, S. Pomegranate arthropod pests and their management in the Mediterranean area. *Phytoparasitica* **2016**, *44*, 393–409. [CrossRef]
- Margiotta, M.; Bella, S.; Buffa, F.; Caleca, V.; Floris, I.; Giorno, V.; Verde, G.L.; Rapisarda, C.; Sasso, R.; Suma, P.; et al. Modeling Environmental Influences in thePsyllaephagus bliteus(Hymenoptera: Encyrtidae)–Glycaspis brimblecombei(Hemiptera: Aphalaridae) Parasitoid–Host System. J. Econ. Entomol. 2017, 110, 491–501. [CrossRef]
- 8. Balandier, P.; Bonhomme, M.; Rageau, R.; Capitan, F.; Parisot, E. Leaf bud endodormancy release in peach trees: Evaluation of temperature models in temperate and tropical climates. *Agric. For. Meteorol.* **1993**, *67*, 95–113. [CrossRef]
- 9. Rowland, L.J.; Arora, R. Proteins related to endodormancy (rest) in woody perennials. Plant Sci. 1997, 126, 119–144. [CrossRef]
- 10. Naor, A.; Flaishman, M.; Stern, R.; Moshe, A.; Erez, A. Temperature Effects on Dormancy Completion of Vegetative Buds in Apple. J. Am. Soc. Hortic. Sci. 2003, 128, 636–641. [CrossRef]
- 11. Takemura, Y.; Kuroki, K.; Matsumoto, K.; Tamura, F. Cultivar and areal differences in the breaking period of bud endodormancy in pear plants. *Sci. Hortic.* **2013**, *154*, 20–24. [CrossRef]
- 12. Erez, A.; Couvillon, G.A. Characterization of the influence of moderate temperatures on rest completion in peach. *J. Am. Soc. Hortic. Sci.* **1987**, *112*, 677–680.
- 13. Erez, A. Bud Dormancy; Phenomenon, Problems and Solutions in the Tropics and Subtropics. *Proc. R. Soc. B Boil. Sci.* 2001, 268, 289–294. [CrossRef]
- Visser, M.E.; Holleman, L.J.M. Warmer springs disrupt the synchrony of oak and winter moth phenology. *Proc. R. Soc. B Boil. Sci.* 2001, 268, 289–294. [CrossRef] [PubMed]
- 15. Bonhomme, M.; Rageau, R.; Lacointe, A.; Gendraud, M. Influences of cold deprivation during dormancy on carbohydrate contents of vegetative and floral primordia and nearby structures of peach buds (Prunus persica L. Batch). *Sci. Hortic.* 2005, 105, 223–240. [CrossRef]

- 16. Ferlito, F.; Continella, A.; Nicolosi, E.; DiMauro, B.; Brugaletta, M.; Cicala, A.; La Malfa, S. Bio-agronomic characterization of twelve plum cultivars on two clonal rootstocks in a semi-arid environment in Sicily. *Fruits* **2015**, *70*, 249–256. [CrossRef]
- 17. Schwartz, M.D. Advancing to full bloom: Planning phenological research for the 21st century. *Int. J. Biometeorol.* **1999**, *42*, 113–118. [CrossRef]
- 18. Sparks, T.H.; Jeffree, E.P.; Jeffree, C.E. An examination of the relationship between flowering times and temperature at the national scale using long-term phenological records from the UK. *Int. J. Biometeorol.* **2000**, *44*, 82–87. [CrossRef]
- García-Mozo, H.; Mestre, A.; Galan, C. Phenological trends in southern Spain: A response to climate change. *Agric. For. Meteorol.* 2010, 150, 575–580. [CrossRef]
- Díez-Palet, I.; Funes, I.; Savé, R.; Biel, C.; De Herralde, F.; Miarnau, X.; Vargas, F.; Àvila, G.; Carbó, J.; Aranda, X. Blooming under Mediterranean Climate: Estimating Cultivar-Specific Chill and Heat Requirements of Almond and Apple Trees Using a Statistical Approach. Agronomy 2019, 9, 760. [CrossRef]
- Chmielewski, F.-M.; Rötzer, T. Response of tree phenology to climate change across Europe. Agric. For. Meteorol. 2001, 108, 101–112. [CrossRef]
- 22. Luedeling, E. Climate change impacts on winter chill for temperate fruit and nut production: A review. *Sci. Hortic.* 2012, 144, 218–229. [CrossRef]
- 23. Weinberger, J.H. Requirements of Peach Varieties. Proc. Am. Soc. Hortic. Sci. 1950, 56, 122–128.
- 24. Richardson, E.A.; Seeley, S.D.; Walker, D.R. A model for estimating the completion of rest for 'Redhaven' and 'Elberta' peach trees. *Hortic. Sci.* **1974**, *1*, 331–332.
- 25. Shaultout, A.D.; Unrath, C.R. Rest completion prediction model for Starkrimson Delicious apples. J. Am. Soc. Hortic. Sci. 1983, 108, 957–961.
- 26. Gilreath, P.R.; Buchanan, D.W. Rest prediction model for low-chilling Sungold nectarine. J. Am. Soc. Hortic. Sci. 1981, 106, 426–429.
- 27. Linsley-Noakes, G.C.; Louw, M.; Allan, P. Estimating daily positive Utah chill units from maximum and minimum temperatures. *J. S. Afr. Soc. Hort. Sci.* **1995**, *5*, 19–24.
- Cesaraccio, C.; Spano, D.; Snyder, R.L.; Duce, P. Chilling and forcing model to predict bud-burst of crop and forest species. *Agric. For. Meteorol.* 2004, 126, 1–13. [CrossRef]
- 29. Dennis, F. Problems in Standardizing Methods for Evaluating the Chilling Requirements for the Breaking of Dormancy in Buds of Woody Plants. *HortScience* 2003, *38*, 347–350. [CrossRef]
- Nishimoto, N.; Fujisaki, M. Chilling Requirement of Buds of Some Deciduous Fruits Grown in Southern Japan and the Means to Break Dormancy. *Acta Hortic.* 1995, 395, 153–160. [CrossRef]
- Herter, F.G.; Rageau, R.; Bonhomme, M.; Mauget, J.C. Determinação do término da dormência e floração para algumas cul-tivares de macieira: Comparação entre métodos biológicos e empíricos. *Rev. Bras. Frutic.* 1992, 1, 77–81.
- Fadón, E.; Herrera, S.; Guerrero, B.I.; Guerra, M.E.; Rodrigo, J. Chilling and Heat Requirements of Temperate Stone Fruit Trees (Prunus sp.). Agronomy 2020, 10, 409. [CrossRef]
- 33. Curi, P.N.; Bisi, R.B.; Salgado, D.L.; Barbosa, C.M.D.A.; Pio, R.; De Souza, V.R. Hybrid cultivars of pear in subtropics regions: Processing ability in the form of jelly. *Ciênc. Rural* **2017**, *47*, 1–7. [CrossRef]
- 34. Bennici, S.; Casas, G.L.; Distefano, G.; Di Guardo, M.; Continella, A.; Ferlito, F.; Gentile, A.; La Malfa, S. Elucidating the contribution of wild related species on autochthonous pear germplasm: A case study from Mount Etna. *PLoS ONE* **2018**, *13*, e0198512. [CrossRef]
- Bennici, S.; Di Guardo, M.; Distefano, G.; Casas, G.L.; Ferlito, F.; De Franceschi, P.; Dondini, L.; Gentile, A.; La Malfa, S. Deciphering S-RNase Allele Patterns in Cultivated and Wild Accessions of Italian Pear Germplasm. Forests 2020, 11, 1228. [CrossRef]
- 36. Meier, U. *Growth Stages of Mono-and Dicotyledonous Plants, BBCH Monograph,* 2nd ed.; Federal Biological Research Centre for Agriculture and Forestry; Blackwell Wissenschafts-Verlag: Berlin, Germany, 2001.
- 37. R Core Team. R: A Language and Environment for Statistical Computing; R Foundation for Statistical Computing: Vienna, Austria, 2018.
- 38. Lang, G.A. Dormancy: A new universal terminology. HortScience 1987, 22, 817-820.
- 39. Tamura, F.; Tanabe, K.; Itai, A.; Morimoto, M. Variations in the Chilling Requirements for Breaking Leaf Bud Endodormancy in Wild Pear Species and Pear Cultivars. *J. Jpn. Soc. Hortic. Sci.* **2001**, *70*, 596–598. [CrossRef]
- 40. Ferlito, F.; Distefano, G.; Gentile, A.; Allegra, M.; Lakso, A.; Nicolosi, E. Scion–rootstock interactions influence the growth and behaviour of the grapevine root system in a heavy clay soil. *Aust. J. Grape Wine Res.* **2019**, *26*, 68–78. [CrossRef]
- 41. Nicolosi, E.; Ferlito, F.; Allegra, M.; Cicala, A.; Trovato, F.; La Malfa, S. Influences of aspect and tillage on two winegrape cultivars on Mount Etna. *N. Z. J. Crop. Hortic. Sci.* 2016, 44, 83–102. [CrossRef]
- 42. Damigella, P.; Alberghina, O. Le Cultivar di Pero (Pyrus communis L.) di Antica Diffusione Nella Sicilia Centro-Orientale; 39 Quaderni di Ricerca e Sperimentazione; Publisicula Editrice: Palermo, Italy, 1991.
- 43. Continella, G.; Catalano, M.; Continella, A.; La Rosa, G.; Cicala, A.; Las Casas, G. Recupero di germoplasma di pomacee nel comprensorio etneo. *Italus Hortus* **2006**, *13*, 210–214.
- 44. Nicolosi, E.; Ferlito, F.; Amenta, M.; Russo, T.; Rapisarda, P. Changes in the quality and antioxidant components of minimally processed table grapes during storage. *Sci. Hortic.* **2018**, 232, 175–183. [CrossRef]

- 45. Lo Cicero, L.; Puglisi, I.; Nicolosi, E.; Gentile, A.; Ferlito, F.; Continella, A.; Lo Piero, A.R. Anthocyanin levels and expression analysis of biosynthesis-related genes during ripening of sicilian and international grape berries subjected to leaf removal and water deficit. *J. Agric. Sci. Technol.* **2016**, *18*, 1333–1344.
- 46. Alburquerque, N.; García-Montiel, F.; Carrillo, A.; Burgos, L. Chilling and heat requirements of sweet cherry cultivars and the relationship between altitude and the probability of satisfying the chill requirements. *Environ. Exp. Bot.* **2008**, *64*, 162–170. [CrossRef]
- 47. Blasse, W.; Hofmann, S. Phenological studies on sweet and sour cherries. Erwerbs-Obstbau 1993, 35, 88–89.
- 48. Wielgolaski, F.-E. Starting dates and basic temperatures in phenological observations of plants. *Int. J. Biometeorol.* **1999**, *42*, 158–168. [CrossRef]
- 49. Iglesias, I. Agronomical Performance and Fruit Quality of Early Harvesting Pear Cultivars in Spain. *Acta Hortic.* 2008, 249–256. [CrossRef]
- 50. Gabay, G.; Dahan, Y.; Izhaki, Y.; Isaacson, T.; Elkind, Y.; Ben-Ari, G.; Flaishman, M.A. Identification of QTLs associated with spring vegetative budbreak time after dormancy release in pear (Pyrus communis L.). *Plant Breed.* 2017, 136, 749–758. [CrossRef]
- Gabay, G.; Dahan, Y.; Izhaki, Y.; Faigenboim, A.; Ben-Ari, G.; Elkind, Y.; Flaishman, M.A. High-resolution genetic linkage map of European pear (Pyrus communis) and QTL fine-mapping of vegetative budbreak time. *BMC Plant Biol.* 2018, 18, 175. [CrossRef]