



Proceeding Paper

Electrical Conduction and Photoconduction in PtSe₂ Ultrathin Films ⁺

Antonio Di Bartolomeo 1,2,*, Francesca Urban 1,2, Enver Faella 1, Alessandro Grillo 1,2, Aniello Pelella 1,2, Filippo Giubileo 2, Niall McEvoy 3, Farzan Gity 4 and Paul Kennedy Hurley 4

- Physics Department "E. R. Caianiello", University of Salerno, Via Giovanni Paolo II 132, 84084 Fisciano, SA, Italy; furban@unisa.it (F.U.); efaella@unisa.it (E.F.); agrillo@unisa.it (A.G.); apelella@unisa.it (A.P.)
- ² CNR-SPIN Salerno, Via Giovanni Paolo II 132, 84084 Fisciano, SA, Italy; filippo.giubileo@spin.cnr.it
- ³ AMBER & School of Chemistry, Trinity College Dublin, Dublin 2, Ireland; nmcevoy@tcd.ie
- ⁴ Tyndall National Institute, University College Cork, Cork, Ireland; farzan.gity@tyindall.ie (F.G.); paul.hurley@tyndall.ie (P.K.H.)
- * Correspondence: adibartolomeo@unisa.it; Tel.: +39-089-969-189
- † Presented at the 2nd International Online-Conference on Nanomaterials, 15–30 November 2020; Available online: https://iocn2020.sciforum.net/.

Abstract: We report the characterization of back-gated field-effect transistors fabricated using platinum diselenide ($PtSe_2$) ultrathin films as a channel. We perform a detailed study of the electrical conduction as well as of the photoconductivity. From the gate modulation of the channel current, we obtain the signature of p-type semiconducting conduction with carrier mobility of about 30 cm² $V^{-1}s^{-1}$. More interestingly, $PtSe_2$ devices exposed to light, either in air and in vacuum, exhibit negative photoconductivity, which we explain by a photogating effect due to charge trapping in the gate dielectric and light-induced desorption of adsorbates.

Keywords: PtSe₂; field-effect transistor; mobility; photoconductivity; negative photoconductivity; photogating effect

F.; Faella, E.; Grillo, A.; Pelella, A.; Giubileo, F.; McEvoy, N.; Gity, F.; Hurley, P.K. Electrical Conduction and Photoconduction in PtSe₂ Ultrathin Films. *Mater. Proc.* **2021**, *4*, 28. https://doi.org/10.3390/ IOCN2020-07814

Citation: Di Bartolomeo, A.: Urban,

Academic Editors: Ana María Díez-Pascual and Guanying Chen

Published: 10 November 2020

Publisher's Note: MDPI stays neutral with regard to jurisdictional claims in published maps and institutional affiliations.



Copyright: © 2020 by the authors. Licensee MDPI, Basel, Switzerland. This article is an open access article distributed under the terms and conditions of the Creative Commons Attribution (CC BY) license (http://creativecommons.org/licenses/by/4.0/).

1. Introduction

Two-dimensional (2D) transition-metal dichalcogenides (TMDs) have been widely investigated for their interesting properties and applications [1–4]. More recently, TMDs based on group-10 transition metals such as PdSe₂ ad PtSe₂ have attracted growing attention [5–7]. These materials crystallize in an octahedral lattice structure where the transition metal atoms are coordinated with six chalcogens. The presence of d-electrons in the group-10 transition metals gives rise to additional semiconductor bands making the electrical and optical properties largely tunable by the number of layers [8]. Monolayer PtSe₂ has an indirect bandgap of ~1.2 eV, which is expected to reduce to 0.3 eV for the bilayer and vanish for the bulk [9].

The bandgap of PtSe₂ covers the spectral range that is important for telecommunications and solar energy harvesting [10], and the carrier mobility (theoretically predicted up to $4000 \text{ cm}^2 \text{ V}^{-1} \text{ s}^{-1}$ [11] and experimentally found to be around $200 \text{ cm}^2 \text{ V}^{-1} \text{ s}^{-1}$ [12]), competitive with black phosphorus, can enable fast electronic devices [13].

In this paper, we study the electrical properties of field-effect transistor realized using 3 nm-thick PtSe₂ film. We report semiconducting p-type conduction, and relatively high hole mobility.

Interestingly, we report photoconduction measurements that demonstrate that the PtSe₂ devices show negative photoconductivity, which we explain by a photogating effect due to charge trapping in the gate dielectric and light-induced desorption of adsorbates.

Mater. Proc. 2021, 4, 28 2 of 5

2. Experimental Section

PtSe $_2$ film, obtained by direct selenization of 0.7 nm thick Pt film (fabrication details in ref. [14]), is transferred on SiO $_2$ (85 nm)/p-Si substrate and it is etched by SF6-based inductively coupled plasma process. The patterned PtSe $_2$ (6 layers thick) is then contacted by Ni(20 nm)/Au(150 nm) metal leads. A schematic of the PtSe $_2$ FET is shown in Figure 1a.

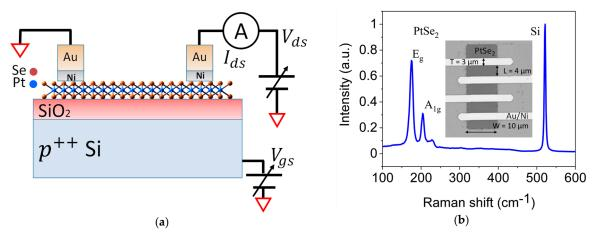


Figure 1. (a) Schematic of PtSe₂ back-gated FET and measurement configuration; (b) Raman characterization of PtSe₂ sheet, showing E_g peak at 176 cm⁻¹ and A_{1g} peak at 205 cm⁻¹. Inset: SEM image of the device.

In Figure 1b, we show the Raman spectrum for the $PtSe_2$ sample, in which we observe the E_g peak at $76~cm^{-1}$ and the A_{1g} peak at $205~cm^{-1}$ that give an indication of multilayer $PtSe_2$ [15]. In the inset, an SEM image of the device is shown. The transistors were characterized inside a cryogenic Janis ST-500 Probe Station, working at variable temperature and pressure, by connecting the probes to a Keytley 4200 source-measurement unit. The photoconductivity measurements were performed by using a super-continuous white light source (NKT Photonics, Super Compact, DK-3460 Birkerød, Denmark) with wavelength ranging from 450~nm to 2400~nm and $100~nW/cm^2$ maximum intensity.

3. Results and Discussion

3.1. Electrical Characterization

We initially applied two- and a four-probe configuration to measure the channel $I_{ds}-V_{ds}$ characteristics. Figure 2a shows that the two techniques yield the same result, indicating that the device has good ohmic contacts with low resistance. Therefore, we decided to use the simplest two-probe setup for further electrical characterization.

Figure 2b, shows an increasing conductance G when the temperature T is raised from 100~K to 400~K revealing the semiconducting nature of the $PtSe_2$ nanosheet. The $G-V_{gs}$ transfer characteristics, where $G=I_{ds}/V_{ds}$ is the channel conductance at fixed drain voltage, reported in Figure 2b confirm the semiconducting nature of the channel and reveals that it has a p-type behavior, as the channel conductance decreases for positively increasing gate voltage. The p-type doping of the $PtSe_2$ channel can be attributed to O_2 adsorbates [6,16-18] as well as to Pt vacancies [19]. Furthermore, the use of Ni as the contact material facilitates hole injection as the Ni Fermi level aligns to the top of the valence band of $PtSe_2$.

We evaluated the field-effect mobility as $\mu = \frac{L}{WC_{ox}V_{ds}} \frac{dI_{ds}}{dV_{gs}} (I_{ds} \text{ and } V_{ds} \text{ are the drain current and voltage, } C_{ox} = 3.11 \text{ nFcm}^{-2} \text{ is the SiO}_2 \text{ capacitance per area, } L \text{ and } W \text{ are the channel length and width). The value of } 31 \text{ cm}^2 \text{ V}^{-1} \text{ s}^{-1} \text{ at room temperature is higher than that measured in differently fabricated PtSe}_2 \text{ devices } [5,12] \text{ or in similar devices with other TMDs such as PdSe}_2, \text{ MoS}_2 \text{ or WSe}_2 \text{ } [16,20,21].}$

Mater. Proc. 2021, 4, 28 3 of 5

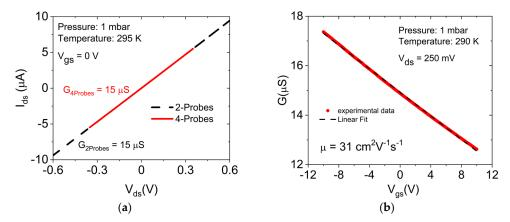


Figure 2. (a) $I_{ds} - V_{ds}$ output curves measured in two- and four-probe configurations. (b) $G - V_{gs}$ transfer curve showing p-type behaviour and field-effect mobility of 31 cm² V¹ s⁻¹.

3.2. Photoresponse

The effect of light on $PtSe_2$ nanosheets was investigated by illuminating the device with a supercontinuous white laser (450–2400 nm), with light pulses of given time duration and intensity. Figure 3a,b show the device channel current under fixed bias conditions for switching light at the intensity of 30 mW/cm², in air at room pressure and at 1 mbar, respectively.

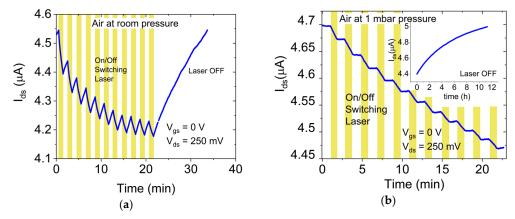


Figure 3. (a) I_{ds} drain current subjected to switching light pulses (30 mW/cm²), monitored in air at room pressure. (b) I_{ds} drain current subjected to switching light pulses (30 mW/cm²), monitored in air at 10^{-3} mbar pressure.

After a sequence of 12 pulses, 2 min long, the laser is switched off and the current is monitored in dark. Surprisingly, each laser pulse provokes a reduction of the current. Such behavior, which is referred to as negative photoconductivity, is opposite to the current increase normally observed under the light as an effect of electron–hole (e-h) pair photo-generation [22–24]. We point out that current reduction is a reversible phenomenon as the device returns slowly to the pre-irradiation state when the light source is turned off, with recovery significantly faster in air at room pressure.

The negative photoconductivity could be caused by a photogating effect due to charge trapping in the SiO₂ layer and light-induced oxygen desorption [25,26].

Holes photogenerated in the Si substrate and in the $PtSe_2$ channel can be trapped in the SiO_2 gate dielectric and act as a positive gate that lowers the channel conductance of the p-type transistor. Simultaneously, electrons in O_2 (and perhaps H_2O) molecules adsorbed over the $PtSe_2$ channel can be excited by light into the channel. The neutralized O_2 molecules can be easily desorbed causing a decrease of the channel doping, hence of its conductivity. Both charge trapping and O_2 desorption decrease the current by a

Mater. Proc. 2021, 4, 28 4 of 5

mechanism that is reversible with characteristic time depending on hole detrapping and O_2 adsortpion. Obviously, oxygen adsorption is facilitated at room pressure, thus explaining the faster recovery in air at room pressure.

4. Conclusions

In conclusion, we investigated the electrical transport in $PtSe_2$ layers used as the channel of back-gated field-effect transistors. The transistor transfer characteristic indicated p-type conduction with mobility up to $\sim 40~cm^2~V^{-1}~s^{-1}$ at room temperature. Exposure to light showed a dominant photogating effect, due to charge storage in the SiO_2 dielectric and light-induced desorption of adsorbates that cause negative photoconductivity.

Author Contributions: Conceptualization, A.D.B. and P.K.H.; methodology, A.D.B., F.G., N.M.; software, A.P., A.G. and F.G.; validation, A.D.B. and F.G.; formal analysis, F.U., E.F. and F.G.; investigation, F.U., A.P., A.G., E.F. and F.G.; resources, A.D.B. and P.K.H.; data curation, F.U., F.G., N.M., A.G., A.P. and E.F.; writing—original draft preparation, A.D.B.; writing—review and editing, A.D.B., F.G.; sample fabrication, F.G. and N.M.; supervision, A.D.B.; project administration, A.D.B., F.G. and P.K.H.; funding acquisition, P.K.H., N.M., F.G. and A.D.B. All authors have read and agreed to the published version of the manuscript.

Funding: This work was partially funded by MIUR, projects Pico & Pro ARS01_01061 and RI-NASCIMENTO ARS01_01088. Science Foundation Ireland (SFI) through grants 15/IA/3131 and 12/RC/2278 and 15/SIRG/3329, 12/RC/2278_P2.

Conflicts of Interest: The authors declare no conflict of interest.

References

- 1. Huang, J.; Yang, L.; Liu, D.; Chen, J.; Fu, Q.; Xiong, Y.; Lin, F.; Xiang, B. Large-area synthesis of monolayer WSe₂ on a SiO₂/Si substrate and its device applications. *Nanoscale* **2015**, *7*, 4193–4198, doi:10.1039/C4NR07045C.
- 2. Urban, F.; Passacantando, M.; Giubileo, F.; Iemmo, L.; Di Bartolomeo, A. Transport and Field Emission Properties of MoS₂ Bilayers. *Nanomaterials* **2018**, *8*, 151, doi:10.3390/nano8030151.
- 3. Iemmo, L.; Urban, F.; Giubileo, F.; Passacantando, M.; Di Bartolomeo, A. Nanotip Contacts for Electric Transport and Field Emission Characterization of Ultrathin MoS₂ Flakes. *Nanomaterials* **2020**, *10*, 106, doi:10.3390/nano10010106.
- 4. Di Bartolomeo, A.; Urban, F.; Passacantando, M.; McEvoy, N.; Peters, L.; Iemmo, L.; Luongo, G.; Romeo, F.; Giubileo, F. A WSe2 vertical field emission transistor. *Nanoscale* **2019**, *11*, 1538, doi:10.1039/C8NR09068H.
- 5. Yim, C.; Passi, V.; Lemme, M.C.; Duesberg, G.S.; Ó Coileáin, C.; Pallecchi, E.; Fadil, D.; McEvoy, N. Electrical devices from top-down structured platinum diselenide films. *npj* 2D Mater. Appl. **2018**, 2, 5, doi:10.1038/s41699-018-0051-9.
- 6. Di Bartolomeo, A.; Pelella, A.; Liu, X.; Miao, F.; Passacantando, M.; Giubileo, F.; Grillo, A.; Iemmo, L.; Urban, F.; Liang, S.-J. Pressure-Tunable Ambipolar Conduction and Hysteresis in Thin Palladium Diselenide Field Effect Transistors. *Adv. Funct. Mater.* **2019**, 29, 1902483, doi:10.1002/adfm.201902483.
- 7. Di Bartolomeo, A.; Urban, F.; Pelella, A.; Grillo, A.; Passacantando, M.; Liu, X.; Giubileo, F. Electron irradiation of multilayer PdSe₂ field effect transistors. *Nanotechnology* **2020**, *31*, 375204, doi:10.1088/1361-6528/ab9472.
- 8. Guo, G.Y.; Liang, W.Y. The electronic structures of platinum dichalcogenides: PtS₂, PtSe₂ and PtTe₂. *J. Phys. C Solid State Phys.* **1986**, *19*, 995–1008, doi:10.1088/0022-3719/19/7/011.
- 9. Fang, L.; Liang, W.; Feng, Q.; Luo, S.-N. Structural engineering of bilayer PtSe 2 thin films: A first-principles study. *J. Phys. Condens. Matter* **2019**, *31*, 455001, doi:10.1088/1361-648X/ab34bc.
- 10. Yim, C.; McEvoy, N.; Riazimehr, S.; Schneider, D.S.; Gity, F.; Monaghan, S.; Hurley, P.K.; Lemme, M.C.; Duesberg, G.S. Wide Spectral Photoresponse of Layered Platinum Diselenide-Based Photodiodes. *Nano Lett.* **2018**, *18*, 1794–1800, doi:10.1021/acs.nanolett.7b05000.
- 11. Huang, Z.; Zhang, W.; Zhang, W. Computational Search for Two-Dimensional MX₂ Semiconductors with Possible High Electron Mobility at Room Temperature. *Materials* **2016**, *9*, 716, doi:10.3390/ma9090716.
- 12. Jiang, W.; Wang, X.; Chen, Y.; Wu, G.; Ba, K.; Xuan, N.; Sun, Y.; Gong, P.; Bao, J.; Shen, H.; et al. Large-area high quality PtSe₂ thin film with versatile polarity. *InfoMat* **2019**, *1*, 260–267, doi:10.1002/inf2.12013.
- 13. Zhao, Y.; Qiao, J.; Yu, Z.; Yu, P.; Xu, K.; Lau, S.P.; Zhou, W.; Liu, Z.; Wang, X.; Ji, W.; et al. High-Electron-Mobility and Air-STable 2D Layered PtSe₂ FETs. *Adv. Mater.* **2017**, 29, 1604230, doi:10.1002/adma.201604230.
- 14. Yim, C.; Lee, K.; McEvoy, N.; O'Brien, M.; Riazimehr, S.; Berner, N.C.; Cullen, C.P.; Kotakoski, J.; Meyer, J.C.; Lemme, M.C.; et al. High-Performance Hybrid Electronic Devices from Layered PtSe ² Films Grown at Low Temperature. *ACS Nano* **2016**, *10*, 9550–9558, doi:10.1021/acsnano.6b04898.

Mater. Proc. 2021, 4, 28 5 of 5

15. O'Brien, M.; McEvoy, N.; Motta, C.; Zheng, J.-Y.; Berner, N.C.; Kotakoski, J.; Elibol, K.; Pennycook, T.J.; Meyer, J.C.; Yim, C.; et al. Raman characterization of platinum diselenide thin films. 2D Mater. 2016, 3, 021004, doi:10.1088/2053-1583/3/2/021004.

- 16. Urban, F.; Martucciello, N.; Peters, L.; McEvoy, N.; Di Bartolomeo, A. Environmental Effects on the Electrical Characteristics of Back-Gated WSe₂ Field-Effect Transistors. *Nanomaterials* **2018**, *8*, 901, doi:10.3390/nano8110901.
- 17. Giubileo, F.; Grillo, A.; Iemmo, L.; Luongo, G.; Urban, F.; Passacantando, M.; Di Bartolomeo, A. Environmental effects on transport properties of PdSe₂ field effect transistors. *Mater. Today Proc.* **2020**, *20*, 50–53, doi:10.1016/j.matpr.2019.08.226.
- Bartolomeo, A.D.; Giubileo, F.; Romeo, F.; Sabatino, P.; Carapella, G.; Iemmo, L.; Schroeder, T.; Lupina, G. Graphene field effect transistors with niobium contacts and asymmetric transfer characteristics. *Nanotechnology* 2015, 26, 475202, doi:10.1088/0957-4484/26/47/475202.
- 19. Ansari, L.; Monaghan, S.; McEvoy, N.; Coileáin, C.Ó.; Cullen, C.P.; Lin, J.; Siris, R.; Stimpel-Lindner, T.; Burke, K.F.; Mirabelli, G.; et al. Quantum confinement-induced semimetal-to-semiconductor evolution in large-area ultra-thin PtSe₂ films grown at 400 °C. npj 2D Mater. Appl. **2019**, 3, 33, doi:10.1038/s41699-019-0116-4.
- 20. Pelella, A.; Kharsah, O.; Grillo, A.; Urban, F.; Passacantando, M.; Giubileo, F.; Iemmo, L.; Sleziona, S.; Pollmann, E.; Madauß, L.; et al. Electron Irradiation of Metal Contacts in Monolayer MoS₂ Field-Effect Transistors. *ACS Appl. Mater. Interfaces* **2020**, acsami.0c11933, doi:10.1021/acsami.0c11933.
- 21. Di Bartolomeo, A.; Urban, F.; Pelella, A.; Grillo, A.; Iemmo, L.; Faella, E.; Giubileo, F. Electrical transport in two-dimensional PdSe₂ and Mos₂ nanosheets. In Proceedings of the 2020 IEEE 20th International Conference on Nanotechnology (IEEE-NANO), Montreal, QC, Canada, 29–31 July 2020; IEEE: Piscataway, NJ, USA, 2020; pp. 276–281.
- 22. Zeng, L.-H.; Lin, S.-H.; Li, Z.-J.; Zhang, Z.-X.; Zhang, T.-F.; Xie, C.; Mak, C.-H.; Chai, Y.; Lau, S.P.; Luo, L.-B.; et al. Fast, Self-Driven, Air-Stable, and Broadband Photodetector Based on Vertically Aligned PtSe₂/GaAs Heterojunction. *Adv. Funct. Mater.* **2018**, *28*, 1705970, doi:10.1002/adfm.201705970.
- 23. Di Bartolomeo, A.; Luongo, G.; Iemmo, L.; Urban, F.; Giubileo, F. Giubileo Graphene–Silicon Schottky Diodes for Photodetection. *IEEE Trans. Nanotechnol.* **2018**, *17*, 1133–1137, doi:10.1109/TNANO.2018.2853798.
- 24. Liu, G.Z.; Zhao, R.; Qiu, J.; Jiang, Y.C.; Gao, J. Negative photoconductivity under visible light illumination in LaAlO₃/SrTiO₃ heterostructures. *J. Phys. D Appl. Phys.* **2019**, 52, 095302, doi:10.1088/1361-6463/aaf8f6.
- 25. Francinelli, A.; Tonneau, D.; Clément, N.; Abed, H.; Jandard, F.; Nitsche, S.; Dallaporta, H.; Safarov, V.; Gautier, J. Light-induced reversible conductivity changes in silicon-on-insulator nanowires. *Appl. Phys. Lett.* **2004**, *85*, 5272–5274, doi:10.1063/1.1830082.
- Cadiz, F.; Robert, C.; Wang, G.; Kong, W.; Fan, X.; Blei, M.; Lagarde, D.; Gay, M.; Manca, M.; Taniguchi, T.; et al. Ultra-low power threshold for laser induced changes in optical properties of 2D molybdenum dichalcogenides. 2D Mater. 2016, 3, 045008, doi:10.1088/2053-1583/3/4/045008.